

September 26, 2016

Mr. Jerry Williams WV Department of Environmental Protection Division of Air Quality 601 57th Street, SE Charleston, WV 25304

RE: Antero Treatment LLC – Antero Clearwater Facility West Virginia Department of Environmental Protection, Division of Air Quality, 45CSR13 Air Permit Modification Application, R13-3260

Mr. Williams,

On behalf of Antero Treatment LLC, please find attached the 45CSR13 Air Permit Modification Application for the Antero Clearwater Facility (017-00157) located in Doddridge County, West Virginia. The Antero Clearwater Facility (the Facility) is currently permitted under permit number R13-3260.

Proposed modifications to the Facility include the following:

- Modification of the emergency generator model and change to true emergency status per NSPS IIII;
- Modification to the operation of the boilers to take an 89% fuel limitation from maximum and change the status of the Facility to a synthetic minor;
- Modification to the thermal oxidizer heat rating and operation;
- Modification of operations in the thermal portion of the facility resulting in emission changes to a few tanks and the salt disposal;
- Addition of a fire water pump engine;
- Addition of an emergency flare for the gas blanket stream;
- Addition of tanks and a change to the Pre-treatment operations at the Facility;
- Addition and removal of some of the chemical tanks (insignificant emissions);
- Addition of a calcium carbonate stream; and
- Addition of an offsite fuel conditioning skid that will support the Facility.

Attachment N contains a complete table of all the equipment that has been added, removed, or modified whether or not it is an emission source.

Enclosed is the original hard copy application plus two copies on CDs, including the permit application form and the required attachments. Per 45CSR22, a \$2,000 application fee is also enclosed, which covers the base 45CSR13 \$1,000 application fee, and an additional \$1,000 for NSPS requirements.

A copy of the Air Quality Permit Notice for the advertisement is included as Attachment P. As the Notice is being submitted simultaneously with the application, the official affidavit of publication will be submitted to the Division of Air Quality separately once it is completed.



Please call if you have any questions or if I can be of further assistance. I can be reached at (719)632-3593 or by email at <u>msteyskal@kleinfelder.com</u>.

Sincerely, **KLEINFELDER**

Michele Sterghal

Michele Steyskal Air Quality Specialist

Enclosures: Antero Clearwater Facility Air Permit Modification Application

Antero Treatment LLC

Antero Clearwater Facility

NSR Permit Modification Application West Virginia Department of Environmental Protection Division of Air Quality 45CSR13 – R13-3260

Doddridge County, West Virginia

September 2016

Prepared by:

KLEINFELDER Bright People. Right Solutions.

1801 California Street, Suite 1100 Denver, CO 80202 (303) 237-6601 Fax (303) 237-6602 www.kleinfelder.com

> © 2016 Kleinfelder DEN16O45199

Table of Contents

Attachment A. Attachment B. Attachment C. Attachment D. Attachment E. Attachment F. Attachment G. Attachment H. Attachment I. Attachment J. Attachment K. Attachment L.	45CSR13 Application Form Discussion of Nearby Facilities Business Certificate Area and Topographic Maps Installation and Startup Schedule Regulatory Discussion Plot Plan Process Flow Diagram Process Description Material Safety Data Sheets Emission Units Table Emission Point Data Summary Sheet Fugitive Emissions Data Summary Sheet Emissions Unit Data Sheets a. Emergency Generator b. Boilers c. Fire Water Pump Engine d. Waste Gas Header Storage Tanks e. Other Storage Tanks f. Fuel Conditioning Skid Heaters
Attachment M.	g. Fugitives Air Pollution Control Device Sheets a. Thermal Oxidizer b. Backup Flare
Attachment N.	Supporting Emissions Calculations a. Emission Calculations b. WATER9 Model Output c. TANKS 4.0.9d Output
Attachment O. Attachment P. Attachment R.	Monitoring, Recordkeeping, Reporting, and Testing Plans Public Notice Authority/Delegation of Authority

WEST VIRGINIA DEPARTMENT OF ENVIRONMENTAL PROTECTION DIVISION OF AIR QUALITY 601 57 th Street, SE Charleston, WV 25304 (304) 926-0475 www.dep.wv.gov/dag	Y	APPLICATION FOR NSR PERMIT AND TITLE V PERMIT REVISION (OPTIONAL)			
PLEASE CHECK ALL THAT APPLY TO NSR (45CSR13) (IF KN	NOWN): P	PLEASE CHECK	TYPE OF 45C	SR30 (TITLE V) REVISION (IF ANY):	
$oxed{intermatrix}$ Construction $oxed{intermatrix}$ Modification $oxed{intermatrix}$ Relocation				—	
CLASS I ADMINISTRATIVE UPDATE TEMPORARY					
CLASS II ADMINISTRATIVE UPDATE AFTER-THE-F	FACT	F ANY BOX ABO	S ATTACHMEI	ED, INCLUDE TITLE V REVISION NT S TO THIS APPLICATION	
FOR TITLE V FACILITIES ONLY: Please refer to "Title V (Appendix A, "Title V Permit Revision Flowchart") and					
Sec	ction I.	General			
1. Name of applicant (as registered with the WV Secreta Antero Treatment LLC	ary of State	e's Office):	2. Federal E	Employer ID No. <i>(FEIN):</i> 300882879	
3. Name of facility (if different from above):			4. The applic	ant is the:	
Antero Clearwater Facility				OPERATOR DOTH	
5A. Applicant's mailing address:5B. Facility's present physical address:1615 Wynkoop Street364 Gum Run RoadDenver, CO 80202Pennsboro, WV 26415					
 6. West Virginia Business Registration. Is the applicant If YES, provide a copy of the Certificate of Incorpor change amendments or other Business Registration If NO, provide a copy of the Certificate of Authority/ amendments or other Business Certificate as Attach 	ration/Orga Certificate /Authority	anization/Limit as Attachmen	ted Partnersł t A.	hip (one page) including any name	
7. If applicant is a subsidiary corporation, please provide	the name of	of parent corpo	ration:		
8. Does the applicant own, lease, have an option to buy of	or otherwise	e have control	of the <i>propose</i>	ed site? 🛛 YES 🗌 NO	
- If YES , please explain: Antero Treatment LLC	owns the la	and for the prop	oosed site		
 If NO, you are not eligible for a permit for this source).				
 Type of plant or facility (stationary source) to be cons administratively updated or temporarily permitted crusher, etc.): Water treatment facility for oil and gas 	l (e.g., coal	I preparation pla		 North American Industry Classification System (NAICS) code for the facility: 213112 	
11A. DAQ Plant ID No. (for existing facilities only): 0 1 7 - 0 0 1 5 7	11B. List a asso R13-3	ciated with this	SR13 and 450 process (for	SR30 (Title V) permit numbers existing facilities only):	
All of the required forms and additional information can be	found unde	er the Permitting	Section of DA	Q's website, or requested by phone.	

12A

12A.							
- For Modifications, Administrative Updates or Te		please provide directions to the					
 present location of the facility from the nearest state For Construction or Relocation permits, please relation 		oite leastion from the poercet state					
 For Construction or Relocation permits, please provide directions to the proposed new site location from the nearest state road. Include a MAP as Attachment B. 							
From Greenwood, WV (north of US-50), head southeast across US-50, turn right onto Gum Run Road (50/3							
12.B. New site address (if applicable):	12C. Nearest city or town:	12D. County:					
364 Gum Run Road	Greenwood	Doddridge					
Pennsboro, WV 26415							
12.E. UTM Northing (KM): 4346.659	12F. UTM Easting (KM): 509.222	12G. UTM Zone: 17					
13. Briefly describe the proposed change(s) at the facilit Pre-treatment process change and addition of new tanks fuel conditioning skid. Addition of emergency gas blanke to the emergency generator and thermal oxidizer rating a	in the pre-treatment area. Addition of f t flare. Both removal and addition of che	emical storage tanks. Modification					
14A. Provide the date of anticipated installation or change: December 2016 14B. Date of anticipated Start-Up if a permit is granted: March 2017 - If this is an After-The-Fact permit application, provide the date upon which the proposed change did happen: / / March 2017 14B. Date of anticipated Start-Up if a permit is granted: March 2017							
14C. Provide a Schedule of the planned Installation of/ application as Attachment C (if more than one uni		units proposed in this permit					
15. Provide maximum projected Operating Schedule o Hours Per Day 24 Days Per Week 7	f activity/activities outlined in this applica Weeks Per Year 52	ation:					
16. Is demolition or physical renovation at an existing facility involved? YES NO							
17. Risk Management Plans. If this facility is subject to 112(r) of the 1990 CAAA, or will become subject due to proposed							
changes (for applicability help see www.epa.gov/cepp	oo), submit your Risk Management Pla	n (RMP) to U.S. EPA Region III.					
18. Regulatory Discussion. List all Federal and State a	air pollution control regulations that you	believe are applicable to the					
proposed process (if known). A list of possible application	able requirements is also included in Atta	achment S of this application					
(Title V Permit Revision Information). Discuss applica	bility and proposed demonstration(s) of	compliance (if known). Provide this					
information as Attachment D.							
Section II. Additional att	achments and supporting d	ocuments.					
19. Include a check payable to WVDEP – Division of Air	Quality with the appropriate application	1 fee (per 45CSR22 and					
45CSR13).							
20. Include a Table of Contents as the first page of you	••••••						
 Provide a Plot Plan, e.g. scaled map(s) and/or sketu source(s) is or is to be located as Attachment E (Re 		erty on which the stationary					
 Indicate the location of the nearest occupied structure 	e (e.g. church, school, business, residen	ce).					
22. Provide a Detailed Process Flow Diagram(s) show device as Attachment F.	ving each proposed or modified emissio	ns unit, emission point and control					
23. Provide a Process Description as Attachment G.							
 Also describe and quantify to the extent possible and present possible and possib	all changes made to the facility since the	e last permit review (if applicable).					

All of the required forms and additional info	ormation can be found under the	Permitting Section of DAQ's website, or requested by phone.
24. Provide Material Safety Data Sheets	s (MSDS) for all materials proce	ssed, used or produced as Attachment H.
- For chemical processes, provide a MS	DS for each compound emitted	to the air.
25. Fill out the Emission Units Table and	d provide it as Attachment I.	
26. Fill out the Emission Points Data Su	Immary Sheet (Table 1 and Ta	Ible 2) and provide it as Attachment J.
27. Fill out the Fugitive Emissions Data	Summary Sheet and provide i	t as Attachment K.
28. Check all applicable Emissions Unit	Data Sheets listed below:	
Bulk Liquid Transfer Operations	Haul Road Emissions	Quarry
Chemical Processes	Hot Mix Asphalt Plant	Solid Materials Sizing, Handling and Storage
Concrete Batch Plant	Incinerator	Facilities
Grey Iron and Steel Foundry	Indirect Heat Exchanger	🛛 Storage Tanks
General Emission Unit, specify: Boiler process tanks, heaters	s, Emergency Generator, Fire v	vater pump engine, material transfer point, venting,
Fill out and provide the Emissions Unit D	ata Sheet(s) as Attachment L	
29. Check all applicable Air Pollution Co	ontrol Device Sheets listed bel	ow:
Absorption Systems	Baghouse	⊠ Flare
Adsorption Systems	Condenser	Mechanical Collector
Afterburner	Electrostatic Precipit	ator 🗌 Wet Collecting System
Other Collectors, specify : Thermal Ox	kidizer	
Fill out and provide the Air Pollution Con	trol Device Sheet(s) as Attacl	nment M.
 Provide all Supporting Emissions C Items 28 through 31. 	alculations as Attachment N,	or attach the calculations directly to the forms listed in
	compliance with the proposed e	h proposed monitoring, recordkeeping, reporting and emissions limits and operating parameters in this permit
	y not be able to accept all meas	ther or not the applicant chooses to propose such sures proposed by the applicant. If none of these plans ude them in the permit.
32. Public Notice. At the time that the a	pplication is submitted, place a	Class I Legal Advertisement in a newspaper of general
circulation in the area where the source	ce is or will be located (See 450	CSR§13-8.3 through 45CSR§13-8.5 and <i>Example Legal</i>
Advertisement for details). Please s	ubmit the Affidavit of Publicat	ion as Attachment P immediately upon receipt.
33. Business Confidentiality Claims.	Does this application include cor	fidential information (per 45CSR31)?
	⊠ NO	
segment claimed confidential, includir Notice – Claims of Confidentiality"	ng the criteria under 45CSR§31 guidance found in the General	
Se	ction III. Certification	of Information
34. Authority/Delegation of Authority. Check applicable Authority Form be		other than the responsible official signs the application.
Authority of Corporation or Other Busir	ness Entity	Authority of Partnership
Authority of Governmental Agency	Γ	Authority of Limited Partnership
Submit completed and signed Authority F	Form as Attachment R.	
All of the required forms and additional info	ormation can be found under the	Permitting Section of DAQ's website, or requested by phone.

35A. Certification of Information. To certify this permit application, a Responsible Official (per 45CSR§13-2.22 and 45CSR§30-2.28) or Authorized Representative shall check the appropriate box and sign below.

Certification of Truth, Accuracy, and Completeness

I, the undersigned Responsible Official / D Authorized Representative, hereby certify that all information contained in this application and any supporting documents appended hereto, is true, accurate, and complete based on information and belief after reasonable inquiry I further agree to assume responsibility for the construction, modification and/or relocation and operation of the stationary source described herein in accordance with this application and any amendments thereto, as well as the Department of Environmental Protection, Division of Air Quality permit issued in accordance with this application, along with all applicable rules and regulations of the West Virginia Division of Air Quality and W.Va. Code § 22-5-1 et seq. (State Air Pollution Control Act). If the business or agency changes its Responsible Official or Authorized Representative, the Director of the Division of Air Quality will be notified in writing within 30 days of the official change.

Compliance Certification

Except for requirements identified in the Title V Application for which compliance is not achieved, I, the undersigned hereby certify that, based on information and belief formed after reasonable inquiry, all air contaminant sources identified in this application are in compliance with all applicable requirements.

SIGNATURE AGACHA	eluse blue nk)	DATE: 8/25/16 (Pigase use blue ink)
35B. Printed name of signee: Al Schopp		35C, Title: Regional Senior Vice President and Chief Administrative Officer
35D. E-mail: aschopp@anteroresources.com	36E, Phone: (303) 357-7325	36F. FAX (303) 357-7315
36A. Printed name of contact person (if differ	rent from above): Barry Schatz	36B. Title: Senior Environmental and Regulatory Manager
36C. E-mail: bschatz@anteroresources.com	36D. Phone: (303) 357-7276	36E. FAX: (303) 357-7315

Attachment A: Business Certificate	Attachment K: Fugitive Emissions Data Summary Sheet
Attachment B: Map(s)	Attachment L: Emissions Unit Data Sheet(s)
Attachment C: Installation and Start Up Schedule	Attachment M: Air Pollution Control Device Sheet(s)
Attachment D: Regulatory Discussion	Attachment N: Supporting Emissions Calculations
Attachment E: Plot Plan	Attachment O: Monitoring/Recordkeeping/Reporting/Testing Plans
Attachment F: Detailed Process Flow Diagram(s)	Attachment P: Public Notice
Attachment G: Process Description	Attachment Q: Business Confidential Claims
Attachment H: Material Safety Data Sheets (MSDS)	Attachment R: Authority Forms
Attachment I: Emission Units Table	Attachment S: Title V Permit Revision Information
Attachment J: Emission Points Data Summary Sheet	Application Fee

address listed on the first page of this application. Please DO NOT fax permit applications.

FOR AGENCY USE ONLY - IF THIS IS A TITLE V SOURCE:

Forward 1 copy of the application to the Title V Permitting Group and:

For Title V Administrative Amendments:

NSR permit writer should notify Title V permit writer of draft permit,

For Title V Minor Modifications:

Title V permit writer should send appropriate notification to EPA and affected states within 5 days of receipt,

□ NSR permit writer should notify Title V permit writer of draft permit.

□ For Title V Significant Modifications processed in parallel with NSR Permit revision:

- NSR permit writer should notify a Title V permit writer of draft permit,
- Public notice should reference both 45CSR13 and Title V permits,

EPA has 45 day review period of a draft permit.

All of the required forms and additional information can be found under the Permitting Section of DAQ's website, or requested by phone.

Page 4 of 4

Discussion of Nearby Facilities

Antero Clearwater Facility -

Closest Antero Facilities

1. Common Control: Only those facilities that are owned and managed by Antero were included in the aggregation discussion. This includes all facilities owned and operated by Antero Resources Corporation, Antero Midstream LLC, and Antero Treatment LLC.

2. SIC Code: The Antero Clearwater Facility will operate under SIC code 1389 (oil and gas field services). The closest facility owned by Antero Resources Corporation is a production facility located 0.66 miles northeast of the water treatment facility. However, this production facility operates under the SIC code of 1311. The closest facility owned by Antero Midstream LLC is located 2 miles northeast of the water treatment facility and does not operate under SIC code 1389. The closest facility owned by Antero Treatment LLC and operating under SIC code 1389 is the Antero Landfill (Clearwater Landfill). This facility is approximately 0.5 miles away.

3. Contiguous or Adjacent: The land between the Antero Landfill and the Antero Clearwater Facility is owned and managed by Antero Treatment LLC. Additionally, the Antero Landfill is a support facility for the Antero Clearwater Facility.

Based on this three-pronged evaluation, the Antero Clearwater Facility will aggregate emissions with the Antero Landfill.

Attachment A. Business Certificate



I, Natalie E. Tennant, Secretary of State of the State of West Virginia, hereby certify that

ANTERO TREATMENT LLC

Control Number: 9ABIM

a limited liability company, organized under the laws of the State of Delaware

has filed its "Application for Certificate of Authority" in my office according to the provisions of West Virginia Code §31B-10-1002. I hereby declare the organization to be registered as a foreign limited liability company from its effective date of September 17, 2015, until a certificate of cancellation is filed with our office.

Therefore, I hereby issue this

CERTIFICATE OF AUTHORITY OF A FOREIGN LIMITED LIABILITY COMPANY

to the limited liability company authorizing it to transact business in West Virginia



Given under my hand and the Great Seal of the State of West Virginia on this day of September 17, 2015

talil E. Yen

Secretary of State

FILE	D CT Corpo	Submitted by: ration Rep-Terry Stamper
SEP 092	2015 Terry.Stan	nper@wolterskluwer.com 304-776-1152
Natalie E. Tennant West Virginia Secretary SECRETARY O 1900 Kanawha Blvd. East Bldg. 1, Suite 157-K Charleston, WV 25305		Penney Barker, Manager Business & Licensing Division Tel: (304)558-8000 Fax: (304)558-8381 Website: <u>www.wvsos.com</u> E-mail: <u>business@wvsos.com</u>
(Two if you want a filed stamped	EST VIRGINIA APPLICATION FO ERTIFICATE OF AUTHORITY OF LIMITED LIABILITY COMPANY	
FILING FEE: \$150 * Fee Waived for Veteran-o	wned organization	Control # <u>94BIM</u>
*** The undersigned, having authority to a comply with the requirements o	transact business on behalf of a foreign (out- f West Virginia Code <u>§31B-10-1002</u> to apply	of-state) registered entity, agrees to *** of or Certificate of Authority.
 The name of the limited liability compar- registered in its home state is: 	Antero Treatment LLC	
 <u>STANDING</u>, dated during the current The certificate may be obtained by conts 2. The business name to be used in West Virginia will be: [The name must con- 	n is: Delaware obtained and submitted with this application a tax year, from your home state of original format acting the Secretary of State's Office in the home Home State name as listed in Section 1. a (If name is not available, check DBA Name	tion as required to process your application. state of original formation. above, if available in West Virginia
tain one of the required terms such as "limited liability company" or abbreviations such as "LLC" or "PLLC." See instructions for complete list of acceptable terms and re- quirements for use of Trade Name.]	in Section 2. attached.) DBA Name (See special instructions in Section 2. regard this application. <u>Click here</u> to see a sample	ing the Letter of Resolution attached to
 The company will be a: [See instructions for limitations on professions which may form <u>P.L.L.C. in WV</u>. All members must have WV professional license. See (*) note at the right.] 	Professional LLC* for the profession of:	
4. The address of the principal office of the company will be:	Street: 1615 Wynkoop Street	
	City: Denver Stat	e: CO Zip Code: 80202
Located in the County of (<u>required</u>):	County: Denver	
The mailing address of the above location, if different, will be:	Street:	· · · · · · · · · · · · · · · · · · ·
	City: Stat	Zip Code:
5. The address of the initial designated (physical) office of the company in West Virginia, if any, will be:	Street:	
	City: Stat	Zip Code:
Located in the County of:	County:	

¥,

٠

Form LLF-1

•

Issued by the Office of the Secretary of State

Rev. 6/15

RECEIVED

SEP 0 9 2015

WEST VIRGINIA APPLICATION FOR CERTIFICATE OF AUTHORITY OF LIMITED LIABILITY COMPANY

Page 2

6/15

5. (Continued from previous page)

The mailing address of the above	Street:		
location, if different, will be:	City:	State:	Zip Code:
6. Agent of Process: may be sent, if any, will be:	Name: CT Corporation Syste		· .
	Street: 5400 D Big Tyler Roa	d	
	City: Charleston	State: WV	Zip Code: 25313
7. E-mail address where business correspon	ndence may be received: jgiann	aula@anteroresources.co	om
8. Website address of the business, if any (
 Do you own or operate more than one business in West Virginia? 	Yes * Answer a. and b. bel		line to answer
If "Yes" a. How many businesses?	b. Located in how	v many West Virginia cou	nties?
(required)	ompany, conducting business fo any, conducting business for the		
(required) MANAGER-M	ANAGED [List the names and ad IANAGED [List the names and	addresses of <u>all</u> manager	s below.]
<u> </u>	Member(s)/Manager(s) of the one o	company (<u>required;</u> attach <u>City</u> Denver	additional pages if necessary): <u>State</u> <u>Zip Code</u> <u>CO</u> 80202
 All or specified members of a limited liability company are liable in their capacity as members for all or specifie debts, obligations or liabilities of the company (required): 	obligations or li	who are liable in their capa	acity as members for all debts, we consented in writing to the
 The <u>purpose(s)</u> for which this limited li [Describe the type(s) of business activity wh buildings," "commercial painting," "profess may conclude with words "including the Virginia."] 	hich will be conducted, for example, ional practice of law" (see Section 2	"real estate," "construction 2. for acceptable "profession:	al" business activities). Purpose
Any lawful business or activity under t	he laws of this state.	<u> </u>	
14. Is the business a Scrap Metal Dealer?			
Yes [If "Yes," you must complete the	Scrap Metal Dealer Registration	Form (Form <u>SMD-1</u>) and p	roceed to Section 15.]
No [Proceed to Section 15.]			
Form LLF-1	Issued by the Office of the Secretar	y of State	Rev

WEST VIRGINIA APPLICATION FOR CERTIFICATE OF AUTHORITY OF LIMITED LIABILITY COMPANY

15. Other provisions which may be set forth in the operating agreement or matters not inconsistent with law: [See instructions for further information; use extra pages if necessary.]

the date and time of	of filing in the Secretary of Sta	te's Office.
ation?		
	I" organization, the entity fili	ng the registration must
ess that meets one of the fo tionally owned by one or m t least fifty-one percent (51	llowing criteria: fore veterans; or %) of the stock is uncondition	
J		
You may obtain a copy of your Veterans Affairs Form DD214 by contacting:	Military Personnel Records 1 Archives Drive St. Louis, MO 63138 Toll free: 1-86-NARA-NAR. Phone: 314-801-0800	A or 1-866-272-6272
the organization qualifies for	this waiver. In addition, a "veter	an-owned" entity will have
ow <i>Important Legal Notic</i>	<u>e Regarding Signature):</u>	
em with filing: Sean Rober	rts Phone:	+1 (713) 758-3380
		ief Admin/Regional VP
	1 1	
	the following date ation? ents for a "veteran-owned ode <u>\$59-1-2a</u> : or under honorable conditioness that meets one of the for- tionally owned by one or mini- t least fifty-one percent (51 CHECK BOX indicationess CHECK BOX indicationess CHECK BOX indicationess CHECK BOX indicationess CHECK BOX indicationess form DD214 by contacting: registration fee is waived for the organization qualifies for ived AFTER the organization ow Important Legal Notices em with filing: Sean Robert	 the date and time of filing in the Secretary of State the following date and time

<u>Important Note</u>: This form is a public document. Please do <u>NOT</u> provide any personal identifiable information on this form such as social security number, bank account numbers, credit card numbers, tax identification or driver's license numbers.

Reset Form

Print Form

Page 3

Delaware

PAGE 1

The First State

I, JEFFREY W. BULLOCK, SECRETARY OF STATE OF THE STATE OF DELAWARE, DO HEREBY CERTIFY "ANTERO TREATMENT LLC" IS DULY FORMED UNDER THE LAWS OF THE STATE OF DELAWARE AND IS IN GOOD STANDING AND HAS A LEGAL EXISTENCE SO FAR AS THE RECORDS OF THIS OFFICE SHOW, AS OF THE THIRTY-FIRST DAY OF AUGUST, A.D. 2015.

AND I DO HEREBY FURTHER CERTIFY THAT THE ANNUAL TAXES HAVE NOT BEEN ASSESSED TO DATE.




Jeffrey W. Bullock, Secretary of State

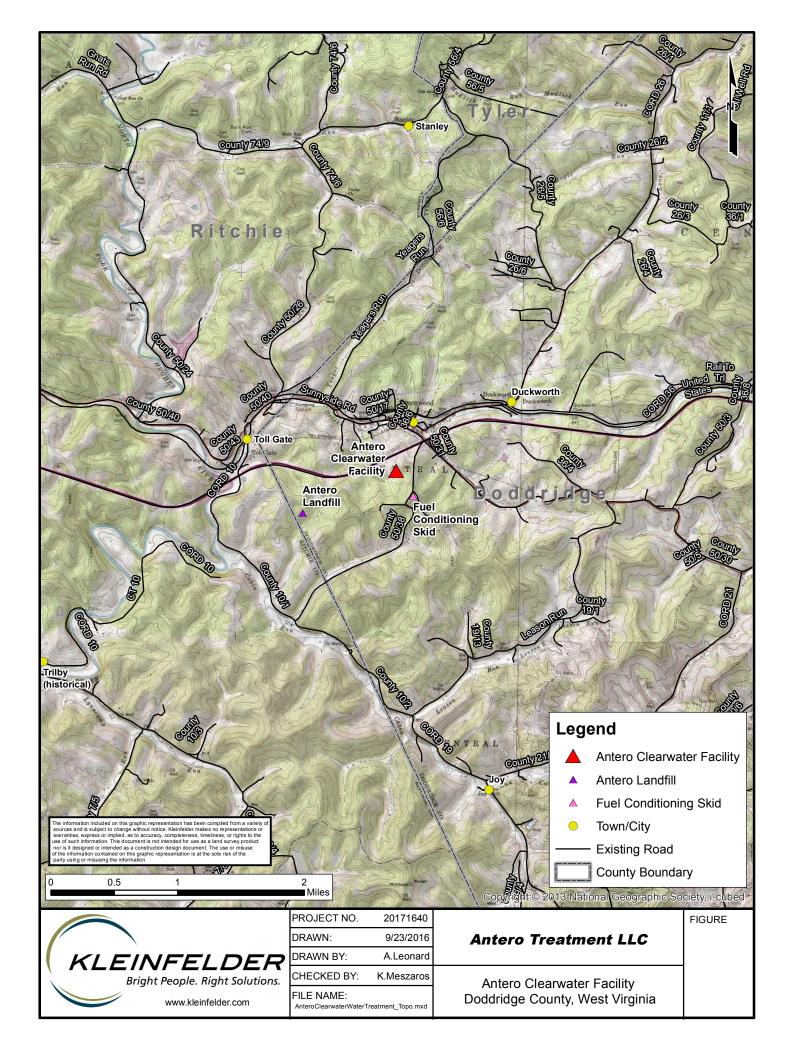
AUTHENTICATION: 2690344

DATE: 08-31-15

5803812 8300

151238375 You may verify this certificate online at corp.delaware.gov/authver.shtml Attachment B. Area and Topographic Maps





Attachment C. Installation and Startup Schedule

Antero Clearwater Facility – Installation and Startup Schedule

The Antero Clearwater Facility will be a modified facility located in Doddridge County, WV, approximately 0.5 miles south of Greenwood, WV. Ground clearing and other site preparation activities have already begun. Installation of equipment currently permitted under R13-3260 is also occurring. Installation of the proposed equipment is scheduled to be installed in December 2016. Facility operations are scheduled to begin on or around March 2017.

Attachment D. Regulatory Discussion

Antero Clearwater Facility – Regulatory Discussion Federal Regulations

40 CFR Part 60 – Standards of Performance for New Stationary Sources

I. Subpart Db – Standards of Performance for Industrial-Commercial-Institutional Steam Generating Units

<u>Applicability</u>: Subpart Db applies to steam generating units that commence construction, modification, or reconstruction after June 19, 1984 with a heat input capacity of more than 29 MW or 100 MMBtu/hr. Subpart Db applies to the two (2) onsite boilers at the Antero Clearwater Facility. The Subpart outlines SO₂, PM, and NOx emission standards, however since these boilers will only fire low sulfur natural gas, they will be exempt from all emissions standards except for NOx and for opacity.

II. Subpart Kb - Standards of Performance for Volatile Organic Liquid Storage Vessels (Including Petroleum Liquid Storage Vessels) for Which Construction, Reconstruction, or Modification Commenced After July 23, 1984.

<u>Applicability:</u> Subpart Kb applies to volatile organic liquid storage tanks with a capacity greater than or equal to 75 m³ (§60.110b(a)). Storage vessels with a capacity greater than or equal to 151 m³ storing a liquid with a maximum true vapor pressure less than 3.5 kilopascals (0.5 psia) or with a capacity greater than or equal to 75 m³ but less than 151 m³ storing a liquid a liquid with a maximum true vapor pressures less than 15 kPa (2.18 psia) are exempt from this Subpart (§60.110b(b)). The following storage vessels have a maximum capacity less than 75 m³ and/or do not contain a volatile liquid and are therefore exempt from this Subpart:

Oil collection tank	Clarifier effluent tank	Stage 1 clarifier pump tank
(TK-1065)	(TK-2015)	(TK-1115)
Stage 1 filtrate tank	Boiler blowdown flash tank	4B disposal centrate tank
(TK-1130)	(TK-2450)	(TK-2460)
CIP tank (TK-2320)	Process distillate level tank (TK-2120)	Steam condensate level tank (TK-2085)
4A disposal centrate tank	Boiler deaerator tank	Brine maker tank
(TK-2160)	(TK-2315)	(TK-2149)
Post treatment effluent tank (TK-2515)	Post treatment sludge tank (TK-2520)	Breakpoint chlorination frac tank (TK-2800)
Sodium sulfate day tank	Sodium bicarbonate day tank	Lime slurry tank A and B
(TK-4039)	(TK-4017)	(TK-4049A and TK-4049B)
Ferric chloride storage tank	Caustic bulk storage tank	Post Treatment polymer
(TK-4000)	(TK-4020)	system aging tank (TK-4170)
Calcium chloride bulk tank (TK-4200)	Breakpoint chlorination sodium hypochlorite tank (TK-4500)	Methanol bulk storage tank (TK-4115)
Barometric condenser hot well (TK-2130)	Hydrogen peroxide tank (TK-4025)	Sodium bisulfite tank (TK-4080)
), 4155, 4015, 4125, 4150, 4065, , 4240, 4250, 4260, 4310, 4255,	

The Clarifier Pump Tanks A & B (TK-1060A and TK-1060B) each have a capacity between 75 m³ and 151 m³ with a vapor pressure less than 15 kPa (2.18 psia) and are therefore exempt from this Subpart. The following tanks have a maximum storage capacity greater than 151 m³ and are exempt from this Subpart since their vapor pressure will be less than 3.5 kPa.

Grit clarifier tank	Equalization tank	Thermal feed tank
(TK-1055A)	(TK-1070)	(TK-2040)
Sludge holding tank	Boiler feedwater tank	Recovered water tank
(TK-2020)	(TK-2180)	(TK-2140)
Post treatment tank 1	Post treatment tank 2	Post treatment tank 3
(TK-2500)	(TK-2550)	(TK-2555)
Product water storage tank	Stage 1 Clarifier	Solids Clarifier Tank (TK-
(TK-2545)	(TK-1055B)	2010)
Post treatment system tanks (CF-2510)	Stage 1 sludge holding tank (TK-1120)	Stage 1 reaction tanks A & B (TK-1105A & TK-1105B)

All onsite storage tanks were addressed for applicability to Subpart Kb. With the determinations above, Subpart Kb is not applicable to the Antero Clearwater Facility.

III. Subpart QQQ – Standards of Performance for VOC Emissions from Petroleum Refinery Wastewater Systems

<u>Applicability:</u> Subpart QQQ applies to facilities constructed, modified, or reconstructed after May 4, 1987 that operate an oil-water separator at a petroleum refinery (§60.690(a)(3)). Though the Antero Clearwater Facility will be constructed after May 4, 1987, it is not considered a petroleum refinery. Therefore, Subpart QQQ does not apply to the Antero Clearwater Facility.

IV. Subpart III - Standards of Performance for Compression Ignition Internal Combustion Engines

<u>Applicability:</u> Subpart IIII applies to compression ignition engines that commence construction after July 11, 2005 and are manufactured after April 1, 2006 and are not fire pump engines (§60.4200(a)(2)(i)). Thus, Subpart IIII applies to the Antero Clearwater Facility since the emergency generator engine will be installed after July 2005 and manufactured after April 2006. The emergency generator engine will operate as a true emergency engine as defined in §60.4219.

Subpart IIII also applies to compression ignition engines that are fire pump engines that commence construction after July 11, 2005 and are manufactured after July 1, 2006 (§60.4200(a)(2)(ii)). Thus, Subpart IIII applies to the Antero Clearwater Facility since the fire pump engine was manufactured after July 1, 2006.

40 CFR Part 61 – National Emission Standards for Hazardous Air Pollutants

I. Subpart V – National Emission Standard for Equipment Leaks (Fugitive Emission Sources)

<u>Applicability:</u> Subpart V applies to components such as compressors, valves, and pumps that are intended to operate in volatile hazardous air pollutant (VHAP) service (§61.240(a)). VHAP service means that a component contains or contacts a fluid that is at least 10 percent by weight a VHAP. Subpart V does not apply to the Antero Clearwater Facility because none of the components will have fluid (i.e., water) that is over 10 percent by weight of any VHAP.

II. Subpart FF – National Emission Standard for Benzene Waste Operations

<u>Applicability:</u> Subpart FF applies to owners and operators of chemical manufacturing plants, coke by-product recovery plants, and petroleum refineries. The Antero Clearwater Facility is not categorized as any of those facilities, therefore is not applicable to Subpart FF.

40 CFR Part 63 – National Emission Standards for Hazardous Air Pollutants for Source Categories

I. Subpart DD – National Emission Standards for Hazardous Air Pollutants from Off-Site Waste and Recovery Operations

<u>Applicability</u>: Subpart DD applies to certain provisions of wastewater treatment facilities that are a major source of hazardous air pollutants (§63.6804(a)). Since the Antero Clearwater Facility is not a major source of hazardous air pollutants, it is not applicable to Subpart DD.

II. Subpart VV – National Emission Standards for Oil-Water Separators and Organic-Water Separators

<u>Applicability:</u> Subpart VV applies to those facilities that reference this Subpart in 40 CFR Parts 60, 61, and 63 to use the emission controls of Subpart VV to demonstrate compliance with the applicable subparts. The Antero Clearwater Facility is not subject to any Subpart of 40 CFR Parts 60, 61, or 63 therefore is not applicable to the provisions of Subpart VV.

III. Subpart EEEE – National Emission Standards for Hazardous Air Pollutants: Organic Liquids Distribution (Non-Gasoline)

<u>Applicability:</u> Subpart EEEE applies to organic liquids distribution operations that are located at major source of HAP emissions (§63.2334(a)). Subpart EEEE does not apply to the Antero Clearwater Facility as it is not a major source of HAP emissions.

IV. Subpart ZZZZ - National Emission Standards for Hazardous Air Pollutants for Stationary Reciprocating Internal Combustion Engines

<u>Applicability:</u> Subpart ZZZZ applies to stationary RICE at a major or area source of HAP emissions (§63.6585). Subpart ZZZZ applies to the Antero Clearwater Facility as the generator engine and fire pump engine will be new RICE. These engines will meet Subpart ZZZZ by meeting 40 CFR Part 60, Subpart IIII as the Antero Clearwater Facility is an area source of HAP emissions (§63.6590(c)(1)).

V. Subpart DDDDD – National Emission Standards for Hazardous Air Pollutants for Industrial, Commercial, and Institutional Boilers and Process Heaters

<u>Applicability:</u> Subpart DDDDD applies to process heaters at a major source of HAP emissions (§63.7485). Subpart DDDDD does not apply to the Antero Clearwater Facility as it is not a major source of HAP emissions.

VI. Subpart JJJJJJ - National Emission Standards for Hazardous Air Pollutants for Industrial, Commercial, and Institutional Boilers Area Sources

<u>Applicability</u>: Subpart JJJJJJ applies to industrial boilers at major and area sources of HAP emissions (§63.11193). The boilers are located at an area source of HAP emissions and will be firing natural gas only, and therefore meet the exemption criteria outlined in §63.11193. Subpart JJJJJJ does not apply to the Antero Clearwater Facility.

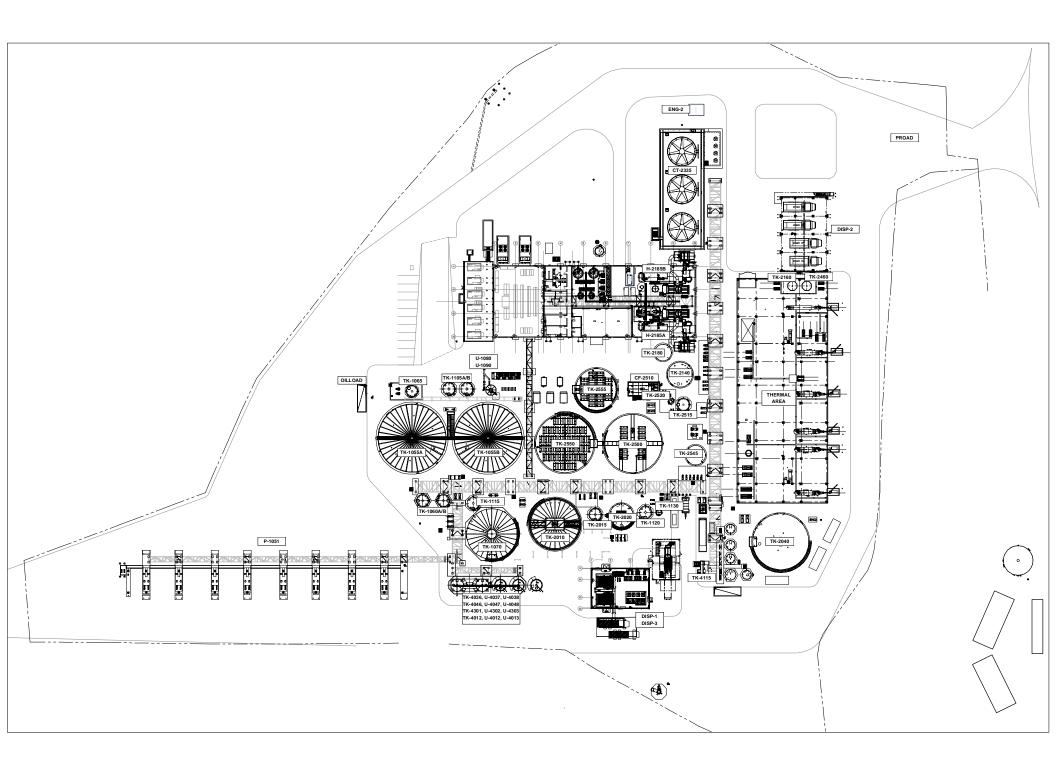
West Virginia State Regulations

Title 45 Legislative Rule – Division of Environmental Protection, Office of Air Quality

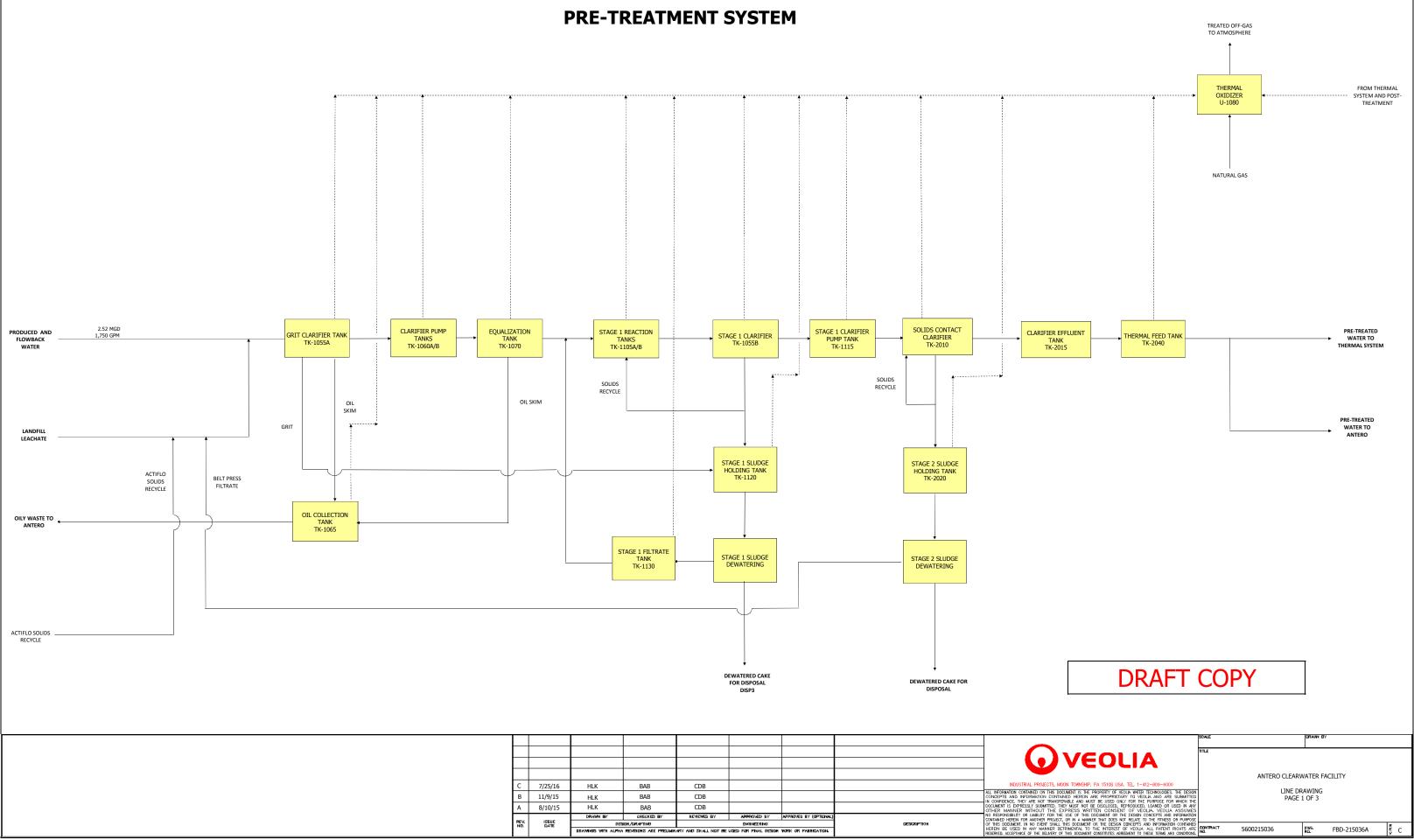
The following Title 45 Legislative Rules will be applicable to the Antero Clearwater Facility:

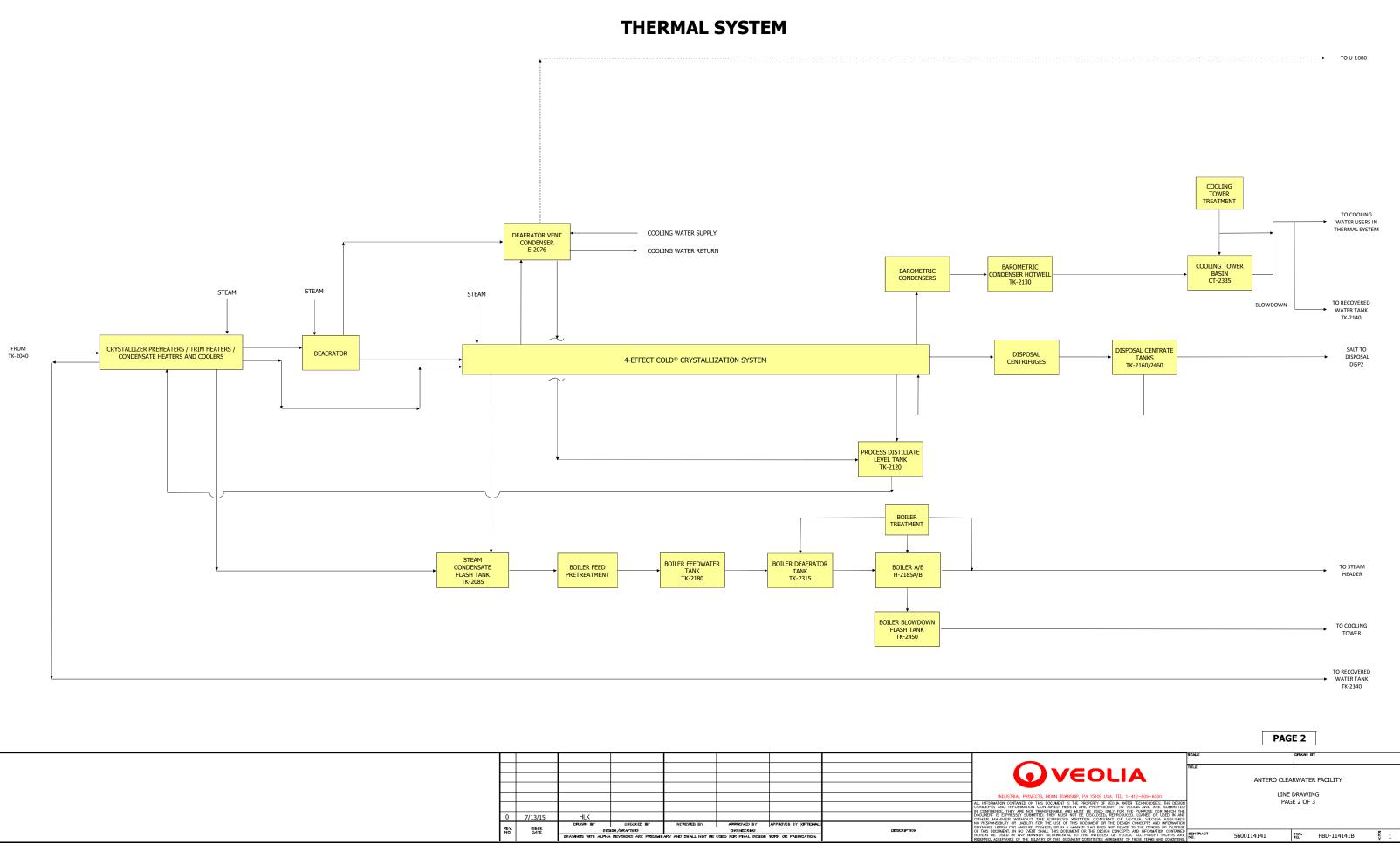
- I. 45CSR2 To Prevent and Control Particulate Air Pollution from Combustion of Fuel in Indirect Heat Exchangers
- II. 45CSR2A Testing, Monitoring, Recordkeeping and Reporting Requirements Under 45CSR2
- III. 45CSR4 To Prevent and Control the Discharge of Air Pollutants into the Open Air Which Causes or Contributes to an Objectionable Odor or Odors
- IV. 45CSR6 Control of Air Pollution from Combustion of Refuse
- V. 45CSR8 Ambient Air Quality Standards
- VI. 45CSR11 Prevention of Air Pollution Emergency Episodes
- VII. 45CSR13 Permits for Construction, Modification, Relocation and Operation of Stationary Sources of Air Pollutants, Notification Requirements, Administrative Updates, Temporary Permits, General Permits, and Procedures for Evaluation
- VIII. 45CSR16 Standards of Performance for New Stationary Sources Pursuant to 40 CFR, Part 60
- IX. 45CSR20 Good Engineering Practice as Applicable to Stack Heights
- X. 45CSR22 Air Quality Management Fee Program
- XI. 45CSR27 To Prevent and Control the Emissions of Toxic Air Pollutants
- XII. 45CSR33 Acid Rain Provisions and Permits
- XIII. 45CSR34 Emission Standards for Hazardous Air Pollutants for Source Categories Pursuant to 40 CFR, Part 63
- XIV. 45CSR38 Provisions for Determination of Compliance with Air Quality Management Rules
- XV. 45CSR42 Greenhouse Gas Emissions Inventory

Attachment E. Plot Plan



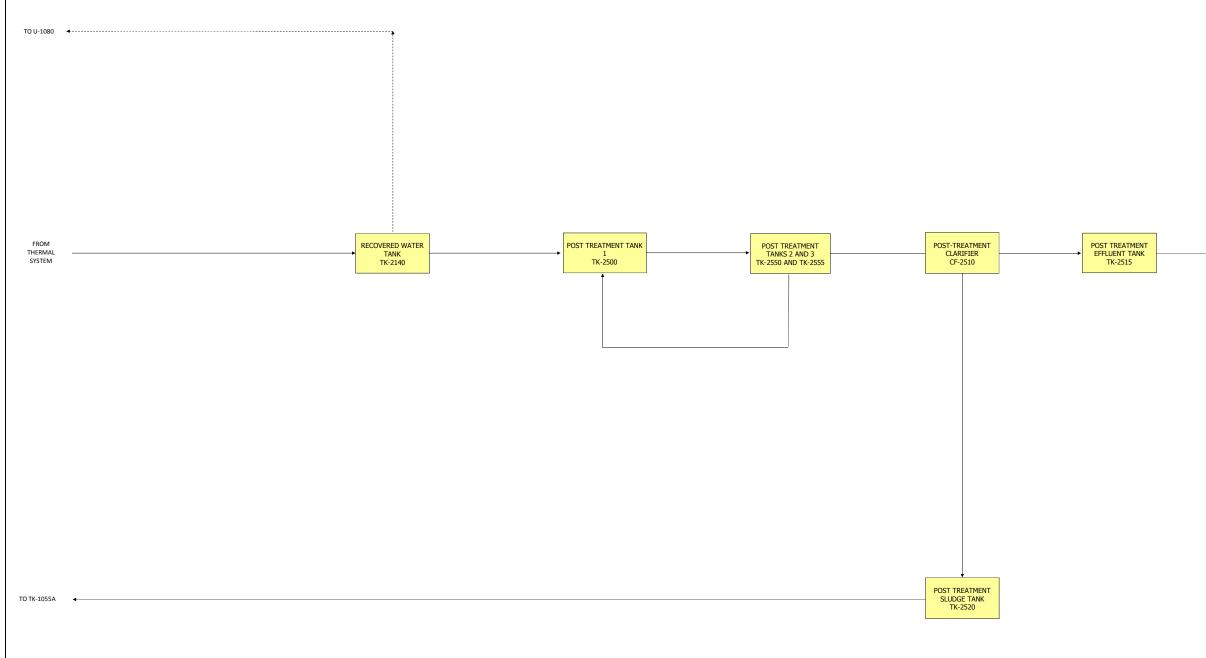
Attachment F. Process Flow Diagram





								-
I								-
								-
I								INDUSTRIAL PROJECTS
								ALL INFORMATION CONTAINED ON THE CONCEPTS AND INFORMATION CO
		1.0.12						IN CONFIDENCE, THEY ARE NOT TRA DOCUMENT IS DYPRESSLY SUBMITTE OTHER MANNER WITHOUT TH NO RESPONSIBILITY FOR CONTAINED HEREIN FOR ANOTHER PRO
0	7/13/15	HLK						OTHER MANNER WITHOUT TH
		DRAWN BY	CHECKED BY	REVIEWED BY	APPROVED BY	APPROVED BY (OPTIONAL)		NO RESPONSIBILITY OR LIABILITY FOR
REV. ND.	ISEUE DATE	DE	SON/DRAFTING		ENGINEE SING		DESCRIPTION	OF THIS DOCUMENT. IN NO EVENT SH HEREIN BE USED IN ANY MANNEL
		DRAWINGS WITH ALPHA	A REVISIONS ARE PRELIMIN	ARY AND SHALL NOT BE	USED FOR FINAL DESIGN	WORK OR FABRICATION		RESERVED, ACCEPTANCE OF THE DELVE

POST-TREATMENT SYSTEM



- 💙													
INDUSTRIAL PROJEC													
ALL INFORMATION CONTAINED ON T CONCEPTS AND INFORMATION			CDB		BAB	HLK	5/29/15	1					
ALL INFORMATION CONTAINED ON T CONCEPTS AND INFORMATION IN CONTIENCE. THEY ARE NOT T DOCUMENT IS EXPRESSLY SUBMIT OTHER MANNER WITHOUT T NO RESPONSIBILITY OR LIVELITY F			CDB	JAS	BAB	HLK	4/23/15	0					
NO RESPONSIBILITY OR LIABILITY F		APPRIVED BY (OPTIONAL)	APPERGVED BY	REVIEWED BY	CHECKED BY	DRAWN BY							
OF THIS DOCUMENT, IN NO EVENT	DESCRIPTION		ENGINEE SING		SON/DRAFTING	DET	ISEUE DATE	ISEUE	ISEUE	REV.	REV.	REV.	REV.
CONTAINED HEREIN FOR ANOTHER P OF THIS DOCUMENT, IN NO EVENT HEREIN BE USED IN ANY MANN RESERVED, ACCEPTANCE OF THE DELA		DRAWINGS WITH ALPHA REVISIONS ARE FRELIMINARY AND SHALL NOT BE USED FOR FINAL DESIGN WORK OR FABRICATION											

 POST-TREATMENT	PRODUCT WATER		TREATED EFFLUENT
PROCESS	STORAGE TANK TK-2545	-	 TO REUSE OR DISCHARGE

	SCALE	DRAWN BY						
VEOLIA								
JECTS, MOON TOWNSHIP, PA 15108 USA. TEL 1-412-809-6000 In this document is the property of veola water technologies, the design								
NN CONTAINED HERRIN ARE PROPRIETARY TO VEOLLA AND ARE SUBMITTED TRANSEPRABLE AND MUST BE USED ONLY FOR THE PURPOSE FOR WHICH THE MITTED. THEY MUST NOT BE DISCLOSED, REPRODUCED, LOANED OR USED IN ANY T THE EXPRESS WRITTEN CONSENT OF VEOLLA VEOLLA ASSUMES Y FOR THE USE OF THIS DOCUMENT OR THE DESIGN CONCEPTS AND INFORMATION								
R PROJECT, OR IN A MANNER THAT DOES NOT RELATE TO THE FITNESS OR PUPPOSE ONT SHALL THIS DOCUMENT OR THE DESIGN CONCEPTS AND INFORMATION CONTINUED ANNER DETRIMENTAL TO THE INTEREST OF VECUA. ALL PATENT RICHTS ARE DELATENT OF THIS DOCUMENT CONSTITUES ADREDNENT TO THESE TERMS AND CONDITIONS.	CONTRACT 5600114141	FBD-114141B	1					

Attachment G. Process Description

Attachment G – Summarized Process Description Antero Clearwater Water Treatment Facility

The water treatment facility was designed to treat wastewater associated with shale development to an effluent water purity suitable for surface discharge or reuse with future oil and gas operations. The treatment system includes the following processes:

- Brine pre-treatment system including truck offloading, clarification, equalization, solids contact clarifier for selective ion removal and equalization
- Thermal brine treatment system
- Post-treatment system

All processes are planned to operate 24 hours a day 7 days a week. A basic process flow diagram (PFD) of the entire treatment process is provided in Attachment F.

Upstream Equipment – Truck Off-loading Station

The influent to the water treatment facility will be delivered by trucks (PROAD). An offloading station will be provided with 16 truck bays (P-1051). The water will flow from offload bays to the clarifiers (TK-1055A and TK-1055B). All pumping units at the facility are electric-powered and have no associated emissions. Leachate from the Antero Landfill may also be pumped to the influent water stream for treatment at the Clearwater Facility.

Pre-Treatment Technology Description

Grit Clarifiers

The raw influent is transferred to two Grit Clarifiers (TK-1055A and TK-1055B) operating in parallel. Each clarifier is designed to be able to accept simultaneous flow from all of the sixteen truck offloading stations if required (i.e., if one clarifier is out of service), but normally, flow will be split equally between the two clarifiers. Each clarifier will have the capability for solids and oil removal. Solids from the Grit Clarifiers (TK-1055A and TK-1055B) will be pumped to the Sludge Holding Tank (TK-2020). Oil that is removed from the Grit Clarifiers (TK-1055A and TK-1055B) will be pumped to the Oil Collection Tank (TK-1065). Water will flow from the Grit Clarifiers (TK-1055A and TK-1055B) will be pumped to a larger Equalization Tank (TK-1070). The Grit Clarifiers (TK-1055A and TK-1055B) and the Clarifier Pump Tanks (TK-1060B) will all be covered and vented, with all off-gas being routed to a Thermal Oxidizer (U-1080).

Equalization Tank

Water will be pumped from the Clarifier Pump Tanks (TK-1060A and TK-1060B) to an Equalization Tank (TK-1070). The Equalization Tank (TK-1070) will include an oil removal device. Oil that is removed from the tank will also be pumped to the Oil Collection Tank (TK-1065). The Clarifier Pump Tanks (TK-1060A and TK-1060B) and Equalization Tank (TK-

1070) will be covered and vented, with all off-gas being routed to the Thermal Oxidizer (U-1080).

Oil Collection Tank

Oil from the Grit Clarifiers (TK-1055A and TK-1055B) and the Equalization Tank (TK-1070) is pumped to an Oil Collection Tank (TK-1065) and then trucked offsite (OILLOAD). The Oil Collection Tank (TK-1065) will be covered and vented, with all off-gas being routed to the Thermal Oxidizer (U-1080).

Solids Contact Clarifier

The water is pumped from the Equalization Tank (TK-1070) and enters the Solids Clarifier Tank (TK-2010) where select constituents are chemically removed. Select constituent removal aids in both incremental water treatment, as well as protection and optimal water chemistry for the thermal system's equipment and process.

The solids generated during pretreatment are removed from the Solids Clarifier Tank (TK-2010) and pumped to the Sludge Holding Tank (TK-2020). The clarified effluent from the Solids Clarifier Tank (TK-2010) will flow into a Clarifier Effluent Tank (TK-2015). All of the tanks in this process are covered and vented with all off-gas routed for emissions control by the Thermal Oxidizer (U-1080).

Pre-Treatment Dewatering System

The volumetric feed to the Sludge Holding Tank (TK-2020) will consist of sludge from the Solids Clarifier Tank (TK-2010) and sludge from the Grit Clarifiers (TK-1055A and TK-1055B).

The sludge is continuously pumped from the Sludge Holding Tank (TK-2020) to Dewatering Equipment which is housed in a building. Recovered filtrate from dewatering equipment is then sent to the Sludge Filtrate Sump (SP-2030) for temporary storage before it is recycled to the Grit Clarifiers (TK-1055A and TK-1055B) to be retreated. The dewatered cake will be transferred to appropriate disposal containers which are filled directly on truck under a covered canopy. The dewatered cake will be transported to an appropriate landfill for disposal (DISP1). The dewatering equipment will also be operated 24 hours per day, 7 days per week.

Thermal Feed Tank

Effluent from the Solids Clarifier Tank (TK-2010) will flow into a small Clarifier Effluent Tank (TK-2015) and will then be pumped to the Thermal Feed Tank (TK-2040). The Thermal Feed Tank (TK-2040) will be covered and vented, with all off-gas being routed to a Thermal Oxidizer (U-1080). An off-spec line will also be added so that the water can be recycled back to the front of the pre-treatment system in the event that it is not acceptable as feed to the thermal system.

Stage 1 Sludge Segregation System

The pre-treatment portion of the facility will initially be operated as described above. In the later stages of commissioning a Stage 1 Sludge Segregation System will be integrated and from that point forward the pre-treatment operation will occur as described below.

Grit Clarifiers

When the Stage 1 Sludge Segregation System is integrated, the raw influent will be transferred to a single Grit Clarifier (TK-1055A), while the other Grit Clarifier (TK-1055B) will be re-purposed downstream. At this time, solids from the Grit Clarifier (TK-1055A) will be pumped (i.e., redirected) to a Stage 1 Sludge Holding Tank (TK-1120). The rest of the Grit Clarifier System will operate as described above under the original pre-treatment scheme.

Equalization Tank

The Equalization Tank will operate in an identical manner as described above under the original pre-treatment scheme.

Oil Collection Tank

The Oil Collection Tank will operate in an identical manner as described above under the original pre-treatment scheme.

Stage 1 Reaction Tanks and Clarifier

The water is pumped from the Equalization Tank (TK-1070) and enters the Stage 1 Reaction Tanks (TK-1105A and TK-1105B) where select constituents (including radium) are chemically precipitated and then removed in the downstream Stage 1 Clarifier (TK-1055B; repurposed Grit Clarifier). These precipitated solids are routed to Stage 1 Sludge Dewatering System which is housed in a building and transferred to appropriate disposal containers also loaded inside a building. These dewatered solids will be transferred offsite for disposal at an appropriate landfill (DISP 3).

The solids generated during this step are removed from the Stage 1 Clarifier (TK-1055B) and pumped to the Stage 1 Sludge Holding Tank (TK-1120). The clarified effluent from the Stage 1 Clarifier (TK-1055B) will flow into a Stage 1 Clarifier Pump Tank (TK-1115). All of the tanks in this process are covered and vented with all off-gas routed for emissions control by the Thermal Oxidizer (U-1080).

Stage 1 Sludge Dewatering System

The volumetric feed to the Stage 1 Sludge Holding Tank (TK-1120) will consist of sludge from the Stage 1 Clarifier (TK-1055B) and sludge from the Grit Clarifier (TK-1055A).

The sludge is intermittently pumped from the Stage 1 Sludge Holding Tank (TK-1120) to the Stage 1 Dewatering Equipment. Recovered filtrate from dewatering equipment is then sent to the Stage 1 Filtrate Tank (TK-1130) for temporary storage before it is recycled to the Stage 1

Reaction Tanks (TK-1105A and TK-1105B) to be retreated. The dewatered cake will be transferred to an appropriate landfill for disposal (DISP3).

Solids Contact Clarifier

The water is pumped from the Stage 1 Clarifier Pump Tank (TK-1115) and enters the Solids Clarifier Tank (TK-2010) where select constituents are chemically removed. Select constituent removal aids in both incremental water treatment, as well as protection and optimal water chemistry for the thermal system's equipment and process.

The solids generated during pretreatment are removed from the Solids Clarifier Tank (TK-2010) and pumped to the Stage 2 Sludge Holding Tank (TK-2020). The clarified effluent from the Solids Clarifier Tank (TK-2010) will flow into an Clarifier Effluent Tank (TK-2015). All of the tanks in this process are covered and vented with all off-gas routed for emissions control by the Thermal Oxidizer (U-1080).

Solids Contact Clarifier Dewatering System

The volumetric feed to the Stage 2 Sludge Holding Tank (TK-2020) will consist of sludge from the Solids Clarifier Tank (TK-2010).

The sludge is continuously pumped from the Stage 2 Sludge Holding Tank (TK-2020) to the Stage 2 Dewatering Equipment. Recovered filtrate from dewatering equipment is then sent to the Stage 2 Sludge Filtrate Sump (SP-2030) for temporary storage before it is recycled to the Grit Clarifier (TK-1055A) to be retreated. The dewatered cake will be transferred to an appropriate landfill for disposal (DISP1).

Thermal Feed Tank

The Thermal Feed Tank (TK-2040) will operate in an identical manner as described above under the original pre-treatment scheme.

Thermal Process System

Thermal Feed brine is pumped from the Crystallizer Feed Tank (TK-2040) into the thermal system. Steam from two (2) natural gas-fired boilers (H-2185A and H-2185B) provides the energy to drive the thermal process.

A small amount of steam is passed through the Deaerator (E-2076) counter-current to the feed brine. The vent from the Deaerator (E-2076) will include components such as ammonia and volatile organics which are sent to the thermal oxidizer (U-1080). Deaerator brine from the Deaerator is temporarily stored in the Process Distillate Level Tank (TK-2120).

Slurry from the thermal process is pumped to the dewatering building where solids are removed for disposal (DISP2). Centrate from the dewatering process is returned to the thermal process after temporary storage in the Disposal Centrate Tanks (TK-2160 and TK-2460).

The vast majority of the water that enters the system leaves as clean, recovered distillate. Condensed vapors from the thermal system flow by gravity to a Barometric Condenser Hot Well (TK-2130) before being transferred to the Recovered Water Tank (TK-2140). Vapors from the Recovered Water Tank (TK-2140) are sent to the Thermal Oxidizer (U-1080). Most often, this distillate is planned to be reused in future oil and gas operations. If distillate production exceeds the need for recycled fracing water, the balance of the distillate stream may be discharged to a surface water source, but only if the chemical makeup of that distillate complies with strict water quality standards designated by appropriate government permits. This water treatment facility has been designed to meet those anticipated discharge water quality requirements.

Condensate from the Thermal System is collected in a Steam Condensate Flash Tank (TK-2085) before being transferred to a Condensate Treatment System and then collected in a Boiler Feedwater Tank (TK-2180). The condensate leaves the Boiler Feedwater Tank (TK-2180) and is pumped to the Boiler Deaerator Tank (TK-2315) prior to feeding the Boiler System. Blowdown from the Boiler System is collected in the Boiler Blowdown Flash Tank (TK-2450) and recycled into the process. The Condensate Treatment Process includes an ion exchange system that needs to be regenerated with brine. The brine will be stored in the Brine Maker (TK-2149) until it is required for regeneration.

Cooling water is required for various uses. Plant service water is used as make-up water to the cooling tower (CT-2335); this water is treated distillate, so it is of high quality. Blowdown from the tower will be released based on cooling water conductivity.

A cooling tower treatment package is included to satisfy regulatory requirements associated with the operation of the tower. One or more biocides will be added to control biological activity and to control health risks.

In the event that chemical cleaning is required in the Thermal System, the CIP Tank (TK-2320) will be used to store the cleaning solution that will be fed to the Thermal System.

Post-Treatment

From the Thermal System, distillate will flow to the Recovered Water Tank (TK-2140), which will be covered and vented with all off-gas being routed to the Thermal Oxidizer (U-1080). Distillate will then flow to Post Treatment Tank 1 (TK-2500) followed by Post Treatment Tanks 2 and 3 (TK-2550 and TK-2555). This is where the distillate will be post-treated for reduction of ammonia and benzene in order to achieve a water quality that is suitable for discharge to the environment. The treated water will then flow into the Post Treatment Clarifier (CF-2510) and the Post Treatment Effluent Tank (TK-2515), through one final post treatment process, and finally to the Product Water Storage Tank (TK-2545) before leaving site as qualifying effluent. Any sludge generated in the post treatment process will be sent to the Post Treatment Sludge Tank (TK-2520) and ultimately the same dewatering system as the pretreatment sludge by being returned to the Grit Clarifier in the pretreatment process.

During initial commissioning, a Breakpoint Chlorination Frac Tank (TK-2800) will be utilized to temporarily treat the distillate water for ammonia reduction.

Chemical Storage

Throughout the process flow, a number of chemicals will be stored and pumped throughout the site to assist in water treatment. These chemical material safety data sheets have been included in Attachment H of this application. Below is a tabled reference to all of the small storage bins and tanks that hold these chemicals. Some of these storage vessels hold inorganic materials or solids therefore have no resulting emissions. Please see the Emissions Summary in Attachment N for a full explanation for each vessel.

Ferric Chloride Storage Tank (TK-4000)	Sodium Bicarbonate Silo (TK-4012)	Caustic Bulk Storage Tank (TK-4020)
Hydrogen Peroxide Bulk Tank (TK-4025)	Sodium Sulfate Silo (TK- 4036)	Sodium Sulfate Day Tank (TK-4039)
Lime Silos A/B (TK-4046A/B)	Lime Slurry Tanks A&B (TK-4049A/B)	Polymer Totes (TK-4054, TK- 4057, TK-4120, TK-4155, and TK-4310)
Urea Tote (TK-4065)	Sodium Bisulfite Bulk Tank (TK-4080)	Methanol Bulk Storage Tank (TK-4115)
Phosphoric Acid Tote (TK- 4125)	Micronutrient Tote (TK-4150)	Sodium Hypochlorite Tote (TK-4185)
Hydrex 2252 Tote (TK-4190)	Calcium Chloride Bulk Tank (TK-4200)	Hydrex 2233 Tote (TK-4210)
Hydrex 1425 Tote (TK-4220)	Hydrex 1317 Tote (TK-4230)	Hydrex 1565 Tote (TK-4240)
Hydrex 1605 Tote (TK-4250)	Demulsifier Tote (TK-4260)	Calcium Carbonate Silo (TK- 4301)
Actiflo Polymer System Aging Tank (TK-4170)	Antiscalant Tote (TK-4255)	Liquid Carbon Dioxide Tank (TK-4075)
Breakpoint Chlorination System Sodium Hypochlorite Bulk Tank (TK-4500)	Antifoam Tote (TK-4015)	Crystallizer Antifoam Tote (TK-4270)
Sodium Bicarbonate Day Tank (TK-4017)		

Fuel Conditioning Skid

An offsite fuel conditioning skid will be used to condition the fuel gas that will be used at the Clearwater Facility. This skid will contain two (2) - 2.4 MMBtu/hr heaters (HTFUEL1 and HTFUEL2), and a pig receiver (VENT1). Other equipment located at the skid, such as a 500

gallon dry gas tank (TK-SLOP), an inlet separator, scrubber, and pressure vessel, will be in a closed loop and will not produce any emissions.

Other Support Equipment

An emergency generator (GEN-1) is located at the Facility and will be used to shut down the Facility in case of emergency. This generator will not supply long term backup power. An emergency flare (U-1090) located at the Facility will be used to treat the gas blanket (waste gas header) bleed stream when the thermal oxidizer is down for maintenance. Lastly, a fire water pump engine (ENG-2) will provide fire water to the cooling tower only in case of emergency.

Attachment H. Material Safety Data Sheets

Note: Some of the MSDS included in this attachment are representative and may not reflect the selected chemical supplier as the exact suppliers may not be known at this time.



Material Name: Produced Water

US GHS

SYNONYMS: Produced Brine Water, Brine, Brine Water, Formation Water

* * * Section 1 – PRODUCT AND COMPANY IDENTIFICATION * * *

PRODUCT NAME:	Produced Water	EMERGENCY PHONE:	(800) 878-1373
PRODUCT CODES:	Mixture	AFTER HOURS:	(800) 878-1373
ADDRESS: 16	ntero Resources 15 Wynkoop Street enver, Colorado 80202	CHEMTREC PHONE:	(800) 424-9300

* * * Section 2 – HAZARDS IDENTIFICATION * * *

GHS Classification:

Eye Irritant – Category 2A.

GHS LABEL ELEMENTS Symbol(s)



Signal Word Warning

Hazard Statements

Causes serious eye irritation

Precautionary Statements

Prevention

Wear protective gloves/protective clothing/eye protection/face protection.

Response

If on SKIN (or hair): Rinse skin with water / shower. Remove / Take off all contaminated clothing immediately.

Material Name: Produced Water

US GHS

If in EYES: Rinse cautiously with water for at least fifteen (15) minutes. Remove Contact Lenses, if present and easy to do. Continue rinsing.

If EYE irritation persists, get medical advice / attention.

Storage

Store in a secure area.

Disposal

Dispose of contents/containers in accordance with regulations.

* * * Section 3 – COMPOSITION / INFORMATION ON INGREDIENTS * * *

CAS #	Component	Percent
7732-18-5	Water	80
7647-14-5	Sodium Chloride	20

Because brine water is a natural product, composition can vary greatly.

* * * Section 4 – FIRST AID MEASURES * * *

First Aid: Eyes

Flush eyes with clean running water for at least fifteen (15) minutes. If irritation or redness develops from exposure, following flushing, seek medical attention.

First Aid: Skin

First aid is not required, normally. However, it is a good practice to wash any chemical from the skin.

First Aid: Ingestion (Swallowing)

First aid is not required, normally. If spontaneous vomiting occurs, lean the victim forward to reduce the risk of aspiration. Monitor for breathing difficulties. If symptoms develop, seek medical attention.

First Aid: Inhalation (Breathing)

Remove person to fresh air. If person is not breathing, provide artificial respiration. If necessary, provide additional oxygen once breathing is restored if trained to do so. Seek medical attention immediately.


Material Name: Produced Water

US GHS

Most important symptoms and effects

None known or anticipated.

* * * Section 5 – FIRE FIGHTING MEASURES * * *



NFPA 704 Hazard Class

Health: 1 Flammability: 0 Instability: 0 (0=Minimal, 1=Slight, 2=Moderate, 3=Serious, 4=Severe)

General Fire Hazards

No fire hazards are expected.

General Fire Hazards

No unusual fire or explosion hazards are expected. If container is not properly cooled, it can rupture in the heat of a fire.

Extinguishing Media

The material is non-flammable. Use extinguishing agent suitable for the type of surrounding fire.

Unsuitable Extinguishing Media

None

Fire Fighting Equipment / Instructions

Small fires in the beginning stage may typically be extinguished using handheld portable fire extinguishers and other firefighting equipment. Isolate area around container involved in fire and keep unauthorized personnel out. Stop spill/release if it can be done safely. Move undamaged containers from the immediate hazard area if it can be done safely. Cool equipment exposed to fire with water, if it can be done safely.

Hazardous Combustion Products

None Anticipated. See Section 9 for Flammable Properties including Flash Point and Flammable (Explosive) Limits

Material Name: Produced Water

* * * Section 6 – ACCIDENTAL RELEASE MEASURES * * *

Recovery and Neutralization

Contain and stop the source of the spill, if safe to do so.

Materials and Methods for Clean-Up

Notify relevant authorities in accordance with all applicable regulations. Immediate cleanup of any spill is recommended. Dike far ahead of spill for later recovery or disposal. Absorb spill with inert material such as sand or vermiculite, and place in suitable container for disposal. If spilled on water remove with appropriate methods (e.g. skimming, booms or absorbents). In case of soil contamination, remove contaminated soil for remediation or disposal, in accordance with local regulations.

Recommended measures are based on the most likely spillage scenarios of this material. However, local conditions and regulations may influence or limit the choice of appropriate actions to be taken. See Section 13 for information on appropriate disposal.

Emergency Measures

The material is not considered hazardous. Nevertheless, evacuate nonessential personnel and secure the area. Stay upwind and uphill, if possible.

Personal Precautions and Protective Equipment

Stay upwind and away from the spill/release. Avoid direct contact with the material. For large spillages, notify persons downstream of the spill/release. Isolate the immediate hazard area and keep unauthorized personnel out. Response and clean-up crews must be properly trained and must utilize proper protective equipment (see Section 8).

Environmental Precautions

Protect bodies of water by diking or absorbents, if possible. Do not flush down sewer or drainage systems. Use water sparingly to minimize environmental contamination and reduce disposal requirements. If a spill occurs on water, notify appropriate authorities and advise shipping of any hazard.

Prevention of Secondary Hazards

None

Material Name: Produced Water

* * * Section 7 – HANDLING AND STORAGE * * *

Handling Procedures

Wash thoroughly after handling. Use good personal hygiene practices and wear appropriate personal protective equipment (see section 8).

Do not enter confined spaces such as tanks or pits without following proper entry procedures such as ASTM D-4276 and 29 CFR 1910.146. Do not wear contaminated clothing or shoes.

Storage Procedures

Keep container(s) tightly closed and properly labeled. Use and store this material in cool, dry, well ventilated areas. Store only in approved containers. Keep away from any incompatible material (see Section 10). Protect container(s) against physical damage.

Incompatibilities

Keep away from excessive heat to prevent rupture of container.

* * * Section 8 – EXPOSURE CONTROLS / PERSONAL PROTECTION * * *

Component Exposure Limits

Water (7732-18-5) ACGIH: Not listed

Sodium Chloride (7647-14-5)

ACGIH: Not listed

Engineering Measures

If current ventilation practices are not adequate to maintain airborne concentrations below the established exposure limits, additional engineering controls may be required.

Personal Protective Equipment: Respiratory

Emergencies or conditions that could result in significant airborne exposures may require the use of NIOSH approved respiratory protection. An industrial hygienist or other appropriate health and safety professional should be consulted for specific guidance under these situations.

A respiratory protection program that meets or is equivalent to OSHA 29 CFR

Material Name: Produced Water

1910.134 and ANSI Z88.2 should be followed whenever workplace conditions warrant a respirator's use.

Personal Protective Equipment: Skin and Hands

The use of skin protection is not normally required; however, good industrial hygiene practice suggests the use of gloves or other appropriate skin protection whenever working with chemicals.

Personal Protective Equipment: Eyes

Safety glasses or goggles that meet or exceed ANSI Z-87.1 are recommended where there is a possibility of splashing or spraying.

Hygiene Measures

Emergency eye wash capability should be available in the near proximity to operations presenting a potential splash exposure. Use good personal hygiene practices. Avoid repeated and/or prolonged skin exposure. Wash hands before eating, drinking, smoking, or using toilet facilities. Promptly remove contaminated clothing and launder before reuse.

* * * Section 9 – PHYSICAL AND CHEMICAL PROPERTIES * * *					
Appearance:	Clear to Brown	Odor:	Salty		
Physical State:	Liquid	pH:	ND		
Vapor Pressure:	< 0.36 psia @ 70°F / 21.1°C	Vapor Density:	> 1		
Boiling Point:	212°F / 100°C	Melting Point:	2.4°F / -16.5°C		
Solubility (H2O):	Complete	Specific Gravity:	1.1 @ 68°F / 20°C		
Evaporation Rate:	Variable	VOC:	ND		
Octanol / H2O Coeff.:	ND	Flash Point:	ND		
Flash Point Method:	ND				
Lower Flammability Limit:	ND	Upper Flammability Limit:	ND		
(LFL):		(UFL):			
Auto Ignition:	ND	Burning Rate:	ND		

Material Name: Produced Water

*** Section 10 – CHEMICAL STABILITY & REACTIVITY INFORMATION ***

Chemical Stability

This is a stable material.

Hazardous Reaction Potential

Will react with alkali and alkaline metals to form flammable hydrogen gas.

Conditions to Avoid

Avoid contact with alkali metals (lithium, sodium, potassium), alkaline metals (beryllium, magnesium, calcium, strontium, and barium), and metallic hydrides like lithium aluminum hydride.

Hazardous Decomposition Products

Not anticipated under normal conditions of use.

Hazardous Polymerization

Not known to occur.

*** Section 11 - TOXICOLOGICAL INFORMATION ***

Acute Toxicity

A: General Product Information

Unlikely to be harmful.

B. Component Analysis – D50/LC50

Water (7732-18-5) Oral LD50 Rat 90 g/kg

Sodium Chloride (7647-14-5)

Oral LD50 Rat 3 g/kg

Potential Health Effects: Skin Corrosion Property / Stimulativeness

May cause skin irritation with prolonged or repeated contact. Not expected to be a skin sensitizer.

Potential Health Effects: Eye Critical Damage / Stimulativeness

Contact with eyes may cause moderate irritation.

Material Name: Produced Water

Potential Health Effects: Ingestion

Ingestion may result in nausea, vomiting, diarrhea, abdominal cramps, and dehydration (thirst).

Potential Health Effects: Inhalation

No information available on the mixture. However, none of the components have been classified for respiratory sensitization (or are below the concentration threshold for classification).

Generative Cell Mutagenicity

Not expected to cause genetic effects.

Carcinogenicity

General Product Information

Not expected to cause cancer. This substance is not listed as a carcinogen by IARC, NTP or OSHA.

Reproductive Toxicity

This product is not reported to have any reproductive toxicity effects.

Specified Target Organ General Toxicity: Single Exposure

This product is not reported to have any specific target organ general toxicity single exposure effects.

Specified Target Organ General Toxicity: Repeated Exposure

This product is not reported to have any specific target organ general toxicity multiple exposure effects.

Aspiration Respiratory Organs Hazard

The major health threat of ingestion occurs from the danger of aspiration (breathing) of liquid drops into the lungs, particularly from vomiting. Aspiration may result in chemical pneumonia (fluid in the lungs), severe lung damage, respiratory failure and even death.

* * * Section 12 - ECOLOGICAL INFORMATION * * *

Ecotoxicity

A: General Product Information

Keep out of sewers, drainage areas, and waterways. Report spills and releases, as applicable under Federal and State regulations.

Material Name: Produced Water

US GHS

Persistence / Degradability

No information available

Bioaccumulation

No information available

Mobility in Soil

No information available

* * * Section 13 – DISPOSAL CONSIDERATIONS * * *

Waste Disposal Instructions

See Section 7 for Handling Procedures. See Section 8 for Personal Protective Equipment Recommendations.

Disposal of Contaminated Containers or Packaging

Recover or recycle if possible. It is the responsibility of the generator to determine the toxicity and physical properties of the material generated so as to properly classify the waste and ensure disposal methods comply with applicable regulations.

This material, if discarded as produced, is not a RCRA "listed" hazardous waste, and is not believed to exhibit characteristics of hazardous waste. Consult state and local regulations regarding the proper disposal of this material. Do not dispose of brine water by draining onto the ground. This will result in soil and groundwater contamination. Waste arising from spillage or tank cleaning should be disposed of in accordance with applicable regulations.

Container contents should be completely used and containers should be emptied prior to discard. Container rinsate should not be considered a RCRA hazardous waste but must be disposed of with care and in full compliance with federal, state and local regulations. Larger empty containers, such as drums, should be returned to the distributor or to a qualified drum reconditioner. To assure proper disposal of smaller empty containers, consult with state and local regulations and disposal authorities.

* * * Section 14 – TRANSPORTATION INFORMATION * * *

DOT Information Shipping Description: Not Regulated UN #: Not Regulated

Material Name: Produced Water

*** Section 15 – REGULATORY INFORMATION ***

CERCLA/SARA – Section 302 Extremely Hazardous Substances and TPQs (in pounds):

This material does not contain any chemicals subject to the reporting requirements of SARA 302 and 40 CFR 372,

CERCLA/SARA – Section 313 and 40 CFR 372):

This material does not contain any chemicals subject to the reporting requirements of SARA 313 and 40 CFR 372.

EPA (CERCLA) Reportable Quantity (in pounds):

This material does not contain any chemicals with CERCLA Reportable Quantities.

State Regulations

Component Analysis

The following components appear on one or more of the following state hazardous substances list.

California Proposition 65:

This material does not contain any chemicals that are known to the State of California to cause cancer, birth defects or other reproductive harm at concentrations that trigger the warning requirements of California Proposition 65.

National Chemical Inventories:

All components are either listed on the US TSCA Inventory, or are not regulated under TSCA.

U.S. Export control classification Number: EAR99.

* * * Section 16 – OTHER INFORMATION * * *

NFPA® Hazard Rating

Fire	0	
Fire	0	Minimal
	Fire Reactivit Health Fire	Health 1 Fire 0 Reactivity0 Health 1 Fire 0 Physical 0

Material Name: Produced Water

Key/Legend

EPA = Environmental Protection Agency; TSCA = Toxic Substance Control Act: ACGIH = American Conference of Governmental Industrial Hygienists; IARC = International Agency for Research on Cancer; NIOSH = National Institute for Occupational Safety and Health; NTP = National Toxicology Program; OSHA = Occupational Safety and Health Administration; NJTSR = New Jersey Trade Secret Registry.

Literature References

None

Other Information

The information presented herein has been compiled from sources considered to be dependable, and is accurate and reliable to the best of our knowledge and belief, but is not guaranteed to be so. Since conditions of use are beyond our control, we make no warranties, expressed or implied, except those that may be contained in our written contract of sale or acknowledgment.

Vendor assumes no responsibility for injury to vendee or third persons proximately caused by the material if reasonable safety procedures are not adhered to as stipulated in the data sheet. Additionally, vendor assumes no responsibility for injury to vendee or third persons proximately caused by abnormal use of the material, even if reasonable safety procedures are followed. Furthermore, vendee assumes the risk in their use of the material.

Date of Preparation: January 28, 2014

Date of Last Revision: March 4, 2014

End of Sheet





Health	2
Fire	0
Reactivity	1
Personal Protection	С

Material Safety Data Sheet Calcium chloride, Anhydrous MSDS

Section 1: Chemical Product and Company Identification			
Product Name: Calcium chloride, Anhydrous	Contact Information:		
Catalog Codes: SLC5011, SLC2221, SLC4012, SLC4798, SLC1006	Sciencelab.com, Inc. 14025 Smith Rd. Houston, Texas 77396		
CAS#: 10043-52-4	US Sales: 1-800-901-7247		
RTECS: EV9800000	International Sales: 1-281-441-4400		
TSCA: TSCA 8(b) inventory: Calcium chloride, Anhydrous	Order Online: ScienceLab.com		
Cl#: Not available.	CHEMTREC (24HR Emergency Telephone), call: 1-800-424-9300		
Synonym:	International CHEMTREC, call: 1-703-527-3887		
Chemical Name: Calcium Chloride, Anhydrous	,		
Chemical Formula: CaCl2 For non-emergency assistance, call: 1-281-441-4400			

Section 2: Composition and Information on Ingredients

Composition:

Name

CAS #

% by Weight

Calcium chloride, Anhydrous

10043-52-4

100

Toxicological Data on Ingredients: Calcium chloride, Anhydrous: ORAL (LD50): Acute: 1000 mg/kg [Rat]. 1940 mg/kg [Mouse].

Section 3: Hazards Identification

Potential Acute Health Effects:

Hazardous in case of skin contact (irritant), of eye contact (irritant), of ingestion, of inhalation. Slightly hazardous in case of skin contact (permeator).

Potential Chronic Health Effects:

CARCINOGENIC EFFECTS: Not available. MUTAGENIC EFFECTS: Mutagenic for mammalian somatic cells. Mutagenic for bacteria and/or yeast. TERATOGENIC EFFECTS: Not available. DEVELOPMENTAL TOXICITY: Not available. The substance may be toxic to heart, cardiovascular system. Repeated or prolonged exposure to the substance can produce target organs damage.

Section 4: First Aid Measures

Eye Contact:

Check for and remove any contact lenses. In case of contact, immediately flush eyes with plenty of water for at least 15 minutes. Cold water may be used. Get medical attention.

Skin Contact:

In case of contact, immediately flush skin with plenty of water. Cover the irritated skin with an emollient. Remove contaminated clothing and shoes. Cold water may be used. Wash clothing before reuse. Thoroughly clean shoes before reuse. Get medical attention.

Serious Skin Contact:

Wash with a disinfectant soap and cover the contaminated skin with an anti-bacterial cream. Seek immediate medical attention.

Inhalation:

If inhaled, remove to fresh air. If not breathing, give artificial respiration. If breathing is difficult, give oxygen. Get medical attention.

Serious Inhalation: Not available.

Ingestion:

Do NOT induce vomiting unless directed to do so by medical personnel. Never give anything by mouth to an unconscious person. If large quantities of this material are swallowed, call a physician immediately. Loosen tight clothing such as a collar, tie, belt or waistband.

Serious Ingestion: Not available.

Section 5: Fire and Explosion Data

Flammability of the Product: Non-flammable.

Auto-Ignition Temperature: Not applicable.

Flash Points: Not applicable.

Flammable Limits: Not applicable.

Products of Combustion: Not available.

Fire Hazards in Presence of Various Substances: Not applicable.

Explosion Hazards in Presence of Various Substances:

Risks of explosion of the product in presence of mechanical impact: Not available. Risks of explosion of the product in presence of static discharge: Not available.

Fire Fighting Media and Instructions: Not applicable.

Special Remarks on Fire Hazards: Not available.

Special Remarks on Explosion Hazards: Furan-2-peroxycarboxylic acid + calcium chloride causes explosion at room temperature.

Section 6: Accidental Release Measures

Small Spill:

Use appropriate tools to put the spilled solid in a convenient waste disposal container. Finish cleaning by spreading water on the contaminated surface and dispose of according to local and regional authority requirements.

Large Spill:

Use a shovel to put the material into a convenient waste disposal container. Finish cleaning by spreading water on the contaminated surface and allow to evacuate through the sanitary system.

Section 7: Handling and Storage

Precautions:

Keep locked up.. Do not ingest. Do not breathe dust. Wear suitable protective clothing. In case of insufficient ventilation, wear suitable respiratory equipment. If ingested, seek medical advice immediately and show the container or the label. Avoid contact with skin and eyes. Keep away from incompatibles such as moisture.

Storage:

Hygroscopic. Keep container tightly closed. Keep container in a cool, well-ventilated area. Do not store above 30°C (86°F).

Section 8: Exposure Controls/Personal Protection

Engineering Controls:

Use process enclosures, local exhaust ventilation, or other engineering controls to keep airborne levels below recommended exposure limits. If user operations generate dust, fume or mist, use ventilation to keep exposure to airborne contaminants below the exposure limit.

Personal Protection: Safety glasses. Synthetic apron. Gloves (impervious).

Personal Protection in Case of a Large Spill:

Splash goggles. Full suit. Boots. Gloves. Suggested protective clothing might not be sufficient; consult a specialist BEFORE handling this product.

Exposure Limits: Not available.

Section 9: Physical and Chemical Properties

Physical state and appearance: Solid. (Crystalline solid.)

Odor: Odorless.

Taste: Saline.

Molecular Weight: 110.99 g/mole

Color: Colorless. White. Off-white.

pH (1% soln/water): 9 [Basic.]

Boiling Point: 1670°C (3038°F)

Melting Point: 772°C (1421.6°F)

Critical Temperature: Not available.

Specific Gravity: 2.15 (Water = 1)

Vapor Pressure: Not applicable.

Vapor Density: Not available.

Volatility: Not available.

Odor Threshold: Not available.

Water/Oil Dist. Coeff.: Not available.

lonicity (in Water): Not available.

Dispersion Properties: See solubility in water, acetone.

Solubility:

Easily soluble in cold water, hot water, acetone. Freely soluble in alcohol. Soluble in Acetic Acid.

Section 10: Stability and Reactivity Data

Stability: The product is stable.

Instability Temperature: Not available.

Conditions of Instability: Incompatible materials, moisture.

Incompatibility with various substances: Reactive with moisture.

Corrosivity: Non-corrosive in presence of glass.

Special Remarks on Reactivity:

Hygroscopic. Reacts violently (violent boiling) with water, generating heat. Forms flammable gases and evolves hydrogen when reacted with zinc. Solutions attack some metals. Generates heat and violent polymerization occurs when mixed with methyl vinyl ether. Bromine trifluoride reacts violently with and attacks calcium chloride.

Special Remarks on Corrosivity: Not available.

Polymerization: Will not occur.

Section 11: Toxicological Information

Routes of Entry: Absorbed through skin. Inhalation. Ingestion.

Toxicity to Animals: Acute oral toxicity (LD50): 1000 mg/kg [Rat].

Chronic Effects on Humans:

MUTAGENIC EFFECTS: Mutagenic for mammalian somatic cells. Mutagenic for bacteria and/or yeast. May cause damage to the following organs: heart, cardiovascular system.

Other Toxic Effects on Humans:

Hazardous in case of skin contact (irritant), of ingestion, of inhalation. Slightly hazardous in case of skin contact (permeator).

Special Remarks on Toxicity to Animals:

Lowest Published Lethal Dose: LDL [Rabbit] - Route: Oral; Dose: 1384 mg/kg

Special Remarks on Chronic Effects on Humans:

May affect genetic material based on animal data. May cause cancer (tumorigenic) based on animal data.

Special Remarks on other Toxic Effects on Humans:

Acute Potential Health Effects: Skin: May cause severe irritation and possible burns, especially if skin is wet. Contact with dry skin causes mild irritation. Contact of solid with moist/wet skin or skin contact with strong solutions may cause marked irritation or possible burns. Eyes: May cause severe irritation, possible transient corneal injury, and possible eye burns. Inhalation: May cause severe irritation of the upper respiratory tract with pain, inflammation and possible burns. Ingestion: May cause severe gastrointestinal (digestive) tract irritation with nausea, vomiting and possible burns. May affect cardiovascular system (cardiac disturbances, slow heart beat), behavior (seizures), metabolism, blood, and brain, respiration (rapid respiration). Chronic Potential Health Effects: effects may be delayed.

Section 12: Ecological Information

Ecotoxicity: Ecotoxicity in water (LC50): 100 mg/l 96 hours [Fish].

BOD5 and COD: Not available.

Products of Biodegradation:

Possibly hazardous short term degradation products are not likely. However, long term degradation products may arise.

Toxicity of the Products of Biodegradation: The products of degradation are less toxic than the product itself.

Special Remarks on the Products of Biodegradation: Not available.

Section 13: Disposal Considerations

Waste must be disposed of in accordance with federal, state and local environmental control regulations.

Section 14: Transport Information

DOT Classification: Not a DOT controlled material (United States).

Identification: Not applicable.

Special Provisions for Transport: Not applicable.

Section 15: Other Regulatory Information

Federal and State Regulations: TSCA 8(b) inventory: Calcium chloride, Anhydrous

Other Regulations: EINECS: This product is on the European Inventory of Existing Commercial Chemical Substances.

Other Classifications:

WHMIS (Canada): CLASS D-2B: Material causing other toxic effects (TOXIC).

DSCL (EEC):

R36- Irritating to eyes. S2- Keep out of the reach of children. S22- Do not breathe dust. S24- Avoid contact with skin.

HMIS (U.S.A.):

Health Hazard: 2

Fire Hazard: 0

Reactivity: 1

Personal Protection: C

National Fire Protection Association (U.S.A.):

Health: 2

Flammability: 0

Reactivity: 2

Specific hazard:

Protective Equipment:

Gloves (impervious). Synthetic apron. Wear appropriate respirator when ventilation is inadequate. Safety glasses.

Section 16: Other Information

References: Not available.

Other Special Considerations: Not available.

Created: 10/09/2005 04:31 PM

Last Updated: 05/21/2013 12:00 PM

The information above is believed to be accurate and represents the best information currently available to us. However, we make no warranty of merchantability or any other warranty, express or implied, with respect to such information, and we assume no liability resulting from its use. Users should make their own investigations to determine the suitability of the information for their particular purposes. In no event shall ScienceLab.com be liable for any claims, losses, or damages of any third party or for lost profits or any special, indirect, incidental, consequential or exemplary damages, howsoever arising, even if ScienceLab.com has been advised of the possibility of such damages.



MATERIAL SAFETY DATA SHEET

PRODUCT NAME: CARBON DIOXIDE, GAS

1. Chemical Product and Company Identification

BOC Gases, Division of The BOC Group, Inc. 575 Mountain Avenue Murray Hill, NJ 07974

TELEPHONE NUMBER: (908) 464-8100 **24-HOUR EMERGENCY TELEPHONE NUMBER:** CHEMTREC (800) 424-9300 BOC Gases Division of BOC Canada Limited 5975 Falbourne Street, Unit 2 Mississauga, Ontario L5R 3W6

TELEPHONE NUMBER: (905) 501-1700 **24-HOUR EMERGENCY TELEPHONE NUMBER:** (905) 501-0802 **EMERGENCY RESPONSE PLAN NO:** 20101

PRODUCT NAME: CARBON DIOXIDE, GAS CHEMICAL NAME: Carbon Dioxide COMMON NAMES/SYNONYMS: Carbonic Anhydride TDG (Canada) CLASSIFICATION: 2.2 WHMIS CLASSIFICATION: A

PREPARED BY: Loss Control (908)464-8100/(905)501-1700 **PREPARATION DATE:** 6/1/95 **REVIEW DATES:** 6/7/96

2. Composition, Information on Ingredients

INGREDIENT	% VOLUME	PEL-OSHA ¹	TLV-ACGIH ²	LD ₅₀ or LC ₅₀ Route/Species
Carbon Dioxide FORMULA: CO ₂ CAS: 124-38-9 RTECS #: FF6400000	99.8 TO 99.999	5000 ppm TWA	5000 ppm TWA 30,000 ppm STEL	Not Available

¹ As stated in 29 CFR 1910, Subpart Z (revised July 1, 1993)

² As stated in the ACGIH 1994-95 Threshold Limit Values for Chemical Substances and Physical Agents

3. Hazards Identification

EMERGENCY OVERVIEW

Oxygen levels below 19.5% may cause asphyxia. Carbon dioxide exposure can cause nausea and respiratory problems. High concentrations may cause vasodilation leading to circulatory collapse.

ROUTE OF ENTRY:

Skin Contact	Skin Absorption	Eye Contact	Inhalation	Ingestion
Yes	No	Yes	Yes	Yes

HEALTH EFFECTS:

Exposure Limits	Irritant	Sensitization
Yes	No	No
Teratogen	Reproductive Hazard	Mutagen
No	No	No
Synergistic Effects		
None reported		

Carcinogenicity: -- NTP: No IARC: No OSHA: No

EYE EFFECTS:

No adverse effects anticipated.

SKIN EFFECTS:

No adverse effects anticipated.

INGESTION EFFECTS:

No adverse effects anticipated.

INHALATION EFFECTS:

Carbon dioxide is the most powerful cerebral vasodilator known. Inhaling large concentrations causes rapid circulatory insufficiency leading to coma and death. Asphyxiation is likely to occur before the effects of carbon dioxide overexposure. Chronic, harmful effects are not known from repeated inhalation of low concentrations. Low concentrations of carbon dioxide cause increased respiration and headache.

Effects of oxygen deficiency resulting from simple asphyxiants may include: rapid breathing, diminished mental alertness, impaired muscular coordination, faulty judgement, depression of all sensations, emotional instability, and fatigue. As asphyxiation progresses, nausea, vomiting, prostration, and loss of consciousness may result, eventually leading to convulsions, coma, and death.

Oxygen deficiency during pregnancy has produced developmental abnormalities in humans and experimental animals.

NFPA HAZARD CODES

HMIS HAZARD CODES

RATINGS SYSTEM

0 = No Hazard 1 = Slight Hazard 2 = Moderate Hazard 3 = Serious Hazard 4 = Severe Hazard

Health:1Flammability:0Reactivity:0

Health: 1 Flammability: 0 Reactivity: 0

4. First Aid Measures

EYES:

Never introduce oil or ointment into the eyes without medical advice! If pain is present, refer the victim to an ophthalmologist for further treatment and follow up.

SKIN:

No adverse effects anticipated.

INGESTION:

Not anticipated.

INHALATION:

PROMPT MEDICAL ATTENTION IS MANDATORY IN ALL CASES OF OVEREXPOSURE TO CARBON DIOXIDE. RESCUE PERSONNEL SHOULD BE EQUIPPED WITH SELF-CONTAINED BREATHING APPARATUS. Conscious persons should be assisted to an uncontaminated area and inhale fresh air. Quick removal from the contaminated area is most important. Unconscious persons should be moved to an uncontaminated area, given mouth-to-mouth resuscitation and supplemental oxygen. Further treatment should be symptomatic and supportive.

5. Fire Fighting Measures

Conditions of Flammability: Nonf	lammable			
Flash point:	Method:		Autoignition	
None	Not Applicable		Temperature: None	
LEL(%): None		UEL(%): None		
Hazardous combustion products: 1	None			
Sensitivity to mechanical shock: None				
Sensitivity to static discharge: Nor	Sensitivity to static discharge: None			

FIRE AND EXPLOSION HAZARDS:

None. Nonflammable

6. Accidental Release Measures

Evacuate all personnel from affected area. Use appropriate protective equipment. If leak is in user's equipment, be certain to purge piping with inert gas prior to attempting repairs. If leak is in container or container valve, contact the appropriate emergency telephone number listed in Section 1 or call your closest BOC location.

7. Handling and Storage

Electrical Classification: Non-Hazardous

Dry carbon dioxide can be handled in most common structural materials. Moist carbon dioxide is generally corrosive by its formation of carbonic acid. For applications with moist Carbon Dioxide, 316, 309 and 310 stainless steels may be used as well as Hastelloy ® A, B, & C, and Monel ®. Ferrous Nickel alloys are slightly susceptible to corrosion. At normal temperatures carbon dioxide is compatible with most plastics and elastomers.

Use only in well-ventilated areas. Carbon dioxide vapor is heavier than air and will accumulate in low areas. Valve protection caps must remain in place unless container is secured with valve outlet piped to use point. Do not drag, slide or roll cylinders. Use a suitable hand truck for cylinder movement. Use a pressure reducing regulator when connecting cylinder to lower pressure (<3000 psig) piping or systems. Do not heat cylinder by any means to increase the discharge rate of product from the cylinder. Use a check valve or trap in the discharge line to prevent hazardous back flow into the system.

Protect cylinders from physical damage. Store in cool, dry, well-ventilated area away from heavily trafficked areas and emergency exits. Do not allow the temperature where cylinders are stored to exceed 125°F (52°C). Cylinders should be stored upright and firmly secured to prevent falling or being knocked over. Full and empty cylinders should be segregated. Use a "first in-first out" inventory system to prevent full cylinders being stored for excessive periods of time.

For additional storage recommendations, consult Compressed Gas Association's Pamphlet P-1.

Never carry a compressed gas cylinder or a container of a gas in cryogenic liquid form in an enclosed space such as a car trunk, van or station wagon. A leak can result in a fire, explosion, asphyxiation or a toxic exposure.

Maximum use for potable water 100 mg/l.

8. Exposure Controls, Personal Protection

EXPOSURE LIMITS¹:

INGREDIENT	% VOLUME	PEL-OSHA ²	TLV-ACGIH ³	LD ₅₀ or LC ₅₀ Route/Species
Carbon Dioxide FORMULA: CO ₂ CAS: 124-38-9 RTECS #: FF6400000	99.8 TO 99.999	5000 ppm TWA	5000 ppm TWA 30,000 ppm STEL	Not Available

¹ Refer to individual state of provincial regulations, as applicable, for limits which may be more stringent than

those listed here.

² As stated in 29 CFR 1910, Subpart Z (revised July 1, 1993)

³ As stated in the ACGIH 1994-1995 Threshold Limit Values for Chemical Substances and Physical Agents.

IDLH (Carbon Dioxide): 50,000 ppm

ENGINEERING CONTROLS:

Use local exhaust to prevent accumulation of high concentrations so as to reduce the oxygen level in the air to less than 19.5% and the carbon dioxide concentration below the exposure limit.

EYE/FACE PROTECTION:

Safety goggles or glasses as appropriate for the job.

SKIN PROTECTION:

Protective gloves of any material appropriate for the job.

RESPIRATORY PROTECTION:

MSDS: G-8 Revised: 6/7/96

Positive pressure air line with full-face mask and escape bottle or self-contained breathing apparatus should be available for emergency use.

OTHER/GENERAL PROTECTION:

Safety shoes.

9. Physical and Chemical Properties

PARAMETER	VALUE	UNITS
Physical state (gas, liquid, solid)	: Gas	
Vapor pressure at 70 °F	: 856	psia
Vapor density at 70 °F, 1 atm (Air = 1)	: 1.53	
Evaporation point	: Not Available	
Boiling point (CO2 Sublimes)	: -109.3	°F
	: -78.5	°C
Freezing point	: -69.8	°F
	: -56.6	°C
pH	: Not Available	
Specific gravity	: Not Available	
Oil/water partition coefficient	: Not Available	
Solubility (H20)	: Very soluble	
Odor threshold	: Not Applicable	
Odor and appearance	: A colorless, odorless	s gas.

10. Stability and Reactivity

STABILITY:

Stable

INCOMPATIBLE MATERIALS:

Certain reactive metals, hydrides, moist cesium monoxide, or lithium acetylene carbide diammino may ignite. Passing carbon dioxide over a mixture of sodium peroxide and aluminum or magnesium may explode.

HAZARDOUS DECOMPOSITION PRODUCTS:

Carbon monoxide and oxygen when heated above $3092 \,^{\circ}F(1700 \,^{\circ}C)$. Carbonic acid is formed in the presence of moisture.

HAZARDOUS POLYMERIZATION:

Will not occur.

11. Toxicological Information

REPRODUCTIVE:

Oxygen deficiency during pregnancy has produced developmental abnormalities in humans and experimental animals.

Exposure of female rats to 60,000 ppm carbon dioxide for 24 hours has produced toxic effects to the embryo and fetus in pregnant rats. Toxic effects to the reproductive system have been observed in other mammalian species at similar concentrations.

OTHER:

MSDS: G-8 Revised: 6/7/96

Carbon dioxide is the most powerful cerebral vasodilator known. Inhaling large concentrations causes rapid circulatory insufficiency leading to coma and death. Chronic, harmful effects are not known from repeated inhalation of low (3 to 5 molar %) concentrations.

12. Ecological Information

No data given.

13. Disposal Considerations

Do not attempt to dispose of residual waste or unused quantities. Return in the shipping container PROPERLY LABELED, WITH ANY VALVE OUTLET PLUGS OR CAPS SECURED AND VALVE PROTECTION CAP IN PLACE to BOC Gases or authorized distributor for proper disposal.

14. Transport Information

PARAMETER	United States DOT	Canada TDG
PROPER SHIPPING NAME:	Carbon Dioxide	Carbon Dioxide
HAZARD CLASS:	2.2	2.2
IDENTIFICATION NUMBER:	UN 1013	UN 1013
SHIPPING LABEL:	NONFLAMMABLE GAS	NONFLAMMABLE GAS

15. Regulatory Information

SARA TITLE III NOTIFICATIONS AND INFORMATION

SARA TITLE III HAZARD CLASSES:

Acute Health Hazard Sudden Release of Pressure Hazard

16. Other Information

Compressed gas cylinders shall not be refilled without the express written permission of the owner. Shipment of a compressed gas cylinder which has not been filled by the owner or with his/her (written) consent is a violation of transportation regulations.

DISCLAIMER OF EXPRESSED AND IMPLIED WARRANTIES:

Although reasonable care has been taken in the preparation of this document, we extend no warranties and make no representations as to the accuracy or completeness of the information contained herein, and assume no responsibility regarding the suitability of this information for the user's intended purposes or for the consequences of its use. Each individual should make a determination as to the suitability of the information for their particular purpose(s).

MATERIAL SAFETY DATA SHEET



Bayer MaterialScience LLC Product Safety & Regulatory Affairs

100 Bayer Road Pittsburgh, PA 15205-9741 USA

TRANSPORTATION EMERGENCY

CALL CHEMTREC: INTERNATIONAL: (800) 424-9300 (703) 527-3887

NON-TRANSPORTATION

Emergency Phone: Information Phone: Call Chemtrec (800) 662-2927

1. Product and Company Identification

Product Name: Material Number: CAS-No.: CAUSTIC SODA SOLUTION (50%) 5452627 1310-73-2

2. Hazards Identification

Emergency Overview

Danger Color: Clear, Opaque **Form:** liquid **Odor:** Odorless. Water runoff from fire fighting may be corrosive. Irritating gases/fumes may be given off during burning or thermal decomposition. Contact with metals liberates flammable gas. Reacts violently with water. Causes respiratory tract burns. Causes skin burns. May be harmful if absorbed through skin. Causes eye burns. Causes digestive tract burns. Harmful if swallowed.

Potential Health Effects

Primary Routes of Entry: Skin Contact, Eye Contact, Ingestion, Inhalation

Medical Conditions Aggravated by Skin disorders, Respiratory disorders, Eye disorders Exposure:

HUMAN EFFECTS AND SYMPTOMS OF OVEREXPOSURE

<u>Inhalation</u> Acute Inhalation For Component: <u>Sodium hydroxide</u> Corrosive with symptoms of coughing, burning, ulceration, and pain.

<u>Skin</u>

Acute Skin For Component: <u>Sodium hydroxide</u>

Corrosive with symptoms of reddening, itching, swelling, burning and possible permanent damage.

<u>Eye</u> Acute Eye For Component: <u>Sodium hydroxide</u>

Material Name: CAUSTIC SODA SOLUTION (50%)

Page: 1 of 8 Report version: 2.10

Corrosive with symptoms of reddening, tearing, swelling, burning and possible permanent damage.

<u>Ingestion</u> Acute Ingestion For Component: <u>Sodium hydroxide</u> Harmful if swallowed. Corrosive to the digestive tract with symptoms of burning and ulceration.

<u>General Effects of Exposure</u> <u>Chronic Effects of Exposure</u> For Product: CAUSTIC SODA SOLUTION (50%) Repeated or prolonged overexposure may cause effects as noted under acute health effects.

Carcinogenicity:

No carcinogenic substances as defined by IARC, NTP and/or OSHA

3. Composition/Information on Ingredients

Hazardous components

Weight percentCom45 - 55%Sodia

<u>Components</u> Sodium hydroxide <u>CAS-No.</u> 1310-73-2

4. First aid measures

Eye contact

In case of contact, immediately flush eyes with plenty of water for at least 15 minutes. Use fingers to ensure that eyelids are separated and that the eye is being irrigated. Call a physician immediately.

Skin contact

Wash off immediately with plenty of water for at least 15 minutes. Immediately remove contaminated clothing and shoes. Call a physician immediately. Wash clothing and shoes before reuse.

Inhalation

If inhaled, remove to fresh air. If breathing is difficult, give oxygen. If not breathing, give artificial respiration using a pocket mask type resuscitator. Call a physician immediately.

Ingestion

Do not induce vomiting. If conscious, give 2 glasses of water. Get immediate medical attention. Never give anything by mouth to an unconscious person.

5. Firefighting measures

Suitable extinguishing media:

Carbon dioxide (CO2), Foam, Dry chemical

Special Fire Fighting Procedures

Firefighters should be equipped with self-contained breathing apparatus to protect against potentially toxic and irritating fumes.

 Material Name: CAUSTIC SODA SOLUTION (50%)
 Article Number: 5452627

 Page: 2 of 8
 Report version: 2.10

Unusual Fire/Explosion Hazards

Water runoff from fire fighting may be corrosive. Toxic and irritating gases/fumes may be given off during burning or thermal decomposition. Contact with metals liberates flammable gas.

6. Accidental release measures

Spill and Leak Procedures

Cleanup personnel must use appropriate personal protective equipment. Cover spill with inert material (e. g., dry sand or earth) and collect for proper disposal. Do not allow spilled material or wash water to enter sewers, surface waters, or groundwater systems. Decontaminant/Neutralizer: Dilute hydrochloric acid solution. Wash spill area with water. Collect wash water for approved disposal.

7. Handling and storage

Storage period

Not Applicable

Handling/Storage Precautions

Do not breathe vapours or spray mist. Do not get on skin or clothing. Do not get in eyes. Do not taste or swallow. Use only with adequate ventilation/personal protection. Wash thoroughly after handling. Keep container closed when not in use.

Further Info on Storage Conditions

Material can be stored safely at ambient temperatures. Do not expose to direct sunlight. Protect from freezing. This product is corrosive to metal(s). Product can react with water.

8. Exposure controls/personal protection

Sodium hydroxide (1310-73-2) US. ACGIH Threshold Limit Values Ceiling Limit Value: 2 mg/m3 US. OSHA Table Z-1 Limits for Air Contaminants (29 CFR 1910.1000)

PEL: 2 mg/m3

Industrial Hygiene/Ventilation Measures

General dilution and local exhaust as necessary to control airborne vapors, mists, dusts and thermal decomposition products below appropriate airborne concentration standards/guidelines.

Respiratory protection

In case of insufficient ventilation, wear suitable respiratory equipment.

Hand protection

Permeation resistant gloves.

Eye protection

Chemical resistant goggles must be worn., Chemical safety goggles in combination with a full face shield if a splash hazard exists.

Skin and body protection

Material Name: CAUSTIC SODA SOLUTION (50%)

Page: 3 of 8 Report version: 2.10

Permeation resistant clothing and foot protection.

Additional Protective Measures

Employees should wash their hands and face before eating, drinking, or using tobacco products. Educate and train employees in the safe use and handling of this product. Emergency showers and eye wash stations should be available.

9. Physical and chemical properties

Form: Color:	liquid Clear, Opaque
Odor:	Odorless
pH:	14
Melting Point:	12 °C (53.6 °F)
Boiling point/boiling range:	140 °C (284 °F) @ 1,013 hPa
Flash point:	Not Applicable
Vapour pressure:	13 mmHg @ 15.56 °C (60.01 °F)
Density:	1.54 g/cm ³ @ 15 °C (59 °F) (DIN 51757)
	1.52 g/cm ³ @ 20 °C (68 °F) (DIN 51757)
	1.505 g/cm ³ @ 50 °C (122 °F) (DIN 51757)
Specific Gravity:	1.53 @ 15.56 °C (60.01 °F)
Solubility in Water:	Soluble
Viscosity, dynamic:	79 mPa.s @ 20 °C (68 °F)

10. Stability and reactivity

Hazardous Reactions

Hazardous polymerisation does not occur.

Hazardous polymerisation does not occur.

Stability

Stable

Stable

Materials to avoid

Combustible material, Acids, Halogenated compounds, Halogens, Metals, Oxidizing agents, Peroxides, Organic nitro compounds

Oxidizing agents

Conditions to avoid

Avoid contact with moisture / water. Do not expose to direct sunlight. Protect from freezing.

Heat, flames and sparks.

Hazardous decomposition products

By Fire and Thermal Decomposition: Sodium oxides, other potentially toxic fumes Other decomposition products Hydrogen; By Fire and Thermal Decomposition: Phenol; Carbon monoxide, Carbon oxides, other potentially toxic fumes

11. Toxicological information

<u>Toxicity Data for</u> CAUSTIC SODA SOLUTION (50%) <u>Toxicity Data for Sodium hydroxide</u> <u>Acute oral toxicity</u> LD50: 140 - 340 mg/kg (Rat)

Acute dermal toxicity

LD50: 1,350 mg/kg (rabbit)

Skin irritation Human, Corrosive

Eye irritation Human, severe irritant

Sensitisation Skin sensitisation:: negative (Human experience, Patch Test)

Mutagenicity

Genetic Toxicity in Vitro: Ames: negative (Salmonella typhimurium) Positive and negative results were seen in various in vitro studies. Genetic Toxicity in Vivo: Micronucleus Assay: (mouse, Male/Female, intraperitoneal) negative

12. Ecological information

<u>Ecological Data for</u> CAUSTIC SODA SOLUTION (50%) <u>Ecological Data for Sodium hydroxide</u> <u>Acute and Prolonged Toxicity to Fish</u> LC50: 45.4 mg/L (50 %, pH 8) (Rainbow (Donaldson)Trout (Oncorhynchus mykiss), 96 h)

Acute Toxicity to Aquatic Invertebrates

LC100: 156 mg/L (pH 9.1 - 9.5) (Water flea (Daphnia magna))

Toxicity to Aquatic Plants

The freshwater algae are destroyed at a pH of >8.5.

13. Disposal considerations

Waste Disposal Method

Waste disposal should be in accordance with existing federal, state and local environmental control laws.

Empty Container Precautions

Recondition or dispose of empty container in accordance with governmental regulations. Do not reuse empty container without proper cleaning. Label precautions also apply to this container when empty.

14. Transport information

Land transport (DOT)

Proper shipping name:	Sodium hydroxide solution
Hazard Class or Division:	8
UN/NA Number:	UN1824
Packaging group:	II
Hazard Label(s):	Corrosive
<u>RSPA/DOT Regulated Components</u> Sodium hydroxide	<u>i</u> :
Reportable Quantity:	907 kg (2000 lb)
Sea transport (IMDG) Proper shipping name: Hazard Class or Division: UN number: Packaging group: Hazard Label(s):	SODIUM HYDROXIDE SOLUTION 8 UN1824 II CORROSIVE
Air transport (ICAO/IATA) Proper shipping name: Hazard Class or Division: UN number: Packaging group: Hazard Label(s):	Sodium hydroxide solution 8 UN1824 II CORROSIVE

Additional Transportation Information

Pollution category: Y - Ship type: 3

15. Regulatory information

United States Federal Regulations

OSHA Hazcom Standard Rating: Hazardous

US. Toxic Substances Control Act: Listed on the TSCA Inventory.

US. EPA CERCLA Hazardous Substances (40 CFR 302): <u>Components</u> Sodium hydroxide

Sodium hydroxide Reportable quantity: 1000 lbs

SARA Section 311/312 Hazard Categories: Acute Health Hazard, Reactivity Hazard, Chronic Health Hazard

US. EPA Emergency Planning and Community Right-To-Know Act (EPCRA) SARA Title III Section 302 Extremely Hazardous Substance (40 CFR 355, Appendix A): <u>Components</u> None

US. EPA Emergency Planning and Community Right-To-Know Act (EPCRA) SARA Title III Section 313 Toxic Chemicals (40 CFR 372.65) - Supplier Notification Required: <u>Components</u> None

Material Name: CAUSTIC SODA SOLUTION (50%)

US. EPA Resource Conservation and Recovery Act (RCRA) Composite List of Hazardous Wastes and Appendix VIII Hazardous Constituents (40 CFR 261)

Under RCRA, it is the responsibility of the person who generates a solid waste, as defined in 40 CFR 261.2, to determine if that waste is a hazardous waste., In its purchased form, this product meets the criteria of corrosivity under 40 CFR 261.22(a), and, when discarded in that form, should be managed as a hazardous waste.

State Right-To-Know Information

The following chemicals are specifically listed by individual states; other product specific health and safety data in other sections of the MSDS may also be applicable for state requirements. For details on your regulatory requirements you should contact the appropriate agency in your state.

Massachusetts, New Jersey or Pennsylvania Right to Know Substance Lists:

Weight percent	Components	CAS-No.
>=1%	Water	7732-18-5
45 - 55%	Sodium hydroxide	1310-73-2

New Jersey Environmental Hazardous Substances List and/or New Jersey RTK Special Hazardous Substances Lists:

Weight percent	<u>Components</u>	CAS-No.
45 - 55%	Sodium hydroxide	1310-73-2

California Prop. 65:

To the best of our knowledge, this product does not contain any of the listed chemicals, which the state of California has found to cause cancer, birth defects or other reproductive harm.

16. Other information

NFPA 704M Rating

Health	3	
Flammability	0	
Reactivity	2	
Other		
0 T ' 'C' / 1 O		

0=Insignificant 1=Slight 2=Moderate 3=High 4=Extreme

HMIS Rating

Health	3*
Flammability	0
Physical Hazard	2

0=Minimal 1=Slight 2=Moderate 3=Serious 4=Severe

* = Chronic Health Hazard

The method of hazard communication for Bayer MaterialScience LLC is comprised of Product Labels and Material Safety Data Sheets. HMIS and NFPA ratings are provided by Bayer MaterialScience LLC as a customer service.

Contact person:

Product Safety Department

Material Name: CAUSTIC SODA SOLUTION (50%)

Page: 7 of 8 Report version: 2.10

Telephone:(412) 777-2835MSDS Number:112000014025Version Date:07/20/2014Report version:2.10

This information is furnished without warranty, express or implied. This information is believed to be accurate to the best knowledge of Bayer MaterialScience LLC. The information in this MSDS relates only to the specific material designated herein. Bayer MaterialScience LLC assumes no legal responsibility for use of or reliance upon the information in this MSDS.

Changes since the last version are highlighted in the margin. This version replaces all previous versions.



Material Name: Natural Gas Condensate

US GHS

SYNONYMS: Drips; Condensate; Field Condensate; Gas Well Condensate; High Pressure Inlet Liquids; Lease Condensate; Natural Gas Liquids; Pipeline Liquids

* * * Section 1 – PRODUCT AND COMPANY IDENTIFICATION * * *

PRODUCT NAM		EMERGENCY PHONE: AFTER HOURS:	(800) 878-1373 (800) 878-1373
ADDRESS:	Antero Resources 1615 Wynkoop Street Denver, Colorado 80202	CHEMTREC PHONE:	(800) 424-9300

* * * Section 2 – HAZARDS IDENTIFICATION * * *

GHS Classification:

Flammable Liquids – Category 2. Acute Toxicity Inhalation – Category 3 Germ Cell Mutagenicity – Category 1B Carcinogenicity – Category 1A Specific Target Organ Systemic Toxicity (STOT) – Single Exposure Category 3 Specific Target Organ Systemic Toxicity (STOT) – Repeat Exposure Category 1 Aspiration Toxicity – Category 1 Toxic to the Aquatic Environment Acute – Category 3

GHS LABEL ELEMENTS



Signal Word Danger

Material Name: Natural Gas Condensate

US GHS

Hazard Statements

Highly flammable liquid and vapor.
Toxic if inhaled.
May cause genetic defects.
May cause cancer.
May cause respiratory irritation.
May cause drowsiness or dizziness.
May cause damage to organs (liver, kidneys, blood, nervous system, and skin) through prolonged or repeated exposure.
May be fatal if swallowed and enters airways.
Harmful to aquatic life.

Precautionary Statements

Prevention

Keep away from heat/sparks/open flames/hot surfaces. No smoking. Keep container tightly closed.

Ground/bond container and receiving equipment.

Use explosion-proof electrical/ventilating/lighting equipment.

Use only non-sparking tools.

Take precautionary measures against static discharge.

Wear protective gloves/protective clothing/eye protection/face protection.

Do not breathe gas/mist/vapors/spray.

Do not handle until all safety precautions have been read and understood. Wash thoroughly after handling.

Do not eat, drink or smoke when using this product.

Use only outdoors or in a well-ventilated area.

Avoid release to the environment.

Response

If on SKIN (or hair): Wash with plenty of soap and water. Remove / Take off all contaminated clothing immediately. Rinse skin with water/shower.

If INHALED: Remove victim to fresh air and keep comfortable for breathing. Call a poison center/doctor if the victim feels unwell.

If SWALLOWED: Immediately call a poison center or doctor / physician. Do not Induce vomiting.

If exposed or concerned: Get medical advice/attention.

In case of fire: Use water spray, fog or fire-fighting foam.

Storage

Store in a well-ventilated place. Keep cool. Store in a secure area.

Material Name: Natural Gas Condensate

Disposal

Dispose of contents/containers in accordance with local/regional/national/international regulations.

CAS #	Component	Percent
111-65-9	Octanes	25 - 95
142-82-5	Heptanes	25 - 95
110-54-3	Hexanes as n-Hexane	25 - 95
109-66-0	Pentanes as n-Pentane	5 - 70
106-97-8	N-butane	0 - 45
74-98-6	Propane	0 - 15
78-84-0	Ethane	0 - 5
71-43-2	Benzene	< 1
108-88-3	Toluene	< 1
1330-20-7	m-,o-,p-Xylene	< 1

Because natural gas condensate is a natural product, composition can vary greatly.

* * * Section 4 – FIRST AID MEASURES * * *

First Aid: Eyes

Flush eyes with clean running water for at least fifteen (15) minutes. Following flushing, seek medical attention.

First Aid: Skin

Remove contaminated clothing. Wash contaminated areas thoroughly with soap and water or waterless hand cleanser. Obtain medical attention if irritation or redness develops. Wash contaminated clothing before reuse.

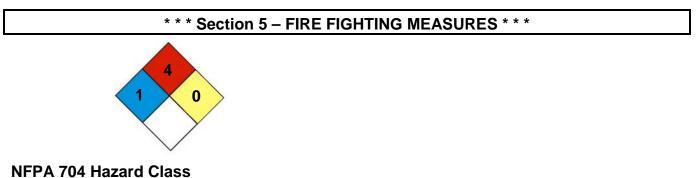
First Aid: Ingestion (swallowing)

DO NOT INDUCE VOMITING. Do not give liquids. Obtain immediate medical attention. If spontaneous vomiting occurs, lean the victim forward to reduce the risk of aspiration. Monitor for breathing difficulties. Small amounts of material which enter the mouth should be rinsed out until the taste is dissipated.

Material Name: Natural Gas Condensate

First Aid: Inhalation (breathing)

Remove person to fresh air. If person is not breathing, provide artificial respiration. If necessary, provide additional oxygen once breathing is restored if trained to do so. Seek medical attention immediately.



Health: 1 Flammability: 4 Instability: 0 (0-Minimal, 1-Slight, 2-Moderate, 3-Serious, 4-Severe)

General Fire Hazards

See Section 9 for Flammability Properties.

Extremely flammable. Vapors may be ignited rapidly when exposed to heat, spark, open flame, or other source of ignition (e.g., static electricity, pilot lights, mechanical / electrical equipment, and electronic devices such as cell phones, computers, calculators, and pagers which have not been certified as intrinsically safe). Flammable vapors can burn in the open or explode in confined spaces. Vapors are heavier than air, and may travel distances to an ignition source and flash back. Runoff to sewer systems may cause fire or explosion.

Hazardous Combustion Products

Carbon monoxide, carbon dioxide and non-combusted hydrocarbons (smoke).

Extinguishing Media

SMALL FIRES: Any extinguisher suitable for Class B fires, dry chemical, firefighting foam, water spray, carbon dioxide (CO_2), or other gaseous extinguishing agents. Use caution when applying CO2 in confined spaces.

LARGE FIRES: Water spray, fog or fire-fighting foam. Water may be ineffective for fighting the fire, but may be used to cool fire-exposed containers.

Unsuitable Extinguishing Media

None

Material Name: Natural Gas Condensate

US GHS

Fire Fighting Equipment / Instructions

Small fires in the beginning stage may typically be extinguished using handheld portable fire extinguishers and other firefighting equipment. Isolate area around container involved in fire. Cool tanks, shells, and containers exposed to fire and excessive heat with water. For massive fires the use of unmanned hose holders or monitor nozzles may be advantageous to minimize personnel exposure. Major fires may require withdrawal, allowing the tank to burn. Large storage tank fires typically require specially trained personnel and equipment to extinguish the fire, often including the need for properly applied firefighting foam.

Firefighting activities that may result in potential exposure to high heat, smoke or toxic by-products of combustion should require NIOSH/MSHA- approved pressure-demand self-contained breathing apparatus with full face piece and full protective clothing.

* * * Section 6 – ACCIDENTAL RELEASE MEASURES * * *

Recovery and Neutralization

Contain and stop the source of the spill, if safe to do so.

Materials and Methods for Clean-Up

Notify relevant authorities in accordance with all applicable regulations. Immediate cleanup of any spill is recommended. Dike far ahead of spill for later recovery or disposal. Absorb spill with inert material such as sand or vermiculite, and place in suitable container for disposal. If spilled on water remove with appropriate methods (e.g. skimming, booms or absorbents). In case of soil contamination, remove contaminated soil for remediation or disposal, in accordance with local regulations.

Recommended measures are based on the most likely spillage scenarios for this material; however local conditions and regulations may influence or limit the choice of appropriate actions to be taken.

Emergency Measures

Evacuate nonessential personnel and secure all ignition sources. No road flares, smoking or flames in hazard area. Consider wind direction. Stay upwind and uphill, if possible. Vapor cloud may be white, but color will dissipate as cloud disperses. Fire and explosion hazard is still present.

Personal Precautions and Protective Equipment

Response and clean-up crews must be properly trained and must utilize proper protective equipment (see Section 8). Extremely flammable. Spillages of liquid product will create a fire hazard and may form an explosive atmosphere. Keep all sources of

Page 5 of 17

Material Name: Natural Gas Condensate

ignition and hot metal surfaces away from spill/release if safe to do so.

The use of explosion-proof electrical equipment is recommended. Stay upwind and away from spill/release. Avoid direct contact with material. For large spillages, notify persons downwind of the spill/release, isolate immediate hazard area and keep unauthorized personnel out. Wear appropriate protective equipment, including respiratory protection, as conditions warrant (see Section 8). See Sections 2 and 7 for additional information on hazards and precautionary measures.

Environmental Precautions

Protect bodies of water by diking, absorbents, or absorbent boom, if possible. Do not flush down sewer or drainage systems, unless system is designed and permitted to handle such material. The use of firefighting foam may be useful in certain situations to reduce vapors. If spill occurs on water notify appropriate authorities and advise shipping of any hazard. Spills into or upon navigable waters, the contiguous zone, or adjoining shorelines that cause a sheen or discoloration on the surface of the water, may require notification of the National Response Center (phone number 800-424-8802).

Prevention of Secondary Hazards

None

* * * Section 7 – HANDLING AND STORAGE * * *

Handling Procedures

Keep away from flame, sparks and excessive temperatures. Bond and ground containers. Use non-sparking tools. Use only outdoors or in well ventilated areas. Wear protective gloves / clothing and eye / face protection. Wash thoroughly after handling. Use good personal hygiene practices and wear appropriate personal protective equipment (see section 8).

Storage Procedures

Store only in approved containers. Bond and ground containers. Keep away from flame, sparks, excessive temperatures and open flames. Keep containers closed and clearly labeled. Empty product containers or vessels may contain explosive vapors. Do not pressurize, cut, heat, weld or expose containers to sources of ignition.

Store in a well-ventilated area. This storage area should comply with NFPA 30 "Flammable and Combustible Liquid Code". Avoid storage near incompatible materials. The cleaning of tanks previously containing this product should follow API Recommended Practice (RP) 2013 "Cleaning Mobile Tanks In Flammable and Combustible Liquid Service" and API RP 2015 "Cleaning Petroleum Storage Tanks."

Material Name: Natural Gas Condensate

Incompatibilities

Keep away from strong oxidizers, ignition sources and heat.

* * * Section 8 – EXPOSURE CONTROLS / PERSONAL PROTECTION * * *

Component Exposure Limits

Octanes (111-65-9)

ACGIH: 300 ppm TWA (listed under Octane, all isomers)

Heptanes (142-82-5)

ACGIH: 400 ppm TWA (listed under n-Heptane)

n-Hexane (110-54-3)

ACGIH: 20 ppm TWA (listed under n-Hexane)

n-Pentane (109-66-0)

ACGIH: 600 ppm TWA (listed under Pentane, all isomers)

n-Butane (106-97-8)

ACGIH: 600 ppm TWA (listed under n-Butane)

Propane (74-98-6)

ACGIH: 1000 ppm TWA (listed under Aliphatic hydrocarbon gases C1-C4)

Ethane (74-84-0)

ACGIH: 1000 ppm TWA (listed under Aliphatic hydrocarbon gases C1-C4)

Benzene (71-43-2)

ACGIH: 0.5 ppm (TWA); NIOSH: 0.1 ppm (TWA); OSHA 1 ppm (TWA)

Toluene (108-88-3)

ACGIH: 20 ppm TWA (listed under Toluene)

m-, o-, p-Xylene (1330-20-7)

ACGIH: 100 ppm TWA (listed under Xylene o, m & p isomers)

Material Name: Natural Gas Condensate

Engineering Measures

Use adequate ventilation to keep vapor concentrations of this product below occupational exposure and flammability limits, particularly in confined spaces. Use explosion-proof equipment and lighting in classified / controlled areas.

Personal Protective Equipment: Respiratory

Use a NIOSH-approved positive-pressure, supplied air respirator with escape bottle or self-contained breathing apparatus (SCBA) for gas concentrations above occupational exposure limits, for potential for uncontrolled release, if exposure levels are not known, or in an oxygen-deficient atmosphere (oxygen content less than 19.5 percent). A respiratory program that meets or is equivalent to OSHA 29 CFR 1910.134 and ANSI Z88.2 should be followed whenever workplace conditions warrant the use of a respirator.

If benzene concentrations equal or exceed applicable exposure limits, OSHA requirements for personal protective equipment, exposure monitoring, and training may apply (29 CFR 1910.1028 – Benzene).

CAUTION: Flammability limits (i.e., explosion hazard should be considered when assessing the need to expose personnel to concentrations requiring respiratory protection.

Personal Protective Equipment: Hands

Gloves constructed of nitrile or neoprene are recommended.

Personal Protective Equipment: Eyes

Safety glasses or goggles are recommended where there is a possibility of splashing or spraying. Eye protection that meets or exceeds ANSI Z.87.1 is recommended. Depending on conditions of use, a face shield may be necessary.

Personal Protective Equipment: Skin and Body

Chemical protective clothing such as of E.I. DuPont TyChem®, Saranex® or equivalent recommended based on degree of exposure. Note: The resistance of specific material may vary from product to product as well as with degree of exposure. Consult manufacturer specifications for further information.

Hygiene Measures

Emergency eye wash capability should be available in the near proximity to operations presenting a potential splash exposure. Use good personal hygiene practices. Avoid repeated and/or prolonged skin exposure. Wash hands before eating, drinking, smoking, or using toilet facilities. Do not use as a cleaning solvent on the skin. Do not use gasoline or solvents (naphtha, kerosene, etc.) for washing this product from

Material Name: Natural Gas Condensate

* * * Section 9 – PHYSICAL AND CHEMICAL PROPERTIES * * *

Appearance: Physical State: Vapor Pressure:	Colorless to straw yellow Liquid 110 – 200 psia (Reid VP) @ 100°F/37.8°C	Odor: pH: Vapor Density (air = 1):	Aromatic, Gasoline; ND > 1
Boiling Point:	Approx. 85 - 437°F (39 – 200°C)	Melting Point:	ND
Solubility (H2O):	Insoluble to slightly soluble	Specific Gravity:	AP 0.62-0.76 (varies)
Evaporation Rate:	High	VOC:	ND
Octanol / H2O Coeff.:	ND	Flash Point:	-40°F -40°C
Flash Point Method:	Tag Closed Cup (TCC)		
Lower Flammability Limit: (LFL):	ND (NFPA Gasoline 1.4)	Upper Flammability Limit: (UFL):	ND (NFPA Gasoline 7.6)
Auto Ignition:	AP 480°F (250°C)	Burning Rate:	ND

* * * Section 10 - CHEMICAL STABILITY & REACTIVITY INFORMATION * * *

Chemical Stability

This is a stable material.

Hazardous Reaction Potential

Will not occur.

Conditions to Avoid

Keep away from ignition sources and high temperatures.

Hazardous Decomposition Products

Carbon monoxide, carbon dioxide and non-combusted hydrocarbons (smoke).

Material Name: Natural Gas Condensate

US GHS

*** Section 11 – TOXICOLOGICAL INFORMATION ***

Acute Toxicity

- A: General Product Information Harmful if swallowed.
- B. Component Analysis LD50/LC50 Octanes (111-65-9) Inhalation LC50 rat = 118,000 mg/m3 / 4H

Heptanes (142-82-5) Inhalation LC50 rat = 103,000 mg/m3 / 4H

Hexanes as n-Hexane (110-53-3) Inhalation LC50 rat = 48,000 ppm / 4H

Pentanes as n-Pentane (109-66-0)

Inhalation LC50 rat = 364,000 mg/m3 / 4H

Butanes as n-Butane (106-97-8)

Inhalation LC50 rat 658,000 mg/l / 4H

Propane (74-98-6) Inhalation LC50 Rat > 800,000 ppm / 0.25H

Ethane (74-84-0) Inhalation LC50 Rat 658,000 mg/l / 4H

Benzene (71-43-2) Inhalation LC50 Rat 44,700 mg/m3 /

Toluene (108-88-3) Inhalation LD50 Rat 12/5 mg/l / 4H

m-, o-, p-Xylene (1330-20-7) Inhalation LC50 Rat 5000 ppm / 4H

Potential Health Effects: Skin Corrosion Property / Stimulativeness

May cause skin irritation with prolonged or repeated contact. Liquid may be absorbed through the skin in toxic amounts if large areas of skin are exposed repeatedly.

Material Name: Natural Gas Condensate

Potential Health Effects: Eye Critical Damage / Stimulativeness

Contact with eyes may cause moderate irritation.

Potential Health Effects: Ingestion (swallowing)

Ingestion may cause gastrointestinal disturbances, including irritation, nausea, vomiting and diarrhea, and central nervous system (brain) effects similar to alcohol intoxication. In severe cases, tremors, convulsions, loss of consciousness, coma, respiratory arrest, and death may occur.

Potential Health Effects: Inhalation (breathing)

Excessive exposure may cause irritations to the nose, throat, lungs and respiratory tract. Central nervous system (brain) effects may include headache, dizziness, loss of balance and coordination, unconsciousness, coma, respiratory failure, and death.

Respiratory Organs Sensitization / Skin Sensitization

This product is not reported to have any skin sensitization effects.

Generative Cell Mutagenicity

May cause genetic defects. Some crude oils and crude oil fractions have been positive in mutagenicity studies.

Carcinogenicity

A: General Product Information

May cause cancer.

This product contains benzene, although at very low concentrations. Human health studies indicate that prolonged and/or repeated overexposure to benzene may cause damage to the blood-forming system (particularly bone marrow), and serious blood disorders such as aplastic anemia and leukemia. Benzene is listed as a human carcinogen by the NTP, IARC, OSHA and ACGIH.

Exposure to light hydrocarbons in the same boiling range as this product have been associated in animal studies with effects to the central nervous system, peripheral nervous system, liver, and kidneys. The significance of these animal models to predict similar human response is uncertain. Observing good work practices and personal hygiene procedures (Sections 7 and 8) can minimize potential risks to humans.

B: Component Carcinogenicity

Benzene (71-43-2)

ACGIH:	A1 - Confirmed Human Carcinogen
OSHA:	5 ppm STEL (Cancer hazard, Flammable, See 29 CFR 1910.1028,
	15 min); 0.5 ppm Action Level; 1 ppm TWA
NIOSH:	potential occupational carcinogen
NTP:	Known Human Carcinogen (Select Carcinogen)
• · -	

Page 11 of 17

Material Name: Natural Gas Condensate

US GHS

IARC: Monograph 100F [in preparation]; Supplement 7 [1987]; Monograph 29 [1982] (Group 1 (carcinogenic to humans))

Reproductive Toxicity

This product is not reported to have any reproductive toxicity effects.

Specified Target Organ General Toxicity: Single Exposure

This product is not reported to have any specific target organ general toxicity single exposure effects.

Specified Target Organ General Toxicity: Repeated Exposure

May cause damage to organs (liver, kidneys, blood, nervous system and skin) through prolonged or repeated exposure.

Aspiration Respiratory Organs Hazard

The major health threat of ingestion occurs from the danger of aspiration (breathing) of liquid drops into the lungs, particularly from vomiting. Aspiration may result in chemical pneumonia (fluid in the lungs), severe lung damage, respiratory failure and even death.

* * * Section 12 - ECOLOGICAL INFORMATION * * *

Ecotoxicity

A: General Product Information

Keep out of sewers, drainage areas, and waterways. Report spills and releases, as applicable under Federal and State regulations.

B: Component Analysis – Ecotoxicity – Aquatic Toxicity Benzene (71-43-2)

Test and Species Conditions 96 Hr LC50 Pimephales promelas 10.7-14.7 mg/L [flow-through] 96 Hr LC50 Oncorhynchus mykiss 5.3 mg/L [flow-through] 96 Hr LC50 Lepomis macrochirus 22.49 mg/L [static] 96 Hr LC50 Poecilia reticulata 28.6 mg/L [static] 22330-41160 µg/L [static] 96 Hr LC50 Pimephales promelas 70000-142000 µg/L [static] 96 Hr LC50 Lepomis macrochirus 72 Hr EC50 Pseudokirchneriella subcapitata 29 mg/L 8.76 - 15.6 mg/L [static] 48 Hr EC50 Daphnia magna 48 Hr EC50 Daphnia magna 10 mg/L

Conditions

119 mg/L [static]

82 mg/L [static]

56 mg/L

170 mg/L

Material Name: Natural Gas Condensate

Natural Gas condensates (68919-39-1)

Test and Species

96 Hr LC50 Alburnus alburnus
96 Hr LC50 Cyprinodon variegatus
72 Hr EC50 Pseudokirchneriella subcapitata
24 Hr EC50 Daphnia magna

Persistence / Degradability

No information available

Bioaccumulation

No information available

Mobility in Soil

No information available

* * * Section 13 - DISPOSAL CONSIDERATIONS * * *

Waste Disposal Instructions

See Section 7 for Handling Procedures. See Section 8 for Personal Protective Equipment Recommendations.

Disposal of Contaminated Containers or Packaging

Recover or recycle if possible. It is the responsibility of the generator to determine the toxicity and physical properties of the material generated so as to properly classify the waste and ensure disposal methods comply with applicable regulations. This material, if discarded should be fully characterized for ignitability (D001), reactivity (D003) and benzene (D018) prior to disposal (40 CFR261). Use which results in chemical or physical change or contamination may subject it to regulation as a hazardous waste. Along with properly characterizing all waste materials, consult state and local regulations regarding the proper disposal of this material. Do not dispose of by draining onto the ground. This will result in soil and groundwater contamination. Waste arising from spillage or tank cleaning should be disposed of in accordance with applicable regulations.

Container contents should be completely used and containers should be emptied prior to discard. Container rinsate could be considered a RCRA hazardous waste and must be disposed of with care and in full compliance with federal, state and local regulations. Larger empty containers, such as drums, should be returned to the distributor or to a qualified drum reconditioner. To assure proper disposal of smaller empty containers, consult with state and local regulations and disposal authorities.

US GHS

Material Name: Natural Gas Condensate

* * * Section 14 - TRANSPORTATION INFORMATION * * *

DOT Information

Shipping Name: Petroleum Products, n.o.s. (condensate)

UN #: 1268 Hazard Class: 3

Additional Info.: Dependent on the product's properties, the shipper may also elect to classify as Gasoline UN1203 or Petroleum Crude Oil UN1267 - reference 49 CFR 172.101 for further description (e.g., packing group determination).

Placard:



* * * Section 15 - REGULATORY INFORMATION * * *

Regulatory Information

Component Analysis

This material contains one or more of the following chemicals required to be identified under SARA Section 302 (40 CFR 355 Appendix A), SARA Section 313 (40 CFR 372.65) and/or CERCLA (40 CFR 302.4).

Benzene (71-43-2)

SARA 313: 0.1% de minimis concentration

CERCLA: 10 lb final RQ (received an adjusted RQ of 10 lbs based on potential carcinogenicity in an August 14, 1989 final rule); 4.54 kg final RQ (received an adjusted RQ of 10 lbs based on potential carcinogenicity in an August 14, 1989 final rule)

SARA Section 311/312 – Hazard Classes

Acute Health	Chronic Health	<u>Fire</u>	Sudden Release of Pressure	Reactive
Х	Х	Х		

SARA SECTION 313 – SUPPLIER NOTIFICATION

This product contains the following toxic chemicals subject to the reporting requirements of section 313 of the Emergency Planning and Community Right-To-Know Act (EPCRA) of 1986 and of 40 CFR 372:

Material Name: Natural Gas Condensate

US GHS

INGREDIENT NAME (CAS NUMBER)

CONCENTRATION PERCENT BY WEIGHT

Benzene (71-43-2) <0.1 to 2

Canadian Regulatory Information

DSL/NDSL Inventory	This product has been classified in accordance with the hazard criteria of the Controlled Products Regulations (CPR) and the SDS contains all the information required by the Regulations.
Workplace Hazardous Materials Information System	 B2 - Flammable Liquid D1A – Material Causing Immediate and Serious Toxic Effects - Very Toxic Material D2A: Material Causing Other Toxic Effects Very Toxic D2B - Material Causing Other Toxic Effects - Toxic Material

European Union Regulatory Information

Labeling	Product is dangerous as defined by the European Union Dangerous Substances / Preparations Directives. Contains: Low Boiling Point Naphtha
Symbol	 F+ Extremely Flammable T Toxic N Dangerous for the Environment
Risk Phrases	R12-45-38-65-67-51/53 Extremely flammable. May cause cancer. Irritating to skin. Harmful: may cause lung damage if swallowed. Vapors may cause drowsiness and dizziness. Toxic to aquatic organisms, may cause long-term adverse effects in the aquatic environment.
Safety Phrases	S16-53-45-2-23-24-29-43-62 Keep away from sources of ignition – No smoking. Avoid exposure – obtain special instructions before use. In case of accident or if you feel unwell, seek medical advice immediately (show the label where possible). Keep out of reach of children. Do not breathe vapor. Avoid contact with skin. Do not empty into drains. In case of fire use foam/dry powder/CO2. If swallowed, do not induce vomiting: seek medical advice immediately and show this container or label.

Material Name: Natural Gas Condensate

State Regulations

Component Analysis – State

The following components appear on one or more of the following state hazardous substances lists

Component	CAS	СА	MA	MN	NJ	ΡΑ	RI
Octanes	111-65-9	Yes	No	Yes	Yes	Yes	Yes
Heptanes	142-82-5	Yes	No	Yes	Yes	Yes	Yes
n-Hexane	110-54-3	Yes	Yes	Yes	Yes	Yes	Yes
n-Pentane	109-66-0	Yes	No	Yes	Yes	Yes	Yes
n-Butane	106-97-8	Yes	No	Yes	Yes	Yes	Yes
Propane	74-98-6	No	No	Yes	Yes	Yes	Yes
Ethane	78-84-0	No	No	Yes	Yes	Yes	No
Benzene	71-43-2	Yes	Yes	Yes	Yes	Yes	Yes
Toluene	108-88-3	Yes	Yes	Yes	Yes	Yes	Yes
m-, o-, p-Xylene	1330-20-7	Yes	Yes	Yes	Yes	Yes	Yes

The following statement(s) are provided under the California Safe Drinking Water and Toxic Enforcement Act of 1986 (Proposition 65):

WARNING! This product contains a chemical known to the state of California to cause cancer.

WARNING! This product contains a chemical known to the state of California to cause Reproductive / developmental effects.

Component Analysis – WHMIS IDL

The following components are identified under the Canadian Hazardous Products Act

Ingredient Disclosure List:

Component	CAS #	Minimum Concentration
Benzene	71-43-2	0.1%

* * * Section 16 – OTHER INFORMATION * * *				
NFPA® Hazard Rating	Health 1 Fire 4 Reactivity 0			
HMIS® Hazard Rating	Health 1 Slight Fire 4 Severe Physical 0 Minimal * Chronic			

Material Name: Natural Gas Condensate

Key/Legend

EPA = Environmental Protection Agency; TSCA = Toxic Substance Control Act: ACGIH = American Conference of Governmental Industrial Hygienists; IARC = International Agency for Research on Cancer; NIOSH = National Institute for Occupational Safety and Health; NTP = National Toxicology Program; OSHA = Occupational Safety and Health Administration; NJTSR = New Jersey Trade Secret Registry.

Literature References

None

Other Information

The information presented herein has been compiled from sources considered to be dependable, and is accurate and reliable to the best of our knowledge and belief, but is not guaranteed to be so. Since conditions of use are beyond our control, we make no warranties, expressed or implied, except those that may be contained in our written contract of sale or acknowledgment.

Vendor assumes no responsibility for injury to vendee or third persons proximately caused by the material if reasonable safety procedures are not adhered to as stipulated in the data sheet. Additionally, vendor assumes no responsibility for injury to vendee or third persons proximately caused by abnormal use of the material, even if reasonable safety procedures are followed. Furthermore, vendee assumes the risk in their use of the material.

Date of Preparation: January 29, 2014

Date of Last Revision: March 4, 2014

End of Sheet



Canada Colors and Chemicals Limited

152 Kennedy Road South Brampton, Ontario Canada L6W 3G4

General Inquiry Number: (905) 459-1232

Material Safety Data Sheet Attached

Material Safety Data Sheet

ParaFlow[™] HE-1507A Emulsion Breaker -Degreaser Paraffin Treatment

Revision Date: October 15, 2014

1. IDENTIFICATION OF THE PRODUCT AND THE COMPANY

Product Name: Chemical Family:	Demulsifier	Ce produit est distribué par les Produits Chimiques CCC Itée Pour information appelez: (905) 459-1232
Supplier:	HALBOUTY ENERGY	En cas d'urgence (24 heures) (416) 444-2112 Code de produit de CCC: <u>558261</u> Nom de produit de CCC: <u>PARAFLOW HE-1507A</u>
	5100 Westheimer, Suite 425 Houston, TX 77056	
	www.halboutyenergy.com	
Telephone:	(713) 239-0336	
	Hazard Ratings:	
Health $= 1$	0 = Least	
Fire = 0	1 = Slight	
Reactivity $= 0$	2 = Moderate	

2. HAZARDOUS INGREDIENTS

PPE = 1

Product composition contains the following hazardous components reportable under OSHA Regulation CFR 1910.1200:

4 = Extreme

No Hazardous Compounds Component Proprietary blend of surfactants, water and aliphatic carboxylic acids Contains less than 0.5% Sulfuric Acid.

3. HAZARDS IDENTIFICATION

Emergency Overview: Relevant Routes of Exposure:	White to straw-colored liquid. Water solution. Ingestion and skin absorption.
Signs and Symptoms of Overexposure:	General reddening and irritation to the skin and eyes.
Medical Conditions Generally	
Aggravated by Exposure:	None reported.
Potential Health Effects:	
Eyes:	May cause mild eye irritation
Skin:	May cause mild skin irritation
Ingestion:	
Inhalation:	May be mildly irritating to mucous membranes.
Chronic Health Effects:	
Cardinogenicity:	NTP: No IARC: No OSHA No ACGIH No Other: None

Emulsion Breaker-Degreaser

	Page 2
Medical Conditions Generally Aggravated By Exposure:	None reported.
Potential Health Effects: Eyes: Skin: Chronic Health Effects:	May cause mild eye irritation May cause mild skin irritation None
Carcinogenicity:	NTP: No IARC: No OSHA No ACGIH No Other: None

4. EMERGENCY & FIRST AID PROCEDURES

Eye Contact:	Flush with large volumes of water for at least 15 minutes. Get medical attention.
Skin Contact:	While removing clothing, wash with large volumes of soap and water for at least 15 minutes. If irritation develops, get medical attention.
Ingestion:	Give person 1 to 2 glasses of water. Get medical attention immediately.
Notes to Physicians and/or Protection for First-Aiders:	This product has low acute oral toxicity and is mildly irritating to the eyes and skin. Contains weak acid.

5. WIRE AND EXPLOSION HAZARD DATA

Flash Point:

Degree F: 100°c (212°F) Method Used: COC

Flammable Limits inAir:	None
Autoignition Temperature:	Not Applicable
Recommended Extinguishing Media:	All conventional media are suitable
Fire Fighting Instructions:	Wear a self-contained breathing apparatus and Protective clothing to prevent skin and eye contact in fire situations.

Unusual Fire/Explosion Hazards:

Flammability Classification: Known or Anticipated Hazardous Products of Combustion: None

6. ACCIDENTAL RELEASE MEASURES

Procedures if Material is Spilled or Released:	Contain spill. Wearing appropriate personal protective equipment, collect spill with the aid of an inert absorbent and place in suitable labeled containers for disposal.
Environmental Precautions:	Avoid releasing to the environment. Neutralized with sodium bicarbonate.
7. HANDLING AND STORAGE	
Handling:	Use appropriate personal protection equipment. Avoid eye, skin and clothing contact. Do not breathe mist or vapor. Avoid repeated or prolonged contact. Use only in a well-ventilated area. Store and handle away from any product involved in food processing.
Storage:	Protect containers against damage.
Other Precautions:	Avoid contact of material with alkaline materials.
8. EXPOSURE CONTROLS/PERSONAL	PROTECTION
Engineering Controls:	Avoid the generation of airborne mist where possible when processing at high temperatures, local exhaust ventilation or personal protective equipment as indicated below may be necessary to control exposures.
Engineering Controls: Ventilation:	when processing at high temperatures, local exhaust ventilation or personal protective equipment as indicated below may be necessary to control exposures. Use local ventilation to keep levels below established threshold values. Use mechanical ventilation for general
	when processing at high temperatures, local exhaust ventilation or personal protective equipment as indicated below may be necessary to control exposures. Use local ventilation to keep levels below established
Ventilation:	 when processing at high temperatures, local exhaust ventilation or personal protective equipment as indicated below may be necessary to control exposures. Use local ventilation to keep levels below established threshold values. Use mechanical ventilation for general area control. Wear a NIOSH/MSHA approved organic cartridge respirator in high temperature applications, if misting or vapor occurs, or there is potential for airborne exposures to exceed established threshold values, and in emergency situations. Impervious gloves. Clothing designed to minimize skin contact. Wear an apron or impervious clothing and rubber
Ventilation: Respiratory Protection:	 when processing at high temperatures, local exhaust ventilation or personal protective equipment as indicated below may be necessary to control exposures. Use local ventilation to keep levels below established threshold values. Use mechanical ventilation for general area control. Wear a NIOSH/MSHA approved organic cartridge respirator in high temperature applications, if misting or vapor occurs, or there is potential for airborne exposures to exceed established threshold values, and in emergency situations. Impervious gloves. Clothing designed to minimize skin

9. PHYSICAL DATA

Appearance:	Dark
Odor:	Pine Oil
Boiling Point	100°c
pH:	LI to 1.3
Specific Gravity:	1.107 (9.24 lb/gal)
Physical State	Liquid
Reactivity in Water:	Not water reactive

10. STABILITY & REACTIVITY DATA

Stability: Conditions to Avoid: Materials to Avoid: Hazardous Decomposition Products: Stable under normal conditions of handling and use. Excessive heat and fire. Strong Alkali Thermal decomposition may produce the following: Carbon monoxide and carbon dioxide. Will occur

Hazardous Polymerization:

11. TOXICOLOGICAL INFORMATION

Non-Applicable -No known hazardous components

12. ECOLOGICAL INFORMATION

Non Applicable - No known hazardous components. Environmental Fate - Biodegradeable components.

13. TRANSPORTATION INFORMATION

DOT:	Not regulated
DOT Hazard Class:	N/A
DOT Packing Group:	N/A
UN Number:	N/A
DOT Label Required:	N/A
DOT Placard:	N/A
Not regulated to the Department of Transportation	

14. DISPOSAL CONSIDERATION

Waste Disposal Method:

Dispose of waste in an approved chemical disposal facility in compliance with all current local, state and federal laws and regulations. If the product was supplied in a single use container, care should be taken to dispose of the container in a responsible manner and in accordance with applicable regulations.

15. REGULATORY INFORMATION

U.S. FEDERAL REGULATIONS:	The components of this product are either on the TSCA Inventory or exempt (i.e. impurities, a polymer complying with the exemption rule at 40 CFR 7.23.250) from the inventory.
STATE REGULATIONS:	None known.
INTERNATIONAL R E G U L A T I O N S :	Canada: DSL UE: EINECS Australia: AICS Korea: ECL Japan: ENCS Philippines: PICCS Canadian WHMIS Hazard Class and Division = D.2.b.
SARA HAZARDS:	Acute: No Reactive: No Pressure: No Chronic: No Fire: No
ADDITIONAL INFORMATION:	The above regulatory information represents only selected regulations and is not meant to be a complete list.

15. OTHER INFORMATION

The information herein is presented in good faith and believed to be correct as of the date hereof. However, Halbouty Energy makes no representation as to the completeness and accuracy thereof. Users must make their own determination as to the suitability of the product for their purposes prior to use.

No representations or warranties, either expressed or implied, of merchantability, fitness for a particular purpose or any other nature with respect to the product or to the information herein is made. Halbouty Energy shall in no event be responsible for any damages of whatsoever nature directly or indirectly resulting from the publication or use of reliance upon information contained herein.

FOR FURTHER INFORMATION CONTACT:

Halbouty Energy 5100 Westheimer, Suite 425 Houston, TX 77056 Phone: (713) 239-0336 www.halboutyenergy.com



MSDS Date: August 12, 1998 Emergency Contact: 1-800-424-9300

SECTION I

PRODUCT NAME: Ferric Chloride Solution SYNONYMS: Iron chloride solution CHEMICAL NAME: Ferric chloride solution CHEMICAL FAMILY: Inorganic salt FORMULA: FeCl₃ solution

DOT SHIPPING INFORMATION:

Ferric chloride solution, 8, UN 2582, PG III RQ=1000 lbs.

SECTION II - HAZARDOUS INGREDIENTS

This material contains no ingredients which are known by Thatcher Company to be hazardous unless listed below.

HAZARDOUS MATERIAL	CAS NUMBER	w/w %	EXPOSURE LIMITS IN AIR
Ferric chloride	7705-08-0		$TLV = 1 \text{ mg/m}^3 \text{ (as Fe)}$

The specific identity of some ingredients may be withheld for confidential business purposes. However, all known potential health effects from exposure to these ingredients are being addressed.

SECTION III - PHYSICAL DATA

BOILING POINT (F): Unknown

VAPOR PRESSURE (mm Hg): Essentially water

VAPOR DENSITY (air = 1): Essentially water

= 1): Essentially water EVAPO

SOLUBILITY IN WATER: Complete

APPEARANCE AND ODOR: Dark brown liquid with a slightly muddy smell.

SECTION IV - FIRE AND EXPLOSION DATA

FLASH POINT:

Nonflammable

FLAMMABLE LIMITS:

Lel: N/A Uel: N/A

EXTINGUISHING MEDIA: Use any.

SPECIAL FIRE-FIGHTING PROCEDURES: None.

UNUSUAL FIRE AND EXPLOSION HAZARDS: None. SPECIFIC GRAVITY: 1.47 for 43%

% VOLATILE, BY VOLUME: Abt 60%

EVAPORATION RATE: Unknown



THATCHER COMPANY MATERIAL SAFETY DATA SHEET PRODUCT: FERRIC CHLORIDE Page 2 of 3

SECTION V - REACTIVITY DATA

STABILITY: Stable

Stable

HAZARDOUS POLYMERIZATION: Will not occur.

CONDITIONS OR MATERIALS TO AVOID: Very corrosive to all common metals.

HAZARDOUS DECOMPOSITION PRODUCTS: None.

SECTION VI - HEALTH HAZARD DATA

NFPA HAZARDOUS RATING: Health = 2 Flammability = 0 Reactivity = 0

CARCINOGENIC LISTING:

NTP: No ingredients listed in this section.

IARC MONOGRAPHS: No ingredients listed in this section.

OSHA 29 CFR 1910: No ingredients listed in this section.

ENTRY ROUTES & EFFECTS OF OVEREXPOSURE:

Contact: Can cause irritation and burns to skin, eyes and mucous membranes.

Ingestion: Can be harmful if swallowed, causing burns and severe irritation to the gastrointestinal tract.

STATEMENT OF PRACTICAL TREATMENT:

Contact: Flush exposed area thoroughly with water. For eyes, flush with cool water for at least 15 minutes and get medical attention.

Ingestion: If conscious, give several glasses of water or milk. Do not induce vomiting. Call a physician at once!

SECTION VII - SPECIAL PRECAUTIONS

HANDLING AND STORAGE PRECAUTIONS:

Avoid contact with skin and eyes. Do not take internally.

STEPS TO BE TAKEN IF MATERIAL SPILLS OR LEAKS:

Wear proper safety equipment. For small spills, absorb with floor dry or other absorbent material, and sweep up into drums. Flush residue to sewer with large amounts of water. For larger spills, dike the liquid and scoop into drums. Clean up residue as explained above.

WASTE DISPOSAL METHOD:

Waste solution is an EPA characteristic hazardous waste due to corrosivity (D002). Dispose of at an EPAapproved hazardous waste disposal facility. Contact the local EPA for further information. Comply with all local, state and federal regulations.



THATCHER COMPANY MATERIAL SAFETY DATA SHEET PRODUCT: FERRIC CHLORIDE Page 3 of 3

SECTION VIII - SPECIAL PROTECTION INFORMATION

RESPIRATORY PROTECTION:

None required.

VENTILATION:

Normal room ventilation sufficient.

EYE PROTECTION:

Chemical goggles.

SKIN PROTECTION:

Rubber gloves.

OTHER PROTECTIVE EQUIPMENT:

Rubber boots and other protective clothing as required to prevent contact with skin and eyes.

ACGIH = American Conference of Governmental Industrial Hygienists

CL = Ceiling Level

IARC = International Agency for Research on Cancer: Monographs

OSHA = Occupational Safety and Health Administration

N/A = Not Applicable

NTP = National Toxicology Program: Annual Report on Carcinogens

PEL = Permissible Exposure Level (OSHA)

TLV = Threshold Limit Value (ACGIH)

TWA = Time Weighted Average over 8 Hours

STEL = Short Term Exposure Limit (ACGIH)

ND = Not Determined

This information is, to the best of our knowledge, accurate but may not be complete. THATCHER COMPANY furnishes this information in good faith, but without warranty, representation or guarantee of its accuracy, completeness, or reliability.

MISSISSIPPI LIME COMPANY – MATERIAL SAFETY DATA SHEET OSHA HAZARD COMMUNICATION

T	-				1		
PRODUCT IDENTIFICATION	CHEMICAL ABSTRACT			DATE REVISED			
Calcium Hydroxide "Hydrated Lime"	CAS 1305-62-0			01/01/2010 Previous Versions Obsolete			
Product Line: MicroCal – HF, HFT20, HM, HS; PetroCal – HF, HM, HS; Standard Hydrated Lime; Standard Hydrated - Lime, CG, SBP (Flow Treated), SP,; Liquid Calcium Hydroxide (LCH); MP Liquid Calcium Hydroxide (MPLCH); VitaCal – H, LCH; Architectural Lime Putty							
Section I							
MANUFACTURER Mississippi Lime Company		<u>24 Hour Emergency Contact</u> <u>Number</u> : (800) 437-5463				<u>HMIS RATING</u> Health - 2	
16147 US Highway 61 Ste Genevieve, MO 63670		Telephone Number for Information: (800) 437-5463		Flammability - 0 Physical Hazards - 0 Protective Equip - E		ds - 0	
Website Mississippilime.com	Signature of Preparer J.S. Ca			stl	leberru		
	_			-			
Section II – Hazardous I	ngre	edients /				/	
Section II – Hazardous I Specific Chemical Identity; Common Names	ngre	edients / OSHA PE	Ide		rm	/	% (Optional)
Specific Chemical Identity;			Ide	ntity Info	rm	ation Other Limits	
Specific Chemical Identity; Common Names Calcium Hydroxide; Slaked Lime;		OSHA PE	Ide	ntity Info	rm ′	ation Other Limits	
Specific Chemical Identity; Common Names Calcium Hydroxide; Slaked Lime; Hydrated Lime	n the l ctured and N tz or c produce (resp	OSHA PE 5 mg/m ³ 0.1 mg/m ³	I de EL or OS d kiln by OS rom (g >0. y reas	ACGIH TLV 5 mg/m ³ 0.05 mg/m ³ HA lists of car 5 may contair 5HA. In 1997 occupational s 1% of a know sonably be an	rm (rcinc n cry , IA sour (n ca ticip	Ation Other Limits Recommended Respirable ogens. Calcium h ystalline silica >0. RC determined th ces is carcinogen arcinogen must b pated to be a carc	(Optional) Variable <0.10-0.2% ydroxide 1%. at "crystalline c to humans e labeled. inogen
Specific Chemical Identity; Common Names Calcium Hydroxide; Slaked Lime; Hydrated Lime Crystalline Silica (Quartz) Calcium Hydroxide is not listed o produced with quicklime manufac Crystalline silica is listed by IARC silica inhaled in the form or quart (Group 1). OSHA requires that p NTP states that "silica, crystalline (1991). Mississippi Lime Compan	n the l ctured and N tz or c oroduc e (resp ny reco	OSHA PE 5 mg/m ³ 0.1 mg/m ³ NTP, IARC, c by coal fired by coal fired b	I de	ACGIH TLV 5 mg/m ³ 0.05 mg/m ³ HA lists of car s may contair SHA. In 1997 occupational s 1% of a know sonably be an personal prote	rm (rcinc n cry , IA sour (n ca ticip	Ation Other Limits Recommended Respirable ogens. Calcium h ystalline silica >0. RC determined th ces is carcinogen arcinogen must b pated to be a carc	(Optional) Variable <0.10-0.2% ydroxide 1%. at "crystalline c to humans e labeled. inogen
Specific Chemical Identity; Common Names Calcium Hydroxide; Slaked Lime; Hydrated Lime Crystalline Silica (Quartz) Calcium Hydroxide is not listed o produced with quicklime manufac Crystalline silica is listed by IARC silica inhaled in the form or quart (Group 1). OSHA requires that p NTP states that "silica, crystalline (1991). Mississippi Lime Compar- this product.	n the l ctured and N tz or c oroduc e (resp ny reco	OSHA PE 5 mg/m ³ 0.1 mg/m ³ NTP, IARC, c by coal fired by coal fired b	I de EL or OS d kiln by OS rom o g >0. y reas sing p arac Spec	ntity Info ACGIH TLV 5 mg/m ³ 0.05 mg/m ³ HA lists of car s may contain SHA. In 1997 occupational s 1% of a know sonably be an personal prote teristics	rm rcina , IA sour (n ca ticip sectio	Ation Other Limits Recommended Respirable ogens. Calcium h ystalline silica >0. RC determined th ces is carcinogen arcinogen must b bated to be a carc n equipment whe	(Optional) Variable <0.10-0.2% ydroxide 1%. at "crystalline c to humans e labeled. inogen n handling 2.2
Specific Chemical Identity; Common Names Calcium Hydroxide; Slaked Lime; Hydrated Lime Crystalline Silica (Quartz) Calcium Hydroxide is not listed o produced with quicklime manufac Crystalline silica is listed by IARC silica inhaled in the form or quart (Group 1). OSHA requires that p NTP states that "silica, crystalline (1991). Mississippi Lime Compar this product. Section III – Physical /	n the l ctured and N tz or c orroduce (resp ny reco Cher	OSHA PE 5 mg/m ³ 0.1 mg/m ³ NTP, IARC, c by coal fired by coal fired b	I de EL or OS d kiln by OS rom o g >0. y reas sing p arac Spec	ntity Info ACGIH TLV 5 mg/m ³ 0.05 mg/m ³ 0.05 mg/m ³ HA lists of car s may contair SHA. In 1997 occupational s 1% of a know sonably be an bersonal prote teristics	rm rcina , IA sour (n ca ticip sectio	Ation Other Limits Recommended Respirable ogens. Calcium h ystalline silica >0. RC determined th ces is carcinogen arcinogen must b bated to be a carc n equipment whe	(Optional) Variable <0.10-0.2% ydroxide 1%. at "crystalline c to humans e labeled. inogen n handling
Specific Chemical Identity; Common Names Calcium Hydroxide; Slaked Lime; Hydrated Lime Crystalline Silica (Quartz) Calcium Hydroxide is not listed o produced with quicklime manufac Crystalline silica is listed by IARC silica inhaled in the form or quart (Group 1). OSHA requires that p NTP states that "silica, crystalline (1991). Mississippi Lime Compar this product. Section III – Physical / Boiling Point (Calcium Oxide)	n the l ctured and N tz or c or oduce (resp ny reco Cher 5162 NA NA	OSHA PE 5 mg/m ³ 0.1 mg/m ³ NTP, IARC, c by coal fired by c	I de EL or OS d kiln by OS rom o g >0. y reas sing p arac Spec Melti Evap	ACGIH TLV ACGIH TLV 5 mg/m ³ 0.05 mg/m ³ 0.05 mg/m ³ HA lists of car s may contair SHA. In 1997 occupational s 1% of a know sonably be an oersonal prote teristics teristics fific Gravity (Hing Point – Loporation Rate	rm / / / / / / / / / / / / /	Ation Other Limits Recommended Respirable ogens. Calcium h ystalline silica >0. RC determined th ces is carcinogen arcinogen must b bated to be a carc n equipment whe	(Optional) Variable <0.10-0.2% ydroxide 1%. at "crystalline c to humans e labeled. inogen n handling 2.2
Specific Chemical Identity; Common Names Calcium Hydroxide; Slaked Lime; Hydrated Lime Crystalline Silica (Quartz) Calcium Hydroxide is not listed o produced with quicklime manufac Crystalline silica is listed by IARC silica inhaled in the form or quart (Group 1). OSHA requires that p NTP states that "silica, crystalline (1991). Mississippi Lime Compar this product. Section III – Physical / Boiling Point (Calcium Oxide) Vapor Pressure (mm Hg)	n the l ctured and N tz or c oroduce (resp ny rece Cher 5162 NA NA 0.185	OSHA PE 5 mg/m ³ 0.1 mg/m ³ NTP, IARC, c by coal fired NTP but not I rystobalite fit ts containing birable)" may ommends us mical Cha °F	I de EL or OS d kiln by OS rom o g >0. y reas sing p arac Spec Melti Evap 0.07	ACGIH TLV 5 mg/m ³ 0.05 mg/m ³ 0.05 mg/m ³ HA lists of car s may contair SHA. In 1997 occupational s 1% of a know sonably be an bersonal prote teristics ific Gravity (H ing Point – Lo- poration Rate 77 % @ 100 ^o	rm (rccind	Ation Other Limits Recommended Respirable ogens. Calcium h ystalline silica >0. RC determined th ces is carcinogen arcinogen must b bated to be a carc n equipment whe	(Optional) Variable <0.10-0.2% ydroxide 1%. at "crystalline c to humans e labeled. inogen n handling 2.2 1076 °F

Section IV – Fire and Explosion Hazard Data

Flash Point	NA	Flammable Limits – NA
Extinguishing Method	NA	
Special Fire Fighting Procedures	NA	
Unusual Fire and Explosion Hazards	NA	

PRODUCT IDENTIFICATION			HEMICAL ABSTRACT	DATE REVISED		
Calcium Hydro "Hydrated Li		CAS	S No. 1305-62-0	1/01/2010		
Section V – React	ivity Dat	a				
Stability	Stable		Conditions to Avoid – NA			
Incompatibility (Materia	als to Avoid)	Acids, Inter-halogens, Pho	sphorus (V) Oxide		
Hazardous Decomposit	ion or Bypro	oducts	None			
Hazardous Polymerization	Will Not	Occur	Conditions to Avoid – NA			
Section VI - Heal	th Hazar	d Dat	а			
Route(s) of Entry	Inhalatio YES		Absorption Through Skin? YES	Ingestion (swallowing)? - YES		
Health Hazards	Acute	1	Prolonged contact may irritate or burn skin - especially in the presence of moisture. Inhalation of dust may irritate mucous membranes or respiratory passages. Direct eye contact ma cause permanent damage.			
	Chronic		Long term exposure can cau	se irritation		
<u>Carcinogenicity</u> Calcium Hydroxide Crystalline Silica	<u>NTP3</u> NO YES	-	<u>IARC Monographs?</u> NO YES	<u>OSHA Regulated?</u> NO YES		
Signs and Symptoms o Medical Conditions Gen Aggravated by Exposur	erally		Irritation of eyes, respiratory Respiratory disease, skin cor	y tract, or red "sun burn" like skir ndition.		
Emergency and First Aid Procedures		1	Provide fresh air. Wash off dust with soap and water. Drink plenty of water if swallowed. Flush eyes with water immediately and contact physician.			
Section VII – Pred	cautions	for Sa	afe Handling			
Steps to Be Taken in Case Material is Released or Spilled			Normal clean-up procedures. Care should be taken to avoid causing dust to become airborne. Vacuum cleaning systems are recommended.			
Waste Disposal Method			Dispose of product in accordance with Federal, State and Local regulations. See Section IX Guidance			
Precautions to Be Take	n in Handlir		Store away from water and acids.			
Other Precautions						
Section VIII – Co	ntrol Me	asure	S			
Decorrectory Drotaction	Dust filtor	masks	are recommended for perso	al comfort and/or protection		

Respiratory Protection - Dust inter masks are recommended for personal comfort and/or protection			
Ventilation	Local Exhaust – To maintain TLV's and PEL'sSpecial – NoneMechanical – To maintain TLV's and PEL'sOther – None		
Protective Gloves – C	Cloth/leather gloves when handling dry product -rubber glove	s if wet or damp	
Eye Protection – ALWAYS wear shielded glasses and/or fitted goggles around product to reduce eye injury. Wearing of contact lenses may impede first aid.			
Other Protective Clothing – Wear long sleeve shirts and pants to minimize skin contact with product.			
Work / Hygienic Practices – Maintain dust exposure limits below TLV's and PEL's. Whenever necessary wear respiratory protection. Air blowers are effective for dedusting skin and clothing.			

PRODUCT IDENTIFICATION Calcium Hydroxide "Hydrated Lime"		<u>CHEMICAL ABSTRACT</u> CAS No. 1305-62-0	<u>DATE REVISED</u> 1/01/2010
Sectio	on IX – Regulatory Co	mpliance Guidance	
CONEG	Materials used to manufactur	e bags containing products are CON	IEG compliant.
CWA	Product contains alkaline material potentially toxic to aquatic life if concentration is elevated for extended periods of time. Minimize contact with storm water runoff.		
DOT	Product is not regulated by U.S. Dept of Transportation		
EPA	Waste derived from unused products is not subject to RCRA. Waste is acceptable at most landfills as a "special waste" but can often be beneficially reused for other purposes.		
SPILL	Whenever possible, contain and sweep up spillage in dry form rather than flushing with water. Fire may occur in containers if damp product is placed in direct contact with combustible materials.		
TSCA	Product is listed on Toxic Substance Control Act, Canada DSL and all other International Inventories		
Prop65	Subject to California Proposition 65 warning labeling requirements due to presence of trace metals and crystalline silica above instrument detection levels.		
NAFTA	Product qualifies under HS Tariff No 2522.20 or 2825.90 as 100% US Origin, Preference Criteria A. Annual certification is provided upon direct request.		
REACH	Product has been pre-registered under 05-2116 374 587-30-0000 EINECS # 215-137-3		



	1. Identification		
Product identifier	Hydrex 1317		
Other means of identification	None.		
Recommended use	Boiler Water Oxygen Scavenger		
Recommended restrictions	PROFESSIONAL USE ONLY		
Manufacturer/Importer/Supp	lier/Distributor information		
Manufacturer			
Supplier Address	Veolia Water Technologies, Inc 913 Industrial Park Drive Vandalia, Ohio 45377		
Contact Person Telephone Fax	Hydrex Product Manager +1-937-890-4075 +1-937-890-5495		
Fax e-mail	hydrex.msds@veolia.com		
Global Emergency Contact	+1-760-476-3962 (Code: 333239)		
	2. Hazard(s) identification		
Physical hazards	Not classified.		
Health hazards	Skin corrosion/irritation Category 2		
	Serious eye damage/eye irritation Category 2		
Environmental hazards	Not classified.		
OSHA defined hazards	Not classified.		
Label elements	•		
Signal word	Warning		
Hazard statement	Causes skin irritation. Causes serious eye irritation.		
Precautionary statement			
Prevention	Wear protective gloves. Wear eye/face protection.		
Response	If in eyes: Rinse cautiously with water for several minutes. Remove contact lenses, if present and easy to do. Continue rinsing. If skin irritation occurs: Get medical advice/attention. If eye irritation persists: Get medical advice/attention. Take off contaminated clothing and wash before reuse.		
Storage	Store away from incompatible materials.		
Disposal	Dispose of waste and residues in accordance with local authority requirements.		
Hazard(s) not otherwise classified (HNOC)	None known.		
Supplemental information	None.		
	3. Composition/information on ingredients		
Mixtures			

Chemical name	Common name and synonyms	CAS number	%
Potassium hydroxide		1310-58-3	0.1 - 1
Other components below reportable level	vels		90 - 100

*Designates that a specific chemical identity and/or percentage of composition has been withheld as a trade secret.

4. First-aid measures

Inhalation

If breathing is difficult, remove to fresh air and keep at rest in a position comfortable for breathing. Call a physician if symptoms develop or persist.



Fire contact advice/attention. Wash contaminated clothing before reuse. Fire contact Immediately Muscle yes with plenty of water for at least 15 minutes. Remove contact lenses, if present and easy to do. Continue rinsing, Get medical attention developed and persists. Most Important Severe eye initiation. Nay cause reduces and paint. Most Important Severe eye initiation. Nay cause reduces and paint. Tradication of immediate Free offects, acute and Most Important Severe eye initiation. Nay cause reduces and paint. Tradication of immediate Free offects, acute and Most Important Severe eye initiation. Nay cause reduces and paint. Stain Interaction and special Provide general supports measures and treat symptomatically. Keep victim under observation. Symptoms may be delayed. Ensure that medical personnel are aware of the material(s) involved, and take precautions to protect themselves. Suitable extinguishing media Unsuitable extinguishing from the chemical portable of the stating apparatus and full protective clothing must be worn in case of fire. Specific nethods Self-contained freating apparatus and full protective clothing must be worn in case of fire. Specific methods Use standard firefighting procedures and consider the hazards of other involved materials. Specific methods Use standard firefighting procedures and consider the hazards of other involved materials. Specint methods C. Accidental release measures <th></th> <th></th> <th></th>				
Insertion present and easy to do. Continue insing. Get medical attention in initiation develops and persists. Most important waystoms/effets, acute and delayed Severe eye initiation. May cause redness and pain. Indication of immediate medical attention and special reaction and special general information Provide general supportive measures and treat symptomatically. Keep victim under observation. Symptoms/effets, acute and delayed Suitable extinguishing medical attention and special reaction and special general information Provide general supportive measures and treat symptomatically. Keep victim under observation. Symptoms/effets, acute and symptoms/effets, acute and symptoms/effets, acute and delayed. Suitable extinguishing media Social protective equipment file fighting equipment/instructions Specific hazards arising from the chemical Specific hazards arising from Specific hazards arising from the chemical Specific hazards arising from Specific hazards from fire fighting equipment/instructions Specific hazards Self-contained breathing apparatus and full protective clothing must be worn in case of fire. Self-contained breathing apparatus and full protective clothing from specific specific hazards Fire fighting equipment/instructions Specific metards Self-containers from fire area if you can do so without risk. Use standard firefighting procedures and consider the hazards of other involved materials. No unusual fire or explosion hazards noted. For specific matards for containment and cleaning up optications, see section 8 of the SDS. Avoid discharge truthed adaptional spallages cannot be containes. For specific aparsable flow from and uppropriate protective clupment and polen	Skin contact			
Most important symptoms/fields, acute and delayed Severe eve initiation. May cause redness and pain. Tradication of immediate medical attention and special streatment heeded Provide general supportive measures and treat symptomatically. Keep victim under observation. Symptoms/may be delayed. Strabel extinguishing medial unsuitable extinguishing media Water fog. Foan. Dry chemical powder. Carbon dioxide (CO2). Strabel extinguishing media Water fog. Foan. Dry chemical powder. Carbon dioxide (CO2). Specific hazards arising from the chemical approximations for firefighters Water fog. Foan. Dry chemical powder. Carbon dioxide (CO2). Specific hazards arising from the chemical approximations for firefighters Water fog. Foan. Dry chemical powder. Carbon dioxide (CO2). Specific nethods Self-contained breathing apparatus and full protective cluthing must be worn in case of fire. and procautions for firefighters Fire fighting equipment/instructions Self-containers from fire area if you can do so without risk. Specific methods Use standard freefighting procedures and consider the hazards of other involved materials. No unusual fire or explosion hazards noted. Fore sonal precautions, protective equipment and emergery procedures Co. Accidental release measures Fore sonal precautions, protective, equipment and emergery procedures Co. Accidental release measures Fore sonal precautions, protective, equipment and emergery procedures </th <th>Eye contact</th> <th></th> <th></th>	Eye contact			
Symptoms/effects, acute and delayed Skin initiation. May cause redness and pain. Tridication of immediate medical attention and special treatment needed Provide general supportive measures and treat symptomatically. Keep victim under observation. Symptoms may be delayed. Ensure that medical personnel are aware of the material(s) involved, and take precautions to protect themselves. Secondational product Carbon dioxide (CO2). Suitable extinguishing media During fire, gases hazardous to health may be formed. Specific hazards arising from the chemical During fire, gases hazardous to health may be formed. Specific hazards arising from the chemical Self-contained breathing apparatus and full protective dothing must be worn in case of fire. Specific hazards More containers from fire area if you can do so without risk. equipment/instructions Use standard firefighting procedures and consider the hazards of other involved materials. No unusual for explosion hazards noted. No unusual for explosion hazards noted. Methods and materials for containment and cleaning up appropriate protective equipment. Jost to the damaged containers or spilled material unless wearing appropriate protective dothing: Cheur appropriate protective equipment. Jost to the damaged containers or spilled material unless wearing appropriate protective dothing. Cheur appropriate protective equipment. Methods and materials for solut basc band be drived if spinficant y dasor bit mercular. Use aprovide pro	Ingestion	Rinse mouth. If ingestion of a larg	e amount does occur, call a poison control center immediately.	
Indication of immediate medical attention and special reatures needed Provide general supportive measures and treat symptomatically. Keep victim under observation. Symptoms may be delayed. General information Ensure that medical personnel are aware of the material(s) involved, and take precautions to protect themselves. Suitable extinguishing media Water fog. Foam. Dry chemical powder. Carbon dioxide (CO2). Do not use water jet as an extinguisher, as this will spread the fire. Specific hazards arising from the chemical Do not use water jet as an extinguisher, as this will protective clothing must be worn in case of fire. Specific hazards arising from the chemical Self-contained breathing apparatus and full protective clothing must be worn in case of fire. Specific methods Use standard firelighting procedures and consider the hazards of other involved materials. No unusual fire or explosion hazards noted. Personal precautions, protective equipment, fire tractions emergency procedures C. Accidental release measures Methods and materials for containement and cleaning up possible. Cover with pastic sheard paporaitae protective equipment and clothing during clean-up. Do not touch damaged containers or splied material unless warrain gapropriate protective equipment and place into containers. Following product recovery, flush area with water. Small Splits: Wipe up with absorbent material (e.g. cloth, fleece). Clean surface thoroughly to remove residue containies. Precautions for safe handling viold contact with eyes, skin, an	Most important symptoms/effects, acute and delaved			
General information Ensure that medical personnel are aware of the material(s) involved, and take precautions to protect themselves. Suitable extinguishing media Water fog. Form. Dry chemical powder. Carbon dioxide (CO2). Do not use water jet as an extinguisher, as this will spread the fire. Do not use water jet as an extinguisher, as this will spread the fire. Specific hazards arising from the chemical During fire, gases hazardous to health may be formed. Specific hazards arising from the equipment/instructions for firefighters Self-contained breathing apparatus and full protective clothing must be worn in case of fire. Move containers from fire area if you can do so without risk. Use standard firefighting producers and consider the hazards of other involved materials. Beneral information No unusual fire or explosion hazards noted. Foreconal precautions, protective equipment and clothing. Ensure adequate ventilation. Local authorities should be advised if significant spillages cannot be contained. For personal protective equipment and clothing. Ensure adequate ventilation. Local authorities should be advised if significand, Absorb in ventruluite, dry sand or earth and place into containers. Following product recovery, flush area with water. Small Spills: Wipe up with absorbent material (e.g. cloth, fleece). Clean surface thoroughly to remove residual containers for re-use. For waste disposal, see section 13 of the SDS. Avoid discharge into drains, water courses or not the ground. X + Handlling and storage X + Mandlling Avoid prolonge	Indication of immediate medical attention and special			
Suitable extinguishing media Water fog. Foam. Dry chemical powder. Carbon dioxide (CO2). Do not use water jet as an extinguisher, as this will spread the fire. Do not use water jet as an extinguisher, as this will spread the fire. Specific hazards arising from the chemical and precautions for firefighters During fire, gases hazardous to health may be formed. Specific methods Self-contained breathing apparatus and full protective dothing must be worn in case of fire. And precautions for firefighters Move containers from fire area if you can do so without risk. Specific methods Use standard firefighting procedures and consider the hazards of other involved materials. No unusual fire or explosion hazards noted. Personal precautions, protecture equipment and emergency procedures Keep unnecessary personnel away. Keep people away from and upwind of spill/leak. Wear appropriate protective equipment and clothing during clean-up. Do not buch damaged containers or spilled material unless to sell to solve with paties to be extreme to precedure during clean-up. Do not buch damaged containers or spilled material unless to be of the SDS. Methods and materials for containers. Following product recovery, flush area with water. Small Spills: Wipe up with absorbent material (i.e.g. cloth, fleece). Clean surface thoroughly to remove residual containing, water courses or onto the ground. Environmental precautions Z. Handling and storage Avoid contact with eyes, skin, and clothing. Avoid prolonged exposure. Provide adequate ventitation. <th></th> <th></th> <th>aware of the material(s) involved, and take precautions to</th>			aware of the material(s) involved, and take precautions to	
Unsuitable extinguishing media Do not use water jet as an extinguisher, as this will spread the fire. Do not use water jet as an extinguisher, as this will spread the fire. During fire, gases hazardous to health may be formed. Self-contained breathing apparatus and full protective clothing must be worn in case of fire. Self-contained breathing apparatus and full protective clothing must be worn in case of fire. Self-contained breathing apparatus and full protective clothing must be worn in case of fire. Self-contained breathing apparatus and full protective clothing must be worn in case of fire. Self-contained breathing apparatus and full protective clothing fung (clother involved materials. General fire hazards Self-containers from fire area if you can do so without risk. General fire hazards Self-containers protective equipment and clothing during clean-up. Do not touch damaged containers or spilled material unless wearing appropriate protective equipment and clothing fung clean-up. Do not touch damaged containers or spilled material unless wearing appropriate protective equipment and clothing during clean-up. Do not touch damaged containers or spilled material unless wearing appropriate protective equipment and clothing during clean. Large Spills: Stop the flow of material, if this is without risk. Dike the spilled material, where this is protection equipment and cleaning up place into containers. Following product recovery, flush area with water. Small Spills: Wipe up with absorbent material (e.g. cloth, fleece). Clean surface thoroughly to remove residual containers. Following novid prolonged exposure. Provide adequate wretulation. Wear appropriate protective equipment. Observe good industrial hygiene practices. Conditions for safe storage. Store in original tightly closed container. Store away from incompatible materials (see Section 10 of the SDS). Store in original tightly closed container. Store away from incompatible materials (see Section 10 of the SDS). Store in original		5. Fire-fighting	measures	
media During fire, gases hazardous to health may be formed. Specific hazards arising from the chemical During fire, gases hazardous to health may be formed. Specific hazards arising from firefighters Self-contained breathing apparatus and full protective clothing must be worn in case of fire. Specific hazards Self-contained breathing apparatus and full protective clothing must be worn in case of fire. Specific methods Use standard firefighting procedures and consider the hazards of other involved materials. No unusual fire or explosion hazards noted. Personal precautions, protective equipment, amergency procedures C. Accidental release measures Rethods and materials for containment and cleaning up protective equipment. Keep unnecessary personnel away. Keep people away from and upwind of spill/leak. Wear appropriate protective equipment and doubing during (case-up. Do not touch damaged containers or spilled material unless wearing appropriate protective equipment. Ad obtained spillages cannot be contained. For personal protective age advised if significant spillages cannot be contained, by sand or earth and place into containers. Following product recovery, flush area with water. Small Spills: Stop the flow of material, if this is without risk. Small Spills: Stop the flow of material, if this is without risk. Large Spills: Stop the flow of material, if durins is advised if significant spillages cannot be contained. For evore residual containaiton. Never return spills to original containers for re-use. For waste disposal, see section 13 of the SDS.	Suitable extinguishing media	Water fog. Foam. Dry chemical po	wder. Carbon dioxide (CO2).	
the chemical Special protective equipment Special protective Special protective equipment Special prote	media			
and precautions for firefighters Move containers from fire area if you can do so without risk. Fire fighting equipment/instructions Move containers from fire area if you can do so without risk. Specific methods Use standard firefighting procedures and consider the hazards of other involved materials. No unusual fire or explosion hazards noted. Personal precautions, protective equipment and emergency procedures or spliled material unless wearing appropriate protective equipment and dobing during den-up. Do not touch damaged containers or spliled material unless wearing appropriate protective edoting. Ensure adequate ventilation. Local authorities should be advised if significant spillages cannot be contained. For personal protection, see section 8 of the SDS. Methods and materials for containment and cleaning up protection, see section 8 of the SDS. Specific methy is the spilled material, where this is possible. Cover with plastic sheet to prevent spreading. Absorb in verniculuit, dry sand or earth and place into containers. Following product recovery, flush area with water. Small Splils: Wipe up with absorbent material (e.g. doth, fleece). Clean surface thoroughly to remove residual containers for re-use. For waste disposal, see section 13 of the SDS. Avoid discharge into drains, water courses or onto the ground. Precautions for safe storage, including any 1310-58-31 Avoid contact with eyes, skin, and clothing. Avoid prolonged exposure. Provide adequate ventilation. Wear appropriate personal protective equipment. Observe good industrial hygiene practices. Store in original tightly closed container. Store away from incompatible materials (see Section 10 of the SDS).	Specific hazards arising from the chemical			
equipment/instructions Specific methods General fire hazards Personal precautions, protective equipment and emergency procedures Methods and materials for containment and cleaning up possible. Cover with plastic sheet to prevent spreading. Absorb in vermiculite, dry sand or earth and place into containers. Following product recovery, flush area with water. Small Spills: Wipe up with absorbent material (e.g. cloth, fleece). Clean surface thoroughly to remove residual containers for reves. For waste disposal, see section 13 of the SDS. Avoid discharge into drains, water courses or onto the ground. Never return spills to original containers for re-use. For waste disposal, see section 13 of the SDS. Avoid discharge into drains, water courses or onto the ground. 7. Handling and storage Precautions for safe storage, including any incompatibilities 8. Exposure controls/personal protection 8. Exposure controls/personal protection 8. Exposure controls/personal protection 9. Course in the store of the set on a storage 9. Course in the storage 9. Exposure controls/personal protection 9. Course in the storage 9. Store in original tightly closed container. Store away from incompatible materials (see Section 10 of the SDS). 9. Course in the storage 9. Store in original tightly closed container. Store away from incompatible materials (see Section 10 of the SDS). 9. Store in original tightly closed container. Store away from incompatible materials (see Section 10 of the SDS). 9. Store in original tightly closed container. Store away from incompatible materials (see Section 10 of the SDS). 9. Store in original tightly closed container. Store away from incompatible	Special protective equipment and precautions for firefighters	Self-contained breathing apparatus	s and full protective clothing must be worn in case of fire.	
General fire hazards No unusual fire or explosion hazards noted. Personal precautions, protective equipment and emergency procedures Keep unnecessary personnel away. Keep people away from and upwind of spill/leak. Wear appropriate protective equipment and dothing during clean-up. Do not touch damaged containers or spilled material unless wearing appropriate protective edulting. Insure adequate ventilation. Local authorities should be advised if significant spillages cannot be contained. For personal protection, see section 8 of the SDS. Methods and materials for containment and cleaning up Large Spills: Stop the flow of material, if this is without risk. Dike the spilled material, where this is possible. Cover with plastic sheet to prevent spreading. Absorb in vermiculite, dry sand or earth and place into containers. Following product recovery, flush area with water. Small Spills: Wipe up with absorbent material (e.g. doth, fleece). Clean surface thoroughly to remove residual contamination. Never return spills to original containers for re-use. For waste disposal, see section 13 of the SDS. Environmental precautions Avoid contact with eyes, skin, and clothing. Avoid prolonged exposure. Provide adequate ventilation. Wear appropriate personal protective equipment. Observe good industrial hygiene practices. Conditions for safe storage, including any incompatibilities Stop in original tightly closed container. Store away from incompatible materials (see Section 10 of the SDS). Stop in original tightly closed container. Store away from incompatible materials (see Section 10 of the SDS). Stop in original tightly closed container. Store away from incompatible materi	Fire fighting equipment/instructions	Move containers from fire area if y	ou can do so without risk.	
6. Accidental release measures Personal precautions, protective equipment and energency procedures Keep unnecessary personnel away. Keep people away from and upwind of spill/leak. Wear appropriate protective equipment and clothing during clean-up. Do not touch damaged containers or spilled material is should be advised if significant spillages cannot be contained. For personal protection, see section 8 of the SDS. Methods and materials for containers. Following product recovery, flush area with water. Small Spills: Wipe up with absorbent material, if this is without risk. Dike the spilled material, where this is possible. Cover with plastic sheet to prevent spreading. Absorb in vermiculite, dry sand or earth and place into containers. Following product recovery, flush area with water. Small Spills: Wipe up with absorbent material (e.g. doth, fleece). Clean surface thoroughly to remove residual contamination. Never return spills to original containers for re-use. For waste disposal, see section 13 of the SDS. Avoid discharge into drains, water courses or onto the ground. Precautions for safe handling any incompatibilities Avoid contact with eyes, skin, and clothing. Avoid prolonged exposure. Provide adequate ventilation. Wear appropriate personal protection Occupational exposure limits Store in original tightly closed container. Store away from incompatible materials (see Section 10 of the SDS). Conditions for safe storage, including any incompatibilities Type Value Occupational exposure limits Celling 2 mg/m3 US. ACGIH	Specific methods	Use standard firefighting procedure	es and consider the hazards of other involved materials.	
Personal precautions, protective equipment and emergency procedures Keep unnecessary personnel away. Keep people away from and upwind of spill/leak. Wear appropriate protective equipment and clothing during clean-up. Do not touch damaged containers or spilled material in unless wearing appropriate protective clothing. Ensure adquate ventilation. Local authorities should be advised if significant spillages cannot be contained. For personal protection, see section 8 of the SDS. Methods and materials for containment and cleaning up Large Spills: Stop the flow of material, if this is without risk. Dike the spilled material or possible. Cover with plastic sheet to prevent spreading. Absorb in vermiculite, dry sand or earth and place into containers. Following product recovery, flush area with water. Small Spills: Wipe up with absorbent material (e.g. cloth, fleece). Clean surface thoroughly to remove residual contamination. Never return spills to original containers for re-use. For waste disposal, see section 13 of the SDS. Avoid discharge into drains, water courses or onto the ground. 7. Handling and storage Precautions for safe handling including any incompatibilities Avoid contact with eyes, skin, and clothing. Avoid prolonged exposure. Provide adequate ventilation. Wear appropriate personal protective disposal protection Occupational exposure limits US. ACGIH Threshold Limit Values Components Type Value Components Type Value Potassium hydroxide (CAS 1310-58-3) Type Value US. NIOSH: Pocket Guide to Chemical Hazards Components Type <th>General fire hazards</th> <th>No unusual fire or explosion hazar</th> <th>ds noted.</th>	General fire hazards	No unusual fire or explosion hazar	ds noted.	
protective equipment and emergency procedures appropriate protective equipment and clothing during lean-up. Do not touch damaged containers or spilled material unless wearing appropriate protective clothing. Ensure adequate ventilation. Local authorities should be advised if significant spillages cannot be contained. For personal protection, see section 8 of the SDS. Methods and materials for containment and cleaning up possible. Cover with plastic sheet to prevent spreading. Absorb in vermiculite, dry sand or earth and place into containers. Following product recovery, flush area with water. Small Spills: Wipe up with absorbent material (e.g. doth, fleece). Clean surface thoroughly to remove residual contamination. Never return spills to original containers for re-use. For waste disposal, see section 13 of the SDS. Avoid discharge into drains, water courses or not the ground. 7. Handling and storage Precautions for safe handling including any protection. So re in original tightly closed container. Store away from incompatible materials (see Section 10 of the SDS). Conditions for safe storage, including any 1310-58-3) US. ACGIH Threshold Limit Values Components Visation (CAS 1310-58-3) US. NIOSH: Pocket Guide to Chemical Hazards Components Type Value Potasium hydroxide (CAS 1310-58-3) TWA 2 mg/m3		6. Accidental relea	ase measures	
containment and cleaning up possible. Cover with plastic sheet to prevent spreading. Absorb in vermiculite, dry sand or earth and place into containers. Following product recovery, flush area with water. Small Spills: Wipe up with absorbent material (e.g. cloth, fleece). Clean surface thoroughly to remove residual contamination. Never return spills to original containers for re-use. For waste disposal, see section 13 of the SDS. Avoid discharge into drains, water courses or onto the ground. Frecautions for safe handling Avoid contact with eyes, skin, and clothing. Avoid prolonged exposure. Provide adequate ventilation. Wear appropriate personal protective equipment. Observe good industrial hygiene practices. Conditions for safe storage, incompatibilities Store in original tightly closed container. Store away from incompatible materials (see Section 10 of the SDS). Occupational exposure limits US. ACGIH Threshold Limit Values Components Type Value Potassium hydroxide (CAS Ceiling 2 mg/m3 US. NIOSH: Pocket Guide to Chemical Hazards Components Type Value Potassium hydroxide (CAS TWA 2 mg/m3	Personal precautions, protective equipment and emergency procedures	appropriate protective equipment a or spilled material unless wearing Local authorities should be advised	and clothing during clean-up. Do not touch damaged containers appropriate protective clothing. Ensure adequate ventilation. I if significant spillages cannot be contained. For personal	
remove residual contamination. Never return spills to original containers for re-use. For waste disposal, see section 13 of the SDS. Avoid discharge into drains, water courses or onto the ground. Environmental precautions Avoid discharge into drains, water courses or onto the ground. Precautions for safe handling orditions for safe storage, including any incompatibilities Avoid contact with eyes, skin, and clothing. Avoid prolonged exposure. Provide adequate ventilation. Wear appropriate personal protective equipment. Observe good industrial hygiene practices. Conditions for safe storage, including any incompatibilities Store in original tightly closed container. Store away from incompatible materials (see Section 10 of the SDS). Occupational exposure limits US. ACGIH Threshold Limit Values Type Value Potassium hydroxide (CAS 1310-58-3) Ceiling 2 mg/m3 US. NIOSH: Pocket Guide to Chemical Hazards Components Type Value Potassium hydroxide (CAS 1310-58-3) TWA 2 mg/m3		Large Spills: Stop the flow of material, if this is without risk. Dike the spilled material, where this is possible. Cover with plastic sheet to prevent spreading. Absorb in vermiculite, dry sand or earth and		
Environmental precautions Avoid discharge into drains, water courses or onto the ground. Image: Precautions for safe handling Avoid contact with eyes, skin, and clothing. Avoid prolonged exposure. Provide adequate ventilation. Wear appropriate personal protective equipment. Observe good industrial hygiene practices. Conditions for safe storage, including any incompatibilities Store in original tightly closed container. Store away from incompatible materials (see Section 10 of the SDS). Occupational exposure limits Exposure controls/personal protection US. ACGIH Threshold Limit Values Value Potassium hydroxide (CAS Ceiling 2 mg/m3 US. NIOSH: Pocket Guide to Chemical Hazards Components Type Value Potassium hydroxide (CAS TwA 2 mg/m3 1310-58-3) TWA 2 mg/m3			nt material (e.g. cloth, fleece). Clean surface thoroughly to	
7. Handling and storage Precautions for safe handling Avoid contact with eyes, skin, and clothing. Avoid prolonged exposure. Provide adequate ventilation. Wear appropriate personal protective equipment. Observe good industrial hygiene practices. Conditions for safe storage, including any incompatibilities Store in original tightly closed container. Store away from incompatible materials (see Section 10 of the SDS). Coccupational exposure limits US. ACGIH Threshold Limit Values Components Type Value Potassium hydroxide (CAS Ceiling 2 mg/m3 US. NIOSH: Pocket Guide to Chemical Hazards Components Type Value Potassium hydroxide (CAS TWA 2 mg/m3 1310-58-3)				
Precautions for safe handling Avoid contact with eyes, skin, and clothing. Avoid prolonged exposure. Provide adequate ventilation. Wear appropriate personal protective equipment. Observe good industrial hygiene practices. Conditions for safe storage, including any incompatibilities Store in original tightly closed container. Store away from incompatible materials (see Section 10 of the SDS). Description Store in original tightly closed container. Store away from incompatible materials (see Section 10 of the SDS). Occupational exposure limits US. ACGIH Threshold Limit Values Components Type Value Potassium hydroxide (CAS Ceiling 2 mg/m3 1310-58-3) TWA 2 mg/m3	Environmental precautions	<u> </u>	-	
ventilation. Wear appropriate personal protective equipment. Observe good industrial hygiene practices.Conditions for safe storage, incompatibilitiesStore in original tightly closed container. Store away from incompatible materials (see Section 10 of the SDS).Store in original tightly closed container. Store away from incompatible materials (see Section 10 of the SDS).Occupational exposure limitsUS. ACGIH Threshold Limit Values ComponentsValueValuePotassium hydroxide (CAS 1310-58-3)Ceiling Type2 mg/m3US. NIOSH: Pocket Guide to Chemical Hazards ComponentsValuePotassium hydroxide (CAS 1310-58-3)TWA2 mg/m3				
including any the SDS). It is a serie to be	Precautions for safe handling	ventilation. Wear appropriate perso		
Occupational exposure limits Values US. ACGIH Threshold Limit Values Value Components Type Value Potassium hydroxide (CAS Ceiling 2 mg/m3 1310-58-3) US. NIOSH: Pocket Guide to Chemical Hazards Value Potassium hydroxide (CAS Type Value Potassium hydroxide (CAS TWA 2 mg/m3	Conditions for safe storage, including any incompatibilities		ainer. Store away from incompatible materials (see Section 10 of	
US. ACGIH Threshold Limit Values Components Type Value Potassium hydroxide (CAS 1310-58-3) Ceiling 2 mg/m3 US. NIOSH: Pocket Guide to Chemical Hazards Components Type Value Potassium hydroxide (CAS 1310-58-3) TWA 2 mg/m3		8. Exposure controls/p	ersonal protection	
ComponentsTypeValuePotassium hydroxide (CAS 1310-58-3)Ceiling2 mg/m3US. NIOSH: Pocket Guide to Chemical Hzards ComponentsValuePotassium hydroxide (CAS 1310-58-3)TWA2 mg/m3	Occupational exposure limits			
Potassium hydroxide (CAS Ceiling 2 mg/m3 1310-58-3) US. NIOSH: Pocket Guide to Chemical Hazards Value Potassium hydroxide (CAS TWA 2 mg/m3 Potassium hydroxide (CAS TWA 2 mg/m3 1310-58-3) TWA 2 mg/m3				
I310-58-3) Value US. NIOSH: Pocket Guide to Chemical Hazards Components Type Value Potassium hydroxide (CAS 1310-58-3) TWA 2 mg/m3	Components	Туре		
ComponentsTypeValuePotassium hydroxide (CAS 1310-58-3)TWA2 mg/m3		Ceiling	2 mg/m3	
1310-58-3)			Value	
Biological limit values No biological exposure limits noted for the ingredient(s).		TWA	2 mg/m3	
	Biological limit values	No biological exposure limits noted	I for the ingredient(s).	
Material name: Hydrex 1317	Material name: Hydrex 1317 3545 Version #: 01 Tssue date: (16-02-2015		



Appropriate engineering controls

Good general ventilation (typically 10 air changes per hour) should be used. Ventilation rates should be matched to conditions. If applicable, use process enclosures, local exhaust ventilation, or other engineering controls to maintain airborne levels below recommended exposure limits. If exposure limits have not been established, maintain airborne levels to an acceptable level. Eye wash facilities and emergency shower must be available when handling this product.

Individual protection measures, such as personal protective equipment

Eye/face protection

Wear safety glasses with side shields (or goggles) and a face shield. Chemical goggles and face shield are recommended.

Hand protection Chemical resistant gloves.

Other

Thermal hazards

General hygiene

considerations

Skin protection

Wear appropriate chemical resistant clothing. Chemical resistant gloves. In case of insufficient ventilation, wear suitable respiratory equipment. Wear appropriate thermal protective clothing, when necessary.

Respiratory protection

Always observe good personal hygiene measures, such as washing after handling the material and before eating, drinking, and/or smoking. Routinely wash work clothing and protective equipment to remove contaminants.

9. Physical and chemical properties				
Appearance	Clear.			
Physical state	Liquid.			
Form	Liquid.			
Color	Colorless to Pale yellow			
Odor	Sulfur dioxide.			
рН	7.4 - 7.6			
Melting point/freezing point	< 32 °F (< 0 °C)			
Initial boiling point and boiling range	> 212 °F (> 100 °C)			
Flash point	Not available.			
Evaporation rate	Not available.			
Flammability (solid, gas)	Not available.			
Upper/lower flammability or e	xplosive limits			
Flammability limit - lower (%)	Not available.			
Flammability limit - upper (%)	Not available.			
Explosive limit - lower (%)	Not available.			
Explosive limit - upper (%)	Not available.			
Vapor pressure	Not available.			
Vapor density	Not available.			
Solubility(ies)				
Solubility (water)	Not available.			
Partition coefficient (n-octanol/water)	Not available.			
Auto-ignition temperature	Not available.			
Decomposition temperature	Not available.			
Viscosity	Not available.			
Other information				
Density	1.20 g/cm ³			
Specific gravity	1.2 - 1.25			



10. Stability and reactivity

Reactivity	The product is stable and non-reactive under normal conditions of use, storage and transport.		
Chemical stability	Material is stable under normal conditions.		
Possibility of hazardous reactions	No dangerous reaction known under conditions of normal use.		
Conditions to avoid	Contact with incompatible materials.		
Incompatible materials	Strong oxidizing agents.		
Hazardous decomposition products	Carbon oxides. Sulfur oxides.		
11. Toxicological information			

Information on likely routes of	exposure		
Inhalation	Prolonged inhalation may be harmful.		
Skin contact	Causes skin irritation.		
Eye contact	Causes serious eye irritation.		
Ingestion	Expected to be a low ingestion hazard.		
Symptoms related to the physical, chemical and toxicological characteristics	Severe eye irritation. Symptoms may include stinging, tearing, redness, swelling, and blurred vision. Skin irritation. May cause redness and pain.		
Information on toxicological e	ffects		
Acute toxicity			
Product	Species	Test Results	
Hydrex 1317			
Acute			
Oral			
LD50	Rat	>= 5000 mg/kg Calculated	
* Estimates for product may b	e based on additional component data not shown.		
Skin corrosion/irritation	Causes skin irritation.		
Serious eye damage/eye irritation	Causes serious eye irritation.		
Respiratory or skin sensitization	on and a second s		
Respiratory sensitization	Not a respiratory sensitizer.		
Skin sensitization	This product is not expected to cause skin sensitization.		
Germ cell mutagenicity	No data available to indicate product or any components present at greater than 0.1% are mutagenic or genotoxic.		

- Carcinogenicity This product is not considered to be a carcinogen by IARC, ACGIH, NTP, or OSHA.
- US. OSHA Specifically Regulated Substances (29 CFR 1910.1001-1050) Not listed.

	12 Ecological information
Chronic effects	Prolonged inhalation may be harmful.
Aspiration hazard	Not an aspiration hazard.
Specific target organ toxicity - repeated exposure	Not classified.
Specific target organ toxicity - single exposure	Not classified.
Reproductive toxicity	This product is not expected to cause reproductive or developmental effects.
Not instear	

12. Ecological information				
Ecotoxicity	The product is not classified as environmentally hazardous. However, this does not exclude the possibility that large or frequent spills can have a harmful or damaging effect on the environment.			
Product		Species Test Results		
Hydrex 1317				
Aquatic				
Acute				
Crustacea	EC50	Daphnia	1200 mg/l, 48 hours Calculated	



Product	Species	Test Results	
Fish	LC50 Fish >= 1200 mg/l, 96 hours calculated		
* Estimates for product may b	e based on additional component data not s	shown	
	No data is available on the degradability of		
Bioaccumulative potential	No data is available on the degradability of		
Aobility in soil	No data available.		
Other adverse effects		.g. ozone depletion, photochemical ozone creation	
		ming potential) are expected from this component.	
	13. Disposal considera		
Disposal instructions	contents/container in accordance with loca	ntainers at licensed waste disposal site. Dispose of al/regional/national/international regulations.	
ocal disposal regulations	Dispose in accordance with all applicable r	-	
lazardous waste code	disposal company.	cussion between the user, the producer and the wast ϵ	
Waste from residues / unused products		tions. Empty containers or liners may retain some produ nust be disposed of in a safe manner (see: Disposal	
Contaminated packaging		oproved waste handling site for recycling or disposal. uct residue, follow label warnings even after container is	
	14. Transport inform	ation	
Not regulated as dangerous go IMDG Not regulated as dangerous go Iransport in bulk according to Annex II of MARPOL 73/78 and the IBC Code	pods.		
and the IBC Code	15. Regulatory inform	nation	
US federal regulations		defined by the OSHA Hazard Communication Standard,	
	29 CFR 1910.1200. All components are on the U.S. EPA TSCA		
TSCA Section 12(b) Export	Notification (40 CFR 707, Subpt. D)		
Not regulated. CERCLA Hazardous Substa Potassium hydroxide (CAS			
, , , , , , , , , , , , , , , , , , , ,	ulated Substances (29 CFR 1910.1001-	1050)	
Superfund Amendments and R	eauthorization Act of 1986 (SARA)		
Hazard categories	Immediate Hazard - Yes Delayed Hazard - No Fire Hazard - No Pressure Hazard - No Reactivity Hazard - No		
SARA 302 Extremely hazar	dous substance		
Not listed.			
SARA 311/312 Hazardous chemical	Yes		
SARA 313 (TRI reporting) Not regulated.			
Not regulated.			
Not regulated. Other federal regulations) 112 Hazardous Air Pollutants (HAPs)	List	
Not regulated. Other federal regulations	n 112 Hazardous Air Pollutants (HAPs)	List	



Clean Air Act (CAA) Section 112(r) Accidental Release Prevention (40 CFR 68.130)

Not regulated.

Safe Drinking Water Act Not regulated. (SDWA)

US state regulations

- US. California Controlled Substances. CA Department of Justice (California Health and Safety Code Section 11100) Not listed.
- US. Massachusetts RTK Substance List Potassium hydroxide (CAS 1310-58-3)
- **US. New Jersey Worker and Community Right-to-Know Act** Potassium hydroxide (CAS 1310-58-3)
- US. Pennsylvania Worker and Community Right-to-Know Law

Potassium hydroxide (CAS 1310-58-3)

US. Rhode Island RTK Potassium hydroxide (CAS 1310-58-3)

US. California Proposition 65

California Safe Drinking Water and Toxic Enforcement Act of 1986 (Proposition 65): This material is not known to contain any chemicals currently listed as carcinogens or reproductive toxins.

International Inventories

Country(s) or region	Inventory name	On inventory (yes/no)*
Australia	Australian Inventory of Chemical Substances (AICS)	Yes
Canada	Domestic Substances List (DSL)	Yes
Canada	Non-Domestic Substances List (NDSL)	No
China	Inventory of Existing Chemical Substances in China (IECSC)	Yes
Europe	European Inventory of Existing Commercial Chemical Substances (EINECS)	Yes
Europe	European List of Notified Chemical Substances (ELINCS)	No
Japan	Inventory of Existing and New Chemical Substances (ENCS)	Yes
Korea	Existing Chemicals List (ECL)	Yes
New Zealand	New Zealand Inventory	Yes
Philippines	Philippine Inventory of Chemicals and Chemical Substances (PICCS)	Yes
United States & Puerto Rico	Toxic Substances Control Act (TSCA) Inventory	Yes

United States & Puerto Rico Toxic Substances Control Act (TSCA) Inventory

*A "Yes" indicates that all components of this product comply with the inventory requirements administered by the governing country(s) A "No" indicates that one or more components of the product are not listed or exempt from listing on the inventory administered by the governing country(s).

16. Other information, including date of preparation or last revision

Issue date Version # NFPA ratings

NFPA ratings

06-02-2015 01 Health: 2 Flammability: 0 Instability: 0



Disclaimer

Test MFG Default cannot anticipate all conditions under which this information and its product, or the products of other manufacturers in combination with its product, may be used. It is the user's responsibility to ensure safe conditions for handling, storage and disposal of the product, and to assume liability for loss, injury, damage or expense due to improper use. The information in the sheet was written based on the best knowledge and experience currently available. Veolia Water Technologies is not able to anticipate all conditions under which this information and its product, or the products of other manufacturers in combination with its product, may be used. It is the user's responsibility to ensure safe conditions for handling, storage and disposal of the product, and to assume liability for loss, injury, damage or expense due to improper use and or non respect of Veolia Water Technologies' requirement.



Product and Company Identification: Alternate Trade Names Hazard(s) identification: Hazard statement Hazard(s) identification: Storage Toxicological Information: Toxicological Data Ecological Information: Ecotoxicity







	1. Identification	
Product identifier	Hydrex 1425	
Other means of identification	None.	
Recommended use	Boiler Water Treatment	
Recommended restrictions	PROFESSIONAL USE ONLY	
Manufacturer/Importer/Suppl	ier/Distributor information	
Manufacturer		
Supplier Address	Veolia Water Technologies, Inc 913 Industrial Park Drive Vandalia, Ohio 45377	
Contact Person Telephone Fax e-mail Global Emergency Contact	Hydrex Product Manager +1-937-890-4075 +1-937-890-5495 hydrex.msds@veolia.com +1-760-476-3962 (Code: 333239)	
	2. Hazard(s) identific	cation
Physical hazards	Not classified.	
Health hazards	Skin corrosion/irritation	Category 2
	Serious eye damage/eye irritation	Category 2
Environmental hazards	Not classified.	
OSHA defined hazards	Not classified.	
Label elements		
Signal word	Warning	
Signal word	Warning	irritation
Hazard statement	Warning Causes skin irritation. Causes serious eye	irritation.
Hazard statement Precautionary statement	Causes skin irritation. Causes serious eye	
Hazard statement	Causes skin irritation. Causes serious eye Wear protective gloves. Wear eye/face pro If in eyes: Rinse cautiously with water for easy to do. Continue rinsing. If skin irritati	otection. several minutes. Remove contact lenses, if present and
Hazard statement Precautionary statement Prevention	Causes skin irritation. Causes serious eye Wear protective gloves. Wear eye/face pro If in eyes: Rinse cautiously with water for easy to do. Continue rinsing. If skin irritati	otection. several minutes. Remove contact lenses, if present and ion occurs: Get medical advice/attention. If eye irritatic
Hazard statement Precautionary statement Prevention Response	Causes skin irritation. Causes serious eye Wear protective gloves. Wear eye/face pro If in eyes: Rinse cautiously with water for easy to do. Continue rinsing. If skin irritati persists: Get medical advice/attention. Tal	otection. several minutes. Remove contact lenses, if present and ion occurs: Get medical advice/attention. If eye irritatic ke off contaminated clothing and wash before reuse.
Hazard statement Precautionary statement Prevention Response Storage	Causes skin irritation. Causes serious eye Wear protective gloves. Wear eye/face pro If in eyes: Rinse cautiously with water for easy to do. Continue rinsing. If skin irritati persists: Get medical advice/attention. Tal Store away from incompatible materials.	otection. several minutes. Remove contact lenses, if present and ion occurs: Get medical advice/attention. If eye irritatio ke off contaminated clothing and wash before reuse.

sinposition/information

Chemical name	Common name and synonyms	CAS number	%
Potassium hydroxide		1310-58-3	0.1 - 1
Other components below reportable le	evels		90 - 100
#: This substance has workplace exposu	re limit(s).		

vPvB: very persistent and very bioaccumulative substance.

PBT: persistent, bioaccumulative and toxic substance.

*Designates that a specific chemical identity and/or percentage of composition has been withheld as a trade secret.

Composition comments

The full text for all R-phrases is displayed in Section 16 of the SDS.



	4. First-aid measures
Inhalation	Move to fresh air. Call a physician if symptoms develop or persist.
Skin contact	Remove contaminated clothing. Wash with plenty of soap and water. If skin irritation occurs: Get medical advice/attention. Wash contaminated clothing before reuse.
Eye contact	Immediately flush eyes with plenty of water for at least 15 minutes. Remove contact lenses, if present and easy to do. Continue rinsing. Get medical attention if irritation develops and persists.
Ingestion	Rinse mouth. Get medical attention if symptoms occur.
Most important symptoms/effects, acute and delayed	Severe eye irritation. Symptoms may include stinging, tearing, redness, swelling, and blurred vision Skin irritation. May cause redness and pain.
Indication of immediate medical attention and special treatment needed	Provide general supportive measures and treat symptomatically. Keep victim under observation. Symptoms may be delayed.
General information	Ensure that medical personnel are aware of the material(s) involved, and take precautions to protect themselves.
	5. Fire-fighting measures
Suitable extinguishing media	Water fog. Foam. Dry chemical powder. Carbon dioxide (CO2).
Unsuitable extinguishing media	Do not use water jet as an extinguisher, as this will spread the fire.
Specific hazards arising from the chemical	During fire, gases hazardous to health may be formed.
Special protective equipment and precautions for firefighters	Self-contained breathing apparatus and full protective clothing must be worn in case of fire.
Fire fighting equipment/instructions	Move containers from fire area if you can do so without risk.
Specific methods	Use standard firefighting procedures and consider the hazards of other involved materials.
General fire hazards	No unusual fire or explosion hazards noted.
	6. Accidental release measures
Personal precautions, protective equipment and	Keep unnecessary personnel away. Keep people away from and upwind of spill/leak. Wear appropriate protective equipment and clothing during clean-up. Do not touch damaged containers or spilled material unless wearing appropriate protective clothing. Ensure adequate ventilation.
emergency procedures	Local authorities should be advised if significant spillages cannot be contained. For personal protection, see section 8 of the SDS.
emergency procedures Methods and materials for containment and cleaning up	
Methods and materials for	protection, see section 8 of the SDS. Large Spills: Stop the flow of material, if this is without risk. Dike the spilled material, where this is possible. Cover with plastic sheet to prevent spreading. Absorb in vermiculite, dry sand or earth an
Methods and materials for	protection, see section 8 of the SDS. Large Spills: Stop the flow of material, if this is without risk. Dike the spilled material, where this is possible. Cover with plastic sheet to prevent spreading. Absorb in vermiculite, dry sand or earth an place into containers. Following product recovery, flush area with water. Small Spills: Wipe up with absorbent material (e.g. cloth, fleece). Clean surface thoroughly to
Methods and materials for containment and cleaning up	 protection, see section 8 of the SDS. Large Spills: Stop the flow of material, if this is without risk. Dike the spilled material, where this is possible. Cover with plastic sheet to prevent spreading. Absorb in vermiculite, dry sand or earth an place into containers. Following product recovery, flush area with water. Small Spills: Wipe up with absorbent material (e.g. cloth, fleece). Clean surface thoroughly to remove residual contamination. Never return spills to original containers for re-use. For waste disposal, see section 13 of the SDS.
Methods and materials for containment and cleaning up	 protection, see section 8 of the SDS. Large Spills: Stop the flow of material, if this is without risk. Dike the spilled material, where this is possible. Cover with plastic sheet to prevent spreading. Absorb in vermiculite, dry sand or earth an place into containers. Following product recovery, flush area with water. Small Spills: Wipe up with absorbent material (e.g. cloth, fleece). Clean surface thoroughly to remove residual contamination. Never return spills to original containers for re-use. For waste disposal, see section 13 of the SDS. Avoid discharge into drains, water courses or onto the ground.
Methods and materials for containment and cleaning up Environmental precautions	protection, see section 8 of the SDS. Large Spills: Stop the flow of material, if this is without risk. Dike the spilled material, where this is possible. Cover with plastic sheet to prevent spreading. Absorb in vermiculite, dry sand or earth an place into containers. Following product recovery, flush area with water. Small Spills: Wipe up with absorbent material (e.g. cloth, fleece). Clean surface thoroughly to remove residual contamination. Never return spills to original containers for re-use. For waste disposal, see section 13 of the SDS. Avoid discharge into drains, water courses or onto the ground. C. Handling and storage Avoid contact with eyes, skin, and clothing. Avoid prolonged exposure. Provide adequate ventilation. Wear appropriate personal protective equipment. Observe good industrial hygiene
Methods and materials for containment and cleaning up Environmental precautions Precautions for safe handling Conditions for safe storage, including any	 protection, see section 8 of the SDS. Large Spills: Stop the flow of material, if this is without risk. Dike the spilled material, where this is possible. Cover with plastic sheet to prevent spreading. Absorb in vermiculite, dry sand or earth an place into containers. Following product recovery, flush area with water. Small Spills: Wipe up with absorbent material (e.g. cloth, fleece). Clean surface thoroughly to remove residual contamination. Never return spills to original containers for re-use. For waste disposal, see section 13 of the SDS. Avoid discharge into drains, water courses or onto the ground. 7. Handling and storage Avoid contact with eyes, skin, and clothing. Avoid prolonged exposure. Provide adequate ventilation. Wear appropriate personal protective equipment. Observe good industrial hygiene practices. Store in original tightly closed container. Store away from incompatible materials (see Section 10 or s
Methods and materials for containment and cleaning up Environmental precautions Precautions for safe handling Conditions for safe storage, including any incompatibilities Occupational exposure limits	 protection, see section 8 of the SDS. Large Spills: Stop the flow of material, if this is without risk. Dike the spilled material, where this is possible. Cover with plastic sheet to prevent spreading. Absorb in vermiculite, dry sand or earth an place into containers. Following product recovery, flush area with water. Small Spills: Wipe up with absorbent material (e.g. cloth, fleece). Clean surface thoroughly to remove residual contamination. Never return spills to original containers for re-use. For waste disposal, see section 13 of the SDS. Avoid discharge into drains, water courses or onto the ground. 7. Handling and storage Avoid contact with eyes, skin, and clothing. Avoid prolonged exposure. Provide adequate ventilation. Wear appropriate personal protective equipment. Observe good industrial hygiene practices. Store in original tightly closed container. Store away from incompatible materials (see Section 10 of the SDS). 8. Exposure controls/personal protection
Methods and materials for containment and cleaning up Environmental precautions Precautions for safe handling Conditions for safe storage, including any incompatibilities	 protection, see section 8 of the SDS. Large Spills: Stop the flow of material, if this is without risk. Dike the spilled material, where this is possible. Cover with plastic sheet to prevent spreading. Absorb in vermiculite, dry sand or earth an place into containers. Following product recovery, flush area with water. Small Spills: Wipe up with absorbent material (e.g. cloth, fleece). Clean surface thoroughly to remove residual contamination. Never return spills to original containers for re-use. For waste disposal, see section 13 of the SDS. Avoid discharge into drains, water courses or onto the ground. 7. Handling and storage Avoid contact with eyes, skin, and clothing. Avoid prolonged exposure. Provide adequate ventilation. Wear appropriate personal protective equipment. Observe good industrial hygiene practices. Store in original tightly closed container. Store away from incompatible materials (see Section 10 of the SDS). 8. Exposure controls/personal protection



US. NIOSH: Pocket Guide t Components	o Chemical Hazards Type	Value	
Potassium hydroxide (CAS 1310-58-3)	TWA	2 mg/m3	
Biological limit values	No biological exposure limits no	oted for the ingredient(s).	
Exposure guidelines	No exposure standards allocate	d.	
Appropriate engineering controls	Good general ventilation (typically 10 air changes per hour) should be used. Ventilation rates shou be matched to conditions. If applicable, use process enclosures, local exhaust ventilation, or other engineering controls to maintain airborne levels below recommended exposure limits. If exposure limits have not been established, maintain airborne levels to an acceptable level. General ventilation normally adequate. Eye wash facilities and emergency shower must be available when handling th product. Provide adequate general and local exhaust ventilation.		
Individual protection measure	s, such as personal protective	e equipment	
Eye/face protection		r safety glasses with side shields (or goggles). Wear chemical ecifically recommended by the manufacturer.	
Skin protection			
Hand protection	Chemical resistant gloves.		
Other	Wear appropriate chemical resist	stant clothing. Chemical resistant gloves.	
Respiratory protection		ive equipment normally required. In case of insufficient ventilation, ment. Avoid forming spray/aerosol mists.	
Thermal hazards	Wear appropriate thermal prote	ective clothing, when necessary.	
General hygiene considerations	good personal hygiene measure	contact with skin. Keep away from food and drink. Always observe es, such as washing after handling the material and before eating, tinely wash work clothing and protective equipment to remove	
	9. Physical and ch	emical properties	
Appearance	Clear to Hazy		
Physical state	Liquid.		
Form	Liquid Liquid.		
Color	Colorless to Light amber		
Odor	Not significant.		
рН	8 - 10		
Melting point/freezing point	< 32 °F (< 0 °C)		
Initial boiling point and boiling range	212 °F (100 °C)		
Flash point	Not available.		
Evaporation rate	Not available.		
Flammability (solid, gas)	Not available.		
Upper/lower flammability or e Flammability limit - lower	•		
(%) Flammability limit - upper (%)	Not available.		
	Not available.		
Explosive limit - lower			
(%) Explosive limit - upper	Not available.		
(%) Explosive limit - upper (%)	Not available. Not available.		
(%) Explosive limit - upper (%) Vapor pressure			
(%) Explosive limit - upper (%) Vapor pressure Vapor density	Not available.		
(%) Explosive limit - upper	Not available.		



Auto invition town outours	Neteralishis		
Auto-ignition temperature	Not available.		
Decomposition temperature	Not available. Not available.		
Viscosity Other information			
Specific gravity	1.17 - 1.2		
	10 Stability and r	Pactivity	
Reactivity	10. Stability and reactivity		
Chemical stability	The product is stable and non-reactive under normal conditions of use, storage and transport. Material is stable under normal conditions.		
Possibility of hazardous	Hazardous polymerization does not occur.		
reactions			
Conditions to avoid	Heat, flames and sparks. Contact with incompatible materials.		
Incompatible materials	Strong oxidizing agents.		
Hazardous decomposition products	No dangerous reaction known under c compounds.	onditions of normal use. Carbon oxides. Phosphorus	
	11. Toxicological in	formation	
Information on likely routes of			
Inhalation	Prolonged inhalation may be harmful.		
Skin contact	Causes skin irritation.		
Eye contact	Causes serious eye irritation.		
Ingestion	Expected to be a low ingestion hazard		
Symptoms related to the physical, chemical and toxicological characteristics	Severe eye irritation. Symptoms may include stinging, tearing, redness, swelling, and blurred vision. Skin irritation. May cause redness and pain.		
Information on toxicological e	ffects		
Acute toxicity			
Product	Species	Test Results	
Lkiduari 142E			
Hydrex 1425			
Acute			
Acute	Rabbit	>= 93000 mg/kg Calculated	
Acute Dermal	Rabbit Rat	>= 93000 mg/kg Calculated 246 g/kg calculated	
Acute Dermal LC50		246 g/kg calculated	
Acute Dermal LC50 LD50			
Acute Dermal LC50 LD50 Oral LD50	Rat	246 g/kg calculated 27300 mg/kg Calculated	
Acute Dermal LC50 LD50 Oral LD50	Rat	246 g/kg calculated 27300 mg/kg Calculated	
Acute Dermal LC50 LD50 Oral LD50 * Estimates for product may b	Rat Rat be based on additional component data r	246 g/kg calculated 27300 mg/kg Calculated	
Acute Dermal LC50 LD50 Oral LD50 * Estimates for product may b Skin corrosion/irritation Serious eye damage/eye	Rat Rat be based on additional component data r Causes skin irritation. Causes serious eye irritation.	246 g/kg calculated 27300 mg/kg Calculated	
Acute Dermal LC50 LD50 Oral LD50 * Estimates for product may b Skin corrosion/irritation Serious eye damage/eye irritation Respiratory or skin sensitization Respiratory sensitization	Rat Rat be based on additional component data r Causes skin irritation. Causes serious eye irritation.	246 g/kg calculated 27300 mg/kg Calculated	
Acute Dermal LC50 LD50 Oral LD50 * Estimates for product may b Skin corrosion/irritation Serious eye damage/eye irritation Respiratory or skin sensitization Respiratory sensitization Skin sensitization	Rat Rat De based on additional component data of Causes skin irritation. Causes serious eye irritation. on Not a respiratory sensitizer. This product is not expected to cause	246 g/kg calculated 27300 mg/kg Calculated not shown.	
Acute Dermal LC50 LD50 Oral LD50 * Estimates for product may b Skin corrosion/irritation Serious eye damage/eye irritation Respiratory or skin sensitization Respiratory sensitization	Rat Rat De based on additional component data of Causes skin irritation. Causes serious eye irritation. on Not a respiratory sensitizer. This product is not expected to cause	246 g/kg calculated 27300 mg/kg Calculated not shown.	
Acute Dermal LC50 LD50 Oral LD50 * Estimates for product may b Skin corrosion/irritation Serious eye damage/eye irritation Respiratory or skin sensitization Respiratory sensitization Skin sensitization	Rat Rat De based on additional component data of Causes skin irritation. Causes serious eye irritation. On Not a respiratory sensitizer. This product is not expected to cause No data available to indicate product of mutagenic or genotoxic.	246 g/kg calculated 27300 mg/kg Calculated not shown.	
Acute Dermal LC50 LD50 Oral LD50 * Estimates for product may b Skin corrosion/irritation Serious eye damage/eye irritation Respiratory or skin sensitization Respiratory sensitization Skin sensitization Germ cell mutagenicity Carcinogenicity	Rat Rat De based on additional component data of Causes skin irritation. Causes serious eye irritation. On Not a respiratory sensitizer. This product is not expected to cause No data available to indicate product of mutagenic or genotoxic.	246 g/kg calculated 27300 mg/kg Calculated not shown. skin sensitization. or any components present at greater than 0.1% are carcinogen by IARC, ACGIH, NTP, or OSHA.	
Acute Dermal LC50 LD50 Oral LD50 * Estimates for product may b Skin corrosion/irritation Serious eye damage/eye irritation Respiratory or skin sensitization Skin sensitization Germ cell mutagenicity US. OSHA Specifically Reg	Rat Rat Rat De based on additional component data r Causes skin irritation. Causes serious eye irritation. Causes serious eye irritation. ON Not a respiratory sensitizer. This product is not expected to cause No data available to indicate product of mutagenic or genotoxic. This product is not considered to be a ulated Substances (29 CFR 1910.10	246 g/kg calculated 27300 mg/kg Calculated not shown. skin sensitization. or any components present at greater than 0.1% are carcinogen by IARC, ACGIH, NTP, or OSHA.	
Acute Dermal LC50 LD50 Oral LD50 * Estimates for product may b Skin corrosion/irritation Serious eye damage/eye irritation Respiratory or skin sensitization Respiratory or skin sensitization Skin sensitization Germ cell mutagenicity US. OSHA Specifically Reg Not listed.	Rat Rat Rat De based on additional component data r Causes skin irritation. Causes serious eye irritation. Causes serious eye irritation. ON Not a respiratory sensitizer. This product is not expected to cause No data available to indicate product of mutagenic or genotoxic. This product is not considered to be a ulated Substances (29 CFR 1910.10	246 g/kg calculated 27300 mg/kg Calculated not shown. skin sensitization. or any components present at greater than 0.1% are carcinogen by IARC, ACGIH, NTP, or OSHA. 01-1050)	
Acute Dermal LC50 LD50 Oral LD50 * Estimates for product may b Skin corrosion/irritation Serious eye damage/eye irritation Respiratory or skin sensitization Skin sensitization Skin sensitization Germ cell mutagenicity Carcinogenicity US. OSHA Specifically Reg Not listed. Reproductive toxicity Specific target organ toxicity	Rat Rat Rat De based on additional component data of Causes skin irritation. Causes serious eye irritation. ON Not a respiratory sensitizer. This product is not expected to cause No data available to indicate product of mutagenic or genotoxic. This product is not considered to be a ulated Substances (29 CFR 1910.10 This product is not expected to cause	246 g/kg calculated 27300 mg/kg Calculated not shown. skin sensitization. or any components present at greater than 0.1% are carcinogen by IARC, ACGIH, NTP, or OSHA. 01-1050)	
Acute Dermal LC50 LD50 Oral LD50 * Estimates for product may b Skin corrosion/irritation Serious eye damage/eye irritation Serious eye damage/eye irritation Skin sensitization Germ cell mutagenicity US. OSHA Specifically Reg Not listed. Reproductive toxicity Specific target organ toxicity Specific target organ toxicity	Rat Rat Rat De based on additional component data in Causes skin irritation. Causes serious eye irritation. Causes serious eye irritation. ON Not a respiratory sensitizer. This product is not expected to cause No data available to indicate product of mutagenic or genotoxic. This product is not considered to be a ulated Substances (29 CFR 1910.10 This product is not expected to cause Not classified.	246 g/kg calculated 27300 mg/kg Calculated not shown. skin sensitization. or any components present at greater than 0.1% are carcinogen by IARC, ACGIH, NTP, or OSHA. 01-1050)	
Acute Dermal LC50 LD50 Oral LD50 * Estimates for product may b Skin corrosion/irritation Serious eye damage/eye irritation Respiratory or skin sensitization Serious eye damage/eye irritation Respiratory or skin sensitization Skin sensitization Germ cell mutagenicity US. OSHA Specifically Reg Not listed. Reproductive toxicity Specific target organ toxicity - single exposure Specific target organ toxicity - repeated exposure	Rat Rat Rat Rat De based on additional component data in Causes skin irritation. Causes serious eye irritation. Causes serious eye irritation. ON Not a respiratory sensitizer. This product is not expected to cause No data available to indicate product of mutagenic or genotoxic. This product is not considered to be a Ulated Substances (29 CFR 1910.10 This product is not expected to cause Not classified. Not classified.	246 g/kg calculated 27300 mg/kg Calculated not shown. skin sensitization. or any components present at greater than 0.1% are carcinogen by IARC, ACGIH, NTP, or OSHA. 01-1050)	



	1	2. Ecological inform	nation
Ecotoxicity	The product is	not classified as environm	entally hazardous. However, this does not exclude the
Developet	possibility that		have a harmful or damaging effect on the environment.
Product		Species	Test Results
Hydrex 1425 Aquatic			
•	EC50	Daphnia	5705.8823 mg/l, 48 hours estimated
	LC50	-	>= 1700 mg/l, 24 Hours calculated
		Daphnia	-
Fish	LC50	Fish	8000 mg/l, 96 hours calculated
* Estimates for product may b	be based on add	itional component data not	shown.
Persistence and degradability		•	
Bioaccumulative potential	No data availa		F
Mobility in soil	No data available.		
Other adverse effects	No other adve	rse environmental effects (e.g. ozone depletion, photochemical ozone creation
			rming potential) are expected from this component.
	1	3. Disposal conside	rations
Disposal instructions			ontainers at licensed waste disposal site. Dispose of
			cal/regional/national/international regulations.
Local disposal regulations	•	ordance with all applicable	-
Hazardous waste code	The waste coc disposal comp		scussion between the user, the producer and the waste
Waste from residues /		•	ations. Empty containers or liners may retain some product
unused products		material and its container i	nust be disposed of in a safe manner (see: Disposal
	instructions).		
Contaminated packaging			approved waste handling site for recycling or disposal. Juct residue, follow label warnings even after container is
	emptied.	containers may retain proc	
	1	l4. Transport inforn	nation
DOT			
UN number	UN3266		
UN proper shipping name		d, basic, inorganic, n.o.s. (l	Potassium hydroxide)
Transport hazard class(es)			
Class Subsidiary risk	8 -		
Label(s)	8		
Packing group	III		
Special precautions for	Read safety in	structions, SDS and emerge	ency procedures before handling.
user Special provisions	IB3, T7, TP1,	TP28	
Packaging exceptions	154		
Packaging non bulk	203		
Packaging bulk	241		
IATA UN number	UN3266		
UN proper shipping name		d, basic, inorganic, n.o.s. (l	Potassium hydroxide)
Transport hazard class(es)			
Class	8		
Subsidiary risk	-		
Packing group	III		
Environmental hazards ERG Code	No. 8L		
Special precautions for		structions, SDS and emera	ency procedures before handling.
user		,	,
Other information	A 11 - 1		
Passenger and cargo aircraft	Allowed.		
Cargo aircraft only	Allowed.		
J			



IMDG	
UN number	UN3266
UN proper shipping name	CORROSIVE LIQUID, BASIC, INORGANIC, N.O.S. (Potassium hydroxide)
Transport hazard class(es)	
Class Subsidiary risk	8
Subsidiary risk Packing group	III
Environmental hazards	111
Marine pollutant	No.
EmS	F-A, S-B
Special precautions for user	Read safety instructions, SDS and emergency procedures before handling.
Transport in bulk according to Annex II of MARPOL 73/78 and the IBC Code	Not established.
DOT	
CORROSIVE 8 IATA; IMDG	
8	
	15. Regulatory information
US federal regulations	This product is a "Hazardous Chemical" as defined by the OSHA Hazard Communication Standard, 29 CFR 1910.1200. One or more components are not listed on TSCA.
TSCA Section 12(b) Export	Notification (40 CFR 707, Subpt. D)
Not regulated. CERCLA Hazardous Substan	nce List (40 CFR 302.4)
Potassium hydroxide (CAS	
	lated Substances (29 CFR 1910.1001-1050)
Not listed.	

Superfund Amendments and Reauthorization Act of 1986 (SARA)

Immediate Hazard - Yes Delayed Hazard - No Fire Hazard - No Pressure Hazard - No Reactivity Hazard - No

SARA 302 Extremely hazardous substance

Not listed.

Hazard categories

SARA 311/312 Yes Hazardous chemical

SARA 313 (TRI reporting)

Not regulated.



Other federal regulations

Clean Air Act (CAA) Section 112 Hazardous Air Pollutants (HAPs) List

Not regulated.

Clean Air Act (CAA) Section 112(r) Accidental Release Prevention (40 CFR 68.130)

Not regulated.

Safe Drinking Water Act Not regulated.

(SDWA)

US state regulations

US. California Controlled Substances. CA Department of Justice (California Health and Safety Code Section 11100) Not listed.

US. Massachusetts RTK - Substance List Potassium hydroxide (CAS 1310-58-3)

US. New Jersey Worker and Community Right-to-Know Act Potassium hydroxide (CAS 1310-58-3)

US. Pennsylvania Worker and Community Right-to-Know Law

Potassium hydroxide (CAS 1310-58-3)

US. Rhode Island RTK

Potassium hydroxide (CAS 1310-58-3)

US. California Proposition 65

California Safe Drinking Water and Toxic Enforcement Act of 1986 (Proposition 65): This material is not known to contain any chemicals currently listed as carcinogens or reproductive toxins.

International Inventories

Country(s) or region	Inventory name	On inventory (yes/no)*
Australia	Australian Inventory of Chemical Substances (AICS)	Yes
Canada	Domestic Substances List (DSL)	Yes
Canada	Non-Domestic Substances List (NDSL)	No
China	Inventory of Existing Chemical Substances in China (IECSC)	Yes
Europe	European Inventory of Existing Commercial Chemical Substances (EINECS)	No
Europe	European List of Notified Chemical Substances (ELINCS)	No
Japan	Inventory of Existing and New Chemical Substances (ENCS)	No
Korea	Existing Chemicals List (ECL)	No
New Zealand	New Zealand Inventory	No
Philippines	Philippine Inventory of Chemicals and Chemical Substances (PICCS)	No
United States & Puerto Rico	Toxic Substances Control Act (TSCA) Inventory	No

*A "Yes" indicates that all components of this product comply with the inventory requirements administered by the governing country(s) A "No" indicates that one or more components of the product are not listed or exempt from listing on the inventory administered by the governing country(s).

	16. Other information, including date of preparation or last revision
Issue date	06-02-2015
Version #	01
NFPA ratings	Health: 2 Flammability: 0 Instability: 0
NFPA ratings	200



Disclaimer

Test MFG Default cannot anticipate all conditions under which this information and its product, or the products of other manufacturers in combination with its product, may be used. It is the user's responsibility to ensure safe conditions for handling, storage and disposal of the product, and to assume liability for loss, injury, damage or expense due to improper use. The information in the sheet was written based on the best knowledge and experience currently available. Veolia Water Technologies is not able to anticipate all conditions under which this information and its product, or the products of other manufacturers in combination with its product, may be used. It is the user's responsibility to ensure safe conditions for handling, storage and disposal of the product, and to assume liability for loss, injury, damage or expense due to improper use and or non respect of Veolia Water Technologies' requirement.

Revision InformationProduct and Company Identification: Alternate Trade Names
Hazard(s) identification: Hazard statement
Hazard(s) identification: Storage
Hazard(s) identification: GHS Signal Words
Hazard(s) identification: GHS Symbols







	1. Identification			
Product identifier	Hydrex 1565			
Other means of identification	None.			
Recommended use	Boiler Water Treatment			
Recommended restrictions	PROFESSIONAL USE ONLY			
Manufacturer/Importer/Suppl Manufacturer	ier/Distributor information			
Supplier Address	Veolia Water Technologies, Inc 913 Industrial Park Drive Vandalia, Ohio 45377			
Contact Person Felephone Fax	Hydrex Product Manager +1-937-890-4075 +1-937-890-5495			
e-mail Global Emergency Contact	hydrex.msds@veolia.com +1-760-476-3962 (Code: 333239)			
	2. Hazard(s) identificati	on		
Physical hazards	Corrosive to metals	Category 1		
Health hazards	Acute toxicity, oral	Category 4		
	Skin corrosion/irritation	Category 1		
	Serious eye damage/eye irritation	Category 1		
Environmental hazards	Hazardous to the aquatic environment, acute hazard	Category 3		
	Hazardous to the aquatic environment, long-term hazard	Category 3		
OSHA defined hazards	Not classified.			
Label elements				
Signal word	Danger			
Hazard statement	May be corrosive to metals. Harmful if swallow Causes serious eye damage. Harmful to aquat effects.	ved. Causes severe skin burns and eye damage. ic life. Harmful to aquatic life with long lasting		
Precautionary statement				
Prevention		in original container. Do not breathe mist or vapor. oduct. Avoid release to the environment. Wear ection/face protection.		
Response	If swallowed: Rinse mouth. Do NOT induce vomiting. If on skin (or hair): Take off immediately all contaminated clothing. Rinse skin with water/shower. If inhaled: Remove person to fresh air and keep comfortable for breathing. If in eyes: Rinse cautiously with water for several minutes. Remove contact lenses, if present and easy to do. Continue rinsing. Immediately call a POISON CENTER or doctor/physician. Wash contaminated clothing before reuse. Absorb spillage to prevent material damage.			
Storage	Store in cool place. Store locked up. Protect fro	om sunlight.		
Disposal	Dispose of contents/container to an appropriat applicable laws and regulations, and product of	te treatment and disposal facility in accordance with haracteristics at time of disposal.		
Hazard(s) not otherwise classified (HNOC)	None known.			
Supplemental information	None.			



3. Composition/information on ingredients

Mixtures			
Chemical name	Common name and synonyms	CAS number	%
Sodium Hydroxide		1310-73-2	40 - 60
Other components below reportable le	evels		40 - 60

*Designates that a specific chemical identity and/or percentage of composition has been withheld as a trade secret.

	4. First-aid measures	
Inhalation	Move to fresh air. Call a physician if symptoms develop or persist.	
Skin contact	Take off immediately all contaminated clothing. Rinse skin with water/shower. Call a physician or poison control center immediately. Chemical burns must be treated by a physician. Wash contaminated clothing before reuse.	
Eye contact	Immediately flush eyes with plenty of water for at least 15 minutes. Remove contact lenses, if present and easy to do. Continue rinsing. Call a physician or poison control center immediately.	
Ingestion	Call a physician or poison control center immediately. Rinse mouth. Do not induce vomiting. If vomiting occurs, keep head low so that stomach content doesn't get into the lungs.	
Most important symptoms/effects, acute and delayed	Burning pain and severe corrosive skin damage. Causes serious eye damage. Symptoms may include stinging, tearing, redness, swelling, and blurred vision. Permanent eye damage including blindness could result.	
Indication of immediate medical attention and special treatment needed	Provide general supportive measures and treat symptomatically. Chemical burns: Flush with water immediately. While flushing, remove clothes which do not adhere to affected area. Call an ambulance. Continue flushing during transport to hospital. Keep victim warm. Keep victim under observation. Symptoms may be delayed.	
General information	Ensure that medical personnel are aware of the material(s) involved, and take precautions to protect themselves. Show this safety data sheet to the doctor in attendance.	
	5. Fire-fighting measures	
Suitable extinguishing media	Water fog. Foam. Dry chemical powder. Carbon dioxide (CO2).	
Unsuitable extinguishing media	Not available.	
Specific hazards arising from the chemical	During fire, gases hazardous to health may be formed.	
Special protective equipment and precautions for firefighters	Self-contained breathing apparatus and full protective clothing must be worn in case of fire.	
Fire fighting equipment/instructions	Move containers from fire area if you can do so without risk.	
Specific methods	Use standard firefighting procedures and consider the hazards of other involved materials.	
	6. Accidental release measures	
Personal precautions, protective equipment and emergency procedures	Keep unnecessary personnel away. Keep people away from and upwind of spill/leak. Wear appropriate protective equipment and clothing during clean-up. Do not breathe mist or vapor. Do not touch damaged containers or spilled material unless wearing appropriate protective clothing. Ensure adequate ventilation. Local authorities should be advised if significant spillages cannot be contained. For personal protection, see section 8 of the SDS.	
Methods and materials for containment and cleaning up	Large Spills: Stop the flow of material, if this is without risk. Dike the spilled material, where this is possible. Absorb spillage to prevent material damage. Use a non-combustible material like vermiculite, sand or earth to soak up the product and place into a container for later disposal. Prevent entry into waterways, sewer, basements or confined areas. Following product recovery, flush area with water.	
	Small Spills: Wipe up with absorbent material (e.g. cloth, fleece). Clean surface thoroughly to remove residual contamination.	
	Never return spills to original containers for re-use. For waste disposal, see section 13 of the SDS.	
Environmental precautions	Avoid release to the environment. Prevent further leakage or spillage if safe to do so. Avoid discharge into drains, water courses or onto the ground. Inform appropriate managerial or supervisory personnel of all environmental releases.	



	7. Handling and s	torage	
Precautions for safe handling	Avoid forming spray/aerosol mists. Do not breathe mist or vapor. Do not get in eyes, on skin, or on clothing. Avoid prolonged exposure. Do not taste or swallow. When using, do not eat, drink or smoke. Provide adequate ventilation. Wear appropriate personal protective equipment. Wash hands thoroughly after handling. Avoid release to the environment. Observe good industrial hygiene practices.		
Conditions for safe storage, including any incompatibilities	Store in a cool, dry place out of direct sunlight. Store in corrosive resistant container with a resistant inner liner. Keep only in the original container. Store away from incompatible materials (see Section 10 of the SDS).		
	8. Exposure controls/pers	onal protection	
Occupational exposure limits US. OSHA Table Z-1 Limit Components	s for Air Contaminants (29 CFR 1910 Type	.1000) Value	
Sodium Hydroxide (CAS 1310-73-2)	PEL	2 mg/m3	
US. ACGIH Threshold Lim Components	it Values Type	Value	
Sodium Hydroxide (CAS 1310-73-2)	Ceiling	2 mg/m3	
US. NIOSH: Pocket Guide Components	to Chemical Hazards Type	Value	
Sodium Hydroxide (CAS 1310-73-2)	Ceiling	2 mg/m3	
Biological limit values	No biological exposure limits noted for	the ingredient(s).	
Appropriate engineering controls	Good general ventilation (typically 10 air changes per hour) should be used. Ventilation rates should be matched to conditions. If applicable, use process enclosures, local exhaust ventilation, or other engineering controls to maintain airborne levels below recommended exposure limits. If exposure limits have not been established, maintain airborne levels to an acceptable level. Eye wash facilities and emergency shower must be available when handling this product.		
Individual protection measure	es, such as personal protective equip	oment	
Eye/face protection	Wear safety glasses with side shields (or goggles) and a face shield. Chemical goggles and face shield are recommended.		
Skin protection Hand protection	Chemical resistant gloves.		
Other	Wear appropriate chemical resistant cl	othing. Chemical resistant gloves.	
Respiratory protection	In case of insufficient ventilation, wear suitable respiratory equipment. Avoid forming spray/aerosol mists.		
Thermal hazards	Wear appropriate thermal protective cl	lothing, when necessary.	
General hygiene considerations		rs observe good personal hygiene measures, such as washin eating, drinking, and/or smoking. Routinely wash work emove contaminants.	
	9. Physical and chemic	al properties	
Appearance	Clear.		

Appearance	Clear.
Physical state	Liquid.
Form	Liquid.
Color	Colorless.
Odor	Odorless.
рН	13.5 - 13.8
Melting point/freezing point	< 39.92 °F (< 4.4 °C)
Initial boiling point and boiling range	293 °F (145 °C)
Flash point	Not available.



Evanoration rate	Not available		
Evaporation rate Flammability (solid, gas)	Not available. Not available.		
Upper/lower flammability or e			
Flammability limit - lower	-		
(%) Flammability limit - upper (%)	Not available.		
Explosive limit - lower (%)	Not available.		
Explosive limit - upper (%)	Not available.		
Vapor pressure	6.33 mm Hg (40 °C)		
Vapor density	Not available.		
Solubility(ies)			
Solubility (water)	Not available.		
Partition coefficient (n-octanol/water)	Not available.		
Auto-ignition temperature	Not available.		
Decomposition temperature	Not available.		
Viscosity	Not available.		
Other information			
Density	1.53 g/cm3		
Percent volatile	0.5 %		
Specific gravity	1.52 - 1.54		
pH of 1% Solution	13		
10. Stability and reactivity			
Reactivity Reacts violently with strong acids. This product may react with oxidizing agents. May be corrosive			
Redetivity	to metals.	This produce may react with oxidizing agents. They be consider	
Chemical stability	Material is stable under normal conditions.		
Possibility of hazardous reactions	Hazardous polymerization does not occur.		
Conditions to avoid	Do not mix with other chemicals.	Contact with incompatible materials.	
Incompatible materials	Strong acids. Acids. Strong oxidizi	ng agents. Oxidizing agents. Metals.	
Hazardous decomposition products	No dangerous reaction known under conditions of normal use. No hazardous decomposition products are known.		
	11. Toxicological	information	
Information on likely routes of			
Inhalation	•	ory system. Prolonged inhalation may be harmful	
Skin contact	Causes severe skin burns.		
Eye contact	Causes serious eye damage.		
Ingestion	Causes digestive tract burns. Harn	nful if swallowed.	
Symptoms related to the physical, chemical and toxicological characteristics	Burning pain and severe corrosive skin damage. Causes serious eye damage. Symptoms may include stinging, tearing, redness, swelling, and blurred vision. Permanent eye damage including blindness could result.		
Information on toxicological e	ffects		
Acute toxicity	Harmful if swallowed.		
Product	Species	Test Results	
Hydrex 1565			
Acute			
Oral			
LD50	Rat	> 700 mg/kg	
* Estimates for product may b	e based on additional component d	ata not shown.	

* Estimates for product may be based on additional component data not shown.

Skin corrosion/irritation Causes severe skin burns and eye damage.



Serious eye damage/eye irritation	Causes serious eye damage.	
Respiratory or skin sensitization	on de la constante de la const	
Respiratory sensitization	Not a respiratory sensitizer.	
Skin sensitization	This product is not expected to cause skin sensitization.	
Germ cell mutagenicity	No data available to indicate product or any components present at greater than 0.1% are	
5,	mutagenic or genotoxic.	
Carcinogenicity	This product is not considered to be a carcinogen by IARC, ACGIH, NTP, or OSHA.	
	lated Substances (29 CFR 1910.1001-1050)	
Not listed.		
Reproductive toxicity	This product is not expected to cause reproductive or developmental effects.	
•		
Specific target organ toxicity - single exposure	Not classified.	
Specific target organ toxicity - repeated exposure	Not classified.	
Aspiration hazard	Not an aspiration hazard.	
Chronic effects	Prolonged inhalation may be harmful.	
	12. Ecological information	
Ecotoxicity	Harmful to aquatic life with long lasting effects.	
Persistence and degradability	No data is available on the degradability of this product.	
Bioaccumulative potential	No data available.	
Mobility in soil	No data available.	
Other adverse effects	No other adverse environmental effects (e.g. ozone depletion, photochemical ozone creation	
Other adverse effects	potential, endocrine disruption, global warming potential) are expected from this component.	
	13. Disposal considerations	
Disposal instructions	Collect and reclaim or dispose in sealed containers at licensed waste disposal site. Do not allow this material to drain into sewers/water supplies. Do not contaminate ponds, waterways or ditches with chemical or used container. Dispose of contents/container in accordance with local/regional/national/international regulations.	
Local disposal regulations	Dispose in accordance with all applicable regulations.	
Hazardous waste code	D002: Waste Corrosive material [pH ≤ 2 or ≥ 12.5 , or corrosive to steel]	
	The waste code should be assigned in discussion between the user, the producer and the waste disposal company.	
Waste from residues / unused products	Dispose of in accordance with local regulations. Empty containers or liners may retain some product residues. This material and its container must be disposed of in a safe manner (see: Disposal instructions).	
Contaminated packaging	Empty containers should be taken to an approved waste handling site for recycling or disposal. Since emptied containers may retain product residue, follow label warnings even after container is emptied.	
	14. Transport information	
DOT		
UN number	UN1824	
UN proper shipping name	Sodium hydroxide solution	
Transport hazard class(es) Class		
Class Subsidiary risk	8	
Label(s)	8	
Packing group	II	
Special precautions for user	Read safety instructions, SDS and emergency procedures before handling.	
Special provisions	B2, IB2, N34, T7, TP2	
Packaging exceptions	154	
Packaging non bulk	202	
Packaging bulk	242	
ΙΑΤΑ		
UN number	UN1824	
UN proper chipping pame	Lodum hydrovido colution	

Material name: Hydrex 1565 1606 Version #: 01 Issue date: 05-19-2015 SDS US

UN proper shipping name Sodium hydroxide solution



Transport hazard class(es)	
Class	8
Subsidiary risk	-
Packing group	II
Environmental hazards	No.
ERG Code	8L
Special precautions for	Read safety instructions, SDS and emergency procedures before handling.
user	
Other information	
Passenger and cargo aircraft	Allowed.
Cargo aircraft only	Allowed.
IMDG	
UN number	UN1824
UN proper shipping name	SODIUM HYDROXIDE SOLUTION
Transport hazard class(es)	
Class	8
Subsidiary risk	-
Packing group	II
Environmental hazards	
Marine pollutant	No.
EmS	F-A, S-B
Special precautions for user	Read safety instructions, SDS and emergency procedures before handling.
Transport in bulk according to Annex II of MARPOL 73/78 and the IBC Code	Not established.

DOT



15. Regulatory information

US federal regulations

This product is a "Hazardous Chemical" as defined by the OSHA Hazard Communication Standard, 29 CFR 1910.1200. All components are on the U.S. EPA TSCA Inventory List.

 TSCA Section 12(b) Export Notification (40 CFR 707, Subpt. D)

 Not regulated.

 CERCLA Hazardous Substance List (40 CFR 302.4)

 Sodium Hydroxide (CAS 1310-73-2)

 Listed.

 US. OSHA Specifically Regulated Substances (29 CFR 1910.1001-1050)

 Not listed.



Hazard categories	Immediate Hazard - Yes Delayed Hazard - No Fire Hazard - No Pressure Hazard - No Reactivity Hazard - No	
SARA 302 Extremely haz	ardous substance	
Not listed.		
SARA 311/312 Hazardous chemical	Yes	
SARA 313 (TRI reporting Not regulated.		
Other federal regulations		
Clean Air Act (CAA) Secti	on 112 Hazardous Air Pollutants (HAPs) List	
Not regulated. Clean Air Act (CAA) Secti	on 112(r) Accidental Release Prevention (40 CFR 68.130)	
Not regulated.		
Clean Water Act (CWA) Section 112(r) (40 CFR 68.130)	Hazardous substance	
Safe Drinking Water Act (SDWA)	Not regulated.	
US state regulations		
Not listed. US. Massachusetts RTK - Sodium Hydroxide (CAS US. New Jersey Worker a Sodium Hydroxide (CAS	and Community Right-to-Know Act	Safety Code Section 11100)
Sodium Hydroxide (CAS		
US. Rhode Island RTK		
Sodium Hydroxide (CAS	-	
	n 65 Water and Toxic Enforcement Act of 1986 (Proposition 65): This mate ed as carcinogens or reproductive toxins.	erial is not known to contain any
International Inventories		
Country(s) or region	Inventory name	On inventory (yes/no)*
Australia	Australian Inventory of Chemical Substances (AICS)	Yes
Canada	Domestic Substances List (DSL)	Yes
Canada	Non-Domestic Substances List (NDSL)	No
China	Inventory of Existing Chemical Substances in China (IECSC)	Yes
Europe	European Inventory of Existing Commercial Chemical Substances (EINECS)	Yes
Europe	European List of Notified Chemical Substances (ELINCS)	No
Japan	Inventory of Existing and New Chemical Substances (ENCS)	Yes
Korea	Existing Chemicals List (ECL)	Yes
New Zealand	New Zealand Inventory	Yes
Philippines	Philippine Inventory of Chemicals and Chemical Substances	Yes

(PICCS) United States & Puerto Rico Toxic Substances Control Act (TSCA) Inventory

United States & Puerto Rico Toxic Substances Control Act (TSCA) Inventory Yes *A "Yes" indicates that all components of this product comply with the inventory requirements administered by the governing country(s) A "No" indicates that one or more components of the product are not listed or exempt from listing on the inventory administered by the governing

A "No" indicates that one or more components of the product are not listed or exempt from listing on the inventory administered by the governing country(s).

	16. Other information, including date of preparation or last revision
Issue date	05-19-2015
Version #	01



NFPA ratings

NFPA ratings

Health: 3 Flammability: 0 Instability: 0



DisclaimerVeolia Water Technologies is not able to anticipate all conditions under which this information and
its product, or the products of other manufacturers in combination with its product, may be used.
It is the user's responsibility to ensure safe conditions for handling, storage and disposal of the
product, and to assume liability for loss, injury, damage or expense due to improper use and or non
respect of Veolia Water Technologies' requirement.Revision InformationProduct and Company Identification: Alternate Trade Names
Toxicological Information: Toxicological Data
Toxicological information: Ingestion







	1. Identification		
Product identifier	Hydrex 1605		
Other means of identification	None.		
Recommended use	Boiler Water Treatment		
Recommended restrictions	PROFESSIONAL USE ONLY		
Manufacturer/Importer/Supplier/Distributor information			
Manufacturer			
Supplier Address	Veolia Water Technologies, Inc 913 Industrial Park Drive Vandalia, Ohio 45377		
Contact Person	Hydrex Product Manager		
Telephone Fax	+1-937-890-4075 +1-937-890-5495		
e-mail	hydrex.msds@veolia.com		
Global Emergency	+1-760-476-3962 (Code: 333239)		
Contact			
	2. Hazard(s) identificati	on	
Physical hazards	Flammable liquids	Category 4	
	Corrosive to metals	Category 1	
Health hazards	Acute toxicity, oral	Category 4	
	Acute toxicity, dermal	Category 4	
	Acute toxicity, inhalation	Category 4	
	Skin corrosion/irritation	Category 1	
	Serious eye damage/eye irritation	Category 1	
	Reproductive toxicity (fertility)	Category 2	
	Specific target organ toxicity, single exposure	Category 3 respiratory tract irritation	
	Specific target organ toxicity, repeated exposure	Category 1	
Environmental hazards	Hazardous to the aquatic environment, acute hazard	Category 2	
	Hazardous to the aquatic environment, long-term hazard	Category 2	
OSHA defined hazards	Not classified.		
Label elements			
Signal word	Danger		
Hazard statement	Combustible liquid. May be corrosive to metals. Harmful if swallowed. Harmful in contact with skin. Causes severe skin burns and eye damage. Causes serious eye damage. Harmful if inhaled. May cause respiratory irritation. Suspected of damaging fertility. Causes damage to organs through prolonged or repeated exposure. Toxic to aquatic life. Toxic to aquatic life with long lasting effects.		
Precautionary statement			
Prevention	Obtain special instructions before use. Do not handle until all safety precautions have been read and understood. Keep away from heat/sparks/open flames/hot surfaces No smoking. Avoid forming spray/aerosol mists. Keep only in original container. Do not breathe mist or vapor. Do not eat, drink or smoke when using this product. Use only outdoors or in a well-ventilated area. Avoid release to the environment. Wear protective gloves/protective clothing/eye protection/face protection.		



Response	If swallowed: Rinse mouth. Do NOT induce vomiting. If on skin (or hair): Take off immediately all contaminated clothing. Rinse skin with water/shower. If inhaled: Remove person to fresh air and keep comfortable for breathing. If in eyes: Rinse cautiously with water for several minutes. Remove contact lenses, if present and easy to do. Continue rinsing. Take off contaminated clothing and wash before reuse. Absorb spillage to prevent material damage.
Storage	Store in cool place. Store in a well-ventilated place. Keep container tightly closed. Store in a well-ventilated place. Keep cool. Store locked up. Protect from sunlight.
Disposal	Dispose of contents/container to an appropriate treatment and disposal facility in accordance with applicable laws and regulations, and product characteristics at time of disposal.
Hazard(s) not otherwise classified (HNOC)	None known.
Supplemental information	None.

3. Composition/information on ingredients

Mixtures

Chemical name	Common name and synonyms	CAS number	%
Morpholine		110-91-8	20 - 40
Cyclohexylamine		108-91-8	10 - 20
Diethylaminoethanol (DEAE or DEEA)		100-37-8	10 - 20
Other components below reportable le	evels		40 - 60

Other components below reportable levels

*Designates that a specific chemical identity and/or percentage of composition has been withheld as a trade secret.

4. First-aid measures		
Inhalation	Remove victim to fresh air and keep at rest in a position comfortable for breathing. Oxygen or artificial respiration if needed. Call a POISON CENTER or doctor/physician if you feel unwell.	
Skin contact	Take off immediately all contaminated clothing. Rinse skin with water/shower. Call a physician or poison control center immediately. Chemical burns must be treated by a physician. Wash contaminated clothing before reuse.	
Eye contact	Immediately flush eyes with plenty of water for at least 15 minutes. Remove contact lenses, if present and easy to do. Continue rinsing. Call a physician or poison control center immediately.	
Ingestion	Call a physician or poison control center immediately. Rinse mouth. Do not induce vomiting. If vomiting occurs, keep head low so that stomach content doesn't get into the lungs.	
Most important symptoms/effects, acute and delayed	Burning pain and severe corrosive skin damage. Nausea. Causes serious eye damage. Symptoms may include stinging, tearing, redness, swelling, and blurred vision. Permanent eye damage including blindness could result. May cause respiratory irritation. Prolonged exposure may cause chronic effects.	
Indication of immediate medical attention and special treatment needed	Provide general supportive measures and treat symptomatically. Chemical burns: Flush with water immediately. While flushing, remove clothes which do not adhere to affected area. Call an ambulance. Continue flushing during transport to hospital. Keep victim warm. Keep victim under observation. Symptoms may be delayed.	
General information	IF exposed or concerned: Get medical advice/attention. If you feel unwell, seek medical advice (show the label where possible). Ensure that medical personnel are aware of the material(s) involved, and take precautions to protect themselves. Show this safety data sheet to the doctor in attendance.	
	5. Fire-fighting measures	
Suitable extinguishing media	Alcohol resistant foam. Water fog. Dry chemical powder. Carbon dioxide (CO2).	
Unsuitable extinguishing media	Not available.	
Specific hazards arising from the chemical	The product is combustible, and heating may generate vapors which may form explosive vapor/ail mixtures.	
Special protective equipment and precautions for firefighters	Not available.	
Fire fighting equipment/instructions	In case of fire and/or explosion do not breathe fumes.	
General fire hazards	Combustible liquid.	



	6. Accidental release measures
Personal precautions, protective equipment and emergency procedures	Keep unnecessary personnel away. Keep people away from and upwind of spill/leak. Eliminate all ignition sources (no smoking, flares, sparks, or flames in immediate area). Wear appropriate protective equipment and clothing during clean-up. Do not breathe mist or vapor. Do not touch damaged containers or spilled material unless wearing appropriate protective clothing. Ensure adequate ventilation. Local authorities should be advised if significant spillages cannot be contained. For personal protection, see section 8 of the SDS.
Methods and materials for containment and cleaning up	Eliminate all ignition sources (no smoking, flares, sparks, or flames in immediate area). Keep combustibles (wood, paper, oil, etc.) away from spilled material.
	Large Spills: Stop the flow of material, if this is without risk. Use water spray to reduce vapors or divert vapor cloud drift. Dike the spilled material, where this is possible. Absorb spillage to preven material damage. Use a non-combustible material like vermiculite, sand or earth to soak up the product and place into a container for later disposal. Prevent entry into waterways, sewer, basements or confined areas. Following product recovery, flush area with water.
	Small Spills: Absorb with earth, sand or other non-combustible material and transfer to containers for later disposal. Wipe up with absorbent material (e.g. cloth, fleece). Clean surface thoroughly to remove residual contamination.
	Never return spills to original containers for re-use.
Environmental precautions	Avoid release to the environment. Inform appropriate managerial or supervisory personnel of all environmental releases.
	7. Handling and storage
Precautions for safe handling	Obtain special instructions before use. Do not handle until all safety precautions have been read and understood. Avoid forming spray/aerosol mists. Keep away from open flames, hot surfaces a sources of ignition. Do not breathe mist or vapor. Do not get in eyes, on skin, or on clothing. Do not taste or swallow. When using, do not eat, drink or smoke. Pregnant or breastfeeding women must not handle this product. Should be handled in closed systems, if possible. Use only outdoors or in a well-ventilated area. Wear appropriate personal protective equipment. Wash hands thoroughly after handling. Avoid release to the environment. Wash contaminated clothing before reuse. Observe good industrial hygiene practices.
Conditions for safe storage, including any incompatibilities	Keep away from heat, sparks and open flame. Store in a cool, dry place out of direct sunlight. Store in corrosive resistant container with a resistant inner liner. Keep only in the original container. Store in a well-ventilated place. Keep in an area equipped with sprinklers. Store away from incompatible materials (see Section 10 of the SDS).
	8. Exposure controls/personal protection
Occupational exposure limits	
• •	for Air Contaminants (29 CFR 1910.1000)

Components	Туре	Value	
Diethylaminoethanol (DEAE or DEEA) (CAS 100-37-8)	PEL	50 mg/m3	
		10 ppm	
Morpholine (CAS 110-91-8)	PEL	70 mg/m3	
		20 ppm	
US. ACGIH Threshold Limit Value	25		
Components	Туре	Value	
Cyclohexylamine (CAS 108-91-8)	TWA	10 ppm	
Diethylaminoethanol (DEAE or DEEA) (CAS 100-37-8)	TWA	2 ppm	
Morpholine (CAS 110-91-8)	TWA	20 ppm	
US. NIOSH: Pocket Guide to Che	mical Hazards		
Components	Туре	Value	
Cyclohexylamine (CAS 108-91-8)	TWA	40 mg/m3	
		10 ppm	
Diethylaminoethanol (DEAE or DEEA) (CAS 100-37-8)	TWA	50 mg/m3	
		10 ppm	
Morpholine (CAS 110-91-8)	STEL	105 mg/m3	
- • • •		30 ppm	



Components	Туре	Value
	TWA	70 mg/m3 20 ppm
iological limit values	No biological exposure limits	noted for the ingredient(s).
xposure guidelines		
US - Tennessee OELs: Sk	in designation	
Diethylaminoethanol (D Morpholine (CAS 110-9:	EAE or DEEA) (CAS 100-37-8)	Can be absorbed through the skin. Can be absorbed through the skin.
	it Values: Skin designation	
	EAE or DEEA) (CAS 100-37-8)	Can be absorbed through the skin.
Morpholine (CAS 110-9)		Can be absorbed through the skin.
	gulations, Title 8, Section 51	-
2-(diethylamino)ethano	I (CAS 100-37-8)	Can be absorbed through the skin.
CYCLOHEXYLAMINE (CA		Can be absorbed through the skin.
MORPHOLINE; TETRAH 110-91-8)	YDRO-4H-1, 4-OXAZINE (CAS	Can be absorbed through the skin.
	s Substances List (Minn. Rule	es 5206.0400).
Diethylaminoethanol (D	EAE or DEEA) (CAS 100-37-8)	Skin designation applies.
Morpholine (CAS 110-9		Skin designation applies.
US. NIOSH: Pocket Guide	e to Chemical Hazards	
Diethylaminoethanol (D Morpholine (CAS 110-9:	EAE or DEEA) (CAS 100-37-8) 1-8)	Can be absorbed through the skin. Can be absorbed through the skin.
US. OSHA Table Z-1 Limi	ts for Air Contaminants (29 C	CFR 1910.1000)
Diethylaminoethanol (D Morpholine (CAS 110-9:	EAE or DEEA) (CAS 100-37-8) 1-8)	Can be absorbed through the skin. Can be absorbed through the skin.
ppropriate engineering ontrols	Eye wash facilities and emerge	gency shower must be available when handling this product.
ndividual protection measu	res, such as personal protect	ive equipment
Eye/face protection		e shields (or goggles) and a face shield. Chemical goggles and face
Skin protection		
Hand protection	Chemical resistant gloves.	
Other	Wear suitable protective clot	hing. Chemical resistant gloves.
Respiratory protection	If engineering controls do not maintain airborne concentrations below recommended expos limits (where applicable) or to an acceptable level (in countries where exposure limits have been established), an approved respirator must be worn. Avoid forming spray/aerosol mists	
Thermal hazards	Wear appropriate thermal pr	otective clothing, when necessary.
eneral hygiene onsiderations	washing after handling the m	k or smoke. Always observe good personal hygiene measures, such naterial and before eating, drinking, and/or smoking. Routinely was equipment to remove contaminants.
	9. Physical and	chemical properties
ppearance	Clear.	

Appearance	Clear.
Physical state	Liquid.
Form	Liquid.
Color	Colorless
Odor	Strong. Amine-like.
рН	11.8
Melting point/freezing point	< 32 °F (< 0 °C)
Initial boiling point and boiling range	> 253.4 °F (> 123 °C)
Flash point	145.0 °F (62.8 °C)
Evaporation rate	Not available.
Flammability (solid, gas)	Not available.
Upper/lower flammability or ex	xplosive limits
Flammability limit - lower	Not available.

(%)



Flammability limit - upper (%)	Not available.	
Explosive limit - lower (%)	Not available.	
Explosive limit - upper (%)	Not available.	
Vapor pressure	Not available.	
Vapor density	Not available.	
Solubility(ies)		
Solubility (water)	Not available.	
Partition coefficient (n-octanol/water)	Not available.	
Auto-ignition temperature	Not available.	
Decomposition temperature	Not available.	
Viscosity	Not available.	
Other information		
Density	0.98 - 1.00 g/cm3	
Flammability class	Combustible IIIA	
Percent volatile	45 % estimated	
Specific gravity	0.96 - 1	
VOC (Weight %)	45 %	
	10. Stability and reactivity	
Reactivity	Reacts violently with strong acids. This product may to metals.	react with oxidizing agents. May be corrosive
Chemical stability	Risk of ignition. Material is stable under normal cond	ditions.
Possibility of hazardous reactions	No dangerous reaction known under conditions of n occur.	ormal use. Hazardous polymerization does not
Conditions to avoid	Avoid heat, sparks, open flames and other ignition s Contact with incompatible materials.	ources. Do not mix with other chemicals.
Incompatible materials	Strong acids. Acids. Strong oxidizing agents. Oxidizing	ng agents. Metals. Aluminum.
Hazardous decomposition products	Carbon oxides. Nitrogen oxides (NOx).	
	11. Toxicological information	
Information on likely routes of	-	
Inhalation	Harmful if inhaled. May cause damage to organs thr inhalation.	rough prolonged or repeated exposure by
Skin contact	Causes severe skin burns. Harmful in contact with s	kin.
Eye contact	Causes serious eye damage.	
Ingestion	Causes digestive tract burns. Harmful if swallowed.	
Symptoms related to the physical, chemical and toxicological characteristics	Burning pain and severe corrosive skin damage. Nat may include stinging, tearing, redness, swelling, and including blindness could result. May cause respirate	blurred vision. Permanent eye damage
Information on toxicological e	ffects	
-		
Acute toxicity	Harmful if inhaled. Harmful in contact with skin. Har irritation.	mful if swallowed. May cause respiratory
Acute toxicity Product		mful if swallowed. May cause respiratory Test Results
	irritation.	
Product	irritation.	
Product Hydrex 1605	irritation.	Test Results
Product Hydrex 1605 Acute	irritation.	
Product Hydrex 1605 Acute Dermal	irritation. Species	Test Results



	Species	т	est Results
Oral			
LD50	Rat	>	= 900 mg/kg Calculated
* Estimates for product may b		•	
Skin corrosion/irritation		burns and eye damage.	
Serious eye damage/eye rritation	Causes serious eye	damage.	
Respiratory or skin sensitizatio Respiratory sensitization	Not available.		
Skin sensitization	Not available.		
Germ cell mutagenicity	Not available.		
Carcinogenicity		considered to be a carcinogen by IAF	C ACGIH NTP or OSHA
	-		C, ACGIN, NTF, OF OSHA.
IARC Monographs. Overall Morpholine (CAS 110-91-			arcinogenicity to humans.
US. OSHA Specifically Reg	,		archogenicity to numans.
Not listed.		(
Reproductive toxicity	Suspected of dama	ging fertility.	
Specific target organ toxicity	May cause respirat		
single exposure	,	- ,	
Specific target organ toxicity	Causes damage to	organs through prolonged or repeate	d exposure.
 repeated exposure 			
Aspiration hazard	Not available.		
Chronic effects	Causes damage to	organs through prolonged or repeate	d exposure.
	12.	Ecological information	
Ecotoxicity		e with long lasting effects.	
Product		ecies	Test Results
Hydrex 1605			
Aquatic			
Acute			
	EC50 Dag	hnia	404.3333 mg/l, 48 hours estimated
			>= 170 mg/l, 24 hours calculated
Fish	LC50 Fish		>= 600 mg/l, 96 hours calculated
FISH	LCOU FISI		>= 000 mg/i, 90 mours calculated
* Estimates for product may b	be based on additiona	l component data not shown.	
* Estimates for product may b	be based on additiona Not available.	l component data not shown.	
Persistence and degradability		l component data not shown.	
Persistence and degradability Bioaccumulative potential	Not available.	l component data not shown.	
Persistence and degradability Bioaccumulative potential Mobility in soil	Not available. Not available. Not available.	l component data not shown.	
Persistence and degradability Bioaccumulative potential Mobility in soil	Not available. Not available. Not available. Not available.		
Persistence and degradability Bioaccumulative potential Mobility in soil Other adverse effects	Not available. Not available. Not available. Not available. 13. D	isposal considerations	
Persistence and degradability Bioaccumulative potential Mobility in soil Other adverse effects	Not available. Not available. Not available. Not available. 13. C	isposal considerations or dispose in sealed containers at lice to sewers/water supplies. Do not con	ensed waste disposal site. Do not allow th taminate ponds, waterways or ditches wit
Persistence and degradability Bioaccumulative potential Mobility in soil Other adverse effects Disposal instructions	Not available. Not available. Not available. Not available. 13. C Collect and reclaim material to drain in chemical or used of	isposal considerations or dispose in sealed containers at lice to sewers/water supplies. Do not con ontainer.	
Persistence and degradability Bioaccumulative potential Mobility in soil Other adverse effects Disposal instructions	Not available. Not available. Not available. Not available. 13. D Collect and reclaim material to drain in chemical or used of Dispose in accorda D002: Waste Corro	isposal considerations or dispose in sealed containers at lice to sewers/water supplies. Do not con ontainer. nce with all applicable regulations. sive material [pH <=2 or =>12.5, or	taminate ponds, waterways or ditches wit
* Estimates for product may b Persistence and degradability Bioaccumulative potential Mobility in soil Other adverse effects Disposal instructions Local disposal regulations Hazardous waste code Waste from residues / unused products	Not available. Not available. Not available. Not available. 13. C Collect and reclaim material to drain in chemical or used of Dispose in accorda D002: Waste Corro The waste code sh disposal company. Dispose of in accor	isposal considerations or dispose in sealed containers at lice to sewers/water supplies. Do not con ontainer. nce with all applicable regulations. sive material [pH <=2 or =>12.5, or build be assigned in discussion betwee dance with local regulations. Empty c	taminate ponds, waterways or ditches wit



14. Transport information

DOT

UN number UN2734 UN proper shipping name Amines, liquid, corrosive, flammable, n.o.s. (Morpholine, Cyclohexylamine) Transport hazard class(es) Class 8	
Transport hazard class(es) Class 8	
Transport hazard class(es) Class 8	
Class 8	
Subsidiary risk 3	
Label(s) 8, 3	
Packing group II	
Special precautions for Read safety instructions, SDS and emergency procedures before handling.	
user	
Special provisions IB2, T11, TP2, TP27	
Packaging exceptions None	
Packaging non bulk 202	
Packaging bulk 243	
Reportable Quantity (Lbs) 333	
ΙΑΤΑ	
UN number UN2734	
UN proper shipping name Amines, liquid, corrosive, flammable, n.o.s. (Morpholine, Cyclohexylamine)	
Transport hazard class(es)	
Class 8	
Subsidiary risk 3	
Packing group II	
Environmental hazards No.	
ERG Code 8F	
Special precautions for Read safety instructions, SDS and emergency procedures before handling.	
user	
Other information	
Passenger and cargo Allowed.	
aircraft	
Cargo aircraft only Allowed.	
IMDG	
UN number UN2734	
UN proper shipping name AMINES, LIQUID, CORROSIVE, FLAMMABLE, N.O.S. (Morpholine, Cyclohexylamine)	
Transport hazard class(es)	
Class 8	
Subsidiary risk 3	
Packing group II	
Environmental hazards	
Marine pollutant No.	
EmS F-E, S-C	
Special precautions for Read safety instructions, SDS and emergency procedures before handling.	
user	
Transport in bulk according to Not available.	
Annex II of MARPOL 73/78	
and the IBC Code	

DOT





IATA; IMDG	3				
			tory information		
US federal regulations	29 CFR 191	.0.1200.	s Chemical" as defined J.S. EPA TSCA Inventor		Communication Standard,
TSCA Section 12(b)	Export Notificatio	n (40 CFR 707,	Subpt. D)		
Not regulated.	whether and list (AG				
CERCLA Hazardous S Cyclohexylamine (C	-) CFR 302.4)	Listed.		
Morpholine (CAS 1)			Listed.		
US EPCRA Section 30		Subs. & CERC		on 304 EHS reportal	ole quantity
Cyclohexylamine (C US. OSHA Specifically Not listed.	,	tances (29 CFR	10000 LBS R 1910.1001-1050)		
Superfund Amendments	and Reauthorizat	tion Act of 198	G (SARA)		
Hazard categories	Immediate Delayed Ha Fire Hazard Pressure Ha Reactivity H	Hazard - Yes Izard - Yes I - Yes azard - No Hazard - No			
SARA 302 Extremely			Thursday	When the lat	Thursday
Chemical name	CAS number	Reportable quantity	Threshold planning quantity	Threshold planning quantity, lower value	Threshold planning quantity, upper value
Cyclohexylamine	108-91-8	10000	10000 lbs		
SARA 311/312 Hazardous chemical	Yes				
SARA 313 (TRI repor Not regulated.	ting)				
Other federal regulations	5				
Clean Air Act (CAA) S Not regulated.					
Clean Air Act (CAA) S Cyclohexylamine (C		cidental Releas	e Prevention (40 CF	R 68.130)	
Safe Drinking Water (SDWA)		ed.			
US state regulations					
-	lled Substances.	CA Departmen	t of Justice (Californ	ia Health and Safety	y Code Section 11100)
Morpholine (CAS 1					
US. Massachusetts R Cyclohexylamine (C		ist			
	ol (DEAE or DEEA)	(CAS 100-37-8)			
US. New Jersey Worl		ty Right-to-Kn	ow Act		
Cyclohexylamine (C Diethylaminoethan Morpholine (CAS 1)	ol (DEAE or DEEA)	(CAS 100-37-8)			
US. Pennsylvania Wo Cyclohexylamine (O	orker and Commu CAS 108-91-8)		(now Law		
Diethylaminoethan	ol (DEAE or DEEA)	(CAS 100-37-8)			
Material name: Hydrex 1605 1696 Version #: 01 Issue	e date: 06-01-2015				VEOLIA 8



Morpholine (CAS 110-91-8)

US. Rhode Island RTK

Cyclohexylamine (CAS 108-91-8)

US. California Proposition 65

California Safe Drinking Water and Toxic Enforcement Act of 1986 (Proposition 65): This material is not known to contain any chemicals currently listed as carcinogens or reproductive toxins.

International Inventories

Country(s) or region	Inventory name	On inventory (yes/no)*
Australia	Australian Inventory of Chemical Substances (AICS)	Yes
Canada	Domestic Substances List (DSL)	Yes
Canada	Non-Domestic Substances List (NDSL)	No
China	Inventory of Existing Chemical Substances in China (IECSC)	Yes
Europe	European Inventory of Existing Commercial Chemical Substances (EINECS)	Yes
Europe	European List of Notified Chemical Substances (ELINCS)	No
Japan	Inventory of Existing and New Chemical Substances (ENCS)	Yes
Korea	Existing Chemicals List (ECL)	Yes
New Zealand	New Zealand Inventory	Yes
Philippines	Philippine Inventory of Chemicals and Chemical Substances (PICCS)	Yes
United States & Puerto Rico	Toxic Substances Control Act (TSCA) Inventory	Yes

Toxic Substances Control Act (TSCA) Inventory United States & Puerto Rico

*A "Yes" indicates that all components of this product comply with the inventory requirements administered by the governing country(s) A "No" indicates that one or more components of the product are not listed or exempt from listing on the inventory administered by the governing country(s).

16. Oth	ner information, including date of preparation or last revision
Issue date	06-01-2015
Version #	01
NFPA ratings	Health: 3 Flammability: 2 Instability: 0
NFPA ratings	3 0
Disclaimer	Veolia Water Technologies is not able to anticipate all conditions under which this information and its product, or the products of other manufacturers in combination with its product, may be used. It is the user's responsibility to ensure safe conditions for handling, storage and disposal of the product, and to assume liability for loss, injury, damage or expense due to improper use and or no respect of Veolia Water Technologies' requirement.
Revision Information	Product and Company Identification: Alternate Trade Names Physical & Chemical Properties: Multiple Properties Toxicological Information: Toxicological Data Ecological Information: Ecotoxicity







	1. Identificatio	n		
Product identifier	Hydrex 2233			
Other means of identification	None.			
Recommended use	Cooling Water Treatment			
Recommended restrictions	PROFESSIONAL USE ONLY			
Manufacturer/Importer/Supp Manufacturer	lier/Distributor information			
Supplier Address	Veolia Water Technologies, Inc 913 Industrial Park Drive Vandalia, Ohio 45377			
Contact Person	Hydrex Product Manager			
Telephone	+1-937-890-4075			
Fax	+1-937-890-5495			
e-mail Global Emergency Contact	hydrex.msds@veolia.com +1-760-476-3962 (Code: 333239)			
	2. Hazard(s) identifi	cation		
Physical hazards	Corrosive to metals	Category 1		
Health hazards	Skin corrosion/irritation	Category 1		
	Serious eye damage/eye irritation	Category 1		
Environmental hazards	Not classified.			
OSHA defined hazards	Not classified.			
Signal word	Dangor			
Signal word	Danger	a aliin huma and and damage. C		
Hazard statement	May be corrosive to metals. Causes sever damage.	e skin burns and eye damage. C	auses serious eye	
Precautionary statement				
•				
Prevention	Avoid forming spray/aerosol mists. Keep Wear protective gloves/protective clothing			
-		g/eye protection/face protection ce vomiting. If on skin (or hair): ater/shower. If inhaled: Remove s: Rinse cautiously with water fo sy to do. Continue rinsing. Imme atment (see this label). Wash cor	Take off immediately a person to fresh air and r several minutes. ediately call a POISON	
Prevention	Wear protective gloves/protective clothing If swallowed: Rinse mouth. Do NOT induc contaminated clothing. Rinse skin with we keep comfortable for breathing. If in eyes Remove contact lenses, if present and ea CENTER or doctor/physician. Specific treat	g/eye protection/face protection ce vomiting. If on skin (or hair): ater/shower. If inhaled: Remove s: Rinse cautiously with water fo sy to do. Continue rinsing. Imme atment (see this label). Wash com material damage.	Take off immediately a person to fresh air and r several minutes. ediately call a POISON	
Prevention Response	Wear protective gloves/protective clothing If swallowed: Rinse mouth. Do NOT induc contaminated clothing. Rinse skin with we keep comfortable for breathing. If in eyes Remove contact lenses, if present and ea CENTER or doctor/physician. Specific treat before reuse. Absorb spillage to prevent in	g/eye protection/face protection ce vomiting. If on skin (or hair): ater/shower. If inhaled: Remove s: Rinse cautiously with water fo sy to do. Continue rinsing. Imme atment (see this label). Wash cor material damage. ect from sunlight. opriate treatment and disposal fa	Take off immediately a person to fresh air and r several minutes. ediately call a POISON ntaminated clothing acility in accordance wit	
Prevention Response Storage	Wear protective gloves/protective clothing If swallowed: Rinse mouth. Do NOT induc contaminated clothing. Rinse skin with we keep comfortable for breathing. If in eyes Remove contact lenses, if present and ea CENTER or doctor/physician. Specific treat before reuse. Absorb spillage to prevent in Store in cool place. Store locked up. Protection Dispose of contents/container to an appro-	g/eye protection/face protection ce vomiting. If on skin (or hair): ater/shower. If inhaled: Remove s: Rinse cautiously with water fo sy to do. Continue rinsing. Imme atment (see this label). Wash cor material damage. ect from sunlight. opriate treatment and disposal fa	Take off immediately a person to fresh air and r several minutes. ediately call a POISON ntaminated clothing acility in accordance wit	
Prevention Response Storage Disposal Hazard(s) not otherwise	Wear protective gloves/protective clothing If swallowed: Rinse mouth. Do NOT induc contaminated clothing. Rinse skin with we keep comfortable for breathing. If in eyes Remove contact lenses, if present and ea CENTER or doctor/physician. Specific treat before reuse. Absorb spillage to prevent in Store in cool place. Store locked up. Protec Dispose of contents/container to an appro- applicable laws and regulations, and pro-	g/eye protection/face protection ce vomiting. If on skin (or hair): ater/shower. If inhaled: Remove s: Rinse cautiously with water fo sy to do. Continue rinsing. Imme atment (see this label). Wash cor material damage. ect from sunlight. opriate treatment and disposal fa	Take off immediately a person to fresh air and r several minutes. ediately call a POISON ntaminated clothing acility in accordance wit	
Prevention Response Storage Disposal Hazard(s) not otherwise classified (HNOC)	Wear protective gloves/protective clothing If swallowed: Rinse mouth. Do NOT induc contaminated clothing. Rinse skin with we keep comfortable for breathing. If in eyes Remove contact lenses, if present and ea CENTER or doctor/physician. Specific treat before reuse. Absorb spillage to prevent in Store in cool place. Store locked up. Protect Dispose of contents/container to an appro applicable laws and regulations, and proce None known.	g/eye protection/face protection ce vomiting. If on skin (or hair): ater/shower. If inhaled: Remove s: Rinse cautiously with water fo sy to do. Continue rinsing. Imme atment (see this label). Wash cor material damage. ect from sunlight. opriate treatment and disposal fa luct characteristics at time of dis	Take off immediately a person to fresh air and r several minutes. ediately call a POISON ntaminated clothing acility in accordance wit	
Prevention Response Storage Disposal Hazard(s) not otherwise classified (HNOC)	Wear protective gloves/protective clothing If swallowed: Rinse mouth. Do NOT induc contaminated clothing. Rinse skin with we keep comfortable for breathing. If in eyes Remove contact lenses, if present and ea CENTER or doctor/physician. Specific treat before reuse. Absorb spillage to prevent to Store in cool place. Store locked up. Protect Dispose of contents/container to an appro applicable laws and regulations, and proc None known.	g/eye protection/face protection ce vomiting. If on skin (or hair): ater/shower. If inhaled: Remove s: Rinse cautiously with water fo sy to do. Continue rinsing. Imme atment (see this label). Wash cor material damage. ect from sunlight. opriate treatment and disposal fa luct characteristics at time of dis	Take off immediately a person to fresh air and r several minutes. ediately call a POISON ntaminated clothing acility in accordance wit	



Chemical name	Common name and synonyms	CAS number	%
2-phosphonobutane-1,2,4-tricarbox ylic acid		37971-36-1	2.5 - 10
Phosphoric Acid		7664-38-2	2.5 - 10
Zinc chloride		7646-85-7	2.5 - 10
1-hydroxy ethylidene-1,1-diphosphonic acid		2809-21-4	1 - 2.5
Other components below reportable lev	els		60 - 80

*Designates that a specific chemical identity and/or percentage of composition has been withheld as a trade secret.

4. First-aid measures				
Inhalation	Move to fresh air. Call a physician if symptoms develop or persist.			
Skin contact	Take off immediately all contaminated clothing. Rinse skin with water/shower. Call a physician or poison control center immediately. Chemical burns must be treated by a physician. Wash contaminated clothing before reuse.			
Eye contact	Immediately flush eyes with plenty of water for at least 15 minutes. Remove contact lenses, if present and easy to do. Continue rinsing. Call a physician or poison control center immediately.			
Ingestion	Call a physician or poison control center immediately. Rinse mouth. Do not induce vomiting. If vomiting occurs, keep head low so that stomach content doesn't get into the lungs.			
Most important symptoms/effects, acute and delayed	Burning pain and severe corrosive skin damage. Causes serious eye damage. Symptoms may include stinging, tearing, redness, swelling, and blurred vision. Permanent eye damage including blindness could result.			
Indication of immediate medical attention and special treatment needed	Provide general supportive measures and treat symptomatically. Chemical burns: Flush with water immediately. While flushing, remove clothes which do not adhere to affected area. Call an ambulance. Continue flushing during transport to hospital. Keep victim under observation. Symptoms may be delayed.			
General information	Ensure that medical personnel are aware of the material(s) involved, and take precautions to protect themselves.			
	5. Fire-fighting measures			
Suitable extinguishing media	Water fog. Foam. Dry chemical powder. Carbon dioxide (CO2).			
Unsuitable extinguishing media	Not available.			
Specific hazards arising from the chemical	During fire, gases hazardous to health may be formed.			
Special protective equipment and precautions for firefighters	t Self-contained breathing apparatus and full protective clothing must be worn in case of fire.			
Fire fighting equipment/instructions	Move containers from fire area if you can do so without risk.			
Specific methods	Use standard firefighting procedures and consider the hazards of other involved materials.			
	6. Accidental release measures			
Personal precautions, protective equipment and emergency procedures	Keep unnecessary personnel away. Keep people away from and upwind of spill/leak. Wear appropriate protective equipment and clothing during clean-up. Do not breathe mist or vapor. Do not touch damaged containers or spilled material unless wearing appropriate protective clothing. Ensure adequate ventilation. Local authorities should be advised if significant spillages cannot be contained. For personal protection, see section 8 of the SDS.			
Methods and materials for	Should not be released into the environment.			
containment and cleaning up	Large Spills: Stop the flow of material, if this is without risk. Dike the spilled material, where this is possible. Absorb spillage to prevent material damage. Use a non-combustible material like vermiculite, sand or earth to soak up the product and place into a container for later disposal. Prevent entry into waterways, sewer, basements or confined areas. Following product recovery, flush area with water.			
	Small Spills: Wipe up with absorbent material (e.g. cloth, fleece). Clean surface thoroughly to remove residual contamination.			
Environmental precautions	Never return spills to original containers for re-use. For waste disposal, see section 13 of the SDS. Prevent further leakage or spillage if safe to do so. Do not contaminate water. Avoid discharge into drains, water courses or onto the ground.			



7. Handling and storage

Precautions for safe handling

Avoid forming spray/aerosol mists. Do not breathe mist or vapor. Do not get in eyes, on skin, or on clothing. Avoid prolonged exposure. Provide adequate ventilation. Wear appropriate personal protective equipment. Observe good industrial hygiene practices.

Conditions for safe storage, including any incompatibilities

Store in a cool, dry place out of direct sunlight. Store in corrosive resistant container with a resistant inner liner. Keep only in the original container. Store away from incompatible materials (see Section 10 of the SDS).

8. Exposure controls/personal protection

	o for Air Contaminants (29 CFR 1910.10 Type	Value	Form
Phosphoric Acid (CAS 7664-38-2)	PEL	1 mg/m3	
Zinc chloride (CAS 7646-85-7)	PEL	1 mg/m3	Fume.
US. ACGIH Threshold Limit	t Values		
Components	Туре	Value	Form
Phosphoric Acid (CAS 7664-38-2)	STEL	3 mg/m3	
	TWA	1 mg/m3	_
Zinc chloride (CAS 7646-85-7)	STEL	2 mg/m3	Fume.
	TWA	1 mg/m3	Fume.
US. NIOSH: Pocket Guide Components	to Chemical Hazards Type	Value	Form
Phosphoric Acid (CAS 7664-38-2)	STEL	3 mg/m3	
	TWA	1 mg/m3	
Zinc chloride (CAS 7646-85-7)	STEL	2 mg/m3	Fume.
	TWA	1 mg/m3	Fume.
US. Workplace Environme Components	ntal Exposure Level (WEEL) Guides Type	Value	Form
2-phosphonobutane-1,2,4-tr icarboxylic acid (CAS 37971-36-1)	TWA	10 mg/m3	Aerosol.
ological limit values	No biological exposure limits noted for the	e ingredient(s).	
ppropriate engineering ontrols	Good general ventilation (typically 10 air changes per hour) should be used. Ventilation rates sh be matched to conditions. If applicable, use process enclosures, local exhaust ventilation, or oth engineering controls to maintain airborne levels below recommended exposure limits. If exposu limits have not been established, maintain airborne levels to an acceptable level. Eye wash facili and emergency shower must be available when handling this product.		
	limits have not been established, maintair	n airborne levels to an acc	eptable level. Eye wash facilitie
	limits have not been established, maintair	n airborne levels to an acco e when handling this produ ent	eptable level. Eye wash facilitie ct.
ndividual protection measure Eye/face protection Skin protection	limits have not been established, maintair and emergency shower must be available is, such as personal protective equipme Wear safety glasses with side shields (or g	n airborne levels to an acco e when handling this produ ent	eptable level. Eye wash facilitie ct.
dividual protection measure Eye/face protection	limits have not been established, maintair and emergency shower must be available is, such as personal protective equipme Wear safety glasses with side shields (or g shield are recommended. Chemical resistant gloves.	n airborne levels to an acco e when handling this produ ent goggles) and a face shield	eptable level. Eye wash facilitie ct. . Chemical goggles and face
dividual protection measure Eye/face protection Skin protection Hand protection	limits have not been established, maintair and emergency shower must be available is, such as personal protective equipme Wear safety glasses with side shields (or g shield are recommended. Chemical resistant gloves. Wear appropriate chemical resistant cloth In case of insufficient ventilation, wear su	n airborne levels to an acc when handling this produ ent goggles) and a face shield ning. Chemical resistant glo	eptable level. Eye wash facilitie ct. . Chemical goggles and face wes.
dividual protection measure Eye/face protection Skin protection Hand protection Other	limits have not been established, maintair and emergency shower must be available is, such as personal protective equipme Wear safety glasses with side shields (or g shield are recommended. Chemical resistant gloves. Wear appropriate chemical resistant cloth	n airborne levels to an acce e when handling this produ ent goggles) and a face shield ning. Chemical resistant glo uitable respiratory equipme	eptable level. Eye wash facilitie ct. . Chemical goggles and face wes.
dividual protection measure Eye/face protection Skin protection Hand protection Other Respiratory protection	limits have not been established, maintair and emergency shower must be available is, such as personal protective equipme Wear safety glasses with side shields (or g shield are recommended. Chemical resistant gloves. Wear appropriate chemical resistant cloth In case of insufficient ventilation, wear su mists.	n airborne levels to an acce e when handling this produ ent goggles) and a face shield ning. Chemical resistant glo uitable respiratory equipme	eptable level. Eye wash facilitie ct. . Chemical goggles and face wes.

before eating, drinking, and/or smoking. Routinely wash work clothing and protective equipment to

Material name: Hydrex 2233 1844 Version #: 02 Revision date: 07-09-2015 Issue date: 05-12-2015 SDS US

remove contaminants.

considerations



9. Physical and chemical properties

	5. Physical and chemical properties
Appearance	Clear.
Physical state	Liquid.
Form	Liquid.
Color	Colorless to Pale yellow
Odor	Slight Characteristic.
рН	1 - 1.8
Melting point/freezing point	< 32 °F (< 0 °C)
Initial boiling point and boiling range	> 212 °F (> 100 °C)
Flash point	Not available.
Evaporation rate	Not available.
Flammability (solid, gas)	Not available.
Upper/lower flammability or e	explosive limits
Flammability limit - lower (%)	Not available.
Flammability limit - upper (%)	Not available.
Explosive limit - lower (%)	Not available.
Explosive limit - upper (%)	Not available.
Vapor pressure	Not available.
Vapor density	Not available.
Solubility(ies)	
Solubility (water)	Not available.
Partition coefficient (n-octanol/water)	Not available.
Auto-ignition temperature	Not available.
Decomposition temperature	Not available.
Viscosity	Not available.
Other information	
Density	1.12 - 1.15 g/cm3
Specific gravity	1.12 - 1.15
	10. Stability and reactivity
Reactivity	Reacts violently with strong alkaline substances. This product may react with reducing agents. May be corrosive to metals.
Chemical stability	Material is stable under normal conditions.
Possibility of hazardous reactions	No dangerous reaction known under conditions of normal use. Hazardous polymerization does not occur.
Conditions to avoid	Do not mix with other chemicals. Contact with incompatible materials.
Incompatible materials	Bases. Strong oxidizing agents. Reducing agents. Metals.
Hazardous decomposition products	Hydrogen cyanide (hydrocyanic acid). Carbon oxides. Phosphorus compounds. Sulfur oxides.

11. Toxicological information

Information on likely routes of exposureInhalationMay cause irritation to the respiratory system. Prolonged inhalation may be harmful.Skin contactCauses severe skin burns.Eye contactCauses serious eye damage.IngestionCauses digestive tract burns.Symptoms related to the
physical, chemical and
usion could result.Burning pain and severe corrosive skin damage. Causes serious eye damage. Symptoms may
include stinging, tearing, redness, swelling, and blurred vision. Permanent eye damage including
blurde stinging.

Information on toxicological effects



Product	Species		Test Results
Hydrex 2233	Species		
Acute			
Dermal			
LD50	Rabbit		> - 15000 mg/kg calculated
	Kabbit		>= 15000 mg/kg calculated
Oral			
LD50	Rat		>= 3400 mg/kg calculated
* Estimates for product may b	e based on addition	onal component data no	t shown.
Skin corrosion/irritation	Causes severe s	kin burns and eye dama	ge.
Serious eye damage/eye rritation	Causes serious e	ye damage.	
Respiratory or skin sensitizatio	on		
Respiratory sensitization	Not a respiratory	, sensitizer.	
Skin sensitization			in sensitization.
Germ cell mutagenicity	This product is not expected to cause skin sensitization. No data available to indicate product or any components present at greater than 0.1% are mutagenic or genotoxic.		
Carcinogenicity	5 5		arcinogen by IARC, ACGIH, NTP, or OSHA.
US. OSHA Specifically Reg			
Not listed.			1 1000)
Reproductive toxicity	This product is r	ot expected to cause re	productive or developmental effects.
	•	or expected to cause re	productive of developmental effects.
Specific target organ toxicity • single exposure	Not classified.		
Specific target organ toxicity • repeated exposure	Not classified.		
Aspiration hazard	Not an aspiration	n hazard.	
Chronic effects	Prolonged inhala	tion may be harmful.	
	12	. Ecological infor	mation
Ecotoxicity	Because of the l	-	would be expected to produce significant ecotoxicity upon
Product		species	Test Results
Hydrex 2233		•	
Aquatic			
Acute			
	EC50 [aphnia	>= 70 mg/l, 48 hours calculated
		•	-
Fish	LC50 F	ïsh	>= 220 mg/l, 96 hours calculated
* Estimates for product may b	e based on additio	onal component data no	t shown.
Persistence and degradability		ble on the degradability	
Bioaccumulative potential		210 011 010 009.000001	
Mobility in soil	No data availabl	2	
-			(a a azona doplation photochamical azona creation
Other adverse effects			(e.g. ozone depletion, photochemical ozone creation arming potential) are expected from this component.
	13.	Disposal conside	erations
Disposal instructions	Collect and reclaim or dispose in sealed containers at licensed waste disposal site. Do not allow thi material to drain into sewers/water supplies. Dispose of contents/container in accordance with local/regional/national/international regulations.		
Local disposal regulations	Dispose in accor	dance with all applicable	e regulations.
Hazardous waste code	D002: Waste Co	rrosive material [pH <= should be assigned in d	2 or $=>12.5$, or corrosive to steel] iscussion between the user, the producer and the waste
Waste from residues / unused products			lations. Empty containers or liners may retain some produ must be disposed of in a safe manner (see: Disposal



Empty containers should be taken to an approved waste handling site for recycling or disposal. Since emptied containers may retain product residue, follow label warnings even after container is emptied.

14. Transport information

DOT		
UN number	UN3264	
UN proper shipping name	Corrosive liquid, acidic, inorganic, n.o.s. (Phosphoric Acid, Zinc Chloride)	
Transport hazard class(es)		
Class	8	
Subsidiary risk	-	
Label(s)	8	
Packing group	II	
Special precautions for	Read safety instructions, SDS and emergency procedures before handling.	
user		
Special provisions	B2, IB2, T11, TP2, TP27	
Packaging exceptions	154 202	
Packaging non bulk Packaging bulk	202	
IATA	242	
UN number	UN3264	
UN proper shipping name	Corrosive liquid, acidic, inorganic, n.o.s. (Phosphoric Acid, Zinc Chloride)	
Transport hazard class(es)	conosive liquid, actuic, morganic, n.o.s. (mosphone Actu, zine chloride)	
Class	8	
Subsidiary risk	-	
Packing group	П	
Environmental hazards	No.	
ERG Code	8L	
Special precautions for	Read safety instructions, SDS and emergency procedures before handling.	
user		
Other information		
Passenger and cargo	Allowed.	
aircraft		
Cargo aircraft only	Allowed.	
IMDG	19122 6 4	
UN number	UN3264	
UN proper shipping name	CORROSIVE LIQUID, ACIDIC, INORGANIC, N.O.S. (Phosphoric Acid, Zinc Chloride)	
Transport hazard class(es)	0	
Class Subsidiary rick	8	
Subsidiary risk Packing group	II	
Environmental hazards	11	
	No.	
Marine pollutant EmS	F-A, S-B	
Special precautions for	Read safety instructions, SDS and emergency procedures before handling.	
user	read ballet, modulations, opp and emergency procedures before hundning.	
Transport in bulk according to	Not established.	
Annex II of MARPOL 73/78		
and the IBC Code		
DOT		







	15. Regul	atory informatio	n
federal regulations	This product is a "Hazardo 29 CFR 1910.1200. One or more components		ed by the OSHA Hazard Communication Standard
TSCA Section 12(b) Export	t Notification (40 CFR 70	7, Subpt. D)	
Not regulated.	· ·		
CERCLA Hazardous Substa	ance List (40 CFR 302.4)		
Phosphoric Acid (CAS 766		Listed.	
Zinc chloride (CAS 7646-8	,	Listed.	_
US. OSHA Specifically Reg	ulated Substances (29 C	FR 1910.1001-1050))
Not listed.			
perfund Amendments and R		986 (SARA)	
Hazard categories	Immediate Hazard - Yes Delayed Hazard - No Fire Hazard - No Pressure Hazard - No Reactivity Hazard - No		
SARA 302 Extremely haza	,		
Not listed.			
SARA 311/312	Yes		
Hazardous chemical			
SARA 313 (TRI reporting)			
Chemical name		CAS number	% by wt.
Zinc chloride her federal regulations Clean Air Act (CAA) Sectio	n 112 Hazardous Air Poll	7646-85-7 lutants (HAPs) List	2.5 - 10
Zinc chloride her federal regulations Clean Air Act (CAA) Sectio Not regulated. Clean Air Act (CAA) Sectio		lutants (HAPs) List	2.5 - 10
Zinc chloride her federal regulations Clean Air Act (CAA) Sectio Not regulated.		lutants (HAPs) List	2.5 - 10
Zinc chloride her federal regulations Clean Air Act (CAA) Sectio Not regulated. Clean Air Act (CAA) Sectio Not regulated. Safe Drinking Water Act	n 112(r) Accidental Rele	lutants (HAPs) List	2.5 - 10
Zinc chloride her federal regulations Clean Air Act (CAA) Sectio Not regulated. Clean Air Act (CAA) Sectio Not regulated. Safe Drinking Water Act (SDWA) S state regulations	n 112(r) Accidental Rele Not regulated.	lutants (HAPs) List ase Prevention (40 (2.5 - 10 CFR 68.130)
Zinc chloride her federal regulations Clean Air Act (CAA) Sectio Not regulated. Clean Air Act (CAA) Sectio Not regulated. Safe Drinking Water Act (SDWA) S state regulations US. California Controlled S Not listed.	n 112(r) Accidental Rele Not regulated. Substances. CA Departme	lutants (HAPs) List ase Prevention (40 (2.5 - 10 CFR 68.130)
Zinc chloride her federal regulations Clean Air Act (CAA) Sectio Not regulated. Clean Air Act (CAA) Sectio Not regulated. Safe Drinking Water Act (SDWA) 5 state regulations US. California Controlled S Not listed. US. Massachusetts RTK - S	n 112(r) Accidental Rele Not regulated. Substances. CA Departme Substance List	lutants (HAPs) List ase Prevention (40 (2.5 - 10 CFR 68.130)
Zinc chloride her federal regulations Clean Air Act (CAA) Sectio Not regulated. Clean Air Act (CAA) Sectio Not regulated. Safe Drinking Water Act (SDWA) 5 state regulations US. California Controlled S Not listed. US. Massachusetts RTK - S Phosphoric Acid (CAS 766	n 112(r) Accidental Rele Not regulated. Substances. CA Departme Substance List 64-38-2)	lutants (HAPs) List ase Prevention (40 (2.5 - 10 CFR 68.130)
Zinc chloride her federal regulations Clean Air Act (CAA) Sectio Not regulated. Clean Air Act (CAA) Sectio Not regulated. Safe Drinking Water Act (SDWA) 5 state regulations US. California Controlled S Not listed. US. Massachusetts RTK - S Phosphoric Acid (CAS 766 Zinc chloride (CAS 7646-8	n 112(r) Accidental Rele Not regulated. Substances. CA Departme Substance List 64-38-2) 85-7)	lutants (HAPs) List ase Prevention (40 C ent of Justice (Califo	2.5 - 10 CFR 68.130)
Zinc chloride her federal regulations Clean Air Act (CAA) Sectio Not regulated. Clean Air Act (CAA) Sectio Not regulated. Safe Drinking Water Act (SDWA) 5 state regulations US. California Controlled S Not listed. US. Massachusetts RTK - S Phosphoric Acid (CAS 7646-8 Zinc chloride (CAS 7646-8 US. New Jersey Worker and	n 112(r) Accidental Rele Not regulated. Substances. CA Departme Substance List 64-38-2) 85-7) nd Community Right-to-k	lutants (HAPs) List ase Prevention (40 C ent of Justice (Califo	2.5 - 10 CFR 68.130)
Zinc chloride her federal regulations Clean Air Act (CAA) Sectio Not regulated. Clean Air Act (CAA) Sectio Not regulated. Safe Drinking Water Act (SDWA) 5 state regulations US. California Controlled S Not listed. US. Massachusetts RTK - S Phosphoric Acid (CAS 766 Zinc chloride (CAS 766 US. New Jersey Worker an Phosphoric Acid (CAS 766	n 112(r) Accidental Rele Not regulated. Substances. CA Departme Substance List 64-38-2) 85-7) nd Community Right-to-K 64-38-2)	lutants (HAPs) List ase Prevention (40 C ent of Justice (Califo	2.5 - 10 CFR 68.130)
Zinc chloride her federal regulations Clean Air Act (CAA) Sectio Not regulated. Clean Air Act (CAA) Sectio Not regulated. Safe Drinking Water Act (SDWA) 5 state regulations US. California Controlled S Not listed. US. Massachusetts RTK - S Phosphoric Acid (CAS 7646-8 Zinc chloride (CAS 7646-8 US. New Jersey Worker and	n 112(r) Accidental Rele Not regulated. Substances. CA Departme Substance List 64-38-2) 85-7) nd Community Right-to-k 64-38-2) 85-7)	lutants (HAPs) List ase Prevention (40 (ent of Justice (Califo (now Act	2.5 - 10 CFR 68.130)
Zinc chloride her federal regulations Clean Air Act (CAA) Sectio Not regulated. Clean Air Act (CAA) Sectio Not regulated. Safe Drinking Water Act (SDWA) 5 state regulations US. California Controlled S Not listed. US. Massachusetts RTK - S Phosphoric Acid (CAS 766 Zinc chloride (CAS 7646-8 Zinc chloride (CAS 7646-8 Zinc chloride (CAS 7646-8	n 112(r) Accidental Rele Not regulated. Substances. CA Departme Substance List 64-38-2) 85-7) nd Community Right-to-K 64-38-2) 85-7) and Community Right-to	lutants (HAPs) List ase Prevention (40 (ent of Justice (Califo (now Act	2.5 - 10 CFR 68.130)
Zinc chloride her federal regulations Clean Air Act (CAA) Sectio Not regulated. Clean Air Act (CAA) Sectio Not regulated. Safe Drinking Water Act (SDWA) 5 state regulations US. California Controlled S Not listed. US. Massachusetts RTK - S Phosphoric Acid (CAS 766 Zinc chloride (CAS 7646-8 US. New Jersey Worker an Phosphoric Acid (CAS 766 Zinc chloride (CAS 7646-8 US. Pennsylvania Worker an Phosphoric Acid (CAS 766 Zinc chloride (CAS 7646-8 US. Pennsylvania Worker an Phosphoric Acid (CAS 766	n 112(r) Accidental Rele Not regulated. Substances. CA Departme Substance List 64-38-2) 85-7) nd Community Right-to-K 64-38-2) 85-7) and Community Right-to 64-38-2)	lutants (HAPs) List ase Prevention (40 (ent of Justice (Califo (now Act	2.5 - 10 CFR 68.130)
Zinc chloride her federal regulations Clean Air Act (CAA) Sectio Not regulated. Clean Air Act (CAA) Sectio Not regulated. Safe Drinking Water Act (SDWA) 5 state regulations US. California Controlled S Not listed. US. Massachusetts RTK - S Phosphoric Acid (CAS 766 Zinc chloride (CAS 7646-8 US. Pennsylvania Worker an Phosphoric Acid (CAS 766 Zinc chloride (CAS 7646-8 US. Pennsylvania Worker an Phosphoric Acid (CAS 766 Zinc chloride (CAS 7646-8 US. Pennsylvania Worker an Phosphoric Acid (CAS 766 Zinc chloride (CAS 7646-8 US. Rhode Island RTK	n 112(r) Accidental Rele Not regulated. Substances. CA Departme Substance List 64-38-2) 85-7) nd Community Right-to-K 64-38-2) 85-7) and Community Right-to 64-38-2) 85-7)	lutants (HAPs) List ase Prevention (40 (ent of Justice (Califo (now Act	2.5 - 10 CFR 68.130)
Zinc chloride her federal regulations Clean Air Act (CAA) Sectio Not regulated. Clean Air Act (CAA) Sectio Not regulated. Safe Drinking Water Act (SDWA) 5 state regulations US. California Controlled S Not listed. US. Massachusetts RTK - S Phosphoric Acid (CAS 766 Zinc chloride (CAS 7646-8 US. New Jersey Worker an Phosphoric Acid (CAS 766 Zinc chloride (CAS 7646-8 US. Pennsylvania Worker an Phosphoric Acid (CAS 766 Zinc chloride (CAS 7646-8 US. Pennsylvania Worker an Phosphoric Acid (CAS 766	n 112(r) Accidental Rele Not regulated. Substances. CA Departme Substance List 64-38-2) 85-7) nd Community Right-to-k 64-38-2) 85-7) and Community Right-to 64-38-2) 85-7) 64-38-2)	lutants (HAPs) List ase Prevention (40 (ent of Justice (Califo (now Act	2.5 - 10
Zinc chloride her federal regulations Clean Air Act (CAA) Sectio Not regulated. Clean Air Act (CAA) Sectio Not regulated. Safe Drinking Water Act (SDWA) 5 state regulations US. California Controlled S Not listed. US. Massachusetts RTK - S Phosphoric Acid (CAS 766 Zinc chloride (CAS 7646-8 US. Pennsylvania Worker an Phosphoric Acid (CAS 766 Zinc chloride (CAS 7646-8 US. Pennsylvania Worker an Phosphoric Acid (CAS 766 Zinc chloride (CAS 7646-8 US. Pennsylvania Worker an Phosphoric Acid (CAS 7646-8 US. Rhode Island RTK Phosphoric Acid (CAS 766	n 112(r) Accidental Rele Not regulated. Substances. CA Departme Substance List 64-38-2) 85-7) nd Community Right-to-K 64-38-2) 85-7) and Community Right-to 64-38-2) 85-7)	lutants (HAPs) List ase Prevention (40 (ent of Justice (Califo (now Act	2.5 - 10 CFR 68.130)



International Inventories

Country(s) or region	Inventory name	On inventory (yes/no)*
Australia	Australian Inventory of Chemical Substances (AICS)	No
Canada	Domestic Substances List (DSL)	Yes
Canada	Non-Domestic Substances List (NDSL)	No
China	Inventory of Existing Chemical Substances in China (IECSC)	Yes
Europe	European Inventory of Existing Commercial Chemical Substances (EINECS)	No
Europe	European List of Notified Chemical Substances (ELINCS)	No
Japan	Inventory of Existing and New Chemical Substances (ENCS)	No
Korea	Existing Chemicals List (ECL)	Yes
New Zealand	New Zealand Inventory	Yes
Philippines	Philippine Inventory of Chemicals and Chemical Substances (PICCS)	Yes
United States & Puerto Rico	Toxic Substances Control Act (TSCA) Inventory	No

*A "Yes" indicates that all components of this product comply with the inventory requirements administered by the governing country(s) A "No" indicates that one or more components of the product are not listed or exempt from listing on the inventory administered by the governing country(s).

16. 0	Other information, including date of preparation or last revision
Issue date	05-12-2015
Revision date	07-09-2015
Version #	02
NFPA ratings	Health: 3 Flammability: 0 Instability: 0
NFPA ratings	3 0
Disclaimer	Veolia Water Technologies is not able to anticipate all conditions under which this information and its product, or the products of other manufacturers in combination with its product, may be used. It is the user's responsibility to ensure safe conditions for handling, storage and disposal of the product, and to assume liability for loss, injury, damage or expense due to improper use and or nor respect of Veolia Water Technologies' requirement.
Revision Information	Physical & Chemical Properties: Multiple Properties Toxicological Information: Toxicological Data Ecological Information: Ecotoxicity







Product identifier	1. Identification			
	Hydrex 2252			
Other means of identification	None.			
Recommended use	Cooling Water Treatment			
Recommended restrictions	INDUSTRIAL USE ONLY.			
Manufacturer/Importer/Suppl	ier/Distributor information			
Manufacturer				
Supplier Address	Veolia Water Technologies, Inc 913 Industrial Park Drive Vandalia, Ohio 45377			
Contact Person	Hydrex Product Manager			
Telephone	+1-937-890-4075 +1-937-890-5495 hydrex.msds@veolia.com			
Fax e-mail				
Global Emergency Contact	+1-760-476-3962 (Code: 333239)			
	2. Hazard(s) identification			
Physical hazards	Not classified.			
Health hazards	Serious eye damage/eye irritation Category 2			
Environmental hazards	Not classified.			
OSHA defined hazards	Not classified.			
No hazards resulting from the	material as supplied.			
Label elements				
Signal word	Warning			
Signal word Hazard statement	Warning May be harmful in contact with skin. Causes serious eye irritation.			
-	-			
Hazard statement				
Hazard statement Precautionary statement	May be harmful in contact with skin. Causes serious eye irritation.			
Hazard statement Precautionary statement Prevention	May be harmful in contact with skin. Causes serious eye irritation. Not applicable. If in eyes: Rinse cautiously with water for several minutes. Remove contact lenses, if present and			
Hazard statement Precautionary statement Prevention Response	May be harmful in contact with skin. Causes serious eye irritation. Not applicable. If in eyes: Rinse cautiously with water for several minutes. Remove contact lenses, if present and easy to do. Continue rinsing. If exposed or concerned: Get medical advice/attention.			
Hazard statement Precautionary statement Prevention Response Storage	May be harmful in contact with skin. Causes serious eye irritation. Not applicable. If in eyes: Rinse cautiously with water for several minutes. Remove contact lenses, if present and easy to do. Continue rinsing. If exposed or concerned: Get medical advice/attention. Store in accordance with local/regional/national/international regulation.			
Hazard statement Precautionary statement Prevention Response Storage Disposal Hazard(s) not otherwise	May be harmful in contact with skin. Causes serious eye irritation. Not applicable. If in eyes: Rinse cautiously with water for several minutes. Remove contact lenses, if present and easy to do. Continue rinsing. If exposed or concerned: Get medical advice/attention. Store in accordance with local/regional/national/international regulation. Dispose of contents/container in accordance with local/regional/national/international regulations			

Mixtures

The manufacturer lists no ingredients as hazardous according to OSHA 29 CFR 1910.1200.

Chemical name	Common name and synonyms	CAS number	%
Amide Hydrolysate		Trade Secret	10 - 20
Other components below reportable le	vels		80 - 90
*			

*Designates that a specific chemical identity and/or percentage of composition has been withheld as a trade secret.

4. First-aid measures

Inhalation

If breathing is difficult, remove to fresh air and keep at rest in a position comfortable for breathing. Move to fresh air. Call a physician if symptoms develop or persist.



Skin contact	Rinse skin with water/shower. Call a POISON CENTER or doctor/physician if you feel unwell. Get medical attention if irritation develops and persists.
Eye contact	Immediately flush eyes with plenty of water for at least 15 minutes. Remove contact lenses, if present and easy to do. Continue rinsing. Get medical attention if irritation develops and persists.
Ingestion	Rinse mouth. Call a POISON CENTER or doctor/physician if you feel unwell.
Most important symptoms/effects, acute and delayed	Severe eye irritation. Symptoms may include stinging, tearing, redness, swelling, and blurred vision.
Indication of immediate medical attention and special treatment needed	Provide general supportive measures and treat symptomatically. Keep victim under observation. Symptoms may be delayed.
General information	If you feel unwell, seek medical advice (show the label where possible). Ensure that medical personnel are aware of the material(s) involved, and take precautions to protect themselves. Show this safety data sheet to the doctor in attendance.
	5. Fire-fighting measures
Suitable extinguishing media	Dry chemical, CO2, sand, earth, water spray or regular foam.
Unsuitable extinguishing media	Do not use water jet as an extinguisher, as this will spread the fire.
Specific hazards arising from the chemical	During fire, gases hazardous to health may be formed.
Special protective equipment and precautions for firefighters	Wear suitable protective equipment.
Fire fighting equipment/instructions	Move containers from fire area if you can do so without risk.
Specific methods	Use standard firefighting procedures and consider the hazards of other involved materials.
General fire hazards	No unusual fire or explosion hazards noted. This product is not flammable.
	6. Accidental release measures
Personal precautions,	Keep unnecessary personnel away. Keep people away from and upwind of spill/leak. Keep out of
protective equipment and emergency procedures	low areas. Wear appropriate protective equipment and clothing during clean-up. Do not touch damaged containers or spilled material unless wearing appropriate protective clothing. Ensure adequate ventilation. Local authorities should be advised if significant spillages cannot be contained. For personal protection, see section 8 of the SDS.
Methods and materials for containment and cleaning up	Following product recovery, flush area with water.
Environmental precautions	Never return spills to original containers for re-use. For waste disposal, see section 13 of the SDS. Do not contaminate water. Avoid discharge into drains, water courses or onto the ground.
	7 Handling and storage
	7. Handling and storage
Precautions for safe handling	DO NOT handle, store or open near an open flame, sources of heat or sources of ignition. Protect material from direct sunlight. Avoid contact with eyes. Do not use in areas without adequate ventilation. Wear appropriate personal protective equipment. Wash thoroughly after handling. Avoid release to the environment. Observe good industrial hygiene practices. Use care in handling/storage. Handle an open container with care.
Conditions for safe storage, including any incompatibilities	CAUTION Keep away from heat, sparks and open flame. Store in original tightly closed container. Keep container tightly closed. Keep out of the reach of children. Use care in handling/storage. Store away from incompatible materials (see Section 10 of the SDS). Store in accordance with local/regional/national/international regulation.
	8. Exposure controls/personal protection
Occupational exposure limits	No exposure limits noted for ingredient(s).
Biological limit values	No biological exposure limits noted for the ingredient(s).
Exposure guidelines	No exposure standards allocated.
Appropriate engineering controls	Good general ventilation (typically 10 air changes per hour) should be used. Ventilation rates should be matched to conditions. If applicable, use process enclosures, local exhaust ventilation, or other engineering controls to maintain airborne levels below recommended exposure limits. If exposure limits have not been established, maintain airborne levels to an acceptable level. Ensure adequate ventilation, especially in confined areas. Provide eyewash station. Provide adequate general and local exhaust ventilation.
Individual protection measure Eye/face protection	s, such as personal protective equipment Wear eye/face protection. Wear safety glasses with side shields (or goggles) and a face shield. Chemical goggles and face shield are recommended. Avoid contact with eyes.



Skin protection

Hand protection

Other

Respiratory protection

Thermal hazards



General hygiene considerations

Use suitable protective gloves if risk of skin contact. Chemical resistant gloves.

Wear suitable protective clothing. Chemical resistant gloves. Plastic or rubber gloves, apron and boots.

No personal respiratory protective equipment normally required. In case of insufficient ventilation, wear suitable respiratory equipment.

Wear appropriate thermal protective clothing, when necessary.

Avoid

Avoid contact with eyes. Avoid contact with skin. Always observe good personal hygiene measures, such as washing after handling the material and before eating, drinking, and/or smoking. Routinely wash work clothing and protective equipment to remove contaminants.

	9. Physical and chemical properties
Appearance	Liquid
Physical state	Liquid.
Form	Liquid.
Color	Dark brown to Off-white
Odor	Vinegar-like.
рН	6
Melting point/freezing point	32 °F (0 °C)
Initial boiling point and boiling range	> 250 °F (> 121.11 °C)
Flash point	Not available.
Evaporation rate	Not available.
Flammability (solid, gas)	Not available.
Upper/lower flammability or e	xplosive limits
Flammability limit - lower (%)	Not available.
Flammability limit - upper (%)	Not available.
Explosive limit - lower (%)	Not available.
Explosive limit - upper (%)	Not available.
Vapor pressure	23.7 mm Hg @ 25 °C
Vapor density	2.25
Solubility(ies)	
Solubility (water)	Not available.
Partition coefficient (n-octanol/water)	Not available.
Auto-ignition temperature	Not available.
Decomposition temperature	Not available.
Viscosity	Not available.
Other information	
Density	0.85 g/cm3 estimated
Specific gravity	1
	10. Stability and reactivity
Reactivity	The product is stable and non-reactive under normal conditions of use, storage and transport
Chemical stability	Material is stable under normal conditions.
Possibility of hazardous reactions	No dangerous reaction known under conditions of normal use.
Conditions to avoid	Heat, flames and sparks. Contact with incompatible materials. None under normal conditions.
Incompatible materials	Strong oxidizing agents.
Material name: Hydrex 2252	• ••••••

2223 Version #: 01 Issue date: 06-03-2015 SDS US



No dangerous reaction known under conditions of normal use. No hazardous decomposition products are known.

11. Toxicological information

Information on likely routes of exposure

Inhalation	Not classified.
Skin contact	May be harmful in contact with skin.
Eye contact	Causes serious eye irritation.
Ingestion	Not classified.
Symptoms related to the physical, chemical and toxicological characteristics	Severe eye irritation. Symptoms may include stinging, tearing, redness, swelling, and blurred vision.

Information on toxicological effects

Acute toxicity	May be harm	ful in contact with skin.	
Product	Species	1	Test Results
Hydrex 2252			
Acute			
Dermal			
LD50	Rabbit	:	> 2000 mg/kg
Oral			
LD50	Rat		> 5000 mg/kg
* Estimates for product may b	be based on add	ditional component data not shown.	
Skin corrosion/irritation	Classification	not possible.	
Serious eye damage/eye irritation	Causes seriou	us eye irritation.	
Respiratory or skin sensitization	on		
Respiratory sensitization	Classification	not possible.	
Skin sensitization	Classification	not possible.	
Germ cell mutagenicity		able to indicate product or any component genotoxic. Classification not possible.	ts present at greater than 0.1% are
Carcinogenicity		is not considered to be a carcinogen by IA genicity to humans.	RC, ACGIH, NTP, or OSHA. Not classifiable
US. OSHA Specifically Reg	ulated Substa	nces (29 CFR 1910.1001-1050)	
Not listed.			
Reproductive toxicity	Classification	not possible.	
Specific target organ toxicity - single exposure	Classification	not possible.	
Specific target organ toxicity - repeated exposure	Classification	not possible.	
Aspiration hazard	Classification	not possible.	
Further information		has no known adverse effect on human he	ealth.
		12. Ecological information	
Ecotoxicity	Expected to b	be harmful to aquatic organisms.	
Product		Species	Test Results
Hydrex 2252			
Aquatic			
Crustacea	LC50	Daphnia	10 mg/l, 48 hr
Fish	LC50	Fathead minnow (Pimephales promelas)) 25.3 mg/l, 48 hr
		Rainbow Trout	71.5 mg/l, 48 hr

* Estimates for product may be based on additional component data not shown.

Persistence and degradability	No data is available on the degradability of this product.
Bioaccumulative potential	No data available.
Mobility in soil	No data available.



Other adverse effects	No other adverse environmental effects (e.g. ozone depletion, photochemical ozone creation potential, endocrine disruption, global warming potential) are expected from this component.
	13. Disposal considerations
Disposal instructions	Contract with a disposal operator licensed by the Law on Disposal and Cleaning. This material and its container must be disposed of as hazardous waste. Must be incinerated in a suitable incineration plant holding a permit delivered by the competent authorities. Do not allow this material to drain into sewers/water supplies. Dispose of contents/container in accordance with local/regional/national/international regulations. Dispose of contents/container (in accordance with related regulations). When your own wastewater treatment plant is not available, collect entire waste and then charge to a licensed industrial waste management professional with manifests for industrial waste.
Local disposal regulations	Dispose in accordance with all applicable regulations.
Hazardous waste code	The waste code should be assigned in discussion between the user, the producer and the waste disposal company.
Waste from residues / unused products	Dispose of in accordance with local regulations. Empty containers or liners may retain some product residues. This material and its container must be disposed of in a safe manner (see: Disposal instructions).
Contaminated packaging	Empty containers should be taken to an approved waste handling site for recycling or disposal. Since emptied containers may retain product residue, follow label warnings even after container is emptied.
	14. Transport information
DOT	
Not regulated as dangerous	goods.

ΙΑΤΑ

Not regulated as dangerous goods.

IMDG

Not regulated as dangerous goods.

Transport in bulk according to Not established. Annex II of MARPOL 73/78

and the IBC Code

	15. Regulatory information
US federal regulations	CERCLA/SARA Hazardous Substances - Not applicable. This product is a "Hazardous Chemical" as defined by the OSHA Hazard Communication Standard, 29 CFR 1910.1200. One or more components are not listed on TSCA.
TSCA Section 12(b) Export	Notification (40 CFR 707, Subpt. D)
Not regulated.	
CERCLA Hazardous Substa	nce List (40 CFR 302.4)
Not listed.	
	Ilated Substances (29 CFR 1910.1001-1050)
Not listed.	
Superfund Amendments and R	eauthorization Act of 1986 (SARA)
Hazard categories	Immediate Hazard - Yes Delayed Hazard - No Fire Hazard - No Pressure Hazard - No Reactivity Hazard - No
SARA 302 Extremely hazar	dous substance
Not listed.	
SARA 311/312 Hazardous chemical	Yes
SARA 313 (TRI reporting) Not regulated.	
Other federal regulations	
Clean Air Act (CAA) Section Not regulated.	n 112 Hazardous Air Pollutants (HAPs) List n 112(r) Accidental Release Prevention (40 CFR 68.130)
Clean Air Act (CAA) Sectior	n 112(r) Accidental Release Prevention (40 CFR 68.130)



Safe Drinking Water Act Not regulated. (SDWA)

US state regulations

This product does not contain a chemical known to the State of California to cause cancer, birth defects or other reproductive harm.

US. California Controlled Substances. CA Department of Justice (California Health and Safety Code Section 11100)

Not listed.

US. Massachusetts RTK - Substance List

Not regulated.

US. New Jersey Worker and Community Right-to-Know Act Not listed.

US. Pennsylvania Worker and Community Right-to-Know Law Not listed.

US. Rhode Island RTK

Not regulated.

US. California Proposition 65

California Safe Drinking Water and Toxic Enforcement Act of 1986 (Proposition 65): This material is not known to contain any chemicals currently listed as carcinogens or reproductive toxins.

International Inventories

Country(s) or region	Inventory name	On inventory (yes/no)*
Australia	Australian Inventory of Chemical Substances (AICS)	No
Canada	Domestic Substances List (DSL)	No
Canada	Non-Domestic Substances List (NDSL)	No
China	Inventory of Existing Chemical Substances in China (IECSC)	No
Europe	European Inventory of Existing Commercial Chemical Substances (EINECS)	No
Europe	European List of Notified Chemical Substances (ELINCS)	No
Japan	Inventory of Existing and New Chemical Substances (ENCS)	No
Korea	Existing Chemicals List (ECL)	No
New Zealand	New Zealand Inventory	No
Philippines	Philippine Inventory of Chemicals and Chemical Substances (PICCS)	No
United States & Puerto Rico	Toxic Substances Control Act (TSCA) Inventory	No

*A "Yes" indicates that all components of this product comply with the inventory requirements administered by the governing country(s) A "No" indicates that one or more components of the product are not listed or exempt from listing on the inventory administered by the governing country(s).

16. Other information, including date of preparation or last revision

Issue date	06-03-2015
Version #	01
Further information	HMIS® is a registered trade and service mark of the NPCA.
NFPA ratings	Health: 2 Flammability: 0
	Flammability: 0

NFPA ratings



Instability: 0



References	ACGIH ACGIH Documentation of the Threshold Limit Values and Biological Exposure Indices EPA: AQUIRE database HSDB® - Hazardous Substances Data Bank IARC Monographs. Overall Evaluation of Carcinogenicity
	National Toxicology Program (NTP) Report on Carcinogens
	NLM: Hazardous Substances Data Base
	US. IARC Monographs on Occupational Exposures to Chemical Agents
	Korea. Toxic Chemical Control Law (TCCL), Existing Chemicals Inventory (KECI)
	Korea. Toxic Chemical Control Law (TCCL), pre-1997 List
	Korea. Toxic Chemicals (TCCL Article 10)
	Korea. Toxic Release Inventory (TRI) Chemicals (TCCL Article 14)
	Taiwan. Dangerous Materials (Rules on Hazard Communication of Dangerous Materials and Toxic Materials)
	Taiwan. Industrial Precursor Chemicals (Categories and Regulations Governing Inspection and Declaration of Industrial Precursor Chemicals, MOEA Decree No. 87, as amended)
	Taiwan. OELs. (Standards on Workplace Atmosphere of Dangerous and Hazardous Materials) Taiwan. Toxic Chemical Substances (TCS) (List of Toxic Chemical Substances announced by the Environmental Protection Administration)
	Taiwan. Toxic Materials (Rules on Hazard Communication of Dangerous Materials and Toxic Materials)
	Japan Society for Occupational Health, Recommendation of Occupational Exposure Limits JIS Z 7250: 2005 Safety data sheet for chemical products-Part 1:Content and order of sections JCIA GHS Guideline, October 2008
Disclaimer	Veolia Water Technologies is not able to anticipate all conditions under which this information and its product, or the products of other manufacturers in combination with its product, may be used. It is the user's responsibility to ensure safe conditions for handling, storage and disposal of the product, and to assume liability for loss, injury, damage or expense due to improper use and or non respect of Veolia Water Technologies' requirement.
Revision Information	Product and Company Identification: Alternate Trade Names







	1. Identification
Product identifier	Hydrex 3523
Other means of identification	None.
Recommended use	Potable Water Flocculant
Recommended restrictions	PROFESSIONAL USE ONLY
Manufacturer/Importer/Suppl	ier/Distributor information
Manufacturer	
Supplier	Veolia Water Technologies, Inc
Address	913 Industrial Park Drive
	Vandalia, Ohio 45377
Contact Person	Hydrex Product Manager
Telephone	+1-937-890-4075
Fax	+1-937-890-5495
e-mail	hydrex.msds@veolia.com
Global Emergency Contact	+1-760-476-3962 (Code: 333239)
	2. Hazard(s) identification
Physical hazards	Not classified.
Health hazards	Not classified.
Environmental hazards	Not classified.
OSHA defined hazards	Not classified.
Label elements	
Hazard symbol	None.
Signal word	None.
Hazard statement	The mixture does not meet the criteria for classification.
Precautionary statement	
Prevention	Observe good industrial hygiene practices.
Response	Wash hands after handling.
Storage	Store in cool place. Protect from sunlight. Store away from incompatible materials.
Disposal	Dispose of waste and residues in accordance with local authority requirements. Dispose of contents/container to an appropriate treatment and disposal facility in accordance with applicable laws and regulations, and product characteristics at time of disposal.
Hazard(s) not otherwise classified (HNOC)	None known.
Supplemental information	None.
	3. Composition/information on ingredients

Mixtures

The manufacturer lists no ingredients as hazardous according to OSHA 29 CFR 1910.1200.

*Designates that a specific chemical identity and/or percentage of composition has been withheld as a trade secret.

Composition comments Anionic hydro-soluble polymer

	4. First-aid measures
Inhalation	Move to fresh air. Call a physician if symptoms develop or persist.
Skin contact	Do not peel polymer from the skin.
Eye contact	Do not rub eyes. Flush eyes with water as a precaution. Get medical attention if irritation develops and persists.
Ingestion	Rinse mouth. If ingestion of a large amount does occur, call a poison control center immediately. Get medical attention if symptoms occur.



Most important symptoms/effects, acute and	Dusts may irritate the respiratory tract, skin and eyes.
delayed Indication of immediate medical attention and special treatment needed	Treat symptomatically.
General information	If you feel unwell, seek medical advice (show the label where possible). Show this safety data sheet to the doctor in attendance.
	5. Fire-fighting measures
Suitable extinguishing media	Dry chemical, CO2, water spray or alcohol resistant foam.
Unsuitable extinguishing media	Not available.
Specific hazards arising from the chemical	Material can be slippery when wet. During fire, gases hazardous to health may be formed.
Special protective equipment and precautions for firefighters	Wear suitable protective equipment.
Fire fighting equipment/instructions	Move containers from fire area if you can do so without risk. Use water spray to cool unopened containers.
Specific methods	Use standard firefighting procedures and consider the hazards of other involved materials.
General fire hazards	No unusual fire or explosion hazards noted. This product is not flammable.
	6. Accidental release measures
Personal precautions, protective equipment and emergency procedures	Keep unnecessary personnel away. Wear appropriate protective equipment and clothing during clean-up. Use a NIOSH/MSHA approved respirator if there is a risk of exposure to dust/fume at levels exceeding the exposure limits. Local authorities should be advised if significant spillages cannot be contained. For personal protection, see section 8 of the SDS. Slippery when wet.
Methods and materials for containment and cleaning up	Stop the flow of material, if this is without risk. Collect dust using a vacuum cleaner equipped with HEPA filter. Large Spillages: Shovel the material into waste container. Avoid the generation of dusts during clean-up. Following product recovery, flush area with water.
	Small Spills: Sweep up or vacuum up spillage and collect in suitable container for disposal. For
	waste disposal, see section 13 of the SDS.
Environmental precautions	waste disposal, see section 13 of the SDS. Do not contaminate water. Avoid discharge into drains, water courses or onto the ground.
Environmental precautions	• •
Environmental precautions Precautions for safe handling	Do not contaminate water. Avoid discharge into drains, water courses or onto the ground.
	Do not contaminate water. Avoid discharge into drains, water courses or onto the ground. <i>7. Handling and storage</i> Minimize dust generation and accumulation. Provide appropriate exhaust ventilation at places where dust is formed. Material can be slippery when wet. Static electricity and formation of sparks must be prevented. Avoid release to the environment. Practice good housekeeping. Handle an open
Precautions for safe handling Conditions for safe storage, including any	Do not contaminate water. Avoid discharge into drains, water courses or onto the ground. <i>C. Handling and storage</i> Minimize dust generation and accumulation. Provide appropriate exhaust ventilation at places where dust is formed. Material can be slippery when wet. Static electricity and formation of sparks must be prevented. Avoid release to the environment. Practice good housekeeping. Handle an open container with care. Prevent electrostatic charge build-up by using common bonding and grounding techniques. To maintain product quality, do not store in heat or direct sunlight. Store in original tightly closed container. Store in a well-ventilated place. Use care in handling/storage. Store away from
Precautions for safe handling Conditions for safe storage, including any	Do not contaminate water. Avoid discharge into drains, water courses or onto the ground. <i>C. Handling and storage</i> Minimize dust generation and accumulation. Provide appropriate exhaust ventilation at places where dust is formed. Material can be slippery when wet. Static electricity and formation of sparks must be prevented. Avoid release to the environment. Practice good housekeeping. Handle an open container with care. Prevent electrostatic charge build-up by using common bonding and grounding techniques. To maintain product quality, do not store in heat or direct sunlight. Store in original tightly closed container. Store in a well-ventilated place. Use care in handling/storage. Store away from incompatible materials (see Section 10 of the SDS).
Precautions for safe handling Conditions for safe storage, including any incompatibilities Occupational exposure limits Biological limit values	Do not contaminate water. Avoid discharge into drains, water courses or onto the ground. <i>C. Handling and storage</i> Minimize dust generation and accumulation. Provide appropriate exhaust ventilation at places where dust is formed. Material can be slippery when wet. Static electricity and formation of sparks must be prevented. Avoid release to the environment. Practice good housekeeping. Handle an open container with care. Prevent electrostatic charge build-up by using common bonding and grounding techniques. To maintain product quality, do not store in heat or direct sunlight. Store in original tightly closed container. Store in a well-ventilated place. Use care in handling/storage. Store away from incompatible materials (see Section 10 of the SDS). <i>B. Exposure controls/personal protection</i> No exposure limits noted for ingredient(s). No biological exposure limits noted for the ingredient(s).
Precautions for safe handling Conditions for safe storage, including any incompatibilities Occupational exposure limits Biological limit values Exposure guidelines	Do not contaminate water. Avoid discharge into drains, water courses or onto the ground. <i>I. Handling and storage</i> Minimize dust generation and accumulation. Provide appropriate exhaust ventilation at places where dust is formed. Material can be slippery when wet. Static electricity and formation of sparks must be prevented. Avoid release to the environment. Practice good housekeeping. Handle an open container with care. Prevent electrostatic charge build-up by using common bonding and grounding techniques. To maintain product quality, do not store in heat or direct sunlight. Store in original tightly closed container. Store in a well-ventilated place. Use care in handling/storage. Store away from incompatible materials (see Section 10 of the SDS). <i>B. Exposure controls/personal protection</i> No exposure limits noted for ingredient(s). No biological exposure limits noted for the ingredient(s). No exposure standards allocated.
Precautions for safe handling Conditions for safe storage, including any incompatibilities Occupational exposure limits Biological limit values	Do not contaminate water. Avoid discharge into drains, water courses or onto the ground. <i>C. Handling and storage</i> Minimize dust generation and accumulation. Provide appropriate exhaust ventilation at places where dust is formed. Material can be slippery when wet. Static electricity and formation of sparks must be prevented. Avoid release to the environment. Practice good housekeeping. Handle an open container with care. Prevent electrostatic charge build-up by using common bonding and grounding techniques. To maintain product quality, do not store in heat or direct sunlight. Store in original tightly closed container. Store in a well-ventilated place. Use care in handling/storage. Store away from incompatible materials (see Section 10 of the SDS). <i>B. Exposure controls/personal protection</i> No exposure limits noted for ingredient(s). No biological exposure limits noted for the ingredient(s).
Precautions for safe handling Conditions for safe storage, including any incompatibilities Occupational exposure limits Biological limit values Exposure guidelines Appropriate engineering controls	Do not contaminate water. Avoid discharge into drains, water courses or onto the ground. <i>De not contaminate water.</i> Avoid discharge into drains, water courses or onto the ground. <i>De not contaminate water.</i> Avoid second sec
Precautions for safe handling Conditions for safe storage, including any incompatibilities Occupational exposure limits Biological limit values Exposure guidelines Appropriate engineering controls Individual protection measure	Do not contaminate water. Avoid discharge into drains, water courses or onto the ground. <i>J. Handling and storage</i> Minimize dust generation and accumulation. Provide appropriate exhaust ventilation at places where dust is formed. Material can be slippery when wet. Static electricity and formation of sparks must be prevented. Avoid release to the environment. Practice good housekeeping. Handle an open container with care. Prevent electrostatic charge build-up by using common bonding and grounding techniques. To maintain product quality, do not store in heat or direct sunlight. Store in original tightly closed container. Store in a well-ventilated place. Use care in handling/storage. Store away from incompatible materials (see Section 10 of the SDS). <i>B. Exposure controls/personal protection</i> No exposure limits noted for ingredient(s). No biological exposure limits noted for the ingredient(s). No exposure standards allocated. If material is ground, cut, or used in any operation which may generate dusts, use appropriate local <i>exhaust</i> ventilation to keep exposures below the recommended exposure limits. <i>s,</i> such as personal protective equipment
Precautions for safe handling Conditions for safe storage, including any incompatibilities Occupational exposure limits Biological limit values Exposure guidelines Appropriate engineering controls Individual protection measure Eye/face protection Skin protection	Do not contaminate water. Avoid discharge into drains, water courses or onto the ground. <i>L</i> Handling and storage Minimize dust generation and accumulation. Provide appropriate exhaust ventilation at places where dust is formed. Material can be slippery when wet. Static electricity and formation of sparks must be prevented. Avoid release to the environment. Practice good housekeeping. Handle an open container with care. Prevent electrostatic charge build-up by using common bonding and grounding techniques. To maintain product quality, do not store in heat or direct sunlight. Store in original tightly closed container. Store in a well-ventilated place. Use care in handling/storage. Store away from incompatible materials (see Section 10 of the SDS). <i>B</i> Exposure controls/personal protection No exposure limits noted for ingredient(s). No biological exposure limits noted for the ingredient(s). No exposure standards allocated. If material is ground, cut, or used in any operation which may generate dusts, use appropriate local exhaust ventilation to keep exposures below the recommended exposure limits. <i>s</i> such as personal protective equipment Wear safety glasses with side shields (or goggles).
Precautions for safe handling Conditions for safe storage, including any incompatibilities Occupational exposure limits Biological limit values Exposure guidelines Appropriate engineering controls Individual protection measure Eye/face protection Skin protection Hand protection	Do not contaminate water. Avoid discharge into drains, water courses or onto the ground. <i>Prevent Second </i>





General hygiene considerations

Always observe good personal hygiene measures, such as washing after handling the material and before eating, drinking, and/or smoking. Routinely wash work clothing and protective equipment to remove contaminants.

	9. Physical and chemical properties
Appearance	Powder.
Physical state	Solid.
Form	Powder.
Color	White.
Odor	Odorless.
pH	Not available.
Melting point/freezing point	Not applicable.
Initial boiling point and boiling range	Not applicable.
Flash point	Not applicable.
Evaporation rate	Not available.
Flammability (solid, gas)	Not available.
Upper/lower flammability or e	xplosive limits
Flammability limit - lower (%)	Not available.
Flammability limit - upper (%)	Not available.
Explosive limit - lower (%)	Not available.
Explosive limit - upper (%)	Not available.
Vapor pressure	Not applicable.
Vapor density	Not available.
Solubility(ies)	
Solubility (water)	Not available.
Partition coefficient (n-octanol/water)	-2
Auto-ignition temperature	Not applicable.
Decomposition temperature	Not available.
Viscosity	Not available.
Other information	
Density	0.60 - 0.90 g/cm ³
Dust explosion properties	
Kst	0 bar.m/s
St class	0
Minimum ignition energy (MIE) - dust layer	0.003 mJ
pH in aqueous solution	5 - 9 (5 g/l)
Shelf life	24 months
Specific gravity	0.6 - 0.9
	10. Stability and reactivity
Reactivity	The product is stable and non-reactive under normal conditions of use, storage and transport.
Chemical stability	Material is stable under normal conditions.
Possibility of hazardous reactions	No dangerous reaction known under conditions of normal use.
Conditions to avoid	Contact with incompatible materials.
Material name: Hydrey 3523	



Strong oxidizing agents.

No dangerous reaction known under conditions of normal use. At thermal decomposition temperatures, carbon monoxide and carbon dioxide. Nitrogen oxides (NOx). Hydrogen cyanide (hydrocyanic acid).

11. Toxicological information

Information on likely routes o	-		
Inhalation	Dust may irritate respiratory system.		
Skin contact	Dust or powder may irritate the skin.		
Eye contact	Dust may irritate the eyes.		
Ingestion	Not classifie	ed.	
Symptoms related to the physical, chemical and toxicological characteristics	Dusts may	irritate the respiratory tract, s	kin and eyes.
Information on toxicological e	ffects		
Acute toxicity			
Product	Species		Test Results
Hydrex 3523			
Acute			
Oral			
LD50	Rat		> 5000 mg/kg
Chronic			
Oral			
Presumed Non-Toxic	Dog		12 months Non-Toxic
	Rat		2 years Non-Toxic
* Estimates for product may b		•	shown.
Skin corrosion/irritation		on not possible.	
Serious eye damage/eye irritation	Classificatio	on not possible.	
Respiratory or skin sensitization	on		
Respiratory sensitization	Classification not possible.		
Skin sensitization	Classification not possible.		
Germ cell mutagenicity	No data available to indicate product or any components present at greater than 0.1% are mutagenic or genotoxic.		
Carcinogenicity	This product is not considered to be a carcinogen by IARC, ACGIH, NTP, or OSHA. Not classifiable as to carcinogenicity to humans.		
US. OSHA Specifically Reg	ulated Subs	tances (29 CFR 1910.100)	l-1050)
Not listed. Reproductive toxicity	Classificatio	n not nocsible	
• •	Classification not possible. Classification not possible.		
Specific target organ toxicity - single exposure	Classificatio	in not possible.	
Specific target organ toxicity - repeated exposure	Classificatio	Classification not possible.	
Aspiration hazard	Classificatio	on not possible.	
Chronic effects	Not expected	ed to be hazardous by WHMIS	S criteria.
Further information	This produc	t has no known adverse effe	ct on human health.
		12. Ecological inform	mation
Ecotovicity	Contains		
Ecotoxicity		to aquatic organisms.	of hazardous effects to the environment. Not expected to
Product		Species	Test Results
Hydrex 3523			
Hydrex 3523 Aquatic	LC50	Algae	> 100 mg/l, 72 hours



Fish		Species	Test Results	
11311	LC50	Rainbow Trout	> 100 mg/l, 96 hours	
* Estimates for product ma	ay be based or	n additional component data not s	shown.	
Persistence and degradabili	-	-		
Bioaccumulative potential	- ,			
Partition coefficient n-o	ctanol / wat	er (log Kow)		
1 -2				
Mobility in soil	No data available.			
Other adverse effects			.g. ozone depletion, photochemical ozone creation ming potential) are expected from this component.	
		13. Disposal consider	ations	
Disposal instructions	material local/regi related re	to drain into sewers/water suppli onal/national/international regula egulations). When your own wast d then charge to a licensed indus	ontainers at licensed waste disposal site. Do not allow thes. Dispose of contents/container in accordance with ations. Dispose of contents/container (in accordance with ewater treatment plant is not available, collect entire strial waste management professional with manifests for	
Local disposal regulations	Dispose i	n accordance with all applicable i	egulations.	
Hazardous waste code		-	cussion between the user, the producer and the wast ϵ	
Waste from residues / unused products	Dispose or residues.	disposal company. Dispose of in accordance with local regulations. Empty containers or liners may retain some prod residues. This material and its container must be disposed of in a safe manner (see: Disposal instructions). Not applicable.		
Contaminated packaging			pproved waste handling site for recycling or disposal. uct residue, follow label warnings even after container is	
		14. Transport inform	ation	
DOT				
Not regulated as dangerou	s goods.			
ΙΑΤΑ				
Not regulated as dangerou	s goods.			
IMDG				
Not regulated as dangerou	5			
-	to Not appli	cable.		
Not regulated as dangerou Transport in bulk according Annex II of MARPOL 73/78	to Not appli	cable. <i>15. Regulatory inform</i>	nation	
Not regulated as dangerou Transport in bulk according Annex II of MARPOL 73/78	to Not appli	15. Regulatory inform	ous Chemical" as defined by the OSHA Hazarc 200.	
Not regulated as dangerou Transport in bulk according Annex II of MARPOL 73/78 and the IBC Code	to Not appli This proc Commun All compo	<i>15. Regulatory inform</i> luct is not known to be a "Hazard ication Standard, 29 CFR 1910.12	lous Chemical" as defined by the OSHA Hazarc 200. Inventory List.	
Not regulated as dangerou Transport in bulk according Annex II of MARPOL 73/78 and the IBC Code US federal regulations	to Not appli This proc Commun All compo CERCLA/	15. Regulatory inform luct is not known to be a "Hazard ication Standard, 29 CFR 1910.12 onents are on the U.S. EPA TSCA	lous Chemical" as defined by the OSHA Hazarc 200. Inventory List.	
Not regulated as dangerou Transport in bulk according Annex II of MARPOL 73/78 and the IBC Code US federal regulations TSCA Section 12(b) Exp Not regulated.	to Not appli This proc Commun All compo CERCLA/	<i>15. Regulatory inform</i> Juct is not known to be a "Hazard ication Standard, 29 CFR 1910.12 onents are on the U.S. EPA TSCA SARA Hazardous Substances - No ion (40 CFR 707, Subpt. D)	lous Chemical" as defined by the OSHA Hazarc 200. Inventory List.	
Not regulated as dangerou Transport in bulk according Annex II of MARPOL 73/78 and the IBC Code US federal regulations TSCA Section 12(b) Exp Not regulated. CERCLA Hazardous Sub	to Not appli This proc Commun All compo CERCLA/	<i>15. Regulatory inform</i> Juct is not known to be a "Hazard ication Standard, 29 CFR 1910.12 onents are on the U.S. EPA TSCA SARA Hazardous Substances - No ion (40 CFR 707, Subpt. D)	lous Chemical" as defined by the OSHA Hazarc 200. Inventory List.	
Not regulated as dangerou Transport in bulk according Annex II of MARPOL 73/78 and the IBC Code US federal regulations TSCA Section 12(b) Exp Not regulated. CERCLA Hazardous Sub Not listed. US. OSHA Specifically R	to Not appli This proc Commun All compo CERCLA/ Fort Notificat	<i>15. Regulatory inform</i> Juct is not known to be a "Hazard ication Standard, 29 CFR 1910.12 onents are on the U.S. EPA TSCA SARA Hazardous Substances - No ion (40 CFR 707, Subpt. D)	lous Chemical" as defined by the OSHA Hazarc 200. Inventory List. It applicable.	
Not regulated as dangerou Transport in bulk according Annex II of MARPOL 73/78 and the IBC Code US federal regulations TSCA Section 12(b) Exp Not regulated. CERCLA Hazardous Sub Not listed. US. OSHA Specifically R Not listed.	to Not appli This proc Commun All compo CERCLA/ Fort Notificat stance List (egulated Sul	<i>15. Regulatory inform</i> luct is not known to be a "Hazaro ication Standard, 29 CFR 1910.12 onents are on the U.S. EPA TSCA SARA Hazardous Substances - No ion (40 CFR 707, Subpt. D) 40 CFR 302.4) bstances (29 CFR 1910.1001-	lous Chemical" as defined by the OSHA Hazarc 200. Inventory List. It applicable.	
Not regulated as dangerou Transport in bulk according Annex II of MARPOL 73/78 and the IBC Code US federal regulations TSCA Section 12(b) Exp Not regulated. CERCLA Hazardous Sub Not listed. US. OSHA Specifically R	to Not appli This proc Commun All compo CERCLA/ Fort Notificat stance List (egulated Sul d Reauthoriz Immedia Delayed Fire Haza	15. Regulatory inform luct is not known to be a "Hazard ication Standard, 29 CFR 1910.12 onents are on the U.S. EPA TSCA SARA Hazardous Substances - No ion (40 CFR 707, Subpt. D) 40 CFR 302.4) bstances (29 CFR 1910.1001- cation Act of 1986 (SARA) te Hazard - No Hazard - No ird - No	lous Chemical" as defined by the OSHA Hazarc 200. Inventory List. It applicable.	
Not regulated as dangerou Transport in bulk according Annex II of MARPOL 73/78 and the IBC Code US federal regulations TSCA Section 12(b) Exp Not regulated. CERCLA Hazardous Sub Not listed. US. OSHA Specifically R Not listed. Superfund Amendments an	to Not appli This proc Commun All compo CERCLA/ Fort Notificat stance List (egulated Sul d Reauthoriz Immedia Delayed Fire Haza Pressure	<i>15. Regulatory inform</i> luct is not known to be a "Hazard ication Standard, 29 CFR 1910.12 onents are on the U.S. EPA TSCA SARA Hazardous Substances - No ion (40 CFR 707, Subpt. D) 40 CFR 302.4) bstances (29 CFR 1910.1001- cation Act of 1986 (SARA) te Hazard - No Hazard - No	lous Chemical" as defined by the OSHA Hazarc 200. Inventory List. It applicable.	



SARA 313 (TRI reporting)

Not regulated.

Other federal regulations

Clean Air Act (CAA) Section 112 Hazardous Air Pollutants (HAPs) List

Not regulated.

Clean Air Act (CAA) Section 112(r) Accidental Release Prevention (40 CFR 68.130)

Not regulated.

Safe Drinking Water Act Not regulated.

(SDWA)

US state regulations

This product does not contain a chemical known to the State of California to cause cancer, birth defects or other reproductive harm.

US. California Controlled Substances. CA Department of Justice (California Health and Safety Code Section 11100)

Not listed.

US. Massachusetts RTK - Substance List

Not regulated.

- US. New Jersey Worker and Community Right-to-Know Act
- Not listed.
- US. Pennsylvania Worker and Community Right-to-Know Law Not listed.
- **US. Rhode Island RTK**

Not regulated.

US. California Proposition 65

California Safe Drinking Water and Toxic Enforcement Act of 1986 (Proposition 65): This material is not known to contain any chemicals currently listed as carcinogens or reproductive toxins.

International Inventories

Country(s) or region	Inventory name	On inventory (yes/no)*
Australia	Australian Inventory of Chemical Substances (AICS)	Yes
Canada	Domestic Substances List (DSL)	Yes
Canada	Non-Domestic Substances List (NDSL)	No
China	Inventory of Existing Chemical Substances in China (IECSC)	Yes
Europe	European Inventory of Existing Commercial Chemical Substances (EINECS)	No
Europe	European List of Notified Chemical Substances (ELINCS)	No
Japan	Inventory of Existing and New Chemical Substances (ENCS)	Yes
Korea	Existing Chemicals List (ECL)	Yes
New Zealand	New Zealand Inventory	Yes
Philippines	Philippine Inventory of Chemicals and Chemical Substances (PICCS)	Yes
United States & Puerto Rico	Toxic Substances Control Act (TSCA) Inventory	Yes

*A "Yes" indicates that all components of this product comply with the inventory requirements administered by the governing country(s) A "No" indicates that one or more components of the product are not listed or exempt from listing on the inventory administered by the governing country(s).

16. Other information, including date of preparation or last revision **Issue date** 12-08-2015

	Instability: 0
	Flammability: 0
NFPA ratings	Health: 0
Further information	HMIS® is a registered trade and service mark of the NPCA.
Version #	01

NFPA ratings





	ACGIH Documentation of the Threshold Limit Values and Biological Exposure Indices EPA: AQUIRE database HSDB® - Hazardous Substances Data Bank IARC Monographs. Overall Evaluation of Carcinogenicity National Toxicology Program (NTP) Report on Carcinogens NLM: Hazardous Substances Data Base US. IARC Monographs on Occupational Exposures to Chemical Agents Korea. Accidental Release Prevention Substances (Presidential Decree of Toxic Chemical Control Law, Executive Order No. 19203) Korea. Dangerous Substances Threshold Quantity (Presidential Decree of Dangerous Substances Safety Management Act No. 18406, Schedule 1) Korea. Harmful Substances Prohibited from Manufacturing (Presidential Decree on the Industrial Safety and Health Act (No. 13053), Article 29) Korea. Harmful Substances Requiring Permission for Manufacture or Use (Presidential Decree on the Industrial Safety and Health Act (No. 13053), Article 30) Korea. Non-Toxic Chemicals List (National Institute of Environment Research (NIER) Public Notice No. 1997-10, as amended) Korea. Observational Chemicals (Ministerial Decree of TCCL Article 6) Korea. OELs. Regulation for Permitted Concentration of Hazardous Substances (Ministry of Labor (MOL) Public Notice No. 1986-45, as amended) Korea. Prohibited Chemical Substances (TCCL Article 11)
	Korea. Regulated volatile organic compounds (VOCs) (MOE Notice No. 2001-36, March 8, 2001, as amended) Korea. Restricted Chemical Substances (TCCL Article 11) Korea. Toxic Chemical Control Law (TCCL), Existing Chemicals Inventory (KECI)
	Korea. Toxic Chemical Control Law (TCCL), pre-1997 List Korea. Toxic Chemicals (TCCL Article 10) Korea. Toxic Release Inventory (TRI) Chemicals (TCCL Article 14) Taiwan. Dangerous Materials (Rules on Hazard Communication of Dangerous Materials and Toxic Materials)
	Taiwan. Industrial Precursor Chemicals (Categories and Regulations Governing Inspection and Declaration of Industrial Precursor Chemicals, MOEA Decree No. 87, as amended) Taiwan. OELs. (Standards on Workplace Atmosphere of Dangerous and Hazardous Materials) Taiwan. Toxic Chemical Substances (TCS) (List of Toxic Chemical Substances announced by the Environmental Protection Administration) Taiwan. Toxic Materials (Rules on Hazard Communication of Dangerous Materials and Toxic
	Materials) Japan Society for Occupational Health, Recommendation of Occupational Exposure Limits JIS Z 7250: 2005 Safety data sheet for chemical products-Part 1:Content and order of sections JCIA GHS Guideline, October 2008
Disclaimer	Veolia Water Technologies is not able to anticipate all conditions under which this information and its product, or the products of other manufacturers in combination with its product, may be used. It is the user's responsibility to ensure safe conditions for handling, storage and disposal of the product, and to assume liability for loss, injury, damage or expense due to improper use and or non respect of Veolia Water Technologies' requirement.
Revision Information	Product and Company Identification: Product Review Physical & Chemical Properties: Multiple Properties HazReg Data: North America







	1. Identification
Product identifier	Hydrex 6501
Other means of identification	None.
Recommended use	Wastewater Treatment
Recommended restrictions	PROFESSIONAL USE ONLY
Manufacturer/Importer/Suppl Manufacturer	ier/Distributor information
Supplier Address	Veolia Water Technologies, Inc 913 Industrial Park Drive Vandalia, Ohio 45377
Contact Person	Hydrex Product Manager
Telephone	+1-937-890-4075
Fax e-mail	+1-937-890-5495
Global Emergency Contact	hydrex.msds@veolia.com +1-760-476-3962 (Code: 333239)
	2. Hazard(s) identification
Physical hazards	Not classified.
Health hazards	Not classified.
Environmental hazards	Not classified.
OSHA defined hazards	Not classified.
Label elements	
Hazard symbol	None.
Signal word	None.
Hazard statement	The mixture does not meet the criteria for classification.
Precautionary statement	
Prevention	Avoid forming spray/aerosol mists. Observe good industrial hygiene practices.
Response	Wash hands after handling.
Storage	Store in cool place. Protect from sunlight. Store away from incompatible materials.
Disposal	Dispose of waste and residues in accordance with local authority requirements. Dispose of contents/container to an appropriate treatment and disposal facility in accordance with applicable laws and regulations, and product characteristics at time of disposal.
Hazard(s) not otherwise classified (HNOC)	None known.
Supplemental information	None.
	3. Composition/information on ingredients
Mixtures	

Chemical name	Common name and synonyms	CAS number	%
Distillates, (petroleum), Hydrotreated Light		64742-47-8	20 - 40
Fatty alcohol alkoxylate		Mixture	2.5 - 10
Other components below reportable levels			60 - 80

*Designates that a specific chemical identity and/or percentage of composition has been withheld as a trade secret.

	4. First-aid measures
Inhalation	Move to fresh air. Call a physician if symptoms develop or persist.
Skin contact	Wash off with soap and water. Get medical attention if irritation develops and persists.
Eye contact	Rinse with water. Get medical attention if irritation develops and persists.



Ingestion Most important symptoms/effects, acute and	Rinse mouth. Do not induce vomiting without advice from poison control center. If vomiting occurs, keep head low so that stomach content doesn't get into the lungs. Diarrhea. Headache. Nausea, vomiting. Irritation of eyes and mucous membranes. Irritation of nose and throat. Skin irritation.	
delayed Indication of immediate medical attention and special treatment needed	Treat symptomatically.	
General information	Ensure that medical personnel are aware of the material(s) involved, and take precautions to protect themselves.	
	5. Fire-fighting measures	
Suitable extinguishing media	Alcohol resistant foam. Water fog. Dry chemical powder. Dry chemicals. Carbon dioxide (CO2).	
Unsuitable extinguishing media	Not available.	
Specific hazards arising from the chemical	Material can be slippery when wet. During fire, gases hazardous to health may be formed.	
Special protective equipment and precautions for firefighters	Self-contained breathing apparatus and full protective clothing must be worn in case of fire.	
Fire fighting equipment/instructions	Cool containers exposed to heat with water spray and remove container, if no risk is involved.	
Specific methods	Use standard firefighting procedures and consider the hazards of other involved materials.	
General fire hazards	No unusual fire or explosion hazards noted.	
	6. Accidental release measures	
Personal precautions, protective equipment and emergency procedures	Keep unnecessary personnel away. For personal protection, see section 8 of the SDS. Slippery when wet.	
Methods and materials for containment and cleaning up	This product is miscible in water.	
	Large Spills: Stop the flow of material, if this is without risk. Dike the spilled material, where this is possible. Absorb in vermiculite, dry sand or earth and place into containers. Following product recovery, flush area with water.	
	Small Spills: Wipe up with absorbent material (e.g. cloth, fleece). Clean surface thoroughly to remove residual contamination.	
	Never return spills to original containers for re-use. For waste disposal, see section 13 of the SDS.	
Environmental precautions	Avoid discharge into drains, water courses or onto the ground.	
	7. Handling and storage	
Precautions for safe handling	Avoid forming spray/aerosol mists. Material can be slippery when wet. Avoid prolonged or repeated contact with skin. Avoid prolonged exposure. Use only in well-ventilated areas.	
Conditions for safe storage, including any incompatibilities	Keep away from heat and sources of ignition. Store in original tightly closed container. Store away from incompatible materials (see Section 10 of the SDS).	
	8. Exposure controls/personal protection	
Occupational exposure limits		
US. NIOSH: Pocket Guide Components	to Chemical Hazards Type Value	
Distillates, (petroleum), Hydrotreated Light (CAS 64742-47-8)	TWA 100 mg/m3	
Biological limit values	No biological exposure limits noted for the ingredient(s).	
Appropriate engineering controls	Not available.	
Individual protection measure Eye/face protection	s, such as personal protective equipment Wear safety glasses with side shields (or goggles) and a face shield. Chemical goggles and face shield are recommended.	
Skin protection		
Hand protection	Chemical resistant gloves.	
Material name: Hydrex 6501		



Other

Respiratory protection

Chemical resistant gloves.

mists.

Not available.

Thermal hazards



Always observe good personal hygiene measures, such as washing after handling the material and

temperatures, carbon monoxide and carbon dioxide and Hydrogen chloride. Nitrogen oxides (NOx).

In case of insufficient ventilation, wear suitable respiratory equipment. Avoid forming spray/aerosol

General hygiene considerations

before eating, drinking, and/or smoking. Routinely wash work clothing and protective equipment to remove contaminants.

	9. Physical and chemical properties
Appearance	Viscous
Physical state	Liquid.
Form	Liquid.
Color	Milky
Odor	Aliphatic.
рН	Not available.
Melting point/freezing point	Not applicable. / < 41 °F (< 5 °C)
Initial boiling point and boiling range	Not available.
Flash point	Not applicable.
Evaporation rate	Not available.
Flammability (solid, gas)	Not available.
Upper/lower flammability or e	-
Flammability limit - lower (%)	Not available.
Flammability limit - upper (%)	Not available.
Explosive limit - lower (%)	Not available.
Explosive limit - upper (%)	Not available.
Vapor pressure	2.3 kPa @ 20°C
Vapor density	Not available.
Solubility(ies)	
Solubility (water)	Not available.
Partition coefficient (n-octanol/water)	Not available.
Auto-ignition temperature	Not available.
Decomposition temperature	Not available.
Viscosity	1200 cP
Other information	
Density	1.05 g/cm ³
pH in aqueous solution	5 - 8
Specific gravity	1 - 1.1
	10. Stability and reactivity
Reactivity	The product is stable and non-reactive under normal conditions of use, storage and transport.
Chemical stability	Material is stable under normal conditions.
Possibility of hazardous reactions	Not available.
Conditions to avoid	Contact with incompatible materials. None under normal conditions.
Incompatible materials	Strong oxidizing agents. Oxidizing agents.
Hazardous decomposition	No dangerous reaction known under conditions of normal use. At thermal decomposition

Material name: Hydrex 6501 2983 Version #: 01 Issue date: 05-28-2015 SDS US

products



11. Toxicological information

Information on likely routes of exposure		
Inhalation	Prolonged inhalation may be harmful.	
Skin contact	No adverse effects due to skin contact are expected.	
Eye contact	Direct contact with eyes may cause temporary irritation.	
Ingestion	Expected to be a low ingestion hazard.	
Symptoms related to the physical, chemical and toxicological characteristics	Diarrhea. Headache. Nausea, vomiting. Irritation of eyes and mucous membranes. Irritation of nose and throat. Skin irritation.	

Information on toxicological effects

Acute toxicity

Species	Test Results	
Rat	19804 mg/m3, 4 hours estimated	
Rat	10000 mg/kg estimated	
Rat	> 5000 mg/kg	
	Rat	

* Estimates for product may be based on additional component data not shown.

Estimates for product may b	be based on additional component data not shown.	
Skin corrosion/irritation	Prolonged skin contact may cause temporary irritation.	
Serious eye damage/eye irritation	Direct contact with eyes may cause temporary irritation.	
Respiratory or skin sensitization	n	
Respiratory sensitization	Not a respiratory sensitizer.	
Skin sensitization	This product is not expected to cause skin sensitization.	
Germ cell mutagenicity	No data available to indicate product or any components present at greater than 0.1% are mutagenic or genotoxic.	
Carcinogenicity	This product is not considered to be a carcinogen by IARC, ACGIH, NTP, or OSHA.	
US. OSHA Specifically Reg	ulated Substances (29 CFR 1910.1001-1050)	
Not listed.		
Reproductive toxicity	This product is not expected to cause reproductive or developmental effects.	
Specific target organ toxicity - single exposure	Not classified.	
Specific target organ toxicity - repeated exposure	Not classified.	
Aspiration hazard	Not an aspiration hazard.	
Chronic effects	Prolonged inhalation may be harmful.	
Further information	This product has no known adverse effect on human health.	
	12. Ecological information	
Ecotoxicity	The product is not classified as environmentally hazardous. However, this does not exclude the possibility that large or frequent spills can have a harmful or damaging effect on the environment.	

	F	· · · · · J· · · · · · · · · · · · ·	· · · · · · · · · · · · · · · · · · ·
Product		Species	Test Results
Hydrex 6501			
Aquatic			
Algae	IC50	Algae	> 100 mg/l, 72 hours
Crustacea	LC50	Daphnia	> 100 mg/l, 48 hours
Fish	LC50	Danio (Danio)	> 100 mg/l, 96 hours

* Estimates for product may be based on additional component data not shown.

Persistence and degradability No data is available on the degradability of this product.

Bioaccumulative potential

Mobility in soil

No data available.



Other adverse effects

No other adverse environmental effects (e.g. ozone depletion, photochemical ozone creation potential, endocrine disruption, global warming potential) are expected from this component.

13. Disposal considerations		
Disposal instructions	Collect and reclaim or dispose in sealed containers at licensed waste disposal site.	
Local disposal regulations	tions Dispose in accordance with all applicable regulations.	
Hazardous waste code	The waste code should be assigned in discussion between the user, the producer and the waste disposal company.	
Waste from residues / unused products	Dispose of in accordance with local regulations. Empty containers or liners may retain some product residues. This material and its container must be disposed of in a safe manner (see: Disposal instructions).	
Contaminated packaging Empty containers should be taken to an approved waste handling site for recycling or dispose Since emptied containers may retain product residue, follow label warnings even after containers emptied.		
14. Transport information		

DOT

Not regulated as dangerous goods.

ΙΑΤΑ

Not regulated as dangerous goods.

IMDG

Not regulated as dangerous goods.

Transport in bulk according to Not established. Annex II of MARPOL 73/78 and the IBC Code

	15. Regulatory information
US federal regulations	All components are on the U.S. EPA TSCA Inventory List. This product is not known to be a "Hazardous Chemical" as defined by the OSHA Hazarc Communication Standard, 29 CFR 1910.1200.
TSCA Section 12(b) Expor	t Notification (40 CFR 707, Subpt. D)
Not regulated.	
CERCLA Hazardous Subst	ance List (40 CFR 302.4)
Not listed.	
US. OSHA Specifically Reg Not listed.	Julated Substances (29 CFR 1910.1001-1050)
Superfund Amendments and	Reauthorization Act of 1986 (SARA)
Hazard categories	Immediate Hazard - No Delayed Hazard - No Fire Hazard - No Pressure Hazard - No Reactivity Hazard - No
SARA 302 Extremely haza	irdous substance
Not listed.	
SARA 311/312 Hazardous chemical	No
SARA 313 (TRI reporting) Not regulated.	
Other federal regulations	
Clean Air Act (CAA) Section	on 112 Hazardous Air Pollutants (HAPs) List
Not regulated.	
5	on 112(r) Accidental Release Prevention (40 CFR 68.130)
Not regulated.	
Safe Drinking Water Act (SDWA)	Not regulated.
US state regulations	WARNING: This product contains a chemical known to the State of California to cause cancer: Residual acrylamide.
US. California Control 11100)	led Substances. CA Department of Justice (California Health and Safety Code Section
Mark Patro	

Not listed.



US. Massachusetts RTK - Substance List

Distillates, (petroleum), Hydrotreated Light (CAS 64742-47-8)

US. New Jersey Worker and Community Right-to-Know Act

- Distillates, (petroleum), Hydrotreated Light (CAS 64742-47-8) US. Pennsylvania Worker and Community Right-to-Know Law
- Distillates, (petroleum), Hydrotreated Light (CAS 64742-47-8) US. Rhode Island RTK

Not regulated.

US. California Proposition 65

WARNING: This product contains a chemical known to the State of California to cause cancer and birth defects or other reproductive harm.

International Inventories

Country(s) or region	Inventory name	On inventory (yes/no)*
Australia	Australian Inventory of Chemical Substances (AICS)	Yes
Canada	Domestic Substances List (DSL)	Yes
Canada	Non-Domestic Substances List (NDSL)	No
China	Inventory of Existing Chemical Substances in China (IECSC)	Yes
Europe	European Inventory of Existing Commercial Chemical Substances (EINECS)	No
Europe	European List of Notified Chemical Substances (ELINCS)	No
Japan	Inventory of Existing and New Chemical Substances (ENCS)	No
Korea	Existing Chemicals List (ECL)	Yes
New Zealand	New Zealand Inventory	Yes
Philippines	Philippine Inventory of Chemicals and Chemical Substances (PICCS)	Yes
United States & Puerto Rico	Toxic Substances Control Act (TSCA) Inventory	Yes

*A "Yes" indicates that all components of this product comply with the inventory requirements administered by the governing country(s)

A "No" indicates that one or more components of the product are not listed or exempt from listing on the inventory administered by the governing country(s).

16. Oth	ner information, including date of preparation or last revision
Issue date	05-28-2015
Version #	01
NFPA ratings	Health: 2 Flammability: 0 Instability: 0
NFPA ratings	200
Disclaimer	Veolia Water Technologies is not able to anticipate all conditions under which this information and its product, or the products of other manufacturers in combination with its product, may be used. It is the user's responsibility to ensure safe conditions for handling, storage and disposal of the product, and to assume liability for loss, injury, damage or expense due to improper use and or no respect of Veolia Water Technologies' requirement.
Revision Information	Product and Company Identification: Product Review Composition / Information on Ingredients: Disclosure Overrides Physical & Chemical Properties: Multiple Properties Regulatory Information: United States HazReg Data: North America GHS: Classification





SAFETY DATA SHEET

	1. Identification		
Product identifier	Hydrex 6509		
Other means of identification	None.		
Recommended use	Wastewater Flocculant		
Recommended restrictions	PROFESSIONAL USE ONLY		
Manufacturer/Importer/Suppl	ier/Distributor information		
Manufacturer			
Supplier Address	Veolia Water Technologies, Inc 913 Industrial Park Drive		
	Vandalia, Ohio 45377		
Contact Person	Hydrex Product Manager		
Telephone	+1-937-890-4075		
Fax e-mail	+1-937-890-5495 hydrex.msds@veolia.com		
Global Emergency	+1-760-476-3962 (Code: 333239)		
Contact			
	2. Hazard(s) identificati	on	
Physical hazards	Not classified.		
Health hazards	Acute toxicity, inhalation	Category 4	
incartif hazarda	Serious eye damage/eye irritation	Category 2B	
Environmental haranda	Specific target organ toxicity, single exposure	Category 3 narcotic effects	
Environmental hazards	Not classified.		
OSHA defined hazards	Not classified.		
Signal word	Warning		
Hazard statement	Causes eye irritation. Harmful if inhaled. May o	cause drowsiness or dizzines	SS.
Precautionary statement			
Prevention	Avoid forming spray/aerosol mists. Avoid breathing mist or vapor. Wash hands thoroughly after handling. Use only outdoors or in a well-ventilated area.		
Response	If inhaled: Remove person to fresh air and keep comfortable for breathing. If in eyes: Rinse cautiously with water for several minutes. Remove contact lenses, if present and easy to do. Continue rinsing. Call a poison center/doctor/paramedic/ if you feel unwell. If eye irritation persists: Get medical advice/attention.		
Storage	Store in cool place. Store in a well-ventilated place. Keep container tightly closed. Store locked up. Protect from sunlight.		
Disposal	Dispose of contents/container to an appropriate treatment and disposal facility in accordance with applicable laws and regulations, and product characteristics at time of disposal.		
Hazard(s) not otherwise classified (HNOC)	None known.		
Supplemental information	4% of the mixture consists of component(s) or	f unknown acute inhalation	toxicity.
	3. Composition/information on i	ngredients	
Mixtures			
Chemical name	Common name and synonyms	CAS number	%
Distillates, (petroleum),		64742-47-8	20 - 40
Hydrotreated Light			



Chemical name	Common name and synonyms	CAS number	%
ALCOHOLS, (C=12-14)-SECONDARY, ETHOXYLATED		84133-50-6	1 - 2.5
ALCOHOLS, C10-16, ETHOXYLATED		68002-97-1	1 - 2.5
Other components below reportable levels	5		60 - 80

*Designates that a specific chemical identity and/or percentage of composition has been withheld as a trade secret.

	4. First-aid measures	
Inhalation	Remove victim to fresh air and keep at rest in a position comfortable for breathing. Oxygen or	
Chin service at	artificial respiration if needed. Call a POISON CENTER or doctor/physician if you feel unwell.	
Skin contact	Wash off with soap and water. Get medical attention if irritation develops and persists.	
Eye contact	Immediately flush eyes with plenty of water for at least 15 minutes. Remove contact lenses, if present and easy to do. Continue rinsing. Get medical attention if irritation develops and persists.	
Ingestion	Rinse mouth. Do not induce vomiting without advice from poison control center. If vomiting occurs, keep head low so that stomach content doesn't get into the lungs. Get medical attention if symptoms occur.	
Most important symptoms/effects, acute and delayed	May cause drowsiness and dizziness. Headache. Nausea, vomiting. Irritation of eyes. Exposed individuals may experience eye tearing, redness, and discomfort.	
Indication of immediate medical attention and special treatment needed	Provide general supportive measures and treat symptomatically. Keep victim warm. Keep victim under observation. Symptoms may be delayed.	
General information	Ensure that medical personnel are aware of the material(s) involved, and take precautions to protect themselves.	
	5. Fire-fighting measures	
Suitable extinguishing media	Powder. Alcohol resistant foam. Dry chemicals. Carbon dioxide (CO2).	
Unsuitable extinguishing media	Not available.	
Specific hazards arising from the chemical	Material can be slippery when wet. During fire, gases hazardous to health may be formed.	
Special protective equipment and precautions for firefighters	Self-contained breathing apparatus and full protective clothing must be worn in case of fire.	
Fire fighting equipment/instructions	Cool containers exposed to heat with water spray and remove container, if no risk is involved.	
Specific methods	Use standard firefighting procedures and consider the hazards of other involved materials.	
General fire hazards	No unusual fire or explosion hazards noted.	
	6. Accidental release measures	
Personal precautions, protective equipment and emergency procedures	Keep unnecessary personnel away. Keep people away from and upwind of spill/leak. Wear appropriate protective equipment and clothing during clean-up. Avoid inhalation of vapors and spray mists. Do not touch damaged containers or spilled material unless wearing appropriate protective clothing. Ensure adequate ventilation. Local authorities should be advised if significant spillages cannot be contained. For personal protection, see section 8 of the SDS. Slippery when wet.	
Methods and materials for containment and cleaning up	Large Spills: Stop the flow of material, if this is without risk. Use water spray to reduce vapors or divert vapor cloud drift. Dike the spilled material, where this is possible. Absorb in vermiculite, dry sand or earth and place into containers. Following product recovery, flush area with water.	
	Small Spills: Wipe up with absorbent material (e.g. cloth, fleece). Clean surface thoroughly to remove residual contamination.	
Environmental precautions	Never return spills to original containers for re-use. For waste disposal, see section 13 of the SDS. Avoid discharge into drains, water courses or onto the ground.	
•	7. Handling and storage	
Procentions for cafe handling		
Precautions for safe handling	Avoid forming spray/aerosol mists. Material can be slippery when wet. Avoid inhalation of vapors and spray mists. Avoid contact with eyes. Avoid prolonged or repeated contact with skin. Avoid prolonged exposure. Use only outdoors or in a well-ventilated area. Wear appropriate personal protective equipment. Observe good industrial hygiene practices.	



Keep away from heat and sources of ignition. Store in original tightly closed container. Store in a well-ventilated place. Store away from incompatible materials (see Section 10 of the SDS).

8. Exposure controls/personal protection			
Occupational exposure limits			
US. NIOSH: Pocket Guide Components	to Chemical Hazards Type	Value	
Distillates, (petroleum), Hydrotreated Light (CAS 64742-47-8)	TWA	100 mg/m3	
Biological limit values	No biological exposure limits noted	for the ingredient(s).	
Appropriate engineering controls	Good general ventilation (typically 10 air changes per hour) should be used. Ventilation rates shou be matched to conditions. If applicable, use process enclosures, local exhaust ventilation, or other engineering controls to maintain airborne levels below recommended exposure limits. If exposure limits have not been established, maintain airborne levels to an acceptable level. Provide eyewash station.		
Individual protection measur	es, such as personal protective eq	uipment	
Eye/face protection	Wear safety glasses with side shields (or goggles) and a face shield. Chemical goggles and face shield are recommended.		
Skin protection			
Hand protection	Chemical resistant gloves.		
Other	Wear suitable protective clothing. Chemical resistant gloves.		
Respiratory protection	In case of insufficient ventilation, wear suitable respiratory equipment. Avoid forming spray/aeroso mists.		
Thermal hazards	Wear appropriate thermal protective clothing, when necessary.		

Always observe good personal hygiene measures, such as washing after handling the material and before eating, drinking, and/or smoking. Routinely wash work clothing and protective equipment to remove contaminants.

9. Physical and chemical properties			
Appearance	Opaque Milky.		
Physical state	Liquid.		
Form	Liquid.		
Color	White.		
Odor	Hydrocarbon-like.		
рН	7 - 9		
Melting point/freezing point	< -0.4 °F (< -18 °C)		
Initial boiling point and boiling range	212 - 500 °F (100 - 260 °C)		
Flash point	> 201.2 °F (> 94.0 °C)		
Evaporation rate	< 1		
Flammability (solid, gas)	Not applicable.		
Upper/lower flammability or explosive limits			
Flammability limit - lower (%)	Not available.		
Flammability limit - upper (%)	Not available.		
Explosive limit - lower (%)	Not available.		
Explosive limit - upper (%)	Not available.		
Vapor pressure	0 hPa		
Vapor density	Not available.		

ų į

General hygiene considerations



Solubility(ies) Solubility (water)	Not available.		
Partition coefficient	Not available.		
(n-octanol/water)			
Auto-ignition temperature	Not available.		
Decomposition temperature	Not available.		
Viscosity	Not available.		
Other information			
Density	1.05 g/cm3		
Percent volatile	50 - 60		
Specific gravity	1.05		
	10. Stability and reactivity	/	
Reactivity	The product is stable and non-reactive under nor	mal conditions of use, storage and transport.	
Chemical stability	Material is stable under normal conditions.		
Possibility of hazardous reactions	No dangerous reaction known under conditions o	f normal use.	
Conditions to avoid	Heat, flames and sparks. Avoid temperatures exc materials.	eeding the flash point. Contact with incompatible	
Incompatible materials	Strong oxidizing agents.		
Hazardous decomposition products	No dangerous reaction known under conditions o oxides.	f normal use. Nitrogen compounds. Carbon	
	11. Toxicological information	on	
Information on likely routes o			
Inhalation	Harmful if inhaled. May cause drowsiness and diz	zziness. Headache. Nausea, vomiting	
Skin contact	No adverse effects due to skin contact are expect	ted.	
Eye contact	Causes eye irritation.		
Ingestion	Expected to be a low ingestion hazard.		
Symptoms related to the physical, chemical and toxicological characteristics	Headache. May cause drowsiness and dizziness. Nausea, vomiting. Irritation of eyes. Exposed individuals may experience eye tearing, redness, and discomfort.		
Information on toxicological e	ffects		
Acute toxicity	Harmful if inhaled. Narcotic effects.		
Product	Species	Test Results	
Hydrex 6509			
Acute			
Dermal			
LD50	Rabbit	> 2000 mg/kg	
Inhalation			
LC50	Rat	> 20 mg/l/4h	
Oral			
LD50	Rat	> 5000 mg/kg	
* Estimates for product may b	be based on additional component data not shown.		
Skin corrosion/irritation	Prolonged skin contact may cause temporary irrit	ation.	
Serious eye damage/eye irritation	Causes eye irritation.		
Respiratory or skin sensitizati	on		
Respiratory sensitization	Not a respiratory sensitizer.		
Skin sensitization	This product is not expected to cause skin sensiti	ization.	
Germ cell mutagenicity	No data available to indicate product or any components present at greater than 0.1% are mutagenic or genotoxic.		
Carcinogenicity	This product is not considered to be a carcinogen by IARC, ACGIH, NTP, or OSHA.		
US. OSHA Specifically Reg	ulated Substances (29 CFR 1910.1001-1050)		
Not listed.	-		
Reproductive toxicity			
	This product is not expected to cause reproductiv	ve or developmental effects.	
Material name: Hydrex 6509 3131 Version #: 01 Issue date:		ve or developmental effects.	



Specific target organ toxicity	May cause drowsiness and dizziness.			
 single exposure Specific target organ toxicity 	Not classified.	Not classified		
- repeated exposure	Not classifica.	NOT Classified.		
Aspiration hazard	Not an aspirat	ion hazard.		
Chronic effects	Prolonged inh	alation may be harmful.		
	:	2. Ecological information		
Ecotoxicity		The product is not classified as environmentally hazardous. However, this does not exclude the possibility that large or frequent spills can have a harmful or damaging effect on the environment.		
Product		Species	Test Results	
Hydrex 6509				
Aquatic				
Algae	IC50	Green algae (Chlamydomonas variabilis)		
Crustacea	EC50	Daphnia	> 100 mg/l, 48 hours	
Fish	LC50	Zebra danio (Danio rerio)	> 100 mg/l, 96 hours	
* Estimates for product may l	be based on add	itional component data not shown.		
		ilable on the degradability of this product.		
Bioaccumulative potential				
Mobility in soil	No data availa	ible.		
Other adverse effects		rse environmental effects (e.g. ozone deplocrine disruption, global warming potentia		
	1	3. Disposal considerations		
Disposal instructions		claim or dispose in sealed containers at lice ainer in accordance with local/regional/nat		
Local disposal regulations	Dispose in accordance with all applicable regulations.			
Hazardous waste code	The waste code should be assigned in discussion between the user, the producer and the waste disposal company.			
Waste from residues / unused products		Dispose of in accordance with local regulations. Empty containers or liners may retain some product residues. This material and its container must be disposed of in a safe manner (see: Disposal instructions).		
Contaminated packaging		ers should be taken to an approved waste containers may retain product residue, fo	handling site for recycling or disposal. llow label warnings even after container is	
		14. Transport information		
DOT				
Not regulated as dangerous g	joods.			
ΙΑΤΑ				
Not regulated as dangerous g	joods.			
IMDG				
Not regulated as dangerous g				
Transport in bulk according to Annex II of MARPOL 73/78	 Not establishe 	d.		

and the IBC Code

15. Regulatory information

US federal regulations

This product is a "Hazardous Chemical" as defined by the OSHA Hazard Communication Standard, 29 CFR 1910.1200.

TSCA Section 12(b) Export Notification (40 CFR 707, Subpt. D)

Not regulated.

CERCLA Hazardous Substance List (40 CFR 302.4)

Not listed.

US. OSHA Specifically Regulated Substances (29 CFR 1910.1001-1050)

Not listed.



Superfund Amendments and Reauthorization Act of 1986 (SARA)

Hazard categories

Immediate Hazard - Yes Delayed Hazard - No Fire Hazard - No Pressure Hazard - No Reactivity Hazard - No

SARA 302 Extremely hazardous substance

Not listed.

SARA 311/312 Yes Hazardous chemical

SARA 313 (TRI reporting)

Not regulated.

Other federal regulations

Clean Air Act (CAA) Section 112 Hazardous Air Pollutants (HAPs) List

Not regulated.

Clean Air Act (CAA) Section 112(r) Accidental Release Prevention (40 CFR 68.130)

Not regulated.

Safe Drinking Water Act Not regulated. (SDWA)

US state regulations

US. California Controlled Substances. CA Department of Justice (California Health and Safety Code Section 11100) Not listed.

US. Massachusetts RTK - Substance List

Distillates, (petroleum), Hydrotreated Light (CAS 64742-47-8)

- US. New Jersey Worker and Community Right-to-Know Act Distillates, (petroleum), Hydrotreated Light (CAS 64742-47-8)
- US. Pennsylvania Worker and Community Right-to-Know Law

Distillates, (petroleum), Hydrotreated Light (CAS 64742-47-8)

US. Rhode Island RTK

Not regulated.

US. California Proposition 65

California Safe Drinking Water and Toxic Enforcement Act of 1986 (Proposition 65): This material is not known to contain any chemicals currently listed as carcinogens or reproductive toxins.

International Inventories

Country(s) or region	Inventory name	On inventory (yes/no)*
Australia	Australian Inventory of Chemical Substances (AICS)	Yes
Canada	Domestic Substances List (DSL)	Yes
Canada	Non-Domestic Substances List (NDSL)	No
China	Inventory of Existing Chemical Substances in China (IECSC)	Yes
Europe	European Inventory of Existing Commercial Chemical Substances (EINECS)	No
Europe	European List of Notified Chemical Substances (ELINCS)	No
Japan	Inventory of Existing and New Chemical Substances (ENCS)	No
Korea	Existing Chemicals List (ECL)	Yes
New Zealand	New Zealand Inventory	Yes
Philippines	Philippine Inventory of Chemicals and Chemical Substances (PICCS)	Yes
United States & Puerto Rico	Toxic Substances Control Act (TSCA) Inventory	Yes

*A "Yes" indicates that all components of this product comply with the inventory requirements administered by the governing country(s) A "No" indicates that one or more components of the product are not listed or exempt from listing on the inventory administered by the governing country(s).

	16. Other information, including date of preparation or last revision
Issue date	07-29-2015
Version #	01
NFPA ratings	Health: 2 Flammability: 1 Instability: 0



MATERIAL SAFETY DATA SHEET

Hydrex

1. Product and Company Identification

Material name	Hydrex 2982
Version #	02
Issue date	02-23-2012
Revision date	09-27-2012
Supersedes date	02-23-2012
CAS #	Mixture
Product use	Cooling water treatment
Manufacturer	
Supplier Address	I. Kruger 401 Harrison Oaks Blvd. Suite 100 Cary, NC 27513
Contact Person	Hydrex Product Manager
Telephone Fax e-mail Global Emergency Contact	888-578-4378 919-677-0082 krugerinchydrex@veoliawater.com 1-760-476-3962 (Code:333239)
2. Hazards identification	
Emergency overview	Health injuries are not known or expected under normal use.

Emergency overview	Health injuries are not known or expected under normal use.
OSHA regulatory status	This product is considered not hazardous under 29 CFR 1910.1200 (Hazard Communication).
Potential health effects	
Routes of exposure	Not applicable.
Eyes	Health injuries are not known or expected under normal use.
Skin	Health injuries are not known or expected under normal use.
Inhalation	Health injuries are not known or expected under normal use.
Ingestion	Health injuries are not known or expected under normal use.
Potential environmental effects	May cause long-term adverse effects in the environment.

3. Composition / Information on Ingredients

The manufacturer lists no ingredients as hazardous according to OSHA 29 CFR 1910.1200.

4. First Aid Measures

First aid procedures	
Eye contact	Rinse with water. Get medical attention if irritation develops and persists.
Skin contact	Rinse skin with water/shower. Get medical attention if irritation develops and persists.
Inhalation	If breathing is difficult, remove to fresh air and keep at rest in a position comfortable for breathing. Call a physician if symptoms develop or persist.
Ingestion	Rinse mouth. If ingestion of a large amount does occur, call a poison control center immediately.
General advice	If you feel unwell, seek medical advice (show the label where possible).

5. Fire Fighting Measures

Flammable properties	The product is not flammable. No unusual fire or explosion hazards noted.
----------------------	---



Extinguishing media	
Suitable extinguishing media	Water fog. Dry chemical, CO2, sand, earth, water spray or regular foam.
Fire fighting equipment/instructions	Not available.
6. Accidental Release Me	asures
Personal precautions	Keep unnecessary personnel away. Local authorities should be advised if significant spillages cannot be contained.
Environmental precautions	Prevent further leakage or spillage if safe to do so. Do not contaminate water.
Methods for containment	Stop the flow of material, if this is without risk. Dike the spilled material, where this is possible.
Methods for cleaning up	Should not be released into the environment.
	Large Spills: Stop the flow of material, if this is without risk. Dike the spilled material, where this is possible. Absorb in vermiculite, dry sand or earth and place into containers. Following product recovery, flush area with water.
	Small Spills: Wipe up with absorbent material (e.g. cloth, fleece). Clean surface thoroughly to remove residual contamination.
	Never return spills in original containers for re-use. For waste disposal, see section 13 of the MSDS.
7. Handling and Storage	
Handling	Avoid release to the environment. Handle and open container with care. Handle an open container with care.
Storage	Use care in handling/storage.

8. Exposure Controls / Personal Protection

Personal protective equipment

Skin protection	Normal work clothing (long sleeved shirts and long pants) is recommended.
Respiratory protection	No personal respiratory protective equipment normally required.
General hygiene considerations	Handle in accordance with good industrial hygiene and safety practice.

9. Physical & Chemical Properties

Physical state	Liquid.
Form	Liquid.
Color	Opaque. White.
Odor	Slight
рН	6.7 - 7.3
Boiling point	212 °F (100 °C)
Melting point/Freezing point	32 °F (0 °C)
Solubility (water)	Complete
Other data	
Density	0.95 - 1.05 g/cm3
Other data	

10. Chemical Stability & Reactivity Information

Chemical stability	Material is stable under normal conditions.
Conditions to avoid	None under normal conditions.
Incompatible materials	Not available.
Hazardous decomposition products	No hazardous decomposition products are known.



11. Toxicological Information

Carcinogenicity	This product is not considered to be a carcinogen by IARC, ACGIH, NTP, or OSHA.
Further information	This product has no known adverse effect on human health.

12. Ecological Information

Ecotoxicological data			
Product		Species	Test Results
Hydrex 2982 (Mixture)			
Fish	LC50	Fish	>= 900 mg/l, 96 hours, calculated

* Estimates for product may be based on additional component data not shown.

Ecotoxicity	Contains a substance which causes risk of hazardous effects to the environment.
Environmental effects	An environmental hazard cannot be excluded in the event of unprofessional handling or disposal.
Persistence and degradability	Not available.

13. Disposal Considerations

Disposal instructions	Collect and reclaim or dispose in sealed containers at licensed waste disposal site. Do not allow this material to drain into sewers/water supplies. This product, in its present state, when discarded or disposed of, is not a hazardous waste according to Federal regulations (40 CFR 261.4 (b)(4)). Under RCRA, it is the responsibility of the user of the product to determine, at the time of disposal, whether the product meets RCRA criteria for hazardous waste. Dispose in accordance with all applicable regulations.	
Waste from residues / unused products	Not applicable.	
Contaminated packaging	Empty containers should be taken to an approved waste handling site for recycling or disposal.	

14. Transport Information

DOT

Not regulated as dangerous goods.

IATA

Not regulated as dangerous goods.

IMDG

Not regulated as dangerous goods.

15. Regulatory Information

US federal regulations

This product is not known to be a "Hazardous Chemical" as defined by the OSHA Hazarc Communication Standard, 29 CFR 1910.1200. CERCLA/SARA Hazardous Substances - Not applicable.

Drug Enforcement Administration (DEA). List 2, Essential Chemicals (21 CFR 1310.02(b) and 1310.04(f)(2)

Not regulated.

DEA Essential Chemical Code Number

Not regulated.

Drug Enforcement Administration (DEA). List 1 & 2 Exempt Chemical Mixtures (21 CFR 1310.12(c))

Not regulated.

DEA Exempt Chemical Mixtures Code Number

Not regulated.

CERCLA (Superfund) reportable quantity

None



Superfund Amendments and Reauthorization Act of 1986 (SARA)

Superfund Amendments and R	eauthorization Act of 1986 (SARA)	
Hazard categories	Immediate Hazard - No Delayed Hazard - No Fire Hazard - No Pressure Hazard - No Reactivity Hazard - No	
Section 302 extremely hazardous substance	Νο	
Section 311 hazardous chemical	Νο	
Inventory status		
Country(s) or region	Inventory name 0	On inventory (yes/no)*
Australia	Australian Inventory of Chemical Substances (AICS)	No
Canada	Domestic Substances List (DSL)	No
Canada	Non-Domestic Substances List (NDSL)	No
China	Inventory of Existing Chemical Substances in China (IECSC)	Yes
Europe	European Inventory of Existing Commercial Chemical Substances (EINECS)	No
Europe	European List of Notified Chemical Substances (ELINCS)	No
Japan	Inventory of Existing and New Chemical Substances (ENCS)	No
Korea	Existing Chemicals List (ECL)	No
New Zealand	New Zealand Inventory	Yes
Philippines	Philippine Inventory of Chemicals and Chemical Substances (PICCS)	Yes
United States & Puerto Rico	Toxic Substances Control Act (TSCA) Inventory	No
*A "Yes" indicates that all compor	nents of this product comply with the inventory requirements administered by the go	overning country(s)
State regulations	This product does not contain a chemical known to the State of California defects or other reproductive harm.	to cause cancer, birth
16. Other Information		
Further information	HMIS® is a registered trade and service mark of the NPCA.	
HMIS® ratings	Health: 1 Flammability: 0 Physical hazard: 0	
NFPA ratings	Health: 1 Flammability: 0 Instability: 0	
Disclaimer	The information in the sheet was written based on the best knowledge and experience currently available. Veolia Water Solutions & Technologies is not able to anticipate all conditions under which this information and its product, or the products of other manufacturers in combination with its product, may be used. It is the user's responsibility to ensure safe conditions for handling, storage and disposal of the product, and to assume liability for loss, injury, damage or expense due to improper use and or non respect of Veolia Water Solutions & Technologies' requirement.	
This data sheet contains changes from the previous version in section(s):	Product and Company Identification: Product Review Handling and Storage: Handling Physical & Chemical Properties: Multiple Properties Physical & Chemical Properties: Color Physical & Chemical Properties: Form Physical & Chemical Properties: Odor	





Disclaimer	Veolia Water Technologies is not able to anticipate all conditions under which this information and its product, or the products of other manufacturers in combination with its product, may be used. It is the user's responsibility to ensure safe conditions for handling, storage and disposal of the product, and to assume liability for loss, injury, damage or expense due to improper use and or non respect of Veolia Water Technologies' requirement.
Revision Information	Product and Company Identification: Product Review Composition / Information on Ingredients: Disclosure Overrides Toxicological Information: Toxicological Data Regulatory Information: United States GHS: Classification





Univar USA Inc Material Safety Data Sheet

MSDS No:	62614
Version No:	005 2006-09-06
Order No:	

Univar USA Inc., 17425 NE Union Hill Rd., Redmond WA 98052 (425) 889 3400

Emergency Assistance

For emergency assistance involving chemicals call Chemtrec - (800) 424-9300

UNIVAR USA INC. ISSUE DATE:2006-08-09 Annotation:

The Version Date and Number for this MSDS is : 09/06/2006 - #005 PRODUCT NAME: HYDROGEN PEROXIDE, 50% (ALL GRADES) 62614 MSDS NUMBER: DATE ISSUED: 08/09/2006 SUPERSEDES: 10/12/2004 ISSUED BY: 008782 Material Safety Data Sheet Distributor: UNIVAR USA, INC. 17425 NE Union Hill Road Redmond WA 98052 425-889-3400 Product Name HYDROGEN PEROXIDE, 50% (ALL GRADES) Product Synonym(s) Chemical Family Peroxide Chemical Formula H202 Chemical Name Hydrogen Peroxide Solution, 50% EPA Reg Num Product Use 2 COMPOSITION / INFORMATION ON INGREDIENTS Ingredient Name CAS RegistryNumber Typical % OSHA Hydrogen peroxide 7722-84-1 50% Υ Water 7732-18-5 50% Ν The substance(s) marked with a "Y" in the OSHA column, are identified as hazardous chemicals according to the criteria of the OSHA Hazard Communication Standard (29 CFR 1910.1200) This material is classified as hazardous under Federal OSHA regulation. The components of this product are all on the TSCA Inventory list.

3 HAZARDS IDENTIFICATION

Emergency Overview

UNIVAR USA INC. ISSUE DATE:2006-08-09

MSDS NO:62614 VERSION:005 2006-09-06

Annotation: Water white liquid with slightly sharp odor. DANGER! CAUSES EYE BURNS. MAY CAUSE BLINDNESS. CAUSES SKIN BURNS. CAUSES RESPIRATORY TRACT BURNS. HARMFUL IF SWALLOWED. STRONG OXIDIZER. CONTACT WITH OTHER MATERIAL MAY CAUSE FIRE OR EXPLOSIVE DECOMPOSITION.

Potential Health Effects

Inhalation and skin contact are expected to be the primary routes of occupational exposure to this material. Based on single exposure animal tests, it is considered to be moderately toxic if swallowed, practically nontoxic if absorbed through skin, slightly toxic if inhaled, and corrosive to eyes and skin. Inhalation of high concentrations of vapor or mist may cause severe irritation of the eyes, nose and upper respiratory tract with cough, chest discomfort and, in severe cases, pulmonary edema (accumulation of fluid in the lungs). Skin contact with concentrated liquid for a short period of time may cause a temporary whitening or bleaching of the skin. Prolonged or repeated contact with skin may cause severe irritation or burns characterized by a tingling sensation, redness, swelling and possible destruction of the dermis with ulceration. If swallowed, this material may cause irritation, burns or perforation of the gastrointestinal tract including the stomach and intestines. Symptoms of injury may include nausea, vomiting, diarrhea, abdominal pain, bleeding or tissue ulceration.

4 FIRST AID MEASURES

IF IN EYES, immediately flush with plenty of water for at least 15 minutes. Get medical attention.

IF ON SKIN, immediately flush with plenty of water. Remove contaminated clothing and shoes. Get medical attention. Wash clothing before reuse. Destroy contaminated shoes.

IF SWALLOWED, do NOT induce vomiting. Give water to drink. Get medical attention immediately. NEVER GIVE ANYTHING BY MOUTH TO AN UNCONSCIOUS PERSON.

IF INHALED, remove to fresh air. If not breathing, give artificial respiration. If breathing is difficult, give oxygen. Get medical attention.

5 FIRE FIGHTING MEASURES

Fire and Explosive Properties

Auto-Ignition Temperature	NA	
Flash Point	None	Flash Point Method
Flammable Limits- Upper	NA	
Lower	NA	

MSDS NO:62614 VERSION:005 2006-09-06

UNIVAR USA INC. ISSUE DATE:2006-08-09 Annotation: Extinguishing Media

Use water spray, water fog.

Fire Fighting Instructions

Fire fighters and others who may be exposed to products of combustion should wear full fire fighting turn out gear (full Bunker Gear) and self-contained breathing apparatus (pressure demand NIOSH approved or equivalent). Fire fighting equipment should be thoroughly decontaminated after use.

Fire and Explosion Hazards

Solutions above 65% are especially hazardous as they do not contain enough water to remove the heat of decomposition by evaporation. Avoid breathing fumes from fire exposed material.

6 ACCIDENTAL RELEASE MEASURES

In Case of Spill or Leak

Stop the leak, if possible. Ventilate the space involved. Flush with plenty of water. Combustible materials exposed to hydrogen peroxide should be rinsed immediately with large amounts of water to ensure that all the hydrogen peroxide is removed. Residual hydrogen peroxide which is allowed to dry on organic materials such as paper, fabrics, cotton, leather, wood, or other combustibles can cause the material to ignite and result in a fire. Consult a regulatory specialist to determine appropriate state or local reporting requirements, for assistance in waste characterization and/or hazardous waste disposal and other requirements listed in pertinent environmental permits.

7 HANDLING AND STORAGE

Handling

Do not get in eyes, on skin or on clothing. Do not breathe mist. Do not taste or swallow. Wash thoroughly after handling. Use only with adequate ventilation. Avoid contamination. Keep container closed.

Storage

Store separate from acids, alkalies, reducing agents, combustibles.

8 EXPOSURE CONTROLS / PERSONAL PROTECTION

Engineering Controls

Investigate engineering techniques to reduce exposures below airborne exposure limits. Provide ventilation if necessary to control exposure levels below airborne exposure limits (see below). If practical, use local mechanical exhaust ventilation at sources of air contamination such as open process equipment. Consult ACGIH ventilation manual or NFPA Standard 91 for design of exhaust systems.

Eye / Face Protection

Where there is potential for eye contact, wear a face shield, chemical goggles, and have eye flushing equipment immediately available.

UNIVAR USA INC. ISSUE DATE:2006-08-09 Annotation:

Neoprene, Polyvinyl chloride, Butyl rubber Gloves should be worn when handling this material. Wear chemical goggles, a face shield, and chemical resistant clothing such as a rubber apron when splashing may occur. Rinse immediately if skin is contaminated. Remove contaminated clothing promptly and wash before reuse. Clean protective equipment before reuse. Provide a safety shower at any location where skin contact can occur. Wash skin thoroughly after handling.

Respiratory Protection

Avoid breathing vapor or mist. When airborne exposure limits are exceeded (see below), use NIOSH approved respiratory protection equipment appropriate to the material and/or its components. Consult respirator manufacturer to determine appropriate type equipment for given application. Observe respirator use limitations specified by NIOSH or the manufacturer. For emergency and other conditions where exposure limit may be significantly exceeded, use an approved full face positive-pressure, self-contained breathing apparatus or positive-pressure airline with auxiliary self-contained air supply. Respiratory protection programs must comply with 29 CFR ' 1910.134.

Other Protective Equipment

Rubber boots with neoprene or pvc soles. Do NOT wear leather boots. Note: As the water content of hydrogen peroxide evaporates, cotton, rayon, and wool fibers are particularly subject to spontaneous combustion. Where there is significant risk of sudden splash or spray, it is advised that an apron or rubber suit be worn. Any contaminated clothing, including gloves, shoes, aprons, coveralls, etc., should be removed immediately and thoroughly flushed with water to eliminate any traces of hydrogen peroxide before cleaning and reuse.

Airborne Exposure Guidelines for Ingredients Exposure Limit

Value

Hydrogen peroxide ACGIH TWA-OSHA TWA PEL-

ppm 1.4 mg/m3 ppm 1.4 mg/m3

-Only those components with exposure limits are printed in this section. -Skin contact limits designated with a "Y" above have skin contact effect. Air sampling alone is insufficient to accurately quantitate exposure. Measures to prevent significant cutaneous absorption may be required. -ACGIH Sensitizer designator with a value of "Y" above means that exposure to this material may cause allergic reactions. -WEEL-AIHA Sensitizer designator with a value of "Y" above means that exposure to this material may cause allergic skin reactions.

9 PHYSICAL AND CHEMICAL PROPERTIES

Water white liquid with slightly sharp odor.

MSDS NO:62614 VERSION:005 2006-09-06

UNIVAR USA INC. ISSUE DATE:2006-08-09 Annotation:

 Specific Gravity	1.196 @ 20 C
Vapor Pressure	18.3 @ 20 C
Vapor Density	1.0
Melting Point	NE
Freezing Point	-52 C (-62 F)
Boiling Point	114 C (237 F)
Solubility In Water	Complete
Percent Volatile	100%
Molecular Weight	34.01

10 STABILITY AND REACTIVITY

Stability

This material is chemically stable under normal and anticipated storage and handling conditions.

Incompatibility

Material decomposes with the potential to produce a rupture of unvented closed containers. Contact with metals, metal ions, organics, wood, dust, shavings, dry vegetables may cause decomposition.

Hazardous Decomposition Products

This material decomposes if contaminated, causing fire and possible explosions. Oxygen can be liberated at temperatures above ambient.

11 TOXICOLOGICAL INFORMATION

Toxicological Information

Data on this material and/or its components are summarized below. Hydrogen Peroxide

Single exposure (acute) studies indicate that this material is moderately toxic if swallowed (rat LD50 805 mg/kg; 70% solution), practically non-toxic if absorbed through skin (rabbit LD50 >6,500 mg/kg; 70% solution), slightly toxic if inhaled (no mortality in rats at 170 mg/m3 for 4 hours), and corrosive to rabbit eyes and skin. No skin allergy was observed in guinea pigs following repeated exposure. Solutions are commonly used for disinfecting wounds, bleaching hair or as a mouth wash and generally do not show adverse skin reactions. Accidental ingestion by children has resulted in death from lung edema, stomach erosions and gas distention and burns to the throat and esophagus. Eye and throat irritation and bleaching of hair have been reported by workers exposed to this material in the atmosphere.

Several studies have been conducted by administering material in the drinking water of mice and rats. The primary findings were irritation of the gastric mucous. Repeated inhalation exposure of rats and mice caused nasal irritation without notable adverse effects on the lining of the upper respiratory system. Repeated inhalation exposure of dogs resulted in upper respiratory tract irritation and emphysematous changes in the lungs. Generally, long-term oral dosing caused no adverse effects other than erosion of the stomach lining from direct application of the test material. Several studies have

UNIVAR USA INC. ISSUE DATE:2006-08-09 Annotation:

shown an increase in gastrointestinal tract tumors in mice and rats following long-term exposure in the drinking water. Concentrations less than 1% do not promote gastrointestinal tumors. The U.S. Federal Drug Administration has concluded that there is insufficient evidence of carcinogenicity and the International Agency for Research on Cancer (IARC) has concluded that this chemical is not classifiable as to its carcinogenicity to humans (Group 3). Genetic changes were observed in tests using bacteria and animal cells, but not in animals.

12 ECOLOGICAL INFORMATION

Ecotoxicological Information Data on this material and/or its components are summarized below. Hydrogen Peroxide This material is highly toxic to marine algae (LC50 0.85 mg/L), moderately toxic to Daphnia magna (EC50 7.7 mg/L) and Daphnia pulex (LC50 2.4 mg/L). It is slightly toxic to coho salmon (LC50 10 mg/L), channel catfish (LC50 37.4 mg/L), golden orfe (LC50 35 mg/L), fathead minnow (LC50 16.4 mg/L), snail (LC50 17.7 mg/L) and bacteria (EC50 30 mg/L).

Chemical Fate Information No data are available.

13 DISPOSAL CONSIDERATIONS

Waste Disposal

Consult with environmental engineer or professional to determine if neutralization is appropriate and for handling procedures for residual materials. Note: Chemical additions to, processing of, or otherwise altering this material may make this waste management information incomplete, inaccurate, or otherwise inappropriate. Furthermore, state and local waste disposal requirements may be more restrictive or otherwise different from federal laws and regulations.

14 TRANSPORT INFORMATION

DOT Name	Hydrogen Peroxide, Aqueous Solution,
DOT Technical Name	
DOT Hazard Class	5.1
UN Number	UN 2014
DOT Packing Group	PG II
RQ	
DOT Special Information	Subsidiary (8)
	Non-Bulk packages must have Class 5.1 and Class 8
	labels.
	Bulk packages require Class 5.1 Oxidizer placards.

15 REGULATORY INFORMATION

Hazard Categories Under Criteria of SARA Title III Rules (40 CFR Part 370) Immediate (Acute) Health Y Fire Y Sudden Release of Pressure N

Υ

The components of this product are all on the TSCA Inventory list.

Ingredient Related Regulatory Information:		
SARA Reportable Quantities	CERCLA RQ	SARA TPQ
Hydrogen peroxide	NE	1000 LBS
Water	NE	

SARA Title III, Section 302

This product does contain chemical(s), as indicated below, currently on the Extremely Hazardous Substance List, Section 302, SARA Title Ill. See Section 2 for further details regarding concentrations and registry numbers. Hydrogen peroxide

Massachusetts Right to Know

This product does contain the following chemicals(s), as indicated below, currently on the Massachusetts Right to Know Substance List. Hydrogen peroxide

New Jersey Right to Know

This product does contain the following chemical(s), as indicated below, currently on the New Jersey Right-to-Know Substances List. Hydrogen peroxide

Pennsylvania Environmental Hazard This product does contain the following chemical(s), as indicated below, currently on the Pennsylvania Environmental Hazard List. Hydrogen peroxide

Pennsylvania Right to Know This product does contain the following chemical(s), as indicated below, currently on the Pennsylvania Hazardous Substance List. Hydrogen peroxide

16 OTHER INFORMATION

Key NE= Not Established NA= Not Applicable (R) = Registered Trademark

Univar USA Inc Material Safety Data Sheet

For Additional Information contact MSDS Coordinator during business hours, Pacific time: (425) 889-3400

Notice

Univar USA Inc. ("Univar") expressly disclaims all express or implied warranties of merchantability and fitness for a particular purpose, with respect to the product or information provided herein, and shall under no circumstances be liable for incidental or consequential damages.

Do not use ingredient information and/or ingredient percentages in this MSDS as a product specification. For product specification information refer to a product specification sheet and/or a certificate of analysis. These can be obtained from your local Univar sales office.

All information appearing herein is based upon data obtained from the manufacturer and/or recognized technical sources. While the information is believed to be accurate, Univar makes no representations as to its accuracy or sufficiency. Conditions of use are beyond Univar's control and therefore users are responsible to verify this data under their own operating conditions to determine whether the product is suitable for their particular purposes and they assume all risks of their use, handling, and disposal of the product, or from the publication or use of, or reliance upon, information contained herein.

This information relates only to the product designated herein, and does not relate to its use in combination with any other material or in any other process



Product

Safety Data Sheet

Revision date: June 24, 2015

1. Identification

Name:	
-------	--

Limestone

Synonyms:

Synonyms.			
#1 Grit,	Agg OGB Select Material	GFP270C,	Minn. Class 5s,
#3 Grit Coated,	Stone,	GFP7,	OGB,
#3 Grit <i>,</i>	Aggregate Limestone,	GPS 20,	OH-57,
#57 Washed Stone,	Agricultural Stone-Large,	GPS 325,	OH-67,
#57,	Agricultural Stone-Small,	Grade B,	ОН-8,
#8's Limestone,	B-10,	Grade F,	OHIO #4,
100 mesh,	Blast Furnace Stone,	Granular A,	OHIO 57's,
100x0,	BOF Stone,	Granular M,	OHIO 8's,
12mx50m,	Calcite #1,	Ground Limestone,	PCC Limestone,
12x50,	Calcite 467,	Guideline Field Marker,	Pellet Flux,
16 m x 100 m,	Calcite 57/2B,	H1,	Pelletized Limestone,
16x100,	Calcite 8/1B,	Н2,	Port Inld Screenings,
16x140M,	Calcite,	НЗ,	Premiacal - Grade F,
16x200,	Calcitic Aglime Dry,	Hi Cal Blast Furnace Stone,	Premiacal 16,
20x0,	Calcitic Aglime,	Hi Cal Fluxing Stone,	Premiacal 20,
20x200,	Camadil 76-325,	Hi Cal Large Sand,	Premiacal 22,
21AA,	Camadil 99-325,	Hi Cal Min. Filler 62/200-BK,	Premiacal 28,
23A,	CM 11,	Hi Cal Min. Filler 75/200-BK,	Premiacal 29,
2A Sub Base,	Commercial Aggregates,	Hi Cal Sinter Flux Stone,	Premiacal,
3" X 6",	Commercial Stone,	Hi Cal Stone,	Pro Pulverized,
5x9M,	Concrete Stone,	Hi Calcium Blast Furnace Flux,	Pro Select,
60x0,	Feed Grade Calcium Bulk,	High Calcium Limestone	Pulverized calcium carbonate,
62/200,	Feed grade HiCal,	HL-3,	Pulverized Limestone,
6AA,	FGD Limestone,	Intermediate Aggregate,	Rock Dust 101 (White),
75-200,	FGD Stone,	Large Fraction,	ROM Stone,
78/200,	G Chemical,	Lut 95-150m,	ROMF,
80/325,	GFP 101,	Manufactured Sand 3-32,	Rotary E2,
85-200,	GFP 101WO,	Manufactured Sand,	Sewer Stone,
8mx20m,	GFP 102 ,	MI-22A,	Sinter Stone,
8x20,	GFP 135,	MI-23A,	Soil Doctor,
90/325,	GFP 200C,	MI-25A,	TMG Hi Cal 325,
90-325,	GFP 250,	MI-31A,	Tri-County 8 Mesh Fertilizer
95-150M,	GFP 250C,	MI-6AA,	Filler,
Ag Lime,	GFP 3,	MI-6AAA,	Tuff Shell HiCal,
Agg #57 Stone,	GFP 325,	Mine Safety Dust,	VDOT Rockfill,
Agg 75 <i>,</i>	GFP 60C,		W-10,
			York CA Chips,

Recommended Uses: Mineral filler, Manufacture of lime and lime related products, and aggregate



Limestone

Revision date: June 24, 2015

Manufacturer:	Carmeuse	Lime & Stone		
	Pittsburgh	s Street, 21 st Floor , PA 15222 ,2) 995-5500 995-5594	<u>Canadian Office</u> PO Box 190 Ingersoll, ON N5C 3K5 Phone: (519) 423-6283 Fax: (519) 423-6545	
Emergency Cor	ntact: Infotrac: (8	300) 535-5053 (24 hr	rs a day, 7 days a week)	
2. Hazards Identificati	ion			
GHS	Physical Hazards			
classification	None			
GHS Label Elements:	Health Hazards Skin irritat Eye irritati Carcinoger Specific Ta Signal Word: Hazard Statements: Precautionary Statements: Pictograms:	on hicity rget Organ Toxicity – Re Danger Causes mild skin irr Causes eye irritation May cause cancer t Causes damage to I by inhalation Obtain special instr Do not handle until understood. Do not breathe dus Wash thoroughly af Use personal protee	itation n hrough inhalation ungs through prolonged or repeated exposure uctions before use. all safety precautions have been read and t.	

3. Composition

<u>Chemical name</u>	<u>% by weight</u>	<u>CAS#</u>
Calcium carbonate	90+	1317-65-3
Magnesium carbonate	< 5	546-93-0
Silica-crystalline quartz	0.1 - 2	14808-60-7



Revision date: June 24, 2015

4. First Aid Measures

Eyes:	Flush victim's eyes thoroughly with large quantities of water, including under eye lids. Get medical attention if irritation persists.		
Skin:	•	lothing. Wash skin the Get medical attention i	proughly with soap and water. Launder clothing f irritation persists.
Ingestion:	Get medical attention if a large amount is swallowed.		
Inhalation: Remove victim to fresh air. If symptoms persist or breathing is difficult, get medical attention.		ns persist or breathing is difficult, get medical	
Most Importa	nt Symptoms:	Eye and respiratory	irritation due to exposure to dust.
Immediate me	edical attention /	special treatment?	No immediate medical attention anticipated.

5. Fire Fighting Measures

Suitable (and unsuitable) fire extinguishing media:	Use extinguishing media appropriate for surrounding conditions.
Specific hazards arising from the product	Decomposes at 950 °C to produce calcium oxide and magnesium oxide.
Special protective equipment and precautions for fire fighters	Dust that becomes wet may cause surfaces to be extremely slippery and cause a slip hazard.

6. Accidental Release Measures

Personal precautions, protective equipment, emergency procedures:

Avoid eye and skin contact. Avoid generating airborne dust. Wear appropriate clothing to prevent skin contact. Wearing of standard SCBA should be adequate to protect against inhalation of dust.

Methods and materials for containment and clean up:

Utilize cleanup methods that minimize generating dust: vacuum. Avoid dry sweeping. Water may be used to control dust, but wet dust can be very slippery and result in a slip hazard. Residue on surfaces may be removed with water or vinegar.

7. Handling & Storage

Safe Handling:	Avoid skin and eye contact. Avoid generating airborne dust. An eye wash station should
	be readily available when this product is handled.
Safe Storage:	Store in dry, well ventilated areas, away from incompatible materials.



8. Exposure Controls/Personal Protection

Occupational Exposure Limits			
	OSHA PEL (mg/m³)	ACGIH TLV (mg/m ³)	Ont. Reg. 833 TWAEV (mg/m ³)
Calcium carbonate	15 5 (respirable)	10	10
Magnesium carbonate	15 5 (respirable)	10	10
silica - crystalline quartz	30 / (% silica +2) (total) 10 / (% silica +2) (respirable)	0.025 (respirable)	0.1
Engineering Controls:	Use with adequate general exposure below occupation		ventilation and to maintain its.
Individual Protection Measures (Personal Protective Equipment):			
Specific Eye / Face Protection:	In windy conditions, or if work activity generates elevated airborne dust levels, dust proof or chemical goggles are recommended.		
Specific Skin Protection:	When prolonged skin contact is likely to occur, wear appropriate clothing and gloves.		
Specific Respiratory Protection:	If exposure limits are exceeded, an approved particulate respirator, supplied air respirator, appropriate for the airborne concentrations, should be used. Selection and use of the respiratory protective equipment must be in accordance with applicable regulations and good industrial hygiene practices.		e airborne concentrations, respiratory protective

9. Physical & Chemical Properties

Appearance:	Solid, white or grey powder or stone	
Odor:	Odorless	
Odor threshold:	Not Applicable	
pH:	9.4 in saturated water solution at 25 °C (77 °F)	
Melting Point/Freezing Point:	950 °C (1742 °F)	
Boiling Point and range:	2850 °C (5162 °F)	
Flash Point:	Not Applicable	
Evaporation Rate:	Not Applicable	
Flammability:	Not Available	
Upper/lower flammability or explosive	limits Not Applicable	
Vapor pressure/density:	Non Volatile	



Limestone

Revision date: June 24, 2015

Relative density:	2.7
Solubility:	Slightly soluble in water: 0.013 g/L at 18 $^{\circ}\text{C}$
Partition coefficient: n-octanol/water	Not Applicable
Auto-ignition temperature:	Not Available
Decomposition temperature:	950 °C (1742 °F)
Viscosity:	Not Applicable

10. Stability & Reactivity

Stability & Reactivity	
Reactivity:	Not normally reactive.
Chemical stability:	Stable under normal storage and handling conditions.
Possibility of Hazardous Reactions:	Reacts with acids to form calcium salts while generating heat.
Conditions to avoid:	Vicinity of incompatible materials.
Incompatibility:	Incompatible with acids (reaction generates carbon dioxide gas and heat); reactive fluoridated, brominated or phosphorous compounds; aluminum (may form hydrogen gas), ammonium salts, mercury, hydrogen, magnesium, reactive powdered metals; organic acid anhydrides; nitro-organic compounds; interhalogenated compounds
Hazardous decomposition products:	Calcium oxide and carbon dioxide

11. Toxicological Information

Likely routes of exp	posure & symptoms:
Eyes:	Exposure to pulverized dust may cause irritation
Skin:	Exposure to pulverized dust may cause dryness and irritation
Ingestion: No adverse effects expected for normal, incidental ingestion. If a large amount is swallowed, may cause gastrointestinal irritation, discomfort and blockage.	
Inhalation:	Exposure to pulverized dust may cause irritation in nose, throat and lungs
Chronic health effe	ects: This product contains trace amounts of crystalline silica. Prolonged or repeated inhalation of respirable crystalline silica can cause silicosis, as serious lung disease.
Respiratory or skin sensitization:	This material is not known to cause sensitization
Germ cell mutagen	nicity: No data available.



Limestone

Revision date: June 24, 2015

Carcinogenicity:	This product is not listed as carcinogenic by OSHA, IARC, NTP, ACGIH, or the EU Directives. This product may contain trace amounts of crystalline silica quartz which is listed by IARC as "Carcinogenic to Humans" (Group 1) and "Known to be a Human Carcinogen" by NTP.
Reproductive toxicity:	No Data Available.
Numerical Measures of Toxicity	Crystalline Silica: Oral Rate $LD_{50} > 22,500 \text{ mg/kg}$

12. Ecological Information

Because of the elevated pH of this product, it might be expected to produce some ecotoxicity upon exposure to certain aquatic organisms and aquatic systems in high concentrations This material shows no bioaccumulation effect or food chain concentration toxicity.

13. Disposal Considerations

Dispose of contents in accordance with federal, state, provincial and local regulations.

14. Transport Information

This product is not classified as a hazardous material under US DOT or Canadian TDG regulations.

15. Regulatory Information

Regulatory mitormation				
CERCLA Hazardous Substances			Not listed	
SARA Toxic Chemical (40 CFR 3	SARA Toxic Chemical (40 CFR 372.65)			
SARA Section 302 Extremely Ha	izardous Substances	6 (40 CFR 355)	Not listed	
SARA 311/312			Not listed	
SARA Section 313 Toxic Chemic	als reporting requir	ements	none	
Threshold planning quantity (T	PQ)		Not listed	
RCRA Hazardous Waste Classifi	cation (40 CFR 261)		Not Classified	
EPA Toxic Substances Control Act (TSCA) Status		All of the components of this product are listed on the TSCA		
California Proposition 65 Airborne crystalline s State of California to		-	ites of respirable size are known to the	
NFPA ratings	Health: 1 Fire: 0	Reactivity: 0		
HMIS Ratings	Health: 1 Fire: 0	Reactivity: 0	Personal protection: A	
OSHA Specifically regulated sub	ostance (29 CFR 191	0)	Not listed	
OSHA Air contaminant (29 CFR	1910.1000, Table Z-	1, Z-1-A)	Listed	



Limestone

Revision date: June 24, 2015

MSHA	Not listed
Canada DSL	Listed
Canadian WHMIS Classification	D2A, Materials Causing other toxic effects.



Canada CPR	This product has been classified in accordance with the hazard criteria of the Controlled
	Products Regulation of Canada and this SDS contains all the required information.

16. Other Information

List of GI	HS	H316: Causes mild skin irritation	on			
Hazard		H320: Causes eye irritation				
Stateme	nts:	H350: May cause cancer by inh	nalation			
	H372: Causes damage to lungs through prolonged or repeated exposure by inhalation.					
List of GI	HS	P201: Obtain special instructio	ns before	use.		
Precautio	onary	P202: Do not handle until all sa	afety prec	autions have been read and understood.		
Stateme	nts:	P260: Do not breathe dust.				
		P264: Wash hands thoroughly	after han	dling.		
	P270: Do not eat, drink or smoke when using this product.					
		P281: Use personal protective equipment as required				
Abbrevia	tions					
CERCLA	Compre	hensive Environmental	RCRA	Resource Conservation and Recovery Act		
	Respon	se, Compensation and Liability				
	Act					
SARA	Superfu	Superfund Amendments and IARC International Agency for Research on Cancer				
	Reautho	Reauthorization Act				
NTP	Nationa	l Toxicology Program				
		-				

The information contained herein is believed to be accurate and reliable as of the date hereof. However, Carmeuse makes no representation, warranty or guarantee as to results or as to the information's accuracy, reliability or completeness. Carmeuse has no liability for any loss or damage that may result from use of the information. Each user is responsible to review this information, satisfy itself as to the information's suitability and completeness, and circulate the information to its employees, customers and other appropriate third parties.



Material Name: Dry Field Natural Gas

US GHS

SYNONYMS: CNG, Natural Gas, Methane.

* * * Section 1 – PRODUCT AND COMPANY IDENTIFICATION * * *

PRODUCT NAM		Dry Field Natural Gas CAS Reg. No. 68410-63-9	EMERGENCY PHONE: AFTER HOURS:	(800) 878-1373 (800) 878-1373
PRODUCER: ADDRESS:	16′	tero Resources I5 Wynkoop Street nver, Colorado 80202	CHEMTREC PHONE:	(800) 424-9300

* * * Section 2 – HAZARDS IDENTIFICATION * * *

GHS Classification:

Flammable Gas – Category 1.

Gases Under Pressure – Gas.

Specific Target Organ Systemic Toxicity (STOT) – Single Exposure Category 2.

GHS LABEL ELEMENTS

Symbol(s)



Signal Word

Danger

Hazard Statements

Extremely flammable gas.

Contains gas under pressure, may explode if heated.

May cause damage to central nervous and respiratory systems.

Precautionary Statements

Prevention

Keep away from heat/sparks/open flames/hot surfaces. No smoking.

Do not breathe fume/gas/mist/vapors/spray.

Wash thoroughly after handling.

Do not eat, drink or smoke when using this product.

Material Name: Dry Field Natural Gas

Response

Leaking gas fire: Do not extinguish, unless leak can be stopped safely. Eliminate all ignition sources if safe to do so.

If exposed to gas, or concerned about possible exposure: Call a POISON CENTER or doctor/physician.

Storage

Protect from sunlight. Store in a well-ventilated place. Store in a secure area.

Disposal

Dispose of contents/containers in accordance with local/regional/national/international regulations.

* * * Section 3 – COMPOSITION / INFORMATION ON INGREDIENTS * * *
--

CAS #	Component	Percent
74-82-8	Methane	95.01
78-84-0	Ethane	3.99
74-98-6	Propane	0.32
106-97-8	Butanes	0.07
109-66-0	Pentanes	0.02
110-54-3	Hexanes	0.01
7727-37-9	Nitrogen	0.35
124-38-9	Carbon Dioxide	0.19
7782-44-7	Oxygen	0.03

Because natural gas is a natural product, composition can vary greatly.

* * * Section 4 – FIRST AID MEASURES * * *

First Aid: Eyes

In case of freeze burn, cover eyes to protect from light. Flush eyes with running water for at least fifteen (15) minutes. Following flushing, seek medical attention.

First Aid: Skin

Remove contaminated clothing. In case of blistering, frostbite or freeze burns, seek immediate medical attention.

Material Name: Dry Field Natural Gas

First Aid: Ingestion

Risk of ingestion is extremely low. However, if oral exposure occurs, seek immediate medical assistance.

First Aid: Inhalation

Remove person to fresh air. If person is not breathing, provide artificial respiration. If necessary, provide additional oxygen once breathing is restored if trained to do so. Seek medical attention immediately.

* * * Section 5 – FIRE FIGHTING MEASURES * * *



NFPA 704 Hazard Class

Health: **1** Flammability: **4** Instability: **0** (0-Minimal, 1-Slight, 2-Moderate, 3-Serious, 4-Severe)

General Fire Hazards

See Section 9 for Flammability Properties.

Forms a flammable mixture with air. If released, the resulting vapors will disperse with the prevailing wind. If a source of ignition is present where the vapor exists at a 5 - 15% concentration in air, the vapor will burn along the flame front toward the source of the fuel.

Hazardous Combustion Products

Carbon monoxide, carbon dioxide and non-combusted hydrocarbons (smoke).

Extinguishing Media

Any extinguisher suitable for Class B fires, dry chemical, fire fighting foam, CO2, and other gaseous agents. However, fire should not be extinguished unless flow of gas can be immediately stopped.

Unsuitable Extinguishing Media

None.

Fire Fighting Equipment / Instructions

Gas fires should not be extinguished unless flow of gas can be immediately stopped. Shut off gas source and allow gas to burn out. If spill or leak has not ignited, determine

Material Name: Dry Field Natural Gas

if water spray may assist in dispersing gas or vapor to protect personnel attempting to stop leak. Use water to cool equipment, surfaces and piping exposed to fire and excessive heat. For large fire, the use of unmanned hose holders or monitor nozzles may be advantageous to further minimize personnel exposure. Isolate area, particularly around piping. Let the fire burn unless leak can be stopped. Concentrate fire-fighting efforts on objects / materials ignited by the initial fire. Withdraw immediately in the event of a rising sound from a venting safety device.

Firefighting activities that may result in potential exposure to high heat, smoke or toxic by-products of combustion should require NIOSH-approved pressure-demand self-contained breathing apparatus with full facepiece and full protective clothing.

* * * Section 6 – ACCIDENTAL RELEASE MEASURES * * *

Recovery and Neutralization

Stop the source of the release, if safe to do so.

Materials and Methods for Clean-Up

Consider the use of water spray to disperse gas vapors. Do not use water spray to direct gas vapors toward sewer or drainage systems. Isolate the area until gas has dispersed. Ventilate and gas test area before entering.

Emergency Measures

Evacuate nonessential personnel and secure all ignition sources. No road flares, smoking or flames in hazard area. Consider wind direction. Stay upwind and uphill, if possible. Vapor cloud may be white, but color will dissipate as cloud disperses. Fire and explosion hazard is still present.

Personal Precautions and Protective Equipment

Cooling effect of expanding gas from leak may present frostbite / freeze burn hazard. Wear flame retardant (FR) clothing around un-ignited leak. Wear fire protective clothing around an active fire.

Environmental Precautions

Do not flush gas vapors toward sewer or drainage systems.

Prevention of Secondary Hazards

None.

Material Name: Dry Field Natural Gas

* * * Section 7 – HANDLING AND STORAGE * * *

Handling Procedures

Keep away from flame, sparks and excessive temperatures. Bond and ground containers. Use only in well ventilated areas.

Storage Procedures

Natural gas will be contained in the pipeline. Keep away from flame, sparks, excessive temperatures and open flames. Empty pipeline segments may contain explosive residues from natural gas liquids. Do not cut, heat, weld or expose containers to sources of ignition sections of pipeline unless the sections have been purged of natural gas residues.

Incompatibilities

Keep away from strong oxidizers, ignition sources and heat.

* * * Section 8 – EXPOSURE CONTROLS / PERSONAL PROTECTION * * *

Component Exposure Limits

Methane (74-82-8)

ACGIH: 1000 ppm TWA (listed under Aliphatic hydrocarbon gases : Alkane C1-4)

Ethane (74-84-0)

ACGIH: 1000 ppm TWA (listed under Aliphatic hydrocarbon gases : Alkane C1-4)

Propane (74-98-6)

ACGIH: 2500 ppm TWA (listed under Aliphatic hydrocarbon gases : Alkane C1-4)

Butane (106-97-8)

ACGIH: 800 ppm TWA (listed under Aliphatic hydrocarbon gases : Alkane C1-4)

Pentanes (109-66-0)

ACGIH: 600 ppm TWA (listed under Pentane, all isomers)

Hexanes (110-54-3)

ACGIH: 50 ppm TWA (listed under n-Hexane)

Material Name: Dry Field Natural Gas

US GHS

Nitrogen (7727-37-9)

Simple Asphyxiant

Carbon Dioxide (124-38-9)

ACGIH: 5000 ppm TWA (listed under Carbon Dioxide)

Oxygen (7782-44-7)

N/A – Necessary for life

Engineering Measures

Use adequate ventilation to keep gas and vapor concentrations of this product below occupational exposure and flammability limits, particularly in confined spaces. Use explosion-proof equipment and lighting in classified / controlled areas.

Personal Protective Equipment: Respiratory

Use a NIOSH approved positive-pressure, supplied air respirator with escape bottle or self-contained breathing apparatus (SCBA) for gas concentrations above occupational exposure limits, for potential for uncontrolled release, if exposure levels are not known, or in an oxygen-deficient atmosphere. CAUTION: Flammability limits (i.e., explosion hazard should be considered when assessing the need to expose personnel to concentrations requiring respiratory protection.

Personal Protective Equipment: Hands

Use cold-impervious, insulating flame-retardant (FR) gloves where contact with pressurized gas may occur.

Personal Protective Equipment: Eyes

Where there is a possibility of pressurized gas contact, wear splash-proof safety goggles and faceshield.

Personal Protective Equipment: Skin and Body

Where contact with pressurized gas may occur, wear flame-retardant (FR) and a faceshield.

Appearance:	Colorless	Odor:	Odorless to slight petroleum odor
Physical State:	Gas	pH:	ND
Vapor Pressure:	40 atm @ -187°F (-86°C)	Vapor Density:	0.6
Boiling Point:	-259°F (-162°C)	Melting Point:	ND
Solubility (H2O):	3.5%	Specific Gravity:	0.4 @ -263°F (-164°C)

* * * Section 9 – PHYSICAL AND CHEMICAL PROPERTIES * * *

Material Name: Dry Field Natural Gas

Evaporation Rate: ND Octanol / H2O Coeff.: ND Flash Point Method: N/A Lower Flammability Limit: 3.8 – 6.5 (LFL): Auto Ignition: 900-1170°F (482-632°C) VOC: ND Flash Point: Flammable Gas

Upper Flammability Limit: 13-17 (UFL): Burning Rate: ND

* * * Section 10 – CHEMICAL STABILITY & REACTIVITY INFORMATION * * *

Chemical Stability

This is a stable material.

Hazardous Reaction Potential

Will not occur.

Conditions to Avoid

Keep away from strong oxidizers, ignition sources and heat.

Hazardous Decomposition Products

Carbon monoxide, carbon dioxide and non-combusted hydrocarbons (smoke).

*** Section 11 – TOXICOLOGICAL INFORMATION ***

Acute Toxicity

A: General Product Information

Methane and ethane, the main components of natural gas, are considered practically inert in terms of physiological effects. At high concentrations these materials act as simple asphyxiants and may cause death due to lack of oxygen.

B. Component Analysis – LD50/LC50

Methane (74-82-8)

Inhalation LC50 Mouse 326 g/m3 2h

Ethane (74-84-0)

Inhalation LC50 Rat 658 mg/l 4h

Propane (74-98-6)

Inhalation LC50 Rat 658 mg/l 4h

Material Name: Dry Field Natural Gas

Butanes (106-97-8) Inhalation LC50 Rat 658 g/m3 4h

Pentanes (109-66-0) Inhalation LD50 Rat 364 g/m3 4h

Hexanes (110-54-3) Inhalation LC50 Rat > 20 mg/l 4h

Nitrogen (7727-37-9) Simple Asphyxiant

Carbon Dioxide (124-38-9) Inhalation LC50 Human 100,000 ppm 1minute

Oxygen (7782-44-7) N/A – Necessary for life

Potential Health Effects: Skin Corrosion Property / Stimulativeness

This product is not reported to have any skin sensitization effects.

Generative Cell Mutagenicity

This product is not reported to have any mutagenic effects.

Carcinogenicity

A: General Product Information

This product is not reported to have any carcinogenic effects.

B: Component Carcinogenicity

None of this product's components are listed by ACGIH, IARC, OSHA, NIOSH, or NTP.

Reproductive Toxicity

This product is not reported to have any reproductive toxicity effects.

Specified Target Organ General Toxicity: Single Exposure

This product may cause damage to the heart.

Specified Target Organ General Toxicity: Repeated Exposure

This product is not reported to have any specific target organ repeat effects.

Aspiration Respiratory Organs Hazard

This product is not reported to have any aspiration hazard effects.

Page 8 of 11

Material Name: Dry Field Natural Gas

*** Section 12 - ECOLOGICAL INFORMATION ***

Ecotoxicity

A: General Product Information

Keep gas and vapors out of sewers, drainage areas, and waterways. Report spills and releases, as applicable under Federal and State regulations.

B: Component Analysis – Ecotoxicity – Aquatic Toxicity

No ecotoxicity data are available for this product's components.

Persistance / Degradability

No information available.

Bioaccumulation

No information available.

Mobility in Soil

No information available.

*** Section 13 - DISPOSAL CONSIDERATIONS ***

Waste Disposal Instructions

See Section 7 for Handling Procedures. See Section 8 for Personal Protective Equipment Recommendations.

Disposal of Contaminated Containers or Packaging

Dispose of contents / container in accordance with local / regional / national / international regulations.

* * * Section 14 – TRANSPORTATION INFORMATION * * *

DOT Information

Shipping Name: Natural Gas, Compressed UN #: 1971 Hazard Class: 2.1

Placard:



Material Name: Dry Field Natural Gas

*** Section 15 – REGULATORY INFORMATION ***

Regulatory Information Component Analysis

None of this products components are listed under SARA Section 302 (40 CFR 355 Appendix A.

n-hexane is listed under SARA Section 313 (40 CFR 372.65). However the concentration of this component is approximately 0.01 % in compressed natural gas and is therefore far under the reporting threshold for the chemical.

n-hexane is listed under CERCLA (40 CFR 302.4). However the concentration of this component is approximately 0.01 % in compressed natural gas and is therefore far under the reporting threshold for the chemical.

SARA Section 311/312 – Hazard Classes

Acute Health	Chronic Health	<u>Fire</u>	Sudden Release of Pressure	Reactive
		Х	Х	

SARA Section 313 – Supplier Notification

This product contains one chemical (n-Hexane) that is subject to the reporting requirements of section 313 of the Emergency Planning and Community Right-to-know act (EPCRA) of 1986 and of 40 CFR 372. However the concentration of this component is approximately 0.01 % in compressed natural gas and is therefore far under the reporting threshold for the chemical.

State Regulations

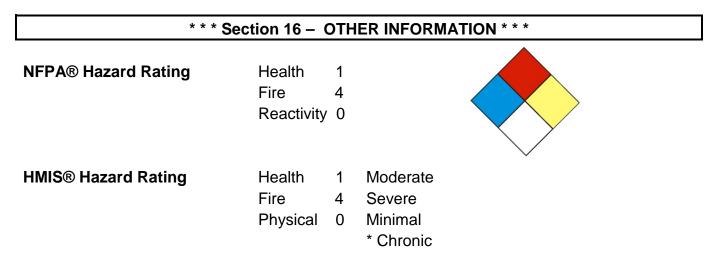
Component Analysis – State

The following components appear on one or more of the following state hazardous substances lists:

Component	CAS	CA	MA	MN	NJ	PA	RI
Methane	74-82-8	No	No	Yes	Yes	Yes	No
Ethane	78-84-0	No	No	Yes	Yes	Yes	No
Propane	74-98-6	No	No	Yes	Yes	Yes	Yes
Butane	106-97-8	Yes	No	Yes	Yes	Yes	Yes
Pentanes	109-66-0	Yes	No	Yes	Yes	Yes	Yes
Hexanes	110-54-3	Yes	Yes	Yes	Yes	Yes	Yes
Nitrogen	7727-37-9	No	No	No	No	No	No
Carbon Dioxide	124-38-9	Yes	No	Yes	Yes	Yes	Yes
Oxygen	7782-44-7	No	No	No	No	No	No

Material Name: Dry Field Natural Gas

US GHS



Key/Legend

EPA = Environmental Protection Agency; TSCA = Toxic Substance Control Act: ACGIH = American Conference of Governmental Industrial Hygienists; IARC = International Agency for Research on Cancer; NIOSH = National Institute for Occupational Safety and Health; NTP = National Toxicology Program; OSHA = Occupational Safety and Health Administration; NJTSR = New Jersey Trade Secret Registry.

Literature References

None

Other Information

The information presented herein has been compiled from sources considered to be dependable, and is accurate and reliable to the best of our knowledge and belief, but is not guaranteed to be so. Since conditions of use are beyond our control, we make no warranties, expressed or implied, except those that may be contained in our written contract of sale or acknowledgment.

Vendor assumes no responsibility for injury to vendee or third persons proximately caused by the material if reasonable safety procedures are not adhered to as stipulated in the data sheet. Additionally, vendor assumes no responsibility for injury to vendee or third persons proximately caused by abnormal use of the material, even if reasonable safety procedures are followed. Furthermore, vendee assumes the risk in their use of the material.

Date of Preparation: January 30, 2014

Date of Last Revision: March 4, 2014



Terra Nitrogen Corporation Terra Centre – 600 Fourth Street Sioux City, Iowa 51101

Methanol

MSDS Number 2016 (Revised April 1, 2001)

1. <u>CHEMICAL PRODUCT and EMERGENCY TELEPHONE CONTACT</u>

Product Name: Chemical Family: Synonyms:	
Formula:	

EMERGENCY TELEPHONE NUMBER

2. <u>COMPOSITION/INFORMATION ON INGREDIENTS</u>

Ingredient Name/CAS Number C

Concentration

Exposure Limits

Methanol #67-56-1 99-100%

200 ppm TWA 250 ppm STEL 6000 ppm IDLH (1 ppm = 1.33 mg/m³)

3. <u>HAZARDS IDENTIFICATION</u>

EMERGENCY OVERVIEW

Methanol is a colorless volatile liquid with a faintly sweet pungent odor similar to ethyl alcohol. The substance is fully soluble in water. Vapors of methanol are slightly heavier than air and may travel some distance to a source of ignition and flash back. Accumulations of vapors in confined spaces such as buildings or sewers may explode if ignited. There is potential for containers of liquid to rupture violently if exposed to fire or excessive heat for sufficient time duration. Methanol is listed as a "Poison-Class B". It is harmful if swallowed or absorbed through the skin. Ingestion of as little as one ounce can cause irreversible injury to the nervous system, blindness, or death. It cannot be made non-poisonous. Causes eye and respiratory system irritation and may cause skin irritation. Avoid liquid, mist, or vapor contact. Vapor inhalation or liquid penetration of the skin can cause central nervous system depression.

8 Pages

POTENTIAL HEALTH EFFECTS

Primary Routes of Entry: Inhalation, skin contact/absorption, eye contact, and ingestion. **General Acute Exposure:** Liquid, mist, or vapors can cause eye, skin, and respiratory tract irritation and Central Nervous System (CNS) depression.

Inhalation:

Acute Exposure: Short-term exposure to high concentrations of methanol may cause CNS depression. Symptoms may include headache, weakness, drowsiness, lightheadedness, nausea, difficult breathing, drunkenness, eye irritation, blurred vision, blindness, loss of consciousness, vertigo, fatigue, convulsions, and possibly death, depending on exposure. Victims may improve and then get worse again up to 30 hours later.

<u>Skin:</u>

Acute Contact: Upon prolonged or repeated contact, absorption through the skin may occur and produce toxic effects similar to those resulting from inhalation exposure. Repeated or prolonged skin contact may cause drying, cracking, and inflammation of the skin due to the defatting action of the product.

Eye:

Acute Contact: Eye irritation may occur upon short-term exposure, including a burning sensation, tearing, redness, or swelling. Upon direct contact with liquid, conjunctivitis and corneal burns may occur. The primary toxic effect of methanol is exerted upon the nervous system, particularly the optic nerves and possibly the retina. The condition can progress to permanent blindness.

Ingestion:

Ingestion may cause serious poisoning with effects similar to those of inhalation and absorption through the skin. Toxic effects are more common after ingestion. Death from as little as one ounce has been reported.

Neurologic:

Acute Exposure: Central Nervous System (CNS) depression may occur upon exposure.

Summary of Chronic Exposure:

Methanol is slowly eliminated from the body; hence repeated exposures may result in toxic levels in the blood and tissues. Due to its slow elimination, methanol should be regarded as a cumulative poison. Though single exposures to fumes may cause no harmful effect, daily exposure may result in the accumulation of sufficient methanol in the body to cause illness.

Note to the Physician: Coma resulting from massive exposures may last as long as 2-4 days. In the body, products formed by its oxidation are formaldehyde and formic acid.

Carcinogenicity:

NTP:	Not Listed
IARC:	Not Listed
OSHA	Not Regulated

Medical Conditions Aggravated by Exposure: Personnel with pre-existing CNS disease, skin disorders, impaired liver or kidney function, GI tract disorders or chronic respiratory diseases should avoid exposure.

4. **FIRST AID MEASURES**

First Aid for Eyes: Immediately flush eyes with copious amounts of tepid water for at least 15 minutes. The patient should be seen in a health care facility and referral to an ophthalmologist considered.

First Aid for Skin: Immediately flush exposed area with copious amounts of tepid water for at least 15 minutes while removing contaminated clothing and shoes, followed by washing area thoroughly with soap and water. The patient should be seen in a health care facility if irritation or pain persists or if symptoms of toxicity develop. Wash contaminated clothing and shoes before reuse.

First Aid for Inhalation: Move patient to fresh air and keep warm and at rest. Monitor for respiratory distress. If difficulty in breathing develops or if breathing has stopped, administer artificial respiration and seek medical attention. If trained to do so administer supplemental oxygen with assisted ventilation as required. *Caution*: Administration of mouth-to-mouth resuscitation may expose the first aid provider to chemical within the victim's lungs or vomit.

First Aid for Ingestion: If patient is conscious, immediately give two glasses of water and induce vomiting. Do not make an unconscious person vomit. Get medical attention immediately. **NOTE:** NIOSH suggests that vomiting be induced only if immediate medical attention in not available.

Note to Physician: Provide standard methanol ingestion treatment. To prepare the antidote, make a solution using 100 ml of 100-proof ethyl alcohol (grain alcohol) in 2000 ml of water and give 1.5 ml per kg of body weight, or 100 ml for an average adult. Following this, at 2-hour intervals for 4 days, give the antidote (0.5-1.0 ml per kg of body weight, orally or intravenously to reduce the metabolism of the methanol and to allow time for its excretion). Blood ethanol levels should be 1.0-1.5 mg/L.

5. <u>FIRE FIGHTING MEASURES</u>

Flash Point:	.52° F, closed cup
Lower Flammable Limit:	· 1
Upper Flammable Limit:	.36.5 % Volume in Air
Autoignition Temperature:	.725° F, 385° C

General Information: Methanol is extremely flammable! This material releases vapors at or below ambient temperatures. When mixed with air this substance can burn in the open or explode in confined space conditions. Methanol vapors are heavier than air and may travel long distances along the ground before reaching a point of ignition and flashing back. Methanol-water mixtures containing as little as 21% methanol by volume (25% by weight) are also flammable liquids. Methanol fires may not be visible to the naked eye during daylight.

Extinguishing Media:

Water may be ineffective but may be used to dilute spills to nonflammable mixtures.

Small Fire:.....Dry chemical, CO₂, water spray or alcoholresistant foam Large Fire:.....Water spray, fog or alcohol-resistant foam

Special Fire Fighting Procedures:

- a. Move container from fire area if you can do it without risk.
- b. Apply cooling water to sides of containers that are exposed to flames until well after fire is out. Stay away from ends of tanks due to exploding potential when tanks are involved in a fire.
- c. Dike fire control water for later disposal, do not scatter the material.
- d. Do not use straight streams due to spreading of methanol.
- e. Positive pressure self-contained breathing apparatus (SCBA) should be used when there is a potential for inhalation of vapors and/or fumes.
- f. Structural fire fighter's protective clothing is recommended for fire situations ONLY; it is not effective in spill situations.

Fire involving Tanks or Rail Car/Trailer Loads

- a. Fight fire from maximum distance or use unmanned hose holders or monitor nozzles.
- b. Withdraw immediately in case of rising sound from venting safety devices or discoloration of tank.
- c. For massive fire, use unmanned hose holders or monitor nozzles; if this is impossible, withdraw from area and let fire burn.
- d. Isolate area for 1/2 mile in all directions.

6. <u>ACCIDENTAL RELEASE MEASURES</u>

Spill or Leak Measures: Stop leak if you can do it without risk. Keep unnecessary people away and deny entry. Isolate spill or leak area immediately for at least 330 to 660 feet in all directions. Stay upwind, out of low areas, and ventilate closed spaces before entering. Eliminate all ignition sources. Do not touch or walk through spilled material. Prevent entry of product into waterways, sewers, basements, or confined spaces. A vapor suppressing foam may be used to reduce vapors. All equipment used when handling the product must be grounded and/or spark resistant. Water spray may reduce vapors but may not prevent ignition in closed spaces. Fully encapsulating, vapor protective clothing should be worn for spills and leaks with no fire.

Determining Spill Size: Generally, a small spill is one that involves a single, small package (i.e. up to a 55 gallon drum), small cylinder, or a small (non-continuing) leak from a large container.

Small Spill:

- a. Absorb with earth, sand or other non-combustible material and transfer to containers for later disposal.
- b. Use clean non-sparking tools to collect absorbed material.

Large Spill:

- a. Dike far ahead of liquid spill for later disposal.
- b. Follow local emergency protocol for handling.
- c. Water spray may reduce vapor; but may not prevent ignition in closed spaces.

7. HANDLING AND STORAGE

Handling and storage for methanol should follow the standards listed below. Other standards or regulations may apply which are not listed.

- a. National Electrical Code; Hazard Classification for Methanol is Class I, Div. 1 or 2, Group D.
- b. NFPA No. 30, "Flammable and Combustible Liquids Code".

Handling Precautions: Use proper personal protective equipment when working with or around methanol. See Section 8.

8. <u>EXPOSURE CONTROLS, PERSONAL PROTECTION</u>

Respiratory Protection Requirements:

<200 ppm:	No protection required.
200 to 250 ppm:	Protection required if the daily TWA is exceeded, a fresh
	air supplied system must be used if protection is needed.
>250 ppm:	A fresh air supply system must be used (i.e. positive
	pressure self contained breathing apparatus)

Skin Protection Requirements: Equipment should prevent repeated or prolonged skin contact with the product. This may include rubber boots, resistant gloves, and other impervious and resistant clothing. Compatible materials may include butyl rubber, natural rubber, neoprene, nitrile rubber, viton and others. Review the equipment manufacture's compatibility data.

Eye Protection Requirements: Use chemical (indirectly vented) goggles when there is a potential for contact with product, including vapor. A full-face shield may be worn over goggles for additional protection, but not as a substitute for goggles.

Other Protective Equipment: Safety shower and eyewash fountain should be provided in the methanol handling area. Proper fire extinguishment equipment must be kept in the handling area.

Engineering Controls: Adequate ventilation to keep methanol concentrations below applicable standards when possible.

NOTE: See Section 2 for regulatory exposure guidelines.

9. PHYSICAL AND CHEMICAL PROPERTIES

Physical Form:	Liquid
Color:	Colorless
Odor:	Faintly sweet pungent odor like ethyl alcohol
Boiling Point:	
Melting point:	144° F
pH:	
Solubility:	100%
Specific Gravity:	$0.792 (@ 68^{\circ} F)$
Vapor Density:	$1.11 (@ 60^{\circ} F)$
Vapor Pressure:	1.86 psia (@ 68° F)
% Volatile by Volume:	
Molecular Weight:	32.04
Density:	6.63 lb. per gallon (@ 60° F)
Critical Temperature:	464° F
Critical Pressure:	1142 psia

10. <u>REACTIVITY</u>

Stability:	
Hazardous Polymerization:	

Decomposition:

Excessive heating and/or incomplete combustion will generate carbon monoxide, formaldehyde, and possibly unburned methanol.

Incompatibilities:

- a. Methanol has an explosive reaction with chloroform + sodium methoxide and diethyl zinc (see note following).
- b. Methanol has a violent reaction with alkyl aluminum salts, acetyl bromide, chloroform + sodium hydroxide, cyanuric chloride, nitric acid, etc. (See note following)
- c. Incompatible with beryllium dihydride, metals (potassium, magnesium, etc.), oxidants (barium, perchorate, bromine, chlorine, etc.), etc. (see note following)
- d. Dangerous; can react vigorously with oxidizing materials. (See note following)

NOTE: The incompatibilities above is a partial list taken from two books by Sax & Lewis: "Dangerous Properties of Industrial Materials", 9th. ed., 1995 and "Hawley's Condensed Chemical Dictionary", 11th. ed. 1987, both published by Van Nostrand Reinhold Company, New York. It is recommend that if additional information is needed, refer to these and other published information.

11. <u>TOXICOLOGICAL INFORMATION</u>

LDLo	Human:	143 mg/kg; Eye, Pul, GIT
	Mouse:	
LC_{50}	Rat:	64,000 ppm / 4 hours
LC ₅₀	Goldfish:	250 ppm / 11hours

12. ECOLOGICAL INFORMATION

- a. Methanol is harmful to aquatic life in low concentrations and may be hazardous if it enters water intakes.
- b. Local health and wildlife authorities, as well as operators of water intakes in the vicinity, should be notified of water releases.
- c. Biological Oxygen Demand: 0.6 to 1.12 lb./lb. in 5 days

13. <u>DISPOSAL CONSIDERATIONS</u>

Waste must be disposed of in accordance with federal, state, and local environmental control regulations. Waste methanol in concentrations equal to or greater than 24 % by weight meets the definition of an ignitable hazardous waste. Product grade methanol, when disposed, is a listed hazardous waste.

For large spills, maximize product recovery for reuse or recycling. Free liquid may be collected using explosion-proof pumps. For small spills, take up with sand or other non-combustible absorbent. Use registered transporters to move contaminated product/soil/water in D.O.T. approved containers. Dispose of materials at a licensed facility permitted to handle RCRA "Hazardous Wastes". Incineration is the recommended disposal method. Burn concentrated liquid in systems compatible with water-soluble waste. Biodegradation may be used on dilute aqueous waste. Assure emissions and effluents comply with applicable laws.

14. TRANSPORTATION INFORMATION

D.O.T. Shipping Name:	Methanol
D.O.T. Hazard Class:	Flammable Liquid, Class 3
U.N. / N.A. Number:	1230
D.O.T. Placard:	Flammable Liquid, Class 3, color: red
OSHA Label Required:	Yes
RQ (Reportable Quantity):	5000 pounds or approx. 755 gallons
STCC Number:	4909230

15. <u>REGULATORY INFORMATION</u>

OSHA: This product is considered a hazardous material under criteria of the Federal OSHA Hazard Communication Standard 29 CFR 1910.1200.

SARA TITLE III:

- a. EHS (Extremely Hazardous Substances) List: Not Listed **Note:** Chemicals on the original list that do not meet the toxicity criteria but because of their high production volume and recognized toxicity are considered chemicals of concern ("other chemicals").
- b. RQ (Reportable Quantity): Not Listed
- c. TPQ (Threshold Planning Quantity): Not Listed
- d. Section 313: "Specific Toxic Chemical Listings" 40 CFR Part 372 Methanol is subject to the reporting requirements of Section 313 and 40 CFR Part 372. Terra Nitrogen is required by 40 CFR 372.45 to notify certain customers as to which of its mixture or trade name products contain those chemicals. The purpose of that notification is to ensure that facilities that may be subject to reporting requirements of Section 313 and that use products of unknown formulation will have knowledge that they are receiving products that contain chemicals subject to those reporting requirements.

CERCLA Hazardous Substances List:

- a. RQ (Reportable Quantity): 5000 pounds or approx. 755 gallons
- b. Regulation: "Designation, Reportable Quantities, Notification" 40 CFR 302

TSCA Inventory:

Listed (RTECS)

16. OTHER INFORMATION

- Nov. 5, 1996: The MSDS was rewritten to comply with ANSI Standard Z400.1-1993.
- Feb. 16, 1999: Revised to make minor typographical and editorial changes.
- April 1, 2001: Revised to change the mailing address of Terra Nitrogen Corporation and to make minor editorial changes.

The information and recommendations herein are taken from data contained in independent, industry-recognized references including but not limited to NIOSH, OSHA, NFPA, D.O.T. ERG, MEDITEXT, HAZARDTEXT, CHRIS, and SAX's Dangerous Properties of Industrial Materials - ninth edition. Thus, Terra Nitrogen Corporation makes no guarantee, warranty or other representation concerning this substance, since conditions of its use are beyond the control of the company. Terra Nitrogen Corporation disclaims any liability for loss or damage incurred in connection with the use of this substance.

Innovative technologies and services for environmental professionals.



Safety Data Sheet BOOST^{••} Wastewater Micronutrient Supplement

Section 1: Identification

- 1.1 PRODUCT IDENTIFIER: Product Name: BOOST Product Number: Not available CAS Number: Not applicable Synonyms: Micronutrient Product Description: Wastewater Micronutrient Supplement Product Type: Dry powder
- 1.2 RELEVANT IDENTIFIED USES OF THE SUBSTANCE/MIXTURE AND USES ADVISED AGAINST: Product Uses: Wastewater Micronutrient

1.3 DETAILS OF THE SUPPLIER OF THE SAFETY DATA SHEET:

Environmental Business Specialists, LLC 1930 Surgi Drive Mandeville, LA USA 70448 **E-mail:** info@ebsbiowizard.com **Website:** www.ebsbiowizard.com

1.4 EMERGENCY TELEPHONE NUMBER/S: Emergency Phone Number: (800) 424-9300 (CHEMTREC) Company Phone Number: (985) 674-0660 Company Fax Number: (985) 674-3483

Section 2: Hazards Identification

2.1 CLASSIFICATION OF SUBSTANCE OR MIXTURE: Acute Toxicity, Oral Category 4: Harmful if swallowed. Acute Toxicity, Dermal Category 5: May be harmful if contacts skin. Acute Toxicity, Inhalation Category 5: May be harmful if inhaled.

2.2 LABEL ELEMENTS: Signal Word: Warning. Hazard Pictograms:



Hazard Statements: May cause slight irritation to eyes, skin, respiratory system, and digestive tract.

Precautionary Statement:

Prevention: Wear protective gloves. Wear eye and face protection.

Response: IF INGESTED, give large quantities of water to dilute. Consult a physician promptly. IF ON SKIN OR CLOTHING, immediately flush skin with water. If irritation persists, seek medical attention. IF IN EYES, immediately flush eyes thoroughly with water for at least 15 minutes. If irritation persists, seek medical attention.

Storage: Keep out of extreme temperatures. Avoid strong acids and alkali compounds. Avoid oxides of carbon and nitrogen.

Disposal: Disposal is subject to federal, state, and local regulations.

2.3 OTHER HAZARDS:

Other Hazards That Do Not Result in Classification: Not applicable.

Section 3: Composition/Information on Ingredients

3.1 Buffering agents: 50% Bran carrier and growth media: 50% Contains no hazardous components as listed in 29 CFR 1900.1000 or other pertinent sections of OSHA regulations. Percentage Compound Sodium sesquicarbonate 40-60%

CAS No.	
533-96-0-2	

Section 4: First Aid Measures

4.1 DESCRIPTION OF FIRST AID MEASURES:

Eye Contact: Immediately flush eyes with plenty of water for at least 15 minutes. Examine and treat by medical personnel.

Skin Contact: Remove contaminated clothing and footwear. Wash material off the skin with plenty of soap and water. Wash clothing and footwear before reuse.

Inhalation: Remove victim to fresh air.

Ingestion: May lead to nausea or diarrhea. Drink water to dilute. Call poison control center. Induce vomiting only if advised by physician or poison control center.

4.2 MOST IMPORTANT SYMPTOMS AND EFFECTS, BOTH ACUTE AND DELAYED: Potential Acute Health Effects

Eye Contact: Slight irritation.

Skin Contact: Skin irritation.

Inhalation: Slight hazard.

Ingestion: Material is slightly toxic.

Over-Exposure Signs/Symptoms

Eye Contact: Adverse symptoms may include the following: pain or irritation, watering, redness.

Skin Contact: Adverse symptoms may include the following: irritation, redness.

Inhalation: Not considered an inhalation hazard.

Ingestion: Adverse symptoms may include the following: nausea, diarrhea, and diuresis.

4.3 INDICATION OF ANY IMMEDIATE MEDICAL ATTENTION AND SPECIAL TREATMENT NEEDED: Notes to Physician: Treat symptoms. Contact poison control center immediately if large

quantities have been ingested.

Specific Treatments: No specific treatment.

Section 5: Firefighting Measures

5.1 EXTINGUISHING MEDIA:

Suitable Extinguishing Media: No special requirements; water and foam are suitable. Unsuitable Extinguishing Media: All acceptable.

5.2 SPECIAL HAZARDS ARISING FROM THE SUBSTANCE OR MIXTURE: Hazards from the Substance or Mixture: No hazards exist. Hazardous Combustion Products: None known.

5.3 **ADVICE FOR FIREFIGHTERS:**

Special Precautions for Firefighters: In event of fire, wear a NIOSH-approved self-contained breathing apparatus. Use water spray to keep containers cool.

Special Protective Equipment for Firefighters: NIOSH-approved self-contained breathing apparatus and protective clothing should be worn in fighting fires involving chemicals.

Section 6: Accidental Release Measures

- 6.1 PERSONAL PRECAUTIONS, PROTECTIVE EQUIPMENT, AND EMERGENCY PROCEDURES: For Non-Emergency Personnel: Wear approved respirator for nuisance dust during cleanup. For Emergency Responders: Refer to section 5.3 for specialized equipment.
- **6.2 ENVIRONMENTAL PRECAUTIONS:** No special precautions.
- 6.3 METHODS AND MATERIALS FOR CONTAINMENT AND CLEANING UP: Small Spills: For small spills, flush to waste treatment sewer (product is biodegradeable). Large Spills: For large spills, contain and collect for reuse. Accidental: In case of accident or road spill notify CHEMTREC (800-424-9300).

Section 7: Handling and Storage

- 7.1 PRECAUTIONS FOR SAFE HANDLING: Protective Measures: Prevent skin and eye contact. Advice on General Occupational Hygiene: Wash hands thoroughly with soap and water after use.
- 7.2 CONDITIONS FOR SAFE STORAGE, INCLUDING INCOMPATIBILITIES: Keep Out of Reach of Children.
- 7.3 SPECIFIC END USE(S): Recommendations: Not available. Industrial Sector-Specific Solutions: Not available.

Section 8: Exposure Controls/Personal Protection

- 8.1 CONTROL PARAMETERS: Occupational Exposure Limits: Minimize exposure in accordance with good hygiene practice.
- **8.2** EXPOSURE CONTROLS:

Appropriate Engineering Controls: None known.
Individual Protection Measures
Hygiene Measures: Minimize exposure in accordance with good hygiene practice.
Eye/Face Protection: None required.
Skin Protection: None required.
Body Protection: None required.
Respiratory Protection: None required as product is contained in water soluble bags.

Section 9: Physical and Chemical Properties

7.1	Physical State: Powder	Upper/Lower Flammability/Explosive Limits: Not
	Color: Straw	available.
	Odor: Musty	Vapor Pressure: Not available.
	Odor Threshold: Not available.	Vapor Density: Not available.
	pH (typical): 6.0 to 9.0 @ 1% in water	Density (lb/gal): Not available.
	Melting Point/Freezing Point: Not available.	Solubility (ies): Dispersible in water
	Boiling Point: Not available.	Partition Coefficient: n- octanol/water: Not
	Flash Point: Non-flammable.	available.
	Evaporation Rate: Not applicable.	Auto-Ignition Temperature: Not available.
	Flammable Limits: Not applicable.	Decomposition Temperature: Not available.
	Burning Time: Not available.	Viscosity: Not available.
	Burning Rate: Not available.	Specific Gravity (@ 60 ⁰ F): 0.6 to 0.7 grams/cc

Section 10: Stability and Reactivity

- **10.1 REACTIVITY:** No specific reactivity data available for product or product ingredients.
- **10.2 CHEMICAL STABILITY:** Stable during normal use and storage.
- 10.3 POSSIBILITY OF HAZARDOUS REACTIONS: Will not occur.
- **10.4 CONDITIONS TO AVOID:** Avoid extreme temperatures.
- **10.5 INCOMPATIBLE MATERIALS:** Strong acids or alkali compounds may inactivate cultures. Incompatible with aluminum powder, fluorine, and molten lithium.
- **10.6 HAZARDOUS DECOMPOSITION PRODUCTS:** Oxides of carbon and nitrogen. Can release large amounts of carbon dioxide gas.

Section 11: Toxicology Information

11.1 INFORMATION ON TOXICOLOGICAL EFFECTS:

Acute Toxicity:

Product/Ingredient Name	Result	Species	Dose	Exposure
BOOST	N/A	N/A	N/A	N/A
Irritation/Corrosion:				

Product/Ingredient Result Sp

Product/Ingredient Name	Result	Species	Dose	Exposure
BOOST	N/A	N/A	N/A	N/A

Sensitizer: Not available.

Mutagenicity: None known.

Carcinogenicity: Not available.

Reproductive Toxicity: Not available.

Teratogenicity: Not available.

Specific Target Organ Toxicity (Single Exposure): Not available.

Specific Target Organ Toxicity (Repeated Exposure): Not available.

Aspiration: Not available.

INFORMATION ON TOXICOLOGICAL EFFECTS: CONT'D

Likely Routes of Exposure: Routes of entry include oral, dermal, and inhalation.

Potential Acute Health Effects

Inhalation: May cause allergic response in susceptible or hypersensitive individuals upon repeated or prolonged exposure.

Ingestion: May lead to nausea or diarrhea. Relative to other materials, this product is rarely toxic by ingestion. Irritation of the mouth, pharynx, esophagus and stomach may develop following ingestion.

Skin Contact: May cause slight irritation if prolonged exposure or if individual has a history of dermal allergic reaction.

Eye Contact: May cause irritation.

Symptoms Related to Physical, Chemical, and Toxicological Characteristics

Inhalation: Adverse symptoms may include nausea, vomiting, or headache.

Ingestion: Adverse symptoms may include nausea, vomiting, headache, diarrhea, or diuresis. **Skin Contact:** No specific data.

Eye Contact: Adverse symptoms may include pain, irritation, watering, or redness.

Delayed/Immediate Effects and Chronic Effects From Short and Long-Term Exposure

Short-term Exposure: Not available.

Long-term Exposure: Not available.

Potential Chronic Health Effects: Not available.

Section 12: Ecological Information

12.1 Toxicity: No toxicity studies have been conducted on this product.

- 12.2 Persistence and Degradability: Not available.
- 12.3 Bioaccumulative Potential: Not available.
- 12.4 Mobility in Soil: Not available.
- 12.5 Results of PBT and vPvB Assessment: Not available.
- **12.6 Other Adverse Effects:** Proper use and disposal should not cause a significant environmental impact. Slightly toxic to non-toxic based on the Federal Insecticide, Fungicide, and Rodenticide Act (FIFRA) acute toxicity ratings.

Section 13: Disposal Considerations

13.1 Product

Methods of Disposal: Disposal of this product or product residues must be in accordance with all local, state, and federal regulations.

13.2 <u>Packaging</u>

Methods of Disposal: Rinse thoroughly and dispose according to local, state, and federal regulations.

Section 14: Transportation Information

D.O.T Proper Shipping Name: Chemicals not otherwise indexed [NOI], non-hazardous. **Hazard Class:** Not applicable.

Section 15: Regulatory Information

OSHA: This product is not known to be a "Hazardous Chemical" as defined by the OSHA Hazard Communication Standard, 29 CFR 1910.1200

TSCA: All intentional ingredients are listed on the TSCA inventory.

SARA:	Compound	CAS No.	311	312	313
	Sodium sesquicarbonate	533-96-0-2	YES	YES	NO

<u>CERCLA Reportable Quantity</u>: Not applicable.

State of California, **Proposition 65:** No components of these products are listed under state of California Proposition 65 to cause cancer and birth defects or other reproductive harm.

Section 16: Other Information

NFPA 704: National Fire Protection Association

0 = minimal hazard, 1 = slight hazard, 2 = moderate hazard,

3 = severe hazard, 4 = extreme hazard



This product is a non-pressure, non-hazardous, non-flammable,

non-regulated, safe-handling dry product.

N/A = Not Available/Not Applicable

Issue Date: 6/1/2014 **Expiration Date:** 6/1/2017

Disclaimer: This SDS was prepared in accordance with ANSI guidelines based on available information. We provide this data sheet as a service to our customers and, in the event of an accident, to regulatory and enforcement agencies. We believe the information to be reliable. EBS provides no express or implied warranties as to the accuracy or use of this information.

Material Safety Data Sheet

Revision Issued:1/31/2013Supersedes:10/23/2009F				First Issued:	4/11/1996			
Section I – Produc	Section I – Product and Company Identification							
Product Name: Phosphoric Acid 85-90% Food Grade					PotashCorp	MSDS No.:	88	
						ERG No.:	154	
	1101 Skokie	Blvd., Northbrook	k, IL 60062					
	Phone (800) 241-6908 / (847) 849-4200				Flammability			
PCS Sales	Saskatoon, Phone (800)	Suite 500, 122 – 1 st Avenue South Saskatoon, Saskatchewan Canada S7K7G3 Phone (800) 667-0403 from Canada (800) 667-3930 from USA			Health 3 0 Instability			
	Emergencie	es (800) 424-9300	(CHEMTREC)		Speci	fic Hazard		
	Web Site <u>w</u>	ww.potashcorp.cor	<u>n</u>		NFPA Code			
	Health Eme	rgencies, Contact	Your Local Poiso	n Center				
			-			-		
Common Name:	oric Acid Formu	la: H ₃ PO ₄	Synonym:	,	CMA85, FG85, , LAA, LAALS	Uses:	Food Grade, Industrial	
			•			•		

Section II – Composition / Information On Ingredients

		Exposure Limits								
Chemical Name	CAS No.	OSHA PEL		TLV – TWA		STEL		CEIL		% by
		mg/m ³	ppm	Weight						
Phosphoric Acid	7664-38-2	1		1		3				85-90

Section III – Hazard Identification					
Potential Acute Health Effects:					
Eyes and Skin:	Contact causes eye irritation, may cause burns or blindness. Substance is corrosive. May cause severe burns and ulceration.				
Inhalation:	Inhalation can cause irritation or corrosive burns to the upper respiratory system, including nose, mouth, and throat. Lung irritation, pulmonary edema, and chemical pneumonitis can also occur.				
Ingestion:	Ingestion causes irritation and can cause corrosive burns to mouth, throat and stomach resulting in hemorrhaging and permanent damage. Can be fatal if swallowed.				
Potential Chronic Health Effects:	Long-term exposure may cause upper respiratory disease and irritation of the skin.				
CARCINOGENICITY LISTS	IARC Monograph: No NTP: No	OSHA: No			

Section IV	Section IV – First Aid Measures				
Eyes:	Immediately flush eyes (holding eyelids apart) with plenty of water for at least 15 minutes. Get medical attention.				
Skin:	Immediately flush skin with plenty of water while removing contaminated clothing. Get medical attention if irritation develops or persists.				
Ingestion:	Do not induce vomiting. Drink large amounts of water (or milk if available) to dilute the acid. Get medical attention immediately.				
Inhalation:	Remove to fresh air. If breathing has stopped, give artificial respiration with the aid of a pocket mask equipped with a one way valve or other proper respiratory medical device. If breathing with difficulty, give oxygen. Observe for possible delayed reaction.				

Section V – Fire Fighting Measures						
Flash Point:	Non-flammableAutoignition Temperature:Not Applicable		Not Applicable			
Lower Explosive Limit:	Not Applicable	Upper Explosive Limit:	Not Applicable			
Unusual Fire and Explosion Hazards:	Phosphoric Acid is not flammable however the following hazards can occur when exposed to extreme heat: release of phosphorus oxides and/or phosphine from thermal decomposition and hydrogen from reaction with metals.					
Extinguishing Media: Phosphoric acid is not flammable; use most appropriate agent to extinguish surrounding mate		inguish surrounding material.				
Special Firefighting Procedures and Equipment:Keep personnel removed from and upwind of fire. Wear full fire-fighting turn-out gear (full Bunker ge and respiratory protection (SCBA). Cool containers containing phosphoric acid with water spray to prevent rupture.						

Section VI – Accidental Release Measures

Small Spill:	Neutralize acid spill with alkali such as soda ash, sodium bicarbonate, limestone or lime. Absorb material with an inert material such as sand, vermiculite, diatomaceous earth or other absorbent material and place in chemical waste container to be disposed at an appropriate waste disposal facility according to current applicable laws and regulations and product characteristics at time of disposal. Adequate ventilation is required for soda ash due to the release of carbon dioxide gas. No smoking in spill area.
Large Spill:	Contain spill with dikes and transfer the material to appropriate containers for reclamation or disposal. Absorb remaining spill with an inert material such as sand, vermiculite or other absorbent material and place in chemical waste container to be disposed at an appropriate waste disposal facility according to current applicable laws and regulations and product characteristics at time of disposal. Neutralize residue with alkali such as soda ash, sodium bicarbonate, limestone or lime. Adequate ventilation is required for soda ash due to the release of carbon dioxide gas. No smoking in spill area.
Release Notes:	If spill could potentially enter any waterway, including intermittent dry creeks, contact the local authorities. If in the U.S., contact the US COAST GUARD NATIONAL RESPONSE CENTER toll free number 800-424-8802. In case of accident or road spill notify: CHEMTREC IN USA at 800-424-9300; CANUTEC in Canada at 613-996-6666 CHEMTREC in other countries at (International code)+1-703-527-3887.
Comments:	See Section XIII for disposal information and Section XV for regulatory requirements. Large and small spills may have a broad definition depending on the user's handling system. Therefore, the spill category must be defined at the point of release by technically qualified personnel.

Section VII – Handling and Storage

Ventilation:	Use with adequate ventilation.
Handling:	Use appropriate personal protective equipment as specified in Section VIII. Avoid contact with skin and eyes. Avoid inhalation and ingestion.
Storage:	Store in unopened container in cool, well ventilated area, away from potential sources of heat and fire. Keep away from combustible materials, strong bases and metals. Large storage tanks should be bermed and electrically grounded. Avoid using unprotected steel containers.

Section VIII – Exposure Controls/ Personal Protection						
Engineering Controls:	Good ventilation should be sufficient to control airborne levels.					
Personal Protection:	Personal Protection:					
Eye Protection:	Wear chemical splash goggles and face shield (ANSI Z87.1 or approved equivalent) when eye and face contact is possible due to splashing or spraying of material.					
Protective Clothing:	Where contact is likely, wear chemical-resistant gloves, a chemical suit, rubber boots and chemical safety goggles plus a face shield.					
Respiratory Protection:	Wear NIOSH approved respiratory protective equipment when vapor or mists may exceed applicable concentration limits.					
Other Protective Clothing or Equipment:	Facilities storing or utilizing this material should be equipped with an eyewash facility and a safety shower.					

Section IX – Physical and Chemical Properties						
Appearance/Color/Odor:	Clear, colorless liquid with no odor	Boiling Point:	158°C (85% H ₃ PO ₄)			
Melting Point/Range:	21.1°C (85% H ₃ PO ₄)	Boiling Point Range:	135-158°C (75-85% H ₃ PO ₄)			
Solubility in Water:	750-850 g/L (high solubility)(75-85% H ₃ PO ₄)	Vapor Pressure (mmHg):	2-1 mm Hg @ 25°C (low volatility))			
Specific Gravity:	1.7 @ 25°C/15.5°C	Molecular Weight:	98			
Vapor Density:	3.4 (air = 1)	% Volatiles:	Not Applicable			
Bulk Density:	14 lbs/gal	Evaporation Rate:	Not Applicable			
pH:	1-1.5 at 1-10 g/L	Freezing Point:	21.1°C (85% H ₃ PO ₄)			
Viscosity:	47-72 cp @ 20°C, 23-33 cp @ 40°C	Density:	1.68-1.74 g/mL @ 25 ⁰ C			

Section X – Stability ar	Section X – Stability and Reactivity				
Stability:	This product is hygroscopic, but is stable under normal conditions of storage, handling and use.				
Hazardous Polymerization:	Will not occur				
Conditions to Avoid:	High temperatures				
Materials to Avoid (Incompatibles):	Bases, aluminum, copper, mild steel, brass and bronze				
Hazardous Decomposition Products:	Phosphorus oxides and/or phosphine from thermal decomposition and hydrogen gas from reaction with metals.				

Section XI – Toxicolog	gical Information						
Significant Routes of Exposure:	Eyes, Skin, Respiratory System, Digestive Tr	Eyes, Skin, Respiratory System, Digestive Tract					
	Acute Oral Toxicity:	(Rat) LD ₅₀ = 1,530 mg/kg bw.					
Toxicity to Animals:	Acute Inhalation Toxicity:	(Guinea pig, mouse, rat, rabbit) 1-hr: $LC_{50} = 61 - 1,689$ mg/m ³ P ₂ O ₅ .					
	Acute Toxicity: Other Routes:	No data available					
	Acute Dermal Toxicity:	(Rabbit) 24–hr: LD ₅₀ (85-75% H ₃ PO ₄) = >1,260 – >3,160 mg/kg bw.					
	Repeated Dose Toxicity:	No data available					
	Eye & Skin Irritation/Corrosion:	Eye: (Rabbit) OECD Guideline 405: Not irritating at 17% solution but severe irritation at higher concentrations. Skin: (Rabbit) 24-hr: Highly irritating to corrosive.					
	Developmental Toxicity/Teratogenicity:	No data available					
	Bacterial Genetic Toxicity In-Vitro: Gene Mutation:	(S. <i>typhimurium</i>) Bacterial reverse mutation assay: Negative					
Special Remarks on Toxicity to Animals:	Non-Bacterial Genetic Toxicity In-Vitro: Chromosomal Aberration:	(Sea urchin) Embryo and sperm assays: Aberrations caused at pH 6.5.					
	Toxicity to Reproduction:	(Rat) One-generation: 375 mg/kg bw did not affect offspring growth in rats.					
	Carcinogenicity:	No data available					
Other Effects on Humans:	Inhalation: 10,000 mg/m ³ is immediately dangerous to life (IDLH). Dermal contact: May irritate eyes and skin.						
Special Remarks on Chronic Effects on Humans	No data available						
Special Remarks on Other Effects on Humans:	No data available	No data available					

Section XII – Ecological Information					
	EPA Ecological Toxicity rating :	High			
	Acute Toxicity to Fish:	(L. macrochirus (bluegill sunfish)) 96-hr static: LC ₅₀ = pH 3.0–3.5.			
	Chronic Toxicity to Fish:	Mosquito fish: $LC_{50} = 138 \text{ mg/L}$; 96 hours			
	Acute Toxicity to Aquatic Invertebrates:	(<i>Daphnia magna</i>) 12-hr static: $EC_{50} = pH 4.6$; (<i>Daphnia pulex</i>) 12-hr static: $EC_{50} = pH 4.1$; (<i>Gammarus pulex</i>) 12-hr static: $LC_{50} = pH 3.4$.			
Ecotoxicity	Chronic Toxicity to Aquatic Invertebrates:	No data available			
	Toxicity to Aquatic Plants:	Dangerous to aquatic plants at high concentrations.			
	Toxicity to Bacteria:	(Activated sludge): $EC_{50} = pH 2.55$.			
	Toxicity to Soil Dwelling Organisms:	No data available			
	Toxicity to Terrestrial Plants:	(Peas, beans, beets, rapeseed and weeds) Sprayed with 15-20% solution of H_3PO_4 : Foliage was destroyed on all plants.			
	Stability in Water:	Ionic dissociation in water.			
Environmental Fate:	Stability in Soil:	Dissolves some soil material (carbonates).			
	Transport and Distribution:	Under acidic soil conditions, sparsely soluble phosphates tend to solubilize and may migrate to water.			
Toxicity:	Inorganic phosphates have the potent reduce the available oxygen for aquati	ial to increase the growth of freshwater algae, whose eventual death will ic life.			
Degradation Products:	Biodegradation:	Under anaerobic conditions, microorganisms may degrade the product to phosphine.			
	Photodegradation:	No data available			

Section XIII – Dispo	Section XIII – Disposal Considerations				
Product Disposal:	Dispose of waste at an appropriate waste disposal facility according to applicable laws and regulations. Neutralize with lime or other base. Collect in appropriate containers. Dispose of at an appropriate waste disposal facility in accordance with current applicable laws and regulations and product characteristics at time of disposal.				
General Comments:	None				

Section XIV – Transportation Information						
	USDOT	TDG - Canada				
Proper Shipping Name:	Phosphoric Acid, Solution	Phosphoric Acid, Solution				
Hazard Class:	8	8				
Identification Number:	UN1805	UN1805				
Packing Group (Technical Name):		III				
Labeling / Placarding:	Corrosive	Corrosive				
Authorized Packaging:	Rail: Class DOT 103, 104, 105, 109, 111, 112, 114, 115, or 120 tank car tanks; Class 106 or 110 multi-unit tank car tanks and AAR Class 203W, 206W, and 211W tank car tanks. Truck: DOT specification MC 300, MC 301, MC 302, MC 303, MC 304, MC 305, MC 306, MC 307, MC 310, MC 311, MC 312, MC 330, MC 331, DOT 406, DOT 407, and DOT 412 cargo tank motor vehicles.					
Notes:	TDG Note (Canada): If product exceeds the "RQ" shall be added before or after the basic					

Section XV – Regulato	ory Inform	nation									
	and 312 c	of the Supe	erfund Amendm	ent an	g to the EPA Haz d reauthorization ollowing categori	Act of 1					
UNITED STATES: SARA Hazard Category:	Fire:	No	Pressure Generating:	No	Reactivity:	No	Acute:	Chronic:	No		
	40 CFR P	40 CFR Part 355 - Extremely Hazardous Substances:						None Applicable			
	40 CFR Part 370 - Hazardous Chemical Reporting: Applicable										
	All intentional ingredients listed on the TSCA inventory.										
SARA Title III Information:	This prod the Super	his product contains the following substances subject to the reporting requirements of Title III (EPCRA) of e Superfund amendments and Reauthorization Act of 1986 and 40 CFR Part 372:									

Chemical		CAS NO.	Percent		CLA RQ	SARA (1986) Reporting				
	onennear		0/10/110:	by Weight		bs)	311	312	313	
	Phosphoric Acid		7664-38-2	85-90	5	000	Yes	Yes	No	
	A/Superfund, 40 arts 117, 302: If this product contains components subject to substances designated as CERCLA reportable Quantity (RQ) Substances, it will be designated in the above table with the RQ value in pounds. If there is a release of RQ Substance to the environment, notification to the National Response Center, Washington D.C. (1-800-424- 8802) is required.								RQ	
		WHMIS H	azard Symbol a	Ind Classifica	tion:	This produ	ct is WHMIS	controlled. Cat	egory E	
CANADA: Ingredient Disclosure List:				-	This product does contain ingredient(s) on this list					
	0/11/12/11	ental Protection:			All intentional ingredients are listed on the DSL (Domestic Substance List).				ic	
	EINECS#:	(Phospho	oric Acid) 231-63	3-2						
Cal	ifornia: Prop 65:	This is no	This is not a chemical known to cause cancer, nor is it listed.							

Section XVI – Other Information							
NFPA Hazard Ratings:	Health: 3	Flammability: 0	Instability: 0	Spe	cial Hazards:		
NIFA Hazaru Natings.	0 = Insignificant	1 = Slight	2 = Moderate	3 = High	4 = Extreme		
COMMENTS:							
Section(s) changed since last revision:							

Although the information contained is offered in good faith, SUCH INFORMATION IS EXPRESSLY GIVEN WITHOUT ANY WARRANTY (EXPRESS OR IMPLIED) OR ANY GUARANTEE OF ITS ACCURACY OR SUFFICIENCY and is taken at the user's sole risk. User is solely responsible for determining the suitability of use in each particular situation. PCS Sales specifically DISCLAIMS ANY LIABILITY WHATSOEVER FOR THE USE OF SUCH INFORMATION, including without limitation any recommendation which user may construe and attempt to apply which may infringe or violate valid patents, licenses, and/or copyright.

Material Safety Data Sheet

Material Name: Sodium Bicarbonate

ID: C1-184

*** Section 1 - Chemical Product and Company Identification ***

Part Number: Technical, Industrial, Conditioned, USP

Chemical Name: Sodium Bicarbonate

Product Use: For Commercial Use

Synonyms: Sodium hydrogen carbonate; sodium acid carbonate; carbonic acid monosodium salt; bicarbonate of soda; baking soda. **Supplier Information**

Chem One Ltd.

8017 Pinemont Drive, Suite 100 Houston, Texas 77040-6519 Phone: (713) 896-9966 Fax: (713) 896-7540 Emergency # (800) 424-9300 or (703) 527-3887

General Comments: FOR COMMERCIAL USE ONLY; NOT TO BE USED AS A PESTICIDE.

NOTE: Emergency telephone numbers are to be used only in the event of chemical emergencies involving a spill, leak, fire, exposure, or accident involving chemicals. All non-emergency questions should be directed to customer service.

*** Section 2 - Composition / Information on Ingredients ***

CAS #	Component	Percent				
144-55-8	Sodium Bicarbonate	99-100				
Component Inf	Component Information/Information on Non-Hazardous Components					

This product is not considered hazardous under 29 CFR 1910.1200 (Hazard Communication).

*** Section 3 - Hazards Identification ***

Emergency Overview

Sodium Bicarbonate is an odorless solid, consisting of white granules or powder. Prolonged or repeated contact may cause irritation to the eyes, skin, and the respiratory system. When heated to decomposition it emits acrid smoke, fumes, and carbon dioxide. Firefighters should wear full protective equipment and clothing.

Hazard Statements

CAUTION! PROLONGED OR REPEATED CONTACT MAY CAUSE IRRITATION TO THE EYES, SKIN, AND RESPIRATORY SYSTEM. Avoid breathing dust. Do not get in eyes, on skin or on clothing. Keep container closed when not in use. Use with adequate ventilation. Wash thoroughly after handling.

Potential Health Effects: Eyes

Dusts can irritate the eyes.

Potential Health Effects: Skin

Prolonged or repeated skin contact with this product may cause mild irritation.

Potential Health Effects: Ingestion

Sodium Bicarbonate is of low oral toxicity; however, ingestion of large amounts of Sodium Bicarbonate can cause metabolic alkalosis. Symptoms of overexposure may include thirst, abdominal pain, gastroenteritis, and inflammation of the gastrointestinal tract. Distention or rupture of the gastrointestinal tract can occur, due to generation of carbon dioxide gas. Chronic ingestion of Sodium Bicarbonate in large quantity produces "rebound" in acid secretion and may also cause crystallization of phosphates in kidney leading to kidney stones. Chronic ingestion of Sodium Bicarbonate can lead to interference in the blood-clotting process.

Potential Health Effects: Inhalation

Dusts of this product can be irritating to the respiratory system. Symptoms may include coughing and choking. Chronic inhalation exposure may cause increase in mucosal flow in the nose and respiratory system airways. This symptom normally disappears after exposure ends.

HMIS Ratings: Health Hazard: 1 Fire Hazard: 0 Physical Hazard: 0

Hazard Scale: $0 = Minimal \ 1 = Slight \ 2 = Moderate \ 3 = Serious \ 4 = Severe \ * = Chronic hazard$

* * * Section 4 - First Aid Measures * * *

First Aid: Eyes

Immediately flush eyes with plenty of water for 15 minutes. If irritation develops or persists, seek medical attention immediately. First Aid: Skin

If irritation occurs, wash gently and thoroughly with water and non-abrasive soap. If irritation persists, seek medical attention. **First Aid: Ingestion**

DO NOT INDUCE VOMITING, unless directed by medical personnel. Have victim rinse mouth thoroughly with water, if conscious. Never give anything by mouth to a victim who is unconscious or having convulsions. If vomiting occurs naturally, have victim lean forward to reduce risk of aspiration. Contact a physician or poison control center immediately.

* * * Section 4 - First Aid Measures (Continued) * * *

First Aid: Inhalation

Remove source of contamination or move victim to fresh air. Apply artificial respiration if victim is not breathing. Do not use mouth-to-mouth method if victim ingested or inhaled the substance; induce artificial respiration with the aid of a pocket mask equipped with a one-way valve or other proper respiratory medical device. Administer oxygen if breathing is difficult. Get immediate medical attention.

First Aid: Notes to Physician

Provide general supportive measures and treat symptomatically.

* * * Section 5 - Fire Fighting Measures * * *

Method Used: Not available

Lower Flammable Limit (LEL): Not available

Flammability Classification: Not available

Flash Point: Not available

Upper Flammable Limit (UEL): Not available

Auto Ignition: Not available

Rate of Burning: Not available

General Fire Hazards

If extremely large quantities of Sodium Bicarbonate are involved in a fire, significant levels of carbon dioxide may be generated. Soda ash (sodium carbonate), another decomposition product resulting from heating above 200 deg F, is a respiratory, skin, and eye irritant.

Hazardous Combustion Products

When heated to decomposition Sodium Bicarbonate emits acrid smoke, fumes, and carbon dioxide and sodium oxides.

Extinguishing Media

Use methods for the surrounding fire and other materials involved in the fire. Use water spray, dry chemical, carbon dioxide or foam.

Fire Fighting Equipment/Instructions

Firefighters should wear full protective clothing including self contained breathing apparatus.

NFPA Ratings: Health: 1 Fire: 0 Reactivity: 0 Other:

Hazard Scale: $0 = Minimal \ 1 = Slight \ 2 = Moderate \ 3 = Serious \ 4 = Severe$

* * * Section 6 - Accidental Release Measures * * *

Containment Procedures

Stop the flow of material, if this can be done without risk. Contain the discharged material. If sweeping of a contaminated area is necessary use a dust suppressant agent, which does not react with product (see Section 10 for incompatibility information).

Clean-Up Procedures

Wear appropriate protective equipment and clothing during clean-up. Shovel the material into waste container. Thoroughly wash the area after a spill or leak clean-up. Prevent spill rinsate from contamination of storm drains, sewers, soil or groundwater.

Evacuation Procedures

Evacuate the area promptly and keep upwind of the spilled material. Isolate the spill area to prevent people from entering. Keep materials which burn away from spilled material. In case of large spills, follow all facility emergency response procedures.

Special Procedures

Remove soiled clothing and launder before reuse. Avoid all skin contact with the spilled material. Have emergency equipment readily available.

* * * Section 7 - Handling and Storage * * *

Handling Procedures

All employees who handle this material should be trained to handle it safely. Do not breathe dust. Avoid all contact with skin and eyes. Use this product only with adequate ventilation. Wash thoroughly after handling.

Storage Procedures

Keep container tightly closed when not in use. Store containers in a cool, dry location, away from direct sunlight, sources of intense heat, or where freezing is possible. Material should be stored in secondary containers or in a diked area, as appropriate. Store containers away from incompatible chemicals (see Section 10, Stability and Reactivity). Storage areas should be made of fire-resistant materials. Post warning and "NO SMOKING" signs in storage and use areas, as appropriate. Use corrosion-resistant structural materials, lighting, and ventilation systems in the storage area. Floors should be sealed to prevent absorption of this material. Inspect all incoming containers before storage, to ensure containers are properly labeled and not damaged. Have appropriate extinguishing equipment in the storage area (i.e., sprinkler system, portable fire extinguishers).

* * * Section 7 - Handling and Storage (Continued) * * *

Storage Procedures (continued)

Sodium Bicarbonate tablets and effervescent tablets should be stored in tightly closed containers at a temperature less than 40 deg C, preferably between 15-30 deg C. Sodium Bicarbonate injection should be stored at a temperature less than 40 deg C, preferably between 15-30 deg C; freezing should be avoided. Empty containers may contain residual particulates; therefore, empty containers should be handled with care. Never store food, feed, or drinking water in containers which held this product. Keep this material away from food, drink and animal feed. Do not store this material in open or unlabeled containers. Limit quantity of material stored.

*** Section 8 - Exposure Controls / Personal Protection ***

Exposure Guidelines

A: General Product Information

No exposure guidelines have been established.

B: Component Exposure Limits

ACGIH, OSHA, and NIOSH have not developed exposure limits for any of this product's components.

The exposure limits given are for Particulates Not Otherwise Classified (PNOC).

OSHA: 15 mg/m³ TWA (Total dust)

5 mg/m³ TWA (Respirable fraction)

DFG MAKs 4 mg/m³ TWA (Inhalable fraction)

1.5 mg/m³ TWA (Respirable fraction)

Engineering Controls

Use mechanical ventilation such as dilution and local exhaust. Use a corrosion-resistant ventilation system and exhaust directly to the outside. Supply ample air replacement. Provide dust collectors with explosion vents.

PERSONAL PROTECTIVE EQUIPMENT

The following information on appropriate Personal Protective Equipment is provided to assist employers in complying with OSHA regulations found in 29 CFR Subpart I (beginning at 1910.132). Please reference applicable regulations and standards for relevant details.

Personal Protective Equipment: Eyes/Face

Wear safety glasses with side shields or chemical goggles. If necessary, refer to U.S. OSHA 29 CFR 1910.133.

Personal Protective Equipment: Skin

Wear appropriate work gloves for type of operation. Rubber gloves are recommended. If necessary, refer to U.S. OSHA 29 CFR 1910.138.

Personal Protective Equipment: Respiratory

None required where adequate ventilation conditions exist. If airborne concentration is high, use an appropriate respirator or dust mask. If respiratory protection is needed, use only protection authorized in the U.S. Federal OSHA Standard (29 CFR 1910.134), applicable U.S. State regulations. Oxygen levels below 19.5% are considered IDLH by OSHA. In such atmospheres, use of a full-facepiece pressure/demand SCBA or a full facepiece, supplied air respirator with auxiliary self-contained air supply is required under OSHA's Respiratory Protection Standard (1910.134-1998).

Personal Protective Equipment: General

Have an eyewash fountain and safety shower available in the work area. Use good hygiene practices when handling this material including changing and laundering work clothing after use.

* * * Section 9 - Physical & Chemical Properties * * *

Physical Properties: Additional Information

The data provided in this section are to be used for product safety handling purposes. Please refer to Product Data Sheets, Certificates of Conformity or Certificates of Analysis for chemical and physical data for determinations of quality and for formulation purposes.

formation par			
Appearance:	White, crystalline powder	Odor:	Odorless
Physical State:	Solid	pH:	8.3 (0.1 molar aq. soln @ 25 deg C); 8-9 (saturated soln)
Vapor Pressure:	Not applicable	Vapor Density:	Not applicable
Boiling Point:	Decomposes	Freezing/Melting Point:	50 deg C (122 deg F) [decomposes]
Solubility (H2O):	9.6 g/100g H ₂ O at 20 deg C	Specific Gravity:	2.16 @ 20 deg C
Other Solubilities	Insoluble in alcohol	Particle Size:	Not available
Bulk Density:	56-62.5 lb/ft3	Molecular Weight:	84.01
		Chemical Formula:	NaHCO3

*** Section 10 - Chemical Stability & Reactivity Information ***

Chemical Stability

Stable in dry air at room temperature. In moist air, Sodium Bicarbonate slowly decomposes generating carbon dioxide.

Chemical Stability: Conditions to Avoid

Heat and moisture and exposure to incompatibly chemicals.

Incompatibility

Avoid contact with oxidizing agents and strong acids. Contact with monoammonium phosphate, especially in the presence of water, may cause pressure to build due to the generation of ammonia and carbon dioxide gas; moisture will accelerate this reaction. Sodium potassium alloy can result in a violent reaction with certain extinguishing agents, such as Sodium Bicarbonate. Mixtures of Sodium Bicarbonate with 2-furaldehyde can spontaneously ignite, upon exposure to air. Sodium Bicarbonate is incompatible with dopamine hydrochloride, pentazocine lactate, many alkalodial salts, aspirin and bismuth salicylate.

Hazardous Decomposition

When heated to decomposition Sodium Bicarbonate emits acrid smoke, fumes, and carbon dioxide and sodium oxides. Decomposition in water also generates carbon dioxide.

Hazardous Polymerization

Will not occur.

*** Section 11 - Toxicological Information ***

Acute and Chronic Toxicity

A: General Product Information

Dusts can irritate the eyes. Prolonged or repeated skin contact with this product may cause mild irritation. Sodium Bicarbonate is of low oral toxicity; however, ingestion of large amounts of Sodium Bicarbonate can cause metabolic alkalosis. Sever alkalosis may be characterized by hyperirritability and tetany. In rare cases, cerebral edema can occur. Renal failure could occur in severe cases. Other human systemic effects include urine retention, changes in potassium levels, expansion of extracellular fluid volume, nausea and vomiting. Symptoms of overexposure may include thirst, abdominal pain, gastroenteritis, and inflammation of the gastrointestinal tract. Dusts of this product can be irritating to the respiratory system. Symptoms may include coughing and choking. Presumably, inhalation or ingestion of Sodium Bicarbonate over a long period of time might result in increased serum sodium levels, possibly with increased blood pressure and water retention. Evidence indicates that chronic use of Sodium Bicarbonate can interfere with the blood clotting process and that chronic ingestion of large amounts can lead to kidney stones.

B: Component Analysis - LD50/LC50

Sodium Bicarbonate (144-55-8)

LD₅₀ (Oral-Rat) 4220 mg/kg ; LD₅₀ (Oral-Mouse) 3360 mg/kg

B: Component Analysis - TDLo/TCLo/LD/LDLo

Sodium Bicarbonate (144-55-8)

TDLo (Intraperitoneal-Mouse) 40 mg/kg (female 7 days post): Teratogenic effects; TDLo (Oral-Infant) 1260 mg/kg: Pulmonary system effects, KID; TDLo (Oral-Man) 20 mg/kg/5 days-intermittent: Gastrointestinal tract effects; LC (Inhalation-Rat) > 900 mg/m³; TCLo (Inhalation-Rat) 77200 µg/kg/17 weeks

Carcinogenicity

A: General Product Information

No carcinogenicity data available for this product.

B: Component Carcinogenicity

None of this product's components are listed by ACGIH, IARC, OSHA, NIOSH, or NTP.

Epidemiology

Information not available.

Neurotoxicity

Information not available.

Mutagenicity

Mutation data are reported during unscheduled DNA synthesis via oral route to rats: Unscheduled DNA Synthesis (Oral-Rat) 50,400 mg/kg/4 week-continuous

Teratogenicity

Sodium Bicarbonate was not teratogenic in rats, mice, or rabbits. Sodium Bicarbonate should not be ingested during pregnancy due to the potential for sodium retention.

Other Toxicological Information

Information not available.

*** Section 12 - Ecological Information ***

Ecotoxicity

A: General Product Information

No information available.

B: Aquatic Toxicity

 LC_{50} (mosquito fish) 24 hours = 7700 mg/L; LC_{50} (mosquito fish) 48 hours = 7550 mg/L; LC_{50} (bluegill sunfish) 96 hours = 8250-9000 mg/L; Immobilization Threshold (*Daphnia* water flea) = 2350 mg/L; LC_{50} (mosquito fish) 24 hours = 7700 mg/L

Environmental Fate

Sodium Bicarbonate has no biological oxygen demand and will not cause oxygen depletion in aquatic environments. Persistence: If released to water, no significant effect is expected.

* * * Section 13 - Disposal Considerations * * *

US EPA Waste Number & Descriptions

A: General Product Information

As shipped, product is not considered a hazardous waste by the EPA.

B: Component Waste Numbers

No EPA Waste Numbers are applicable for this product's components.

Disposal Instructions

Review federal, provincial, and local government requirements prior to disposal. Disposal by controlled incineration or secure landfill may be acceptable.

*** Section 14 - Transportation Information ***

NOTE: The shipping classification information in this section (Section 14) is meant as a guide to the overall classification of the product. However, transportation classifications may be subject to change with changes in package size. Consult shipper requirements under I.M.O., I.C.A.O. (I.A.T.A.) and 49 CFR to assure regulatory compliance.

US DOT Information

Shipping Name: Non-regulated. Hazard Class: Not Applicable UN/NA #: Not Applicable Packing Group: Not Applicable Required Label(s): None Additional Info.: None.

International Air Transport Association (IATA)

For Shipments by Air transport: We classify this product as hazardous (Class 9) when shipped by air because 49 CFR 173.140 (a). "For the purposes of this subchapter, miscellaneous hazardous material (Class 9) means a material which presents a hazard during transportation, but which does not meet the definition of any other hazard class. This class includes: (a) Any material which has an anesthetic, noxious, or other similar property which could cause extreme annoyance or discomfort to a flight crew member so as to prevent the correct performance of assigned duties."

UN: UN 3077

Proper Shipping Name: Environmentally hazardous substance, solid, n.o.s. (sodium bicarbonate)

- Hazard Class: 9
- Packing Group: III

Passenger & Cargo Aircraft Packing Instruction: 911

Passenger & Cargo Aircraft Maximum Net Quantity: 400 kg

Limited Quantity Packing Instruction (Passenger & Cargo Aircraft): Y911

Limited Quantity Maximum Net Quantity (Passenger & Cargo Aircraft): 30 kg

Special Provisions: A97 A149

ERG Code: 9L

International Maritime Organization (I.M.O.) Classification

I.M.O. Classification: Sodium Bicarbonate is not regulated by the I.M.O.

*** Section 15 - Regulatory Information ***

US Federal Regulations

A: General Product Information

Other federal regulations may apply.

B: Component Analysis

None of this products components are listed under SARA Section 302 (40 CFR 355 Appendix A), SARA Section 313 (40 CFR 372.65), or CERCLA (40 CFR 302.4).

SARA 302 (EHS TPQ) There are no specific Threshold Planning Quantities for Sodium Bicarbonate. The default Federal MSDS

submission and inventory requirement filing threshold of 10,000 lbs. (4,540 kg) therefore applies, per 40 CFR 370.20.

C: Sara 311/312 Tier II Hazard Ratings:

Component	CAS #	Fire Hazard	Reactivity Hazard	Pressure Hazard	Immediate Health Hazard	Chronic Health Hazard
Sodium Bicarbonate	144-55-8	No	No	No	Yes	No

State Regulations

A: General Product Information

Other state regulations may apply.

B: Component Analysis - State

None of this product's components are listed on the state lists from CA, FL, MA, MN, NJ, or PA.

Component	CAS #	CA	FL	MA	MN	NJ	PA
Sodium Bicarbonate	144-55-8	No	No	No	No	No	No

Other Regulations

A: General Product Information

Not determined.

B: Component Analysis - Inventory

Component	CAS #	TSCA	DSL	EINECS
Sodium Bicarbonate	144-55-8	Yes	Yes	Yes

C: Component Analysis - WHMIS IDL

The following components are identified under the Canadian Hazardous Products Act Ingredient Disclosure List:

Component	CAS #	Minimum Concentration
Sod Sodium Bicarbonate	144-55	No disclosure limit.

ANSI Labeling (Z129.1):

CAUTION! PROLONGED OR REPEATED CONTACT MAY CAUSE IRRITATION TO THE EYES, SKIN, AND RESPIRATORY SYSTEM. Do not taste or swallow. Do not get on skin or in eyes. Avoid breathing dusts or particulates. Keep from contact with clothing. Keep container closed. Use only with adequate ventilation. Wash thoroughly after handling. Wear gloves, goggles, faceshields, suitable body protection, and NIOSH/MSHA-approved respiratory protection, as appropriate. **FIRST-AID:** In case of contact, immediately flush skin or eyes with plenty of water for at least 15 minutes while removing contaminated clothing and shoes. If inhaled, remove to fresh air. If ingested, do not induce vomiting. Get medical attention. **IN CASE OF FIRE:** Use water fog, dry chemical, CO₂, or "alcohol" foam. **IN CASE OF SPILL:** Absorb spill with inert material. Place residue in suitable container. Consult Material Safety Data Sheet for additional information.

*** Section 16 - Other Information ***

Other Information Other Information

Chem One Ltd. ("Chem One") shall not be responsible for the use of any information, product, method, or apparatus herein presented ("Information"), and you must make your own determination as to its suitability and completeness for your own use, for the protection of the environment, and for health and safety purposes. You assume the entire risk of relying on this Information. In no event shall Chem One be responsible for damages of any nature whatsoever resulting from the use of this product or products, or reliance upon this Information. By providing this Information, Chem One neither can nor intends to control the method or manner by which you use, handle, store, or transport Chem One products. If any materials are mentioned that are not Chem One products, appropriate industrial hygiene and other safety precautions recommended by their manufacturers should be observed. Chem One makes no representations or warranties, either express or implied of merchantability, fitness for a particular purpose or of any other nature regarding this information, and nothing herein waives any of Chem One's conditions of sale. This information could include technical inaccuracies or typographical errors. Chem One may make improvements and/or changes in the product (s) and/or the program (s) described in this information at any time. If you have any questions, please contact us at Tel. 713-896-9966 or E-mail us at Safety@chemone.com.

Key/Legend

EPA = Environmental Protection Agency; TSCA = Toxic Substance Control Act; ACGIH = American Conference of Governmental Industrial Hygienists; IARC = International Agency for Research on Cancer; NIOSH = National Institute for Occupational Safety and Health; NTP = National Toxicology Program; OSHA = Occupational Safety and Health Administration

Contact: Sue Palmer-Koleman, PhD

Revision Log

08/22/00 3:14 PM SEP Changed company name, Sect 1 and 16, from Corporation to Ltd.

05/31/01 9:31 AM HDF Checked exposure limits; made changes to Sect 9; overall review, add SARA 311/312 Haz Ratings. 08/20/01 3:10 PM CLJ Add Shipments by Air information to Section 14, Changed contact to Sue, non-800 Chemtrec Num. 09/26/03 3:25 PM HDF General review of entire MSDS. Up-graded Section 3 Health Hazard information, HMIS categories. Up-dated storage information in Section 7. Up-dated PNOC exposure limits to Section 8. Addition of currently available toxicity data to Section 11. Up-Dated Section 14 Transportation Information.

06/22/05 10:27AM SEP Update IATA Section 14

10/22/07 3:06 PM SEP Update IATA Section 14

This is the end of MSDS # C1-184



Univar USA Inc Material Safety Data Sheet

MSDS No:	65099
Version No:	009 2007-11-05
Order No:	

Univar USA Inc., 17425 NE Union Hill Rd., Redmond WA 98052 (425) 889 3400

Emergency Assistance

For emergency assistance involving chemicals call Chemtrec - (800) 424-9300

UNIVAR USA INC. ISSUE DATE:2006-01-15 Annotation:

The Version Date and Number for this MSDS is : 11/05/2007 - #009

PRODUCT NAME:	SODIUM BISULFITE SOLU	FION
MSDS NUMBER:	65099	
DATE ISSUED:	01/15/2006	
SUPERSEDES:	07/19/2002	
ISSUED BY:	008752	

MATERIAL SAFETY DATA SHEET		
PRODUCT: SODIUM BISULFITE SOI	LUTION	
SECTION 1 - MANUFACTURER INFO	DRMATION	
Distributor: UNIVAR USA, INC. 17425 NE Union Hill Road Redmond WA 98052 425-889-3400		
FOR TRANSPORTATION EMERGENCY CALL CHEMTREC, 1-800-424-9300		
SECTION 2 PRODUCT IDENTITY	/HAZARDOUS INGREDIENTS	INFORMATION
Product name: SODIUM BISULFI	TE SOLUTION	
Chemical name/synonyms: Sodiu Sulfite; Sodium Hydrogen Sulf		olution; Sodium Acid
Chemical formula: NaHSO3		
CAS number: 7631-90-5		
Product Code: N/A		
HAZARDOUS INGREDIENTS: Yes		
Component	CAS No.	% by wt.
Sodium Bisulfite	7631-90-5	27-42%
Exposure limits:		
-	ACGIH TLV:	5 mg/m3, 8-hr TWA
	OSHA PEL:	None

MSDS NO:65099 VERSION:009 2007-11-05

UNIVAR USA INC. ISSUE DATE:2006-01-15 Annotation:

NON-HAZARDOUS INGREDIENTS: Yes Component CAS No. % by wt. 7732-18-5 Balance Water OSHA 29 CFR 1910.1200 EVALUATION: Hazardous SECTION 3 -- PHYSICAL/CHEMICAL CHARACTERISTICS APPEARANCE AND ODOR: Clear, yellow liquid with an odor of sulfur dioxide. BOILING POINT: >100 deg C MELTING POINT: no information VAPOR PRESSURE (REID): 78 mm Hg @ 37.7 deg C VAPOR DENSITY (AIR = 1): no information SPECIFIC GRAVITY (WATER = 1): 1.26 to 1.37 @ 25 deg C PERCENT VOLATILE BY VOL@ 55 deg C: no information EVAPORATION RATE (BUTYL ACETATE = 1): <1 3 to 5 pH: SOLUBILITY IN WATER: Complete

None

SECTION 4 -- FIRE AND EXPLOSION HAZARD DATA

FLASH POINT (CLOSED CUP METHOD): N/A
FLAMMABLE LIMITS IN AIR, % BY VOLUME: N/A LOWER: N/A UPPER: N/A

EXTINGUISHING MEDIA: Use water, foam, dry chemical, or CO2 fire extinguishers as appropriate to fight surrounding fires. Do not allow water run-off to enter sewers or watercourses.

SPECIAL FIRE FIGHTING PROCEDURES: Wear protective clothing and protective equipment as appropriate for surrounding fire. Keep storage tanks or containers cool. Flood with water. Wear self contained breathing apparatus for major exposure when release of SO2 gas is possible.

UNUSUAL FIRE AND EXPLOSION HAZARDS: Releases sulfur dioxide gas when heated.

SECTION 5 -- REACTIVITY DATA

STABILITY: Stable

HAZARDOUS POLYMERIZATION: will not occur

INCOMPATIBILITY (CONDITIONS AND MATERIALS TO AVOID): Material is stable when properly handled. Reacts with acids, oxidizing agents, and with heat to form toxic sulfur dioxide (SO2) gas. Avoid sources of heat.

HAZARDOUS DECOMPOSITION PRODUCTS: Decomposes with heat or oxidizing agents to

UNIVAR USA INC. ISSUE DATE:2006-01-15 Annotation: release toxic SO2 gas.

SECTION 6 -- HEALTH HAZARD DATA

PRIMARY ROUTES OF ENTRY: Inhalation, ingestion, direct contact

HEALTH EFFECTS (ACUTE AND CHRONIC):

GENERAL: A skin, eye and mucous membrane irritant. Only moderately toxic by ingestion but may cause a severe allergic reaction in some asthmatics and others who are hypersensitive to sulfites. Hazards are largely those from acute exposure or direct contact rather than chronic or repeated low level exposure. The potential for exposure to sulfur dioxide must always be considered as well, particularly when the solution may become overheated.

INHALATION: Inhalation will irritate and may damage upper respiratory tract and lungs. INGESTION: May irritate gastrointestinal tract. Concentrated solutions may cause burns to the digestive tract.

DIRECT CONTACT: Direct skin contact with the solution will cause slight to Moderate skin irritation with discomfort, rash and, rarely, an allergic reaction.

EYE CONTACT: Exposure to mists or aerosols of this solution will cause eye Irritation with possible discomfort, tearing, or blurring of vision. If left untreated the solution may cause burns and some eye tissue damage.

MEDICAL CONDITIONS AGGRAVATED BY EXPOSURE: May cause a severe allergic reaction in some asthmatics and others who are hypersensitive to sulfites.

CARCINOGENS (NTP, IARC, OR OSHA): No

SECTION 7 -- FIRST AID

INHALATION: Remove victim to fresh air. If not breathing, perform artificial respiration and get medical attention.

INGESTION: Drink copious quantities of water or milk. Do not induce vomiting. Get immediate medical attention.

DIRECT CONTACT: Wipe off excess. Flush immediately with water for at least 15 minutes while removing contaminated clothing. Get immediate medical attention. Wash clothing before re-use. Destroy contaminated shoes.

DIRECT EYE CONTACT: Flush immediately with water for at least 15 minutes. Forcibly hold eyelids apart to ensure complete irrigation of eye/lid tissue. Get immediate medical attention.

SECTION 8 -- PRECAUTIONS FOR SAFE STORAGE, HANDLING AND USE

PRECAUTIONS TO BE TAKEN IN HANDLING AND STORAGE: Keep storage tanks and containers out of the sun and away form sources of heat and ignition to

UNIVAR USA INC. ISSUE DATE:2006-01-15 Annotation:

Annotation: prevent decomposition and release of SO2 gas. Containers should be kept tightly closed to prevent oxidation of the product. In cold weather, store product at temperatures above 50 deg F to avoid crystallization. Do not strike containers or fittings with tools or hard objects. Emptied container retains vapor and product residue.

STEPS TO BE TAKEN IN CASE MATERIAL IS RELEASED OR SPILLED: Contain spill in order to prevent contamination of sewage system or waterway. If possible, neutralize on a dry basis with sodium carbonate or sodium bicarbonate; then flush with water in accordance with applicable regulations.

WASTE DISPOSAL METHODS: Dispose of spilled, neutralized, or waste product, contaminated soil and other contaminated materials in licensed landfill or treatment facility in accordance with all local, state and federal regulations.

SECTION 9 -- EXPOSURE CONTROL INFORMATION

VENTILATION: Provide ventilation to control exposure levels below airborne exposure limits. Use local exhaust ventilation. Reference NFPA Standard 91 for design of exhaust systems.

RESPIRATORY PROTECTION: Use NIOSH/MSHA approved, full-face respirator with canister approved for sulfuric acid/sulfur trioxide vapor and mist. Consult respirator manufacturer to determine appropriate equipment. If concentrations are high or unknown, use self-contained breathing apparatus.

PROTECTIVE GLOVES: Wear impervious rubber gloves.

EYE PROTECTION: Wear splash proof chemical safety goggles. Eyewash fountains recommended in all storage and handling areas. Do not wear contact lenses.

OTHER PROTECTIVE EQUIPMENT: Wear protective clothing to prevent skin contact. Full face shield and rubber footwear should be used. Acid resistant hood and full body suit recommended. Safety shower recommended in all storage and handling areas.

WORK/HYGIENIC PRACTICES: Avoid breathing mist. Use gloves when handling.

OTHER PRECAUTIONS: None

SECTION 10 -- REGULATORY INFORMATION

USDOT & TRANSPORT CANADA:				
Proper shipping name: B	sulfites, aqueous solutions, n.o.s. (sodiu	um bisulfite		
solution)				
Hazard Class:	8			
Identification Number:	UN2693			
Packing Group:	PGIII			
Marine Pollutant:	No			
IMO Classification	Class 8			

SARA TITLE III 311/312 HAZARD CLASSIFICATIONS:

ACUTE:	Yes
CHRONIC:	No
FIRE:	No
REACTIVITY:	No
PRESSURE:	No

SARA TITLE III 313 HAZARD CLASSIFICATIONS: This product does not contain any toxic chemicals subject to the Toxic Release reporting requirements.

OTHER RATINGS: (hazard index key: 4=severe, 3=serious, 2=moderate, 1=slight, 0=minimal) HMIS: Health=1, Flammability=0, Reactivity=1, CORROSIVE (COR) NFPA: Health=1, Flammability=0, Reactivity=1

OTHER INFORMATION: CERCLA HAZARDOUS SUBSTANCE: YES, RQ=5000 lbs. RCRA 261.33: No TSCA 8(d): Reported/Included

AQUATIC TOXICITY: Corrosive 96 hr LC50 (mosquito/fish) = 240 ppm. This solution is mildly acidic and has a high chemical oxygen demand (COD). Either the solution itself or water run-off from the material could pose a threat to nearby watercourses.

WHMIS:	Class E	Corrosive Material
CANADA DSL:	Yes	

Univar USA Inc Material Safety Data Sheet

For Additional Information contact MSDS Coordinator during business hours, Pacific time: (425) 889-3400

Notice

Univar USA Inc. ("Univar") expressly disclaims all express or implied warranties of merchantability and fitness for a particular purpose, with respect to the product or information provided herein, and shall under no circumstances be liable for incidental or consequential damages.

Do not use ingredient information and/or ingredient percentages in this MSDS as a product specification. For product specification information refer to a product specification sheet and/or a certificate of analysis. These can be obtained from your local Univar sales office.

All information appearing herein is based upon data obtained from the manufacturer and/or recognized technical sources. While the information is believed to be accurate, Univar makes no representations as to its accuracy or sufficiency. Conditions of use are beyond Univar's control and therefore users are responsible to verify this data under their own operating conditions to determine whether the product is suitable for their particular purposes and they assume all risks of their use, handling, and disposal of the product, or from the publication or use of, or reliance upon, information contained herein.

This information relates only to the product designated herein, and does not relate to its use in combination with any other material or in any other process





Health	1
Fire	0
Reactivity	0
Personal Protection	E

Material Safety Data Sheet Sodium chloride MSDS

Section 1: Chemical Product and Company Identification				
Product Name: Sodium chloride	Contact Information:			
Catalog Codes: SLS3262, SLS1045, SLS3889, SLS1669, SLS3091	Sciencelab.com, Inc. 14025 Smith Rd. Houston, Texas 77396			
CAS#: 7647-14-5	US Sales: 1-800-901-7247			
RTECS: VZ4725000	International Sales: 1-281-441-4400			
TSCA: TSCA 8(b) inventory: Sodium chloride	Order Online: ScienceLab.com			
CI#: Not applicable.	CHEMTREC (24HR Emergency Telephone), call: 1-800-424-9300			
Synonym: Salt; Sea Salt	International CHEMTREC, call: 1-703-527-3887			
Chemical Name: Sodium chloride	,			
Chemical Formula: NaCl	For non-emergency assistance, call: 1-281-441-4400			

Section 2: Composition and Information on Ingredients

Composition:

Name	CAS #	% by Weight
Sodium chloride	7647-14-5	100

Toxicological Data on Ingredients: Sodium chloride: ORAL (LD50): Acute: 3000 mg/kg [Rat.]. 4000 mg/kg [Mouse]. DERMAL (LD50): Acute: >10000 mg/kg [Rabbit]. DUST (LC50): Acute: >42000 mg/m 1 hours [Rat].

Section 3: Hazards Identification

Potential Acute Health Effects: Slightly hazardous in case of skin contact (irritant), of eye contact (irritant), of ingestion, of inhalation.

Potential Chronic Health Effects:

CARCINOGENIC EFFECTS: Not available. MUTAGENIC EFFECTS: Mutagenic for mammalian somatic cells. Mutagenic for bacteria and/or yeast. TERATOGENIC EFFECTS: Not available. DEVELOPMENTAL TOXICITY: Not available. Repeated or prolonged exposure is not known to aggravate medical condition.

Section 4: First Aid Measures

Check for and remove any contact lenses. In case of contact, immediately flush eyes with plenty of water for at least 15 minutes. Cold water may be used. Get medical attention.

Skin Contact:

Wash with soap and water. Cover the irritated skin with an emollient. Get medical attention if irritation develops. Cold water may be used.

Serious Skin Contact: Not available.

Inhalation:

If inhaled, remove to fresh air. If not breathing, give artificial respiration. If breathing is difficult, give oxygen. Get medical attention if symptoms appear.

Serious Inhalation: Not available.

Ingestion:

Do NOT induce vomiting unless directed to do so by medical personnel. Never give anything by mouth to an unconscious person. Loosen tight clothing such as a collar, tie, belt or waistband. Get medical attention if symptoms appear.

Serious Ingestion: Not available.

Section 5: Fire and Explosion Data

Flammability of the Product: Non-flammable.

Auto-Ignition Temperature: Not applicable.

Flash Points: Not applicable.

Flammable Limits: Not applicable.

Products of Combustion: Not available.

Fire Hazards in Presence of Various Substances: Not applicable.

Explosion Hazards in Presence of Various Substances:

Risks of explosion of the product in presence of mechanical impact: Not available. Risks of explosion of the product in presence of static discharge: Not available.

Fire Fighting Media and Instructions: Not applicable.

Special Remarks on Fire Hazards: When heated to decomposition it emits toxic fumes.

Special Remarks on Explosion Hazards:

Electrolysis of sodium chloride in presence of nitrogenous compounds to produce chlorine may lead to formation of explosive nitrogen trichloride. Potentially explosive reaction with dichloromaleic anhydride + urea.

Section 6: Accidental Release Measures

Small Spill:

Use appropriate tools to put the spilled solid in a convenient waste disposal container. Finish cleaning by spreading water on the contaminated surface and dispose of according to local and regional authority requirements.

Large Spill:

Use a shovel to put the material into a convenient waste disposal container. Finish cleaning by spreading water on the contaminated surface and allow to evacuate through the sanitary system.

Section 7: Handling and Storage

Precautions:

Keep locked up.. Do not ingest. Do not breathe dust. Avoid contact with eyes. Wear suitable protective clothing. If ingested, seek medical advice immediately and show the container or the label. Keep away from incompatibles such as oxidizing agents, acids.

Section 8: Exposure Controls/Personal Protection

Engineering Controls:

Use process enclosures, local exhaust ventilation, or other engineering controls to keep airborne levels below recommended exposure limits. If user operations generate dust, fume or mist, use ventilation to keep exposure to airborne contaminants below the exposure limit.

Personal Protection:

Splash goggles. Lab coat. Dust respirator. Be sure to use an approved/certified respirator or equivalent. Gloves.

Personal Protection in Case of a Large Spill:

Splash goggles. Full suit. Dust respirator. Boots. Gloves. A self contained breathing apparatus should be used to avoid inhalation of the product. Suggested protective clothing might not be sufficient; consult a specialist BEFORE handling this product.

Exposure Limits: Not available.

Section 9: Physical and Chemical Properties

Physical state and appearance: Solid. (Solid crystalline powder.)

Odor: Slight.

Taste: Saline.

Molecular Weight: 58.44 g/mole

Color: White.

pH (1% soln/water): 7 [Neutral.]

Boiling Point: 1413°C (2575.4°F)

Melting Point: 801°C (1473.8°F)

Critical Temperature: Not available.

Specific Gravity: 2.165 (Water = 1)

Vapor Pressure: Not applicable.

Vapor Density: Not available.

Volatility: Not available.

Odor Threshold: Not available.

Water/Oil Dist. Coeff.: Not available.

lonicity (in Water): Not available.

Dispersion Properties: See solubility in water.

Solubility:

Easily soluble in cold water, hot water. Soluble in glycerol, and ammonia. Very slightly soluble in alcohol. Insoluble in Hydrochloric Acid.

Section 10: Stability and Reactivity Data

Stability: The product is stable.

Instability Temperature: Not available.

Conditions of Instability: Incompatible materials, high temperatures.

Incompatibility with various substances: Reactive with oxidizing agents, metals, acids.

Corrosivity: Not considered to be corrosive for metals and glass.

Special Remarks on Reactivity:

Hygroscopic. Reacts with most nonnoble metals such as iron or steel, building materials (such as cement) Sodium chloride is rapidly attacked by bromine trifluoride. Violent reaction with lithium.

Special Remarks on Corrosivity: Not available.

Polymerization: Will not occur.

Section 11: Toxicological Information

Routes of Entry: Inhalation. Ingestion.

Toxicity to Animals:

WARNING: THE LC50 VALUES HEREUNDER ARE ESTIMATED ON THE BASIS OF A 4-HOUR EXPOSURE. Acute oral toxicity (LD50): 3000 mg/kg [Rat.]. Acute dermal toxicity (LD50): >10000 mg/kg [Rabbit]. Acute toxicity of the dust (LC50): >42000 mg/m3 1 hours [Rat].

Chronic Effects on Humans: MUTAGENIC EFFECTS: Mutagenic for mammalian somatic cells. Mutagenic for bacteria and/ or yeast.

Other Toxic Effects on Humans: Slightly hazardous in case of skin contact (irritant), of ingestion, of inhalation.

Special Remarks on Toxicity to Animals: Lowest Published Lethal Dose (LDL) [Man] - Route: Oral; Dose: 1000 mg/kg

Special Remarks on Chronic Effects on Humans:

Causes adverse reproductive effects in humans (fetotoxicity, abortion,) by intraplacental route. High intake of sodium chloride, whether from occupational exposure or in the diet, may increase risk of TOXEMIA OF PREGNANCY in susceptible women (Bishop, 1978). Hypertonic sodium chloride solutions have been used to induce abortion in late pregnancy by direct infusion into the uterus (Brown et al, 1972), but this route of administration is not relevant to occupational exposures. May cause adverse reproductive effects and birth defects in animals, particularly rats and mice (fetotoxicity, abortion, musculoskeletal abnormalities, and maternal effects (effects on ovaries, fallopian tubes) by oral, intraperitoneal, intraplacental, intrauterine, parenteral, and subcutaneous routes. While sodium chloride has been used as a negative control n some reproductive studies, it has also been used as an example that almost any chemical can cause birth defects in experimental animals if studied under the right conditions (Nishimura & Miyamoto, 1969). In experimental animals, sodium chloride has caused delayed effects on newborns, has been fetotoxic, and has caused birth defects and abortions in rats and mice (RTECS, 1997). May affect genetic material (mutagenic)

Special Remarks on other Toxic Effects on Humans:

Acute Potential Health Effects: Skin: May cause skin irritation. Eyes: Causes eye irritation. Ingestion: Ingestion of large quantities can irritate the stomach (as in overuse of salt tablets) with nausea and vomiting. May affect behavior (muscle spasicity/contraction, somnolence), sense organs, metabolism, and cardiovascular system. Continued exposure may produce dehydration, internal organ congestion, and coma. Inhalation: Material is irritating to mucous membranes and upper respiratory tract.

Section 12: Ecological Information

Ecotoxicity: Not available.

BOD5 and COD: Not available.

Products of Biodegradation:

Possibly hazardous short term degradation products are not likely. However, long term degradation products may arise.

Toxicity of the Products of Biodegradation: The product itself and its products of degradation are not toxic.

Section 13: Disposal Considerations

Waste Disposal:

Waste must be disposed of in accordance with federal, state and local environmental control regulations.

Section 14: Transport Information

DOT Classification: Not a DOT controlled material (United States).

Identification: Not applicable.

Special Provisions for Transport: Not applicable.

Section 15: Other Regulatory Information

Federal and State Regulations: TSCA 8(b) inventory: Sodium chloride

Other Regulations: EINECS: This product is on the European Inventory of Existing Commercial Chemical Substances.

Other Classifications:

WHMIS (Canada): Not controlled under WHMIS (Canada).

DSCL (EEC):

R40- Possible risks of irreversible effects. S24/25- Avoid contact with skin and eyes.

HMIS (U.S.A.):

Health Hazard: 1

Fire Hazard: 0

Reactivity: 0

Personal Protection: E

National Fire Protection Association (U.S.A.):

Health: 1

Flammability: 0

Reactivity: 0

Specific hazard:

Protective Equipment:

Gloves. Lab coat. Dust respirator. Be sure to use an approved/certified respirator or equivalent. Splash goggles.

Section 16: Other Information

References:

-Hawley, G.G.. The Condensed Chemical Dictionary, 11e ed., New York N.Y., Van Nostrand Reinold, 1987. -SAX, N.I. Dangerous Properties of Indutrial Materials. Toronto, Van Nostrand Reinold, 6e ed. 1984. -The Sigma-Aldrich Library of Chemical Safety Data, Edition II.

Other Special Considerations: Not available.

Created: 10/11/2005 12:33 PM

Last Updated: 05/21/2013 12:00 PM

The information above is believed to be accurate and represents the best information currently available to us. However, we make no warranty of merchantability or any other warranty, express or implied, with respect to such information, and we assume no liability resulting from its use. Users should make their own investigations to determine the suitability of the information for their particular purposes. In no event shall ScienceLab.com be liable for any claims, losses, or damages of any third party or for lost profits or any special, indirect, incidental, consequential or exemplary damages, howsoever arising, even if ScienceLab.com has been advised of the possibility of such damages.

(545138)

ALLIED UNIVERSAL CORPORATION

Headquarters:

3901 NW 115th Avenue, Miami, Florida 33178 Phone: (305) 888 - 2623

MATERIAL SAFETY DATA SHEET

May be used to comply with OSHA's Hazard Communication Standard, 29 CFR § 1910.1200.

TODAY'S DATE:

MSDS NUMBER: 0001

24 HOUR EMERGENCY CHEMICAL SPILL OR RELEASE PHONE NUMBERS: Allied Universal Corp. at 1-305-483-7732 (Digital Beeper) and/or CHEMTREC at 1-800-424-9300

SECTION 1 CHEMICAL PRODUCT/COMPANY IDENTIFICATION

Sodium Hypochlorite

Product Names: Aqua Guard Chlorinating Sanitizer, Aqua Guard Bleach, Liquid Chlorine Solution, Liquid Bleach, Hypochlorite, Hypo and Chlorine Bleach.

Listed Strengths: 10.5%, 12.5% and 15%

Date MSDS Revised: August 2007 (previous revision 11/04)

09/06/07

Product Use: Disinfectant and sanitizer, see product label for all approved uses & instructions.

NSF Approval: Yes. Certified to NSF/ANSI Standard 60. Maximum use in Potable Water is 84 mg/L for 12.5% bleach and 100 mg/L for 10.5% bleach.

NSF Non-Food Compounds Approval: Yes

SECTION 2 HAZARD INGREDIENTS/IDENTITY INFORMATION

Hazardous Ingredient(s	s): % (w/w) as Sodium Hypochlorite :	10.5-16%		
Exposure Standards: None established for Sodium Hypochlorite, as Chlorine exposure standards are:				
PEL (OSHA):	1 ppm as Cl ₂	STEL (OSHA):	3 ppm as Cl ₂	
TLV (ACGIH):	0.5 ppm as Cl_2	TWA (ACGIH):	0.5 ppm as Cl ₂	
WEEL (AIHA):	2 mg/m3, 15 minute TWA as Cl ₂	STEL (ACGIH):	1 ppm as Cl ₂	
Emergency Overview:	May cause burns to the eyes, skin and	mucous membranes.		

SECTION 3 PHYSICAL/CHEMICAL CHARACTERISTICS

Alternate Name(s):	Bleach
Chemical Name:	Sodium Hypochlorite
Chemical Family:	Oxidizing Agent
Molecular Formula:	Na-O-Cl
Form:	Liquid
Appearance:	Water clear to a slight greenish-yellow, or light yellow aqueous solution
Odor:	Chlorine odor
pH:	11-14, dependent upon % weight as Sodium Hypochlorite
Vapor Pressure:	Not available
Vapor Density (Air=1):	Not available
Boiling Point:	Approximately 230° F (110° C)
Freezing Point:	14 F(8% w/w Cl ₂ solution), 7 F(10% w/w Cl ₂ solution), -3 F (12% w/w Cl ₂ solution)
Solubility (Water):	Completely Soluble
Solubility (Other):	Reacts with Many Organic Solvents
Density:	Appx. 10 lbs. per gallon
Evaporation Rate:	Not Available
Specific Gravity:	1.126 (8% w/w Cl ₂ solution), 1.163 (10% w/w Cl ₂ solution), 1.202 (12% w/w Cl ₂ solution), 1.25 (15% w/w Cl ₂ solution)
Molecular Weight:	74.5

SECTION 4 STABILITY & REACTIVITY DATA

Chemical Stability		Stable <u>X</u>	Unstable		
	Incompatibility (Conditions to Avoid): Stability decreases with heat and light exposure.				
			ng acids. Other incompatibles include strong		
			materials. Reaction with metals (nickel, iron,		
	cobalt and copper) may produce of	kvaen aas, which supports combustion.	May react with organohalogen compounds to		

CAS Number: 7681-52-9

		(040100)	
form spontaneously combustible com acids and reducing agents. Acidificati			tro- and chloro-organic compounds as well as
Hazardous Decomposition or Hazardous gases/vapors produced a	Byproducts: are hypochlorou dditional decom	Chlorine gas. Dec is acid, chlorine and hy	composes with heat and reacts with acids. /drochloric acid. Composition depends upon ch depend on pH, temperature and time, are
No Mechanical Shock or Impact		atic Discharge	Oxidizer: No if <12% by weight, Yes if > than 12% by weight
Hazardous Polymerization	Мау	Occur	Will Not Occur <u>X</u>
	ust removers, v		. Solutions are reactive with common cleaning and ammonia products to produce hazardous
SECTION 5 POTENTIAL HEAL	TH EFFECTS	S AND FIRST AID	INFORMATION
GENERAL: May cause immediate pair is not irrigated immediately after it has be measures following any exposure is esse	en exposed per	rmanent eye damage m	sitization or other allergic responses. If the eye ay occur. Strict adherence to first aid
ROUTE(S) OF ENTRY AND POTE HEALTH EFFECTS	NTIAL	EMERGENCY & FI	RST AIDE PROCEDURES
INHALATION: Strong irritating to mucous membranes in the nose, throat and respiratory tract. Prolonged contact can cause chronic irritation, pulmonary edema and central nervous system depression. Repeated inhalation exposure may cause impairment of lung function and permanent lung damage.		breathing, call 911 of preferably mouth-to-m trained person admin medical physician for or MSDS with you whe	kpose person to fresh air. If person is not r an ambulance, then give artificial respiration, nouth if possible. If breathing is difficult, have hister oxygen. Call a poison control center or further treatment advice. Have the product label en calling or going for medical treatment.
SKIN CONTACT: Prolonged and repeated exposure to dilute solutions often causes irritation, redness, pain and drying and cracking of the skin. Human evidence has indicated that an ingredient in this product can cause skin sensitization. Depending upon the concentration and how soon after exposure the skin is washed with water, skin contact may cause burns and tissue destruction.		skin immediately with persists, repeat flus recommended irrigation continued during tran physician for treatmer	ng , take off all contaminated clothing and rinse a plenty of water for 15-20 minutes. If irritation shing. Do not transport victim unless the on period is completed unless flushing can be sport. Call a poison control center or medical nt advice. Have the product label or MSDS with bing for medical treatment.
EYE CONTACT: Strongly irritatii Exposure to vapor can cause tearing and burning of the eyes. Eye contact corneal injury. The severity of the effe the concentration and how soon after eyes are washed with water. In sev cases, glaucoma, cataracts and perman may occur.	, conjunctivitis may cause a cts depend on exposure the vere exposure	water for 15-20 minute first 5 minutes, then transport victim until unless irrigation can control center or medi	open and rinse slowly and gently with plenty of es. Remove contact lenses, if present, after the continue rinsing eye for 10-15 minutes. Do not the recommended flushing period is completed be continued during transport. Call a poison ical physician for further treatment advice. Have nd/or MSDS with you when calling or going to
INGESTION: Corrosive. Can of corrosion of and damage to the gastro (including mouth, throat, and esophagu is characterized by nausea, vomiting, al diarrhea, bleeding, and/or tissue ulcerat	intestinal tract us). Exposure odominal pain,	immediately for treatr with you when calling person sip a glass of by giving milk, melted of magnesia. Avoid s release. DO NOT ANTIDOTES unless to physician. DO NOT person. If spontaneou	poison control center or medical physician ment advice. Have the product label or MSDS or going for medical treatment. Have exposed water if able to swallow, and dilute immediately ice cream, starch paste or antacids such as milk sodium bicarbonate because of carbon dioxide INDUCE VOMITING, LAVAGE OR ACIDIC old to do so by poison control center or medical give anything by mouth to an unconscious s vomiting occurs, have victim lean forward with d breathing in of vomitus, rinse mouth and r.

NOTE TO PHYSICIAN(S): Pre-existing medical conditions may be aggravated by exposures affecting target organs. There are no known chronic effects. Probable mucosal damage may contraindicate the use of gastric lavage. In addition to the alkalinity of this product, the continued generation of chlorine gas after ingestion can damage further the stomach mucous, depending on the amount ingested. Consideration may be given to removal of the product from the stomach, taking care to avoid perforation of esophagus or stomach. An ounce of 1% sodium thiosulfate or milk of magnesia is helpful.

SECTION 6 TOXICOLOGICAL DATA

ANIMAL DATA: Inhalation 0.25-hour LC50 - 10.5 mg/L in rats; Acute Dermal LD50 - 10,000 mg/kg in rabbits; Acute Oral LD50 - 8910 mg/kg in rats

(545138)

SUMMARY: The concentrated solution is corrosive to skin, and a 5% solution is a severe eye irritant. Solutions containing more than 5% available chlorine are classified by DOT corrosive (please see section 10 of this MSDS). Toxicity described in animals from single exposures by ingestion include muscular weakness, and hypoactivity. Repeated ingestion exposure in animals caused an increase in the relative weight of adrenal glands in one study, but no pathological changes were observed in two other studies. Long-term administration of compound in drinking water of rats caused depression of the immune system. No adverse changes were observed in an eight week dermal study of a 1% solution in guinea pigs. Tests in animals demonstrate no carcinogenic activity by either the oral or dermal routes. Tests in bacterial and mammalian cell cultures demonstrate mutagenic activity.

CARCINOGENICITY: None of the components present in this material at concentrations equal to or greater than 0.1% are listed by IARC, NTP, OSHA or ACGIH as carcinogen.

MUTAGENICITY: Sodium Hypochlorite has been shown to produce damage to genetic material when tested in vitro. Studies in vivo have shown no evidence of mutagenic potential for this material. It is judged that the risk of genetic damage is insignificant for sodium hypochlorite because of its biological activity, lack of mutagenicity in vivo, and failure to produce carcinogenic response.

SECTION 7 FIRE AND EXPLOSION HAZARD DATA

Flash Point: This product does not flash		Flammable Limits	(Lower): Not Applicable
Flammable Limits (Upper): Not Applicable		Auto Ignition Tem	perature: Not Applicable
Decomposition Temperature: Not A	Applicable	Rate of	Burning: Not Available
Explosive Power: Not Available	Sensitivity to M	lechanical Impact:	Sensitivity to Static Discharge:
	Not expected	to be sensitive to	Not expected to be sensitive to
	mechanical impa	ict	static discharge
Fire and Explosion Hazards: This material is non- flammable but is decomposed by heat and light, causing a pressure build-up which could result in an explosion. When heated, it may release chlorine gas or hydrochloric acid. Vigorous reaction with oxidizable or organic materials may result in fire.		surrounding fire. Foan fog or spray. If leak o	dia: Use agents appropriate for n, dry chemical, carbon dioxide, water r spill has not ignited, use water spray and to protect persons attempting to
Fire Fighting Procedures: Water spray should be used to cool containers and may be used to knock down escaping vapor. Remove storage vessels from the fire zone.		clothing, including a breathing apparatus, r	Active Equipment: Full protective NIOSH approved self-contained nust be worn in a fire involving this gas vapors are produced upon

SECTION 8 ECOLOGICAL INFORMATION

The toxicity and corrosivity of this product is a function of concentration and the concentration's pH.

ECOTOXICOLOGICAL INFORMATION: Toxic to aquatic life. 96-hour LC50: fathead minnows: 0.090-5.9 mg/L, bluegill sunfish: 0.10-2.48 mg/L, shore crab: 1.418 mg/L, grass shrimp: 52.0 mg/L, scud: 0.145-4.0 mg/L, water flea: 2.1 mg/L.

ENVIRONMENTAL EFFECTS: Do not contaminate domestic or irrigation water supplies, lakes, streams, ponds, or rivers. May be an aesthetic nuisance due to color. Mammals and birds, exposed wildlife would be subject to skin irritation and burns due to the corrosive nature of this material.

SECTION 9 DISPOSAL CONSIDERATIONS

Treatment, storage, transportation, and disposal must be in accordance with applicable Federal, State, and Local regulations. Do not burn. Do not flush to surface water or sanitary sewer system. If pH of material is equal to or greater than a 12.5, the material is a RCRA Hazardous Waste D002, corrosive.

SECTION 10 TRANSPORT INFORMATION

U.S. DOT Basic Shipping Description: Hypochlorite Solutions, 8, UN1791, III

U.S. DOT Hazardous Substance: Yes, RQ 100 pounds (Sodium Hypochlorite)

U.S. DOT Marine Pollutant: No

U.S. DOT Required Label: Corrosive (see column 6, 49 CFR §172.101)

U.S. DOT Packaging Exception: Yes, if package meets the criteria of a limited quantity or consumer commodity as defined by 49 CFR §171.8, §173.144 and .154, and §172.312 and .316

N. AMERICAN EMERGENCY GUIDE PAGE NUMBER: 154

Transportation Emergency Phone Numbers: CHEMTREC 1-800-424-9300

SECTION 11 PRECAUTIONS FOR SAFE HANDLING AND STORAGE

PRECAUTIONS TO BE TAKEN IN HANDLING AND STORING: Take all precautions to avoid personal contact. Keep container closed except when transferring material. Locate safety shower and eyewash station close to chemical handling area. Use normal good industrial hygiene and housekeeping practices, wash thoroughly after handling. Store in a cool, dry, well-ventilated area, away from incompatibles (minimum distance of 20-25 feet per NFPA Code 1) and direct sunlight. Keep container properly labeled at all times. Vented containers must be used and must be kept closed when not

(545138)

being used. Long-term storage is impossible without decomposition. Only use containers made from tinted glass, polyethylene & FRP. Keep out of reach of children.

PROCESS HAZARDS: Not Available

STORAGE TEMPERATURE: Store containers below 29°C and above freezing point. Do not expose sealed containers above 40°C. Try to store in the dark at the lowest possible temperature, but keep from freezing, to slow-down decomposition.

SECTION 12 EXPOSURE CONTROLS/PERSONAL PROTECTION

ENGINEERING CONTROLS: Full handling precautions should be taken at all times. Provide good room ventilation plus local exhaust at points of emission and low level floor exhaust in immediate handling area. Where engineering controls are not feasible, use adequate local exhaust ventilation wherever mist, spray or vapor may be generated.

PERSONAL PROTECTIVE EQUIPMENT:

Eye: Use chemical safety goggles when there is potential for contact (splashing), faceshield recommended – ANSI Z87.1

Skin: Gloves and protective clothing (apron, boots, and bodysuits) made from rubber, vinyl, neoprene or PVC. Standard work clothing closed at the neck and wrist while wearing impervious equipment.

Respiratory (Specify Type): A NIOSH/MSHA approved air purifying respirator with an acid gas cartridge or canister may be permissible under circumstances where airborne concentrations are expected to exceed exposure limits. Protection provided by air purifying respirators is limited. Use a positive pressure air supplied respirator if there is potential for uncontrolled releases, exposure levels are not known, or other circumstances where air purifying respirators may not provide adequate protection.

Other: Eyewash, shower station (ANSI Z358.1) must be provided within the immediate work area.

SECTION 13 ACCIDENTAL RELEASE MEASURES

Ventilate enclosed area. Collect product for recovery or disposal. For release to land, contain discharge by constructing dikes or applying inert absorbent; for release to water, utilize damming and/or water diversion to reduce the spread of contamination; and, for release to air, vapors may be suppressed by the use of a water fog. All run-off water must be captured for treatment and disposal. Collect contaminated soil and water, and absorbent for disposal. Notify applicable government authority if release is reportable or could adversely affect the environment. Please follow all Local, State and Federal Laws for clean-up and disposal of all contaminated material. **Deactivating Chemicals:** Sodium Sulfite, Sodium Thiosulfate and Sodium Bisulfite.

SECTION 14 REGULATORY INFORMATION

OSHA CLASSIFICATION, 29 CFR §1900-1910:

Physical Hazards: Reactivity Health Hazards: Acute - Skin Sensitizer, Corrosive

CERCLA AND SARA REGULATIONS, 40 CFR §300-373:

Reportable Quantity = 100 lb. CERCLA Hazardous Material: Yes

Title III Hazard Classifications: Acute - yes, Chronic - no, Fire - yes, Reactivity - yes & Sudden Release of Pressure - No. This product may be reportable under the requirements of 40 CFR §370.

SARA Extremely Hazardous Substance: No SARA Toxic Chemical: No CA Prop 65: No FDA 21 CFR 178.1010: Yes, Approved as Sanitizer

NSF Whitebook (former USDA Approval) Listing: Aqua Guard Chlorinating Sanitizer 10.5% - 3D, B1, B2, D1, D2, G4, G7, GX, Q4, Aqua Guard Bleach 12.5% - 3D, B1, B2, D1, D2, G4, GX, Q4

EPA "CLEAN AIR ACT": This product does not contain nor is it manufactured with ozone depleting substances. It is not defined as a Hazardous Air Pollutant per 40 CFR 112.

EPA Pesticide: The 10.5% and 12.5% sodium hypochlorite products are registered with the U.S. EPA as a pesticide, as required under the Federal Insecticide, Fungicide and Rodenticide Act (FIFRA). It is a violation of Federal law to use this product for pesticidal applications in a manner inconsistent with the FIFRA labeling.

NFPA RATING:NONE AT THIS TIME					
NPCA-HMIS RATING: HEALTH: 3	3	FLAMMABILITY:	0	REACTIVITY:	2

SECTION 15 REFERENCES

Suppliers' Material Safety Data Sheets and EPA Labeling Requirements

Olin and OxyChem Sodium Hypochlorite Handbook

Chlorine Institute Sodium Hypochlorite Pamphlet #96

Chlorine Institute Product Stewardship Bulletins for Sodium Hypochlorite

This information contained herein, while not guaranteed, is offered only as a guide to the handling of this specific material and has been
prepared in good faith by product knowledgeable personnel. This information is not intended to be all-inclusive as to the manner and
conditions of use, handling and storage. Other factors may involve other or additional safety or performance considerations. Though Allied
Universal Corporation is happy to respond to questions regarding safe handling of Allied's products, safe handling and use remains the
responsibility of the product's consumers and/or customers. No warranty of merchantability or fitness for purpose, or any other kind, express
or implied, is made regarding performance, stability or otherwise. Allied Universal Corp. will not be liable for any damages, losses, injuries or
consequential damages that may result from the use of or reliance on any information contained herein. No suggestions for use are intended
as, and nothing herein shall be construed as a recommendation to infringe any existing patents or violate any federal, state or local laws, rules,
regulations or ordinances.



Saltex, LLC ++)) '6 Y`UJfY'Gci h : h''K cfh žHL'+* % & USA Tel: 877-872-5839 MATERIAL SAFETY DATA SHEET SODIUM SULFATE ANHYDROUS

January 1, 2015

SECTION I: CHEMICAL PRODUCT AND COMPANY INFORMATION

Product Name:	Sodium Sulfate
General Use:	
Common Synonyms:	Sodium sulfate, Anhydrous; Sulfuric Acid, Disodium Salt;
	Disodium Sulfate
Chemical Family:	Neutral Salts
Formula:	Na ₂ SO ₄
Formula Weight:	142.04
CAS No.:	7757-82-6
Manufacturer:	Saltex, LLC

SECTION II: COMPOSITION/INFORMATION ON INGREDIENTS

<u>Component</u> Sodium Sulfa	te, Anhydrous	<u>WEIG</u> 99 – 1		<u>CAS #</u> 7757-82-6
Component	Hazard	OSHA STEL	OSHA PEL	ACGIH TLV
Sodium Sulfate, Anhydrous	Irritant	N/E	_{N/E}	N/E

EXTENDED INFORMATION

SECTION III: HAZARDS IDENTIFICATION

EMERGENCY OVERVIEW

CAUTION! MAY CAUSE IRRITATION. MAY BE HARMFUL IF SWALLOWED OR INHALED. HYGROSCOPIC. During use avoid contact with eyes, skin or clothing. Wash thoroughly after handling. When not in use, keep in tightly closed container.

POTENTIAL HEALTH EFFECTS

- EYE CONTACT: Irritation
- SKIN CONTACT: Irritation
- INGESTION: Gastrointestinal irritation
- INHALATION: Irritation of the upper respiratory tract.
- CHRONIC: None identified
- TARGET ORGANS: Respiratory system, lungs.

Primary routes of entry: Inhalation ☑ Skin Contact ☑

Ingestion ☑ Eye Contact ☑

MEDICAL CONDITIONS AGGRAVATED BY EXPOSURE: None identified

SECTION IIII: FIRST AID MEASURES

EYE CONTACT:

In case of eye contact, immediately flush with plenty of water for at least 15 minutes.

SKIN CONTACT:

In case of contact, immediately wash skin with plenty of soap and water for at least 15 minutes.

INGESTION:

If swallowed and the person is conscious, immediately give large amounts of water. Get medical attention.

INHALATION: If a person breathers in large amounts, move the exposed person to fresh air.

NOTES TO PHYSICAN: None

SECTION V: FIRE FIGHTING INFORMATION

Flashpoint (Degrees C) and Auto ignition Temperature (N/A N/A		
FLAMMABLE LIMITS: Components	Upper Explos	ive Limit	Lower Explosive Limit	
Sodium Sulfate, Anhydrous	s N/A		N/A	
GENERAL HAZARD: Unusual Fire and Explosion Hazards: None Identified.				
FIRE FIGHTING INSTRUCTIONS: Use extinguishing media appropriate for surrounding fire.				
FIRE FIGHTING EQUIPMENT: Firefighters should wear proper protective equipment and self-contained breathing Apparatus with full facepiece operated in positive pressure mode.				
EXTINGUISHING MEDIA: Foam ☑ Dry Chemical ☑	Alcohol Foan Water ☑	n 🗹	CO2 ☑ Other ☑	

Sodium Sulfate

HAZARDOUS COMBUSTION PRODUCTS: Combustion may release sulfur dioxide.

NATIONAL FIRE PROTECTION ASSOCIATION (NFPA):

0 – Insignificant NFPA Hazard Rating: 3 - High *- No Information

1 – Slight 2 – Moderate

4 – Extreme 5 – Unknown

Health :0 Flammability :0 Reactivity :0

SPECIAL INFORMATION: Contact Hazard: Explosion Data – Sensitivity to Mechanical Impact: Explosion Data - Sensitivity to Static Discharge:

Slight (1) None Identified None Identified

SECTION VI: ACCIDENTAL RELEASE MEASURES

LAND SPILL:

Wear suitable protective clothing. Sweep up and remove.

SECTION VII: HANDLING AND STORAGE

GENERAL STORAGE CONDITIONS: Keep container tightly closed. Keep from contact with oxidizing materials. Isolate from incompatible materials. Special Precautions: material is hygroscopic.

SECTION VIII: EXPOSURE CONTROLS/PERSONAL PROTECTION

ENGINEERING CONTROLS:

Use adequate general or local exhaust ventilation to keep fume or dust levels as low as possible.

PERSONAL PROTECTION:

RESPIRATOR: None required where adequate ventilation conditions exist. If airborne concentration is high, use an appropriate respirator or dust mask.

PROTECTIVE CLOTHING: Safety goggles, rubber gloves recommended.

SECTION VIIII: PHYSICAL AND CHEMICAL PROPERTIES

Vapor Pressure (mmHg): N/A Solubility in Water: Appreciable Specific Gravity (water=1): 2.68 pH: 6-10

Sodium Sulfate

Boiling Point (Degrees C): N/A Physical State: Sol.id Freezing Point (Degrees C): 884 Vapor Density (air=1): N/A Evaporation Rate (BuAc=1): N/A Percent Volatile by Volume:0 Viscosity: Odor: Odorless Appearance: White crystals or powder

SECTION X: STABILITY AND REACTIVITY GENERAL:

STABILITY: Stable: ☑ Unstable: □ HAZARDOUS POLYNERIZATION: Will Not Occur: ☑ Will Occur: □

INCOMPATIBLE MATERIALS: Strong oxidizing agents.

CONDITIONS TO AVOID: Moisture

HAZARDOUS DECOMPOSITION PRODUCTS: Oxides of sulfur.

SECTION XI: TOXICOLOGIAL INFORMATION

GENERAL:

Sodium Sulfate, Anhydrous: 5989 mg/kg oral mouse LD50 Carcinogenicity: None identified Reproductive Effects: None identified

CARCINOGENIC INFORMATION:							
Component	CAS#	Weight%	IARC	NTP	OSHA	ACGIH	Other
Sodium Sulfate	7757-82-6	99-100	No	No	No	No	No
Anhydrous							

SECTION XII: ECOLOGICAL INFORMATION

Environmental Fate:

When released into the soil, this material is expected to leach into groundwater. This material is not expected to significantly bioaccumulate.

Environmental Toxicity:

This material is not expected to be toxic to aquatic life. The LC50/96-hour values for fish are over 100 mg/l. The EC50/48-hour values for daphnia are over 100 mg/l.

SECTION XIII: DISPOSAL CONSIDERATION

RCRA Hazard Class: None

METHOD OF DISPOSAL:

Dispose of in accordance with all applicable federal, state and local environmental regulations.

SECTION XIIII: TRANSPORTATION INFORMATION

DOT (Department of Transportation)

Proper Shipping Name:	Chemicals, n.o.s. (non-regulated)
Hazard Class:	None
Identification Number:	None / No UN Number assigned

SECTION XV: REGULATORY INFORMATION TSCA (Toxic Substances Control Act): In TSCA Inventory? Yes I No				
CERCLA (Comprehensive Environmental Response Compensation, and Liability Act): Classified as a Hazardous Substance? Yes □ No ☑				
SARA TITLE III (Superfund Amendments and Reauthorization Act): 311/312 Hazard Categories: Acute Chronic Flammability Pressure Reactivity None				
313 Reportable Ingredients:	None			
CALIFORNIA PROPOSITION 65:	Not Listed			

SECTION XVI: OTHER INFORMATION

Saltex, LLC provides the information contained herein in good faith but makes no representation as to its comprehensiveness or accuracy. This document is intended only as a guide to the appropriate precautionary handling of the material by a properly trained person using this product. Individuals receiving the information must exercise their independent judgment in determining its appropriateness for a particular purpose.

SALTEX, LLC MAKES NO REPRESENTATIONS, OR WARRANTIES, EITHER EXPRESS OR IMPLIED, INCLUDING WITHOUT LIMITATION ANY WARRANTIES OF MERCHANTABILITY, OR FITNESS FOR A PARTICULAR PURPOSE WITH RESPECT TO THE INFORMATION SET FORTH HEREIN OR THE PRODUCT TO WHICH THE INFORMATION REFERS. ACCORDINGLY, SALTEX, LLC WILL NOT BE RESPONSIBLE FOR DAMAGES RESULTING FROM USE OF OR RELIANCE UPON THIS INFORMATION.

N/A: Not Available, Not Applicable N/D: Not Determined N/E: Not Established



MATERIAL SAFETY DATA SHEET

Product Name: CDI-High Purity Urea Solution, 50% (CDI HP-50)

Page 1 of 6

1. CHEMICAL PRODUCT AND COMPANY IDENTIFICATION

Product Name: CDI-High Purity Urea Solution, 50% (CDI HP-50) Generic Name: Urea, Aqueous Solution Organic Salt Solution Chemical Family:

Responsible Party: Cervantes~Delgado, Inc. P.O. Box 9083 Brea, California 92822

For further information contact MSDS Coordinator 8am -4pm Pacific Time, Mon- Fri: 714-990-3940

EMERGENCY OVERVIEW

24 Hour Emergency Telephone Numbers:

For Chemical Emergencies: Spill, Leak, Fire or Accident Call CHEMTREC North America: (800)424-9300 Others: (703)527-3887 (collect)

For Health Emergencies: California Poison **Control System** Cont. US: (800)356-3129 Outside US: (415)821-5338

Health Hazards: Avoid contact with eyes, skin and clothing. Wash thoroughly after handling.

Physical Hazards: None Anticipated

Physical Form: Liquid Appearance: Colorless, clear Odor: None to slight ammonia Hazard Rating NFPA 704M / HMIS: Health: 1/1Flammability: 0 / 0

> Reactivity: 0/0 0/

Other:

0 = Insignificant, 1= Slight, 2 = Moderate, 3 = High, 4 = Extreme

2. COMPOSITION/INFORMATION ON INGREDIENTS

No hazardous components identified per 29 CFR 1910.1200.

OTHER COMPONENTS	% Weight	EXPOSURE GUIDELINE
Urea CAS# 57-13-6	49-51	<u>Limits Agency Type</u> Not Established
Water CAS# 7732-18-5	49-51	Not Established
Methylenediurea* CAS# 13547-17-6	0.5-1.25	Not Established

*Methylenediurea is in the class of materials known as Urea, reaction products (CAS# 68611-64-3).

Note: State, local or other agencies or advisory groups may have established more stringent limits. Consult an industrial hygienist or similar professional, or your local agencies, for further information.

3. HAZARDS IDENTIFICATION

POTENTIAL HEALTH EFFECTS:

Eye: Contact may cause mild eye irritation including stinging, watering, and redness.

- **Skin:** Contact may cause mild skin irritation including redness and burning. No harmful effects from skin absorption have been reported.
- **Inhalation (Breathing)**: No information available. Studies by other exposure routes suggest a low degree of toxicity by inhalation.
- **Ingestion (Swallowing):** No harmful effects reported from ingestion.
- **Signs and Symptoms:** Effects of overexposure may include irritation of the nose, throat and digestive tract, headaches, coughing, nausea, vomiting, and transient disorientation.

Cancer: Inadequate evidence available to evaluate the cancer hazard of this material.

Target Organs: No data available.

Developmental: Inadequate evidence available for this material.

Pre-Existing Medical Conditions: None known.

Issue Date: 12/15/05

Cervantes~Delgado, Inc.

Product Name: CDI-50 Urea Solution

Page 3 of 7

4. FIRST AID MEASURES

- **Eye:** If irritation or redness develops, move victim away from exposure and into fresh air. Flush eyes with clean water. If symptoms persist, seek medical attention.
- **Skin:** Remove contaminated shoes and clothing and cleanse affected area(s) thoroughly by washing with mild soap and water. If irritation or redness develops and persists, seek medical attention.
- **Inhalation (Breathing):** If respiratory develop, move victim away from source of exposure and into fresh air. If symptoms persist, seek medical attention. If victim is not breathing, clear airway and immediately begin artificial respiration. If breathing difficulties develop, oxygen should be administered by qualified personnel. Seek immediate medical attention.
- **Ingestion (Swallowing):** First aid is not normally required; however, if swallowed and symptoms develop, seek medical attention.

5. FIRE FIGHTING MEASURES

Flammable Properties:	Flash Point: None to boiling
	OSHA Flammability Class: Not applicable
	LEL/UEL: No data
	Autoignition Temperature: No data

Unusual Fire & Explosion Hazards: Closed containers exposed to extreme heat can rupture due to pressure buildup.

Extinguishing Media: Use extinguishing agent suitable for type of surrounding fire.

Fire Fighting Instructions: For fires beyond the incipient stage, emergency responders in the immediate hazard area should wear bunker gear. When the potential chemical hazard is unknown, in enclosed or confined spaces, or when explicitly required by DOT, a self-contained breathing apparatus should be worn. In addition, wear other appropriate protective equipment as conditions warrant (see Section 8). Isolate immediate hazard area and keep unauthorized personnel out. Stop spill/release if it can be done with minimal risk. Move undamaged containers from immediate hazard area if it can be done with minimal risk. Water spray may be useful in minimizing or dispersing vapors. Cool equipment exposed to fire with water, if it can be done with minimal risk.

Product Name: CDI-50 Urea Solution

Page 4 of 7

6. ACCIDENTAL RELEASE MEASURES

Stop the source of the release if it can be done without risk. Immediately isolate the hazard area and restrict access to authorized personnel only. Wear appropriate protective equipment including respiratory protection as conditions warrant (see Section 8). To prevent spilled material from entering sewers, storm drains or natural watercourses, contain material with a dike or with appropriate absorbent materials such as sand, clay, soil or commercially available absorbent. Place reclaimed liquid and absorbent into recovery or salvage drums for disposal. Refer to Section 12 for appropriate disposal.

7. HANDLING AND STORAGE

- **Handling:** Do not enter confined spaces such as tanks or pits without following proper entry procedures such as ASTM D-4276 and 29CFR 1910.146. The use of appropriate respiratory protection is advised when concentrations exceed any established exposure limits (see Section 2 and 8). Wash thoroughly after handling. Do not wear contaminated clothing or shoes. Use good personal hygiene practice.
- Storage: Keep container(s) tightly closed. Do not heat or contact with strong oxidizers. Use and store this material in cool, dry, well- ventilated areas. Do not store at temperatures below 40°F. Store only in approved containers. Keep away from any incompatible material (see Section 10). Protect container(s) against physical damage.

8. EXPOSURE CONTROLS / PERSONAL PROTECTION

Engineering Controls: If current ventilation practices are not adequate to minimize exposure, additional ventilation or exhaust systems may be required.

Personal Protective Equipment (PPE):

- **Respiratory:** Respiratory protection is not usually required. If significant spray or mist occurs, wear a NIOSH approved or equivalent dust respirator.
- **Skin:** The use of gloves impermeable to the specific material handled is advised to prevent skin contact, possible irritation, and absorption (see glove manufacturer for information on permeability)
- **Eye/Face:** Approved eye protection to safeguard against potential eye contact, irritation, or injury is recommended. Depending on conditions of use, a face shield may be necessary.
- **Other Protective Equipment:** A source of clean water should be available in the work area for flushing eyes and skin. Impervious clothing should be worn as needed.

9. PHYSICAL AND CHEMICAL PROPERTIES

Note: Unless otherwise stated, values are determined at 20°C (68°F) and 760 mm Hg (1 atm).

Flammable/Explosive Limits (%): Autoignition Temperature: Appearance: Odor: pH: Vapor Pressure (mm Hg): Vapor Density (air=1): Aerosol Boiling Point: Freezing/Melting Point: Solubility in Water: Specific Gravity: Evaporation Rate (nBuAc=1):	None to boiling Not Applicable Not Applicable Colorless, Clear Physical State: Liquid None to slight ammonia 7.5 - 9.5 Not Applicable 0.6 H2O, >1 >212°F No data 100% 1.14 <1
Specific Gravity: Evaporation Rate (nBuAc=1):	1.14

10. STABILITY AND REACTIVITY

Chemical Stability: Stable under normal conditions of storage and handling.

Conditions To Avoid: None known

Incompatible Materials: Avoid contact with strong oxidizing agents such as chlorine (bleach), peroxides, chromates, nitric acid, perchlorates, concentrated oxygen or permanganates. Contact can generate heat, fires, explosions and release toxic fumes.

Hazardous Decomposition Products: If involved in a fire, oxides of carbon and nitrogen may be generated; exposure to heat may generate ammonia fumes.

Hazardous Polymerization: will not occur.

11. TOXICOLOGICAL INFORMATION

No definitive information available on carcinogenicity, mutagenicity, target organs or developmental toxicity.

Product Name: CDI-50 Urea Solution

Page 6 of 7

12. DISPOSAL CONSIDERATIONS

This material, if discarded as produced, is not a RCRA "listed" or "characteristic" hazardous waste. Use resulting in chemical or physical change or contamination may subject it to regulation as a hazardous waste. Along with properly characterizing all waste materials consult state and local regulations regarding the proper disposal of this material.

<u>Disposal</u>: If this product becomes a waste, it does not meet the criteria of a hazardous waste as defined under the Resource Conservation and Recovery Act (RCRA) 40 CFR 261, since it does not have the characteristics of Subpart C, nor is it listed under Subpart D. As a non-hazardous liquid waste, it should be solidified with stabilizing agents such as sand, fly ash, or clay absorbent, so that no free liquid remains before disposal to an industrial waste landfill.

13. TRANSPORT INFORMATION

Hazard Class or Division: Not classified as hazardous

14. **REGULATORY INFORMATION**

This material contains the following chemicals subject to the reporting requirements of **SARA 313** and **40 CFR 372**.

--None--

Warning: This material contains the following chemicals which are known to the State of California to cause cancer, birth defects or other reproductive harm, and are subject to the requirements of **California Proposition 65** (CA Health & Safety Code Section 25249.5) --None Known—

This material has not been identified as a carcinogen by NTP, IARC, or OSHA.

EPA (CERCLA) Reportable Quantity: -- None--

15. DOCUMENTARY INFORMATION

Issue Date: 12/15/05 Previous Issue Date: 02/01/04 Product Name: CDI-50 Urea Solution

Page 7 of 7

16. DISCLAIMER OF EXPRESSED AND IMPLIED WARRANTIES

The information in this document is believed to be correct as of the date issued. **HOWEVER**, **NO WARRANTY OF MERCHANTABILITY, FITNESS FOR ANY PARTICULAR PURPOSE**, **OR ANY OTHER WARRANTY IS EXPRESSED OR IS TO BE IMPLIED REGARDING THE ACCURACY OR COMPLETENESS OF THIS INFORMATION, THE RESULTS TO BE OBTAINED FROM THE USE OF THIS INFORMATION OR THE PRODUCT, THE SAFETY OF THIS PRODUCT, OR THE HAZARDS RELATED TO ITS USE.** This information and product are furnished on the condition that the person receiving them shall make his own determination as to the suitability of the product for his particular purpose and on the condition that he assume the risk of his use thereof. Attachment I. Emission Units Table

Attachment I

Emission Units Table

(includes all emission units and air pollution control devices

that will be part of this permit application review, regardless of permitting status)

Emission Unit ID ¹	Emission Point ID ²	Emission Unit Description	Year Installed/ Modified	Design Capacity	Type ³ and Date of Change	Control Device ⁴
GEN-1	1E	Emergency Generator	2016	2,923 hp	Modified	NA
H-2185A	2E	Boiler #1	2016	275.3 MMBtu/hr	Modified	NA
H-2185B	3E	Boiler #2	2016	275.3 MMBtu/hr	Modified	NA
U-1080	4E	Thermal Oxidizer	2016	11 MMBtu/hr	Modified	1C
TK-1055A	4E	Grit Clarifier Tank	2016	562,000 gal	Modified	1C
TK-1055B	4E	Stage 1 Clarifier Tank	2016	562,000 gal	Modified	1C
TK-1060A	4E	Clarifier Pump Tank A	2016	23,000 gal	Modified	1C
TK-1060B	4E	Clarifier Pump Tank B	2016	23,000 gal	Modified	1C
TK-1065	4E	Oil Collection Tank	2016	13,500 gal	Modified	1C
TK-1070	4E	Equalization Tank	2016	1,030,000 gal	Modified	1C
TK-2010	4E	Solids Clarifier Tank	2016	435,000 gal	Modified	1C
TK-2015	4E	Clarifier Effluent Tank	2016	12,000 gal	Modified	1C
TK-2020	4E	Stage 2 Sludge Holding Tank	2016	103,000 gal	Modified	1C
TK-2030	4E	Sludge Filtrate Tank	2016	8,200 gal	Removal	1C
TK-2040	4E	Thermal Feed Tank	2016	1,400,000 gal	Modified	1C
TK-2130	4E	Barometric Condenser Hot Well	2016	18,000 gal	Modified	1C
TK-2140	4E	Recovered Water Tank	2016	230,000 gal	Modified	1C
TK-2160	4E	4A Disposal Centrate Tank	2016	8,100 gal	Modified	1C
E-2076	4E	Deaerator Vent Condenser	2016	1,121 lb/hr flow	Modified	1C
TK-1120	4E	Stage 1 Sludge Holding Tank	2016	27,000 gal	New	1C
TK-1105A	4E	Stage 1 Reaction Tank A	2016	32,000 gal	New	1C
TK-1105B	4E	Stage 1 Reaction Tank B	2016	32,000 gal	New	1C
TK-1115	4E	Stage 1 Clarifier Pump Tank	2016	18,000 gal	New	1C
TK-1130	4E	Stage 1 Filtrate Tank	2016	1,700 gal	New	1C

Page _____ of _____

TK-2120	20E	Process Distillate Level Tank	2015	5,575 gal	NA	NA
TK-2500	21E	Post Treatment Tank 1	2015	770,000 gal	NA	NA
TK-2550	22E	Post Treatment Tank 2	2015	770,000 gal	NA	NA
TK-2555	23E	Post Treatment Tank 3	2015	406,100 gal	NA	NA
TK-2515	24E	Post Treatment Effluent Tank	2015	12,000 gal	NA	NA
TK-2520	25E	Post Treatment Sludge Tank	2015	1,270 gal	NA	NA
TK-4115	26E	Methanol Bulk Storage Tank	2016	8,000 gal	Modified	NA
TK-4180	27E	Sulfuric Acid Storage Tank	2016	6,000 gal	Removal	NA
CT-2335	28E	Cooling Tower Basin	2015	34,500 gpm	NA	NA
U-1090	29E	Emergency Flare	2016	2.2 MMBtu/hr	New	2C
ENG-2	30E	Fire Water Pump Engine	2016	136 hp	New	NA
HTFUEL1	31E	Fuel Skid Heater 1	2016	2.4 MMBtu/hr	New	NA
HTFUEL2	32E	Fuel Skid Heater 2	2016	2.4 MMBtu/hr	New	NA

Attachment J. Emission Point Data Summary Sheet

Attachment J EMISSION POINTS DATA SUMMARY SHEET

							Table ⁻	1: Emissions	Data						
Emission Point ID No. (Must match Emission Units Table & Plot Plan)	Emissio n Point Type ¹	Ver Through (Must mato Units Tal	on Unit nted This Point ch Emission ble & Plot an)	Contro (Mus Emiss Table	ollution I Device t match ion Units e & Plot lan)	Vent Ti Emissio (cher process	on Unit <i>mical</i>	All Regulated Pollutants - Chemical Name/CAS ³ (Speciate VOCs	Pote Uncor	imum ential ntrolled sions ⁴	Pot Con	imum ential trolled sions ⁵	Emission Form or Phase (At exit conditions, Solid, Liquid	Est. Method Used ⁶	Emission Concentration ⁷ (ppmv or mg/m ⁴)
		ID No.	Source	ID No.	Device Type	Short Term ²	Max (hr/yr)	& HAPS)	lb/hr	ton/yr	lb/hr	ton/yr	or Gas/Vapor)		
1E	Upwar d vertical stack	GEN-1	Emergency Generator			Emerg ency use	100	NOx CO VOC PM10 SO2 Total HAPs CO2e	25.78 16.83 2.69 0.96 0.033 0.03 3598	1.29 0.84 0.13 0.048 0.0017 0.0015 179.9	25.78 16.83 2.69 0.96 0.033 0.03 3598	1.29 0.84 0.13 0.048 0.0017 0.0015 179.9	Gas/Vapor	EE	
2E	Upwar d vertical stack	H-2185A	Boiler 1			С	8,760	NOx CO VOC PM10 SO2 Total HAPs CO2e	10.03 10.17 1.10 2.75 0.16 0.51 32316	39.21 39.79 4.31 10.77 0.63 1.99 126393	10.03 10.17 1.10 2.75 0.16 0.51 32316	39.21 39.79 4.31 10.77 0.63 1.99 126393	Gas/Vapor	EE	
3E	Upwar d vertical stack	H-2185B	Boiler 2			С	8,760	NOx CO VOC PM10 SO2 Total HAPs CO2e	10.03 10.17 1.10 2.75 0.16 0.51 32316	39.21 39.79 4.31 10.77 0.63 1.99 126393	10.03 10.17 1.10 2.75 0.16 0.51 32316	39.21 39.79 4.31 10.77 0.63 1.99 126393	Gas/Vapor	EE	

4E	Upwar d vertical stack	U-1080 (TK- 1055A/B, TK- 1060A/B, TK-1070 TK- 1105A/B, TK-1115 TK-2010, TK-2010, TK-2015, TK-2040, TK-1065 TK-1120, TK-1130, TK-1130, TK-2020, TK-2140, E-2076)	Thermal oxidizer	1C	Thermal oxidizer	С	8,760	NOx CO VOC PM10 SO2 Total HAPs Ammonia CO2e	 220.64 0.47 57.68 167.68	 779.21 1.34 244.03 274.41	1.08 0.93 4.41 1.3e-4 1.1e-5 9.5e-3 1.15 1461	4.6e-5	Gas/Vapor	EE	
20E	Upwar d vertical stack	TK-2120	Process Distillat e Level Tank			С	8,760	Ammonia	0.29	1.18	0.29	1.18	Gas/Vapor	EE	
21E	Open Top tank	TK-2500	Post Treatme nt Tank 1			С	8,760	VOC Total HAPs Ammonia	1.18 0.012 1.96	4.74 0.049 7.87	1.18 0.012 1.96	4.74 0.049 7.87	Gas/Vapor	EE	
22E	Open Top tank	TK-2550	Post Treatme nt Tank 2			С	8,760	CO2e	60.18	239.62	60.18	239.62	Gas/Vapor	EE	
23E	Open Top tank	TK-2555	Post Treatme nt Tank 3			С	8,760	CO2e	60.18	239.62	60.18	239.62	Gas/Vapor	EE	
24E	Upwar d vertical stack	TK-2515	Post Treatme nt Effluent Tank			С	8,760	VOC Total HAPs Ammonia CO2e	0.77 0.0005 0.0014 0.95	3.10 0.0021 0.0057 3.81	0.77 0.0005 0.0014 0.95	3.10 0.0021 0.0057 3.81	Gas/Vapor	EE	

25E 26E	Open Top tank Upwar d vertical stack	TK-2520 TK-4115	Post Treatme nt Sludge Tank Methano I Bulk Storage Tank	C C	8,760 8,760	VOC Total HAPs Ammonia CO2e VOC Total HAPs	0.015 5.0E-5 0.0009 0.027 0.067 0.067	0.064 0.00023 0.0039 0.12 0.25 0.25	0.015 5.0E-5 0.0009 0.027 0.067 0.067	0.064 0.00023 0.0039 0.12 0.25 0.25	Gas/Vapor Gas/Vapor	EE EE
28E	Upwar d vertical stack	CT-2335	Cooling Tower Basin	С	8,760	PM10 PM2.5	0.94 0.94	4.12 4.12	0.94 0.94	4.12 4.12	Gas/Vapor	EE
29E	Upwar d vertical stack	U-1090	Emergen cy Flare	Emerg ency use	120 (pilot 8760)	NOx CO VOC PM10 SO2 Total HAPs CO2e	 	 	0.16 0.69 4.0e-4 5.5e-4 4.4e-5 1.4e-4 12.3	0.041 0.068 1.7e-3 2.4e-3 1.9e-4 6.0-4 53.75	Gas/Vapor	EE
30E	Upwar d vertical stack	ENG-2	Fire Water Pump Engine	Emerg ency use	500	NOx CO VOC PM10 SO2 Total HAPs CO2e	0.85 1.11 0.045 0.066 0.27 0.0035 155	0.21 0.28 0.011 0.016 0.069 0.0009 38.75	0.85 1.11 0.045 0.066 0.27 0.004 155	0.21 0.28 0.011 0.016 0.069 0.0009 38.75	Gas/Vapor	EE
31E	Upwar d vertical stack	HTFUE L1	Fuel Skid Heater 1	С	8,760	NOx CO VOC PM10 SO2 Total HAPs CO2e	0.013 0.018 0.0014 0.0044	1.03 0.87 0.057 0.078 0.0062 0.019 616.97	0.013 0.018	0.078 0.0062	Gas/Vapor	EE

32E	Upwar d vertical stack	HTFUE L2	Fuel Skid Heater 2		С	8,760	NOx CO VOC PM10 SO2 Total HAPs CO2e	0.0044	0.0062	0.013 0.018 0.0014 0.0044	0.87 0.057 0.078 0.0062	Gas/Vapor	EE	
-----	---------------------------------	-------------	--------------------------	--	---	-------	---	--------	--------	------------------------------------	----------------------------------	-----------	----	--

The EMISSION POINTS DATA SUMMARY SHEET provides a summation of emissions by emission unit. Note that uncaptured process emission unit emissions are not typically considered to be fugitive and must be accounted for on the appropriate EMISSIONS UNIT DATA SHEET and on the EMISSION POINTS DATA SUMMARY SHEET. Please note that total emissions from the source are equal to all vented emissions, all fugitive emissions, plus all other emissions (e.g. uncaptured emissions). Please complete the FUGITIVE EMISSIONS DATA SUMMARY SHEET for fugitive emission activities.

¹ Please add descriptors such as upward vertical stack, downward vertical stack, horizontal stack, relief vent, rain cap, etc.

² Indicate by "C" if venting is continuous. Otherwise, specify the average short-term venting rate with units, for intermittent venting (ie., 15 min/hr). Indicate as many rates as needed to clarify frequency of venting (e.g., 5 min/day, 2 days/wk).

³ List all regulated air pollutants. Speciate VOCs, including all HAPs. Follow chemical name with Chemical Abstracts Service (CAS) number. **LIST** Acids, CO, CS₂, VOCs, H₂S, Inorganics, Lead, Organics, O₃, NO, NO₂, SO₂, SO₃, all applicable Greenhouse Gases (including CO₂ and methane), etc. **DO NOT LIST** H₂, H₂O, N₂, O₂, and Noble Gases.

⁴ Give maximum potential emission rate with no control equipment operating. If emissions occur for less than 1 hr, then record emissions per batch in minutes (e.g. 5 lb VOC/20 minute batch).

⁵ Give maximum potential emission rate with proposed control equipment operating. If emissions occur for less than 1 hr, then record emissions per batch in minutes (e.g. 5 lb VOC/20 minute batch).

⁶ Indicate method used to determine emission rate as follows: MB = material balance; ST = stack test (give date of test); EE = engineering estimate; O = other (specify).

⁷ Provide for all pollutant emissions. Typically, the units of parts per million by volume (ppmv) are used. If the emission is a mineral acid (sulfuric, nitric, hydrochloric or phosphoric) use units of milligram per dry cubic meter (mg/m³) at standard conditions (68 °F and 29.92 inches Hg) (see 45CSR7). If the pollutant is SO₂, use units of ppmv (See 45CSR10).

Attachment J EMISSION POINTS DATA SUMMARY SHEET

			Table 2: Re	elease Parameter	Data			
Emission	Inner		Exit Gas		Emission Point Ele	evation (ft)	UTM Coordinate	s (km)
Point ID No.	Diameter (ft.)	Temp. (°F)	Volumetric Flow ¹ (acfm) <i>at operating conditions</i>	Velocity (fps)	Ground Level (Height above mean sea level)	Stack Height 2	Northing	Easting
1E	1.17	979	19209	149 dual exhaust	1029	17	TBD	TBD
2E	5.5	322	68799	48	1029	50	4346.745	509.333
3E	5.5	322	68799	48	1029	50	4346.753	509.333
4E	2.7	872	9727	28.3	1029	63.5	4346.718	509.276
20E	0.17	144	unknown	unknown	1029	10	4346.742	509.318
21E	Open tanks	80-90	unknown	unknown	1029	N/A	4346.701	509.324
22E	Open tanks	80-90	unknown	unknown	1029	N/A	4346.701	509.301
23E	Open tanks	80-90	unknown	unknown	1029	N/A	4346.719	509.312
24E	0.17	80-90	unknown	unknown	1029	0.17	4346.715	509.341
25E	Open tank	80-90	unknown	unknown	1029	N/A	4346.715	509.337
26E	0.17	atmospheric	unknown	unknown	1029	10	4346.658	509.349
28E	unknown	unknown	unknown	unknown	1029	38.84	4346.788	509.340
29E	1	unknown	unknown	unknown	1029	60	4346.718	509.276
30E	unknown	unknown	unknown	unknown	1029	TBD	4346.816	509.344
31E	1.25	300	unknown	unknown	1029	18	TBD	TBD
32E	1.25	300	unknown	unknown	1029	18	TBD	TBD

¹ Give at operating conditions. Include inerts. ² Release height of emissions above ground level.

Attachment K. Fugitive Emissions Data Summary Sheet

Attachment K

FUGITIVE EMISSIONS DATA SUMMARY SHEET

The FUGITIVE EMISSIONS SUMMARY SHEET provides a summation of fugitive emissions. Fugitive emissions are those emissions which could not reasonably pass through a stack, chimney, vent or other functionally equivalent opening. Note that uncaptured process emissions are not typically considered to be fugitive, and must be accounted for on the appropriate EMISSIONS UNIT DATA SHEET and on the EMISSION POINTS DATA SUMMARY SHEET.

Please note that total emissions from the source are equal to all vented emissions, all fugitive emissions, plus all other emissions (e.g. uncaptured emissions).

	APPLICATION FORMS CHECKLIST - FUGITIVE EMISSIONS
1.)	Will there be haul road activities?
	Yes No
	If YES, then complete the HAUL ROAD EMISSIONS UNIT DATA SHEET.
2.)	Will there be Storage Piles?
	□ Yes
	☐ If YES, complete Table 1 of the NONMETALLIC MINERALS PROCESSING EMISSIONS UNIT DATA SHEET.
3.)	Will there be Liquid Loading/Unloading Operations?
	🖾 Yes 🗌 No
	If YES, complete the BULK LIQUID TRANSFER OPERATIONS EMISSIONS UNIT DATA SHEET.
4.)	Will there be emissions of air pollutants from Wastewater Treatment Evaporation?
	Yes No
	If YES, complete the GENERAL EMISSIONS UNIT DATA SHEET.
5.)	Will there be Equipment Leaks (e.g. leaks from pumps, compressors, in-line process valves, pressure relief devices, open-ended valves, sampling connections, flanges, agitators, cooling towers, etc.)?
	□ Yes
	☐ If YES, complete the LEAK SOURCE DATA SHEET section of the CHEMICAL PROCESSES EMISSIONS UNIT DATA SHEET.
6.)	Will there be General Clean-up VOC Operations?
	□ Yes
	If YES, complete the GENERAL EMISSIONS UNIT DATA SHEET.
7.)	Will there be any other activities that generate fugitive emissions?
	⊠ Yes □ No
	If YES, complete the GENERAL EMISSIONS UNIT DATA SHEET or the most appropriate form.
	bu answered "NO" to all of the items above, it is not necessary to complete the following table, "Fugitive Emissions nmary."

FUGITIVE EMISSIONS SUMMARY	All Regulated Pollutants - Chemical Name/CAS ¹	Maximum Uncontrolled		Maximum P Controlled Em		Est. Method Used ⁴
	Chemical Name/CAS ⁺	lb/hr	ton/yr	lb/hr	ton/yr	Used ⁴
Haul Road/Road Dust Emissions Paved Haul Roads						
Paved Haul Roads (PROAD)	PM-10 PM-2.5	1.41 0.35	5.55 1.36	1.41 0.35	5.55 1.36	EE
Storage Pile Emissions						
Loading/Unloading Operations (P-1051, OILLOAD)	VOCs Total HAPs CO2e	75.91 0.40 52,406	62.76 0.36 47,820	35.29 0.12 16,455	25.58 0.11 15,015	EE
Wastewater Treatment Evaporation & Operations (DISP1, DISP2, and DISP3)	VOCs Total HAPs CO2e NH3	4.66 0.00077 0.0073 0.071	20.39 0.0034 0.032 0.31	4.66 0.00077 0.0073 0.071	20.39 0.0034 0.032 0.31	МВ
Equipment Leaks						
General Clean-up VOC Emissions						
Other - Venting from Pigging Operations (VENT1)	VOCs Total HAPs CO2e	7.53 0.18 710.3	0.20 0.0047 18.47	7.53 0.18 710.3	0.20 0.0047 18.47	EE
Other all Transfer Points (TK-4036, U-4037, U- 4038, TK-4046A/B, U-4047A/B, U-4048A/B, TK-4012, U-4012, U-4013, TK-4301, U-4302, U-4303)	PM-10 PM-2.5	2.65 0.75	5.64 1.59	2.65 0.75	5.64 1.59	EE

¹ List all regulated air pollutants. Speciate VOCs, including all HAPs. Follow chemical name with Chemical Abstracts Service (CAS) number. LIST Acids, CO, CS₂, VOCs, H₂S, Inorganics, Lead, Organics, O₃, NO, NO₂, SO₂, SO₃, all applicable Greenhouse Gases (including CO₂ and methane), etc. DO NOT LIST H₂, H₂O, N₂, O₂, and Noble Gases.

² Give rate with no control equipment operating. If emissions occur for less than 1 hr, then record emissions per batch in minutes (e.g. 5 lb VOC/20 minute batch).
 ³ Give rate with proposed control equipment operating. If emissions occur for less than 1 hr, then record emissions per batch in minutes (e.g. 5 lb VOC/20 minute batch).

⁴ Indicate method used to determine emission rate as follows: MB = material balance; ST = stack test (give date of test); EE = engineering estimate; O = other (specify).

Attachment L. Emission Unit Data Sheets **Emergency Generator**

- 3. Enter the date (or anticipated date) of the engine's installation (construction of source), modification or removal.
- 4. Enter the date that the engine was manufactured, modified or reconstructed.
- 5. Is the engine a certified stationary spark ignition internal combustion engine according to 40CFR60 Subpart JJJJ. If so, the engine and control device must be operated and maintained in accordance with the manufacturer's emission-related written instructions. You must keep records of conducted maintenance to demonstrate compliance, but no performance testing is required. If the certified engine is not operated and maintained in accordance with the manufacturer's emission-related written instructions, the engine will be considered a non-certified engine and you must demonstrate compliance according to 40CFR§60.4243a(2)(i) through (iii), as appropriate.

Provide a manufacturer's data sheet for all engines being registered.

- 6. Enter the Engine Type designation(s) using the following codes:
 - LB2SLean Burn Two StrokeRB4SRich Burn Four StrokeLB4SLean Burn Four Stroke
- 7. Enter the Air Pollution Control Device (APCD) type designation(s) using the following codes:

A/F HEIS PSC NSC	6 6, 6 ,	LEC	Ignition Retard Screw-in Precombustion Chambers Low Emission Combustion Lean Burn & Selective Catalytic Reduction
8. Enter the PQ	Fuel Type using the following codes: Pipeline Quality Natural Gas	RG	Raw Natural Gas

9. Enter the Potential Emissions Data Reference designation using the following codes. Attach all referenced data to this *Compressor/Generator Data Sheet(s)*.

MD	Manufacturer's Data	AP	AP-42
GR	GRI-HAPCalc TM	OT	Other:

10. Enter each engine's Potential to Emit (PTE) for the listed regulated pollutants in pounds per hour and tons per year. PTE shall be calculated at manufacturer's rated brake horsepower and may reflect reduction efficiencies of listed Air Pollution Control Devices. Emergency generator engines may use 500 hours of operation when calculating PTE. PTE data from this data sheet shall be incorporated in the *Emissions Summary Sheet*.

KOHLER.POWER SYSTEMS

Emissions Data



UNITED STATES ENVIRONMENTAL PROTECTION AGENCY 2016 MODEL YEAR CERTIFICATE OF CONFORMITY WITH THE CLEAN AIR ACT

OFFICE OF TRANSPORTATION AND AIR QUALITY ANN ARBOR, MICHIGAN 48105

Certificate Issued To: Mitsubishi Heavy Industries, Ltd. (U.S. Manufacturer or Importer) Certificate Number: GMVXL65.4BBA-012	Effective Date: 11/03/2015 Expiration Date: 12/31/2016	Byron J. Bunker, Division Director Compliance Division	Issue Date: 11/03/2015 Revision Date: N/A
Model Year: 2016 Manufacturer Type: Original Engine Manufacturer Engine Family: GMVXL65.4BBA	Emi Fuel Afte	bile/Stationary Indicator: Stationary ssions Power Category: 560 <kw<=2237 Type: Diesel r Treatment Devices: No After Treatment Devices Installed -after Treatment Devices: Engine Design Modification</kw<=2237 	

Pursuant to Section 111 and Section 213 of the Clean Air Act (42 U.S.C. sections 7411 and 7547) and 40 CFR Part 60, and subject to the terms and conditions prescribed in those provisions, this certificate of conformity is hereby issued with respect to the test engines which have been found to conform to applicable requirements and which represent the following engines, by engine family, more fully described in the documentation required by 40 CFR Part 60 and produced in the stated model year.

This certificate of conformity covers only those new compression-ignition engines which conform in all material respects to the design specifications that applied to those engines described in the documentation required by 40 CFR Part 60 and which are produced during the model year stated on this certificate of the said manufacturer, as defined in 40 CFR Part 60.

It is a term of this certificate that the manufacturer shall consent to all inspections described in 40 CFR 1068 and authorized in a warrant or court order. Failure to comply with the requirements of such a warrant or court order may lead to revocation or suspension of this certificate for reasons specified in 40 CFR Part 60. It is also a term of this certificate that this certificate may be revoked or suspended or rendered void *ab initio* for other reasons specified in 40 CFR Part 60.

the set

AL PROT

This certificate does not cover engines sold, offered for sale, or introduced, or delivered for introduction, into commerce in the U.S. prior to the effective date of the certificate.

KOHLER Power Systems

2000REOZMD

60 HZ. DIESEL INDUSTRIAL GENERATOR SET EMISSION DATA SHEET

				EMIS	SION DAT	A SHEET
		ENGINE INFO	RMATION			
Model:		Mitsubishi, S16R-Y2PTAW2-1		Bore:	170mm (6.69 in.)	
Nameplate BHP @ 1800 R	RPM:	2923		Stroke:	180mm (7.09 in.)	
Туре:		4-Cycle, 16-V Cylinder		Displacement:	65.4 L (3989 cu.	in.)
Aspiration:		Turbocharged		EPA Family:	GMVXL65.4BBA	
Compression Ratio		14.0:1		EPA Certificate	GMVXL65.4BBA	-012
Emission Control Device		Turbocharged and after cooled				
					ble 1	
			1/4	1/2	3/4	Full
PERFORMANCE DA			Standby	Standby	Standby	Standby
Engine bkW @ Stated Loa			545.00	1090.00	1635.00	2180.00
Fuel Consumption (g/kWh))		254.00	232.00	229.00	235.00
Exhaust Gas Flow (m ³ /s)						9.07
Exhaust Temperature (°C)						526.00
					Table 2	
EXHAUST EMISSION DATA:			EPA CERTIFICATE DATA		DATA	
HC (Total Unburned Hydro	,				0.56	
NOx (Oxides of Nitrogen as NO2)				5.36		
CO (Carbon Monoxide) 0.60						
PM (Particular Matter)					0.17	
					Va	lues are in g/KWI
Data waa raaardad du	uring stoody a	TEST METHODS AN tate rated engine speed (± 2			Drocourco	
	•	• • •		$\sin 10au (\pm 2\%).$	Flessules,	
temperatures, and em						
Fuel Spec		nd ASTM D975 No.2D				
Fuel Temperature	37 ± 10 °	C C				
Intake Temperature	25 ° C					
Baro`metic Pressure	100 kPa (29	a.o in Hg)				
Relative Humidity	30 %					
Standard	ISO 8178					
The emission data he	ere were taker	n from a single engine under	the test condit	tion shown abo	ve.	
		mentation and engine to eng				
Data and specificatior	ns subject to (change without notice				
		tact MENA 630-268-0750				

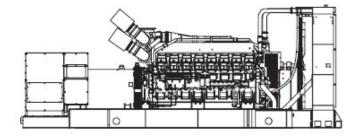
For further information, please contact MENA, 630-268-0750

KOHLER. Power Systems

Spec Sheets

KOHLER. Power Systems





Standard Features

- Kohler Co. provides one-source responsibility for the generating system and accessories.
- The generator set and its components are prototype-tested, factorybuilt, and production-tested.
- The 60 Hz generator set offers a UL 2200 listing.
- · The generator set accepts rated load in one step.
- The 60 Hz generator set meets NFPA 110, Level 1, when equipped with the necessary accessories and installed per NFPA standards.

• A standard one-year limited warranty covers all systems and components. Two-, five-, and ten-year extended warranties are also available.

Tier 2 EPA-certified for Stationary Emergency Applications

Alternator Features

• The pilot-excited, permanent magnet (PM) alternator provides superior short-circuit capability.

• The brushless, rotating-field alternator has broad range reconnectability.

• Additional alternator voltages are available including 12.47 kV, 13.2 kV, and 13.8 kV medium voltages. Contact your local distributor for more detailed information.

Other Features

• Kohler designed controllers for guaranteed system integration and remote communication.

• The low coolant level shutdown prevents overheating (standard on radiator models only). An electronic, isochronous governor delivers precise frequency regulation.

Multiple circuit breaker configurations.

Generator Set Ratings

Alternator	Voltage	Ph	Hz	kW/kVA	Amps
7M4056	277/480	3	60	2000 / 2500	3007

RATINGS: All three-phase units are rated at 0.8 power factor.

Standby Ratings: The standby rating is applicable to varying loads for the duration of a power outage. There is no overload capability for this rating.

Prime Power Ratings: At varying load, the number of generator set operating hours is unlimited.

A 10% overload capacity is available for one hour in twelve. Ratings are in accordance with ISO-8528-1 and ISO-3046-1. For limited running time and continuous ratings, consult the factory.

Obtain technical information bulletin (TIB-101) for ratings guidelines, complete ratings definitions, and site condition derates

The generator set manufacturer reserves the right to change the design or specifications without notice and without any obligation or liability whatsoever

Standby 130C Ratings

Alternator Specifications

Specifications	Alternator	
Туре	4-Pole, Rotating-Field	
Exciter type	Brushless, Permanent-Magnet Pilot Exciter	
Voltage regulator	Solid State, Volts/Hz	
Insulation	NEMA MG1	
Insulation: Material	Class H, Synthetic, Nonhydroscopic	
Insulation: Temperature Rise	130°C, 150°C, Standby	
Bearing: quantity, type	1, Sealed	
Coupling	Flexible Disc	
Amortisseur windings	Full	
Rotor balancing (60Hz)	125%	
Voltage regulation, no-load to full-load RMS	Controller Dependent	
One-Step Load Acceptance	100% of rating	
Unbalanced load capability	100% of Rated Standby Current	

• NEMA MG1, IEEE, and ANSI standards compliance for temperature rise and motor starting.

• Sustained short-circuit current of up to 300% of the rated current for up to 10 seconds.

• Sustained short-circuit current enabling down stream circuit breakers to trip without collapsing the alternator field.

Self-ventilated and dripproof construction.

• Superior voltage waveform from a two-thirds pitch stator and skewed rotor.

• Digital solid-state, volts-per-hertz voltage regulator with +/-0.25% no-load to full-load regulation.

• Brushless alternator with brushless pilot exciter for excellent load response.

Engine

Engine Specification		
Engine Manufacturer	Mitsubishi	
Engine Model	S16R-Y2PTAW2-1	
Engine: type	4-Cycle, Turbocharged	
Cylinder arrangement	16 V	
Displacement, L (cu. in.)	65.4 (3989)	
Bore and stroke, mm (in.)	170 x 180 (6.69 x 7.09)	
Compression ratio	14.0:1	
Piston speed, m/min. (ft./min.)	648 (2126)	
Main bearings: quantity, type	9, Precision Half-Shell	
Rated rpm	1800	
Max. power at rated rpm, kWm (BHP)	2180 (2923)	
Cylinder head material	Cast Iron	
Crankshaft material	Forged Steel	
Governor: type, make/model	Electronic	
Frequency regulation, no-load to-full load	Isochronous	
Frequency regulation, steady state	±0.25%	
Frequency	Fixed	
Air cleaner type, all models	Dry	
Exhaust		

Exhaust System

Exhaust Manifold Type	Dry
Exhaust flow at rated kW, m3/min. (cfm)	544 (19209)
Exhaust temperature at rated kW, dry exhaust, °C (°F)	526 (979)
Maximum allowable back pressure, kPa (in. Hg)	5.1 (1.5)
Exh. outlet size at eng. hookup, mm (in.)	See ADV Drawing

Model: 2000REOZMD, continued

Engine Electrical	
Engine Electrical System	
Battery charging alternator: Ground (negative/positive)	Negative
Battery charging alternator: Volts (DC)	24
Battery charging alternator: Ampere rating	30
Starter motor rated voltage (DC)	Dual, 24
Battery, recommended cold cranking amps (CCA): Qty., CCA rating each	Four, 1150
Battery voltage (DC)	12
Fuel	
Fuel System	
Fuel type	Diesel
Fuel supply line, min. ID, mm (in.)	19 (0.75)
Fuel return line, min. ID, mm (in.)	19 (0.75)
Max. lift, engine-driven fuel pump, m (ft.)	1.0 (3.0)
Max. fuel flow, Lph (gph)	660 (174)
Max. fuel pump restriction, kPa (in. Hg)	10 (3.0)
Max. return line restriction, kPa (in. Hg)	20 (5.9)
Fuel filter: quantity, type	4, Secondary
Recommended fuel	#2 Diesel
Lubrication	
Lubrication System	
Туре	Full Pressure
Oil pan capacity, L (qt.)	200 (211)
Oil pan capacity with filter, L (qt.)	230 (243)
Oil filter: quantity, type	4, Cartridge
Oil cooler	Water-Cooled
Cooling	
Radiator System	
Ambient temperature, °C (°F)	40 (104)
Engine jacket water capacity, L (gal.)	170 (44.9)
Radiator system capacity, including engine, L (gal.)	367 (96.9)
Engine jacket water flow, Lpm (gpm)	1850 (489)
Charge cooler water flow, Lpm (gpm)	920 (243)
Heat rejected to cooling water at rated kW, dry exhaust, kW (Btu/min.)	780 (44374)
Heat rejected to air charge cooler at rated kW, dry exhaust, kW (Btu/min.)	780 (44374)
Water pump type	Centrifugal
Fan diameter, including blades, mm (in.)	2057 (81)
Fan, kWm (HP)	81 (109)
Max. restriction of cooling air, intake and discharge side of radiator, kPA (in. H20)	0.125 (0.5)

Model: 2000REOZMD, continued

High Ambient Radiator System

Ambient temperature, °C (°F)	50 (122)
Engine jacket water capacity, L (gal.)	170 (44.9)
Radiator system capacity, including engine, L (gal.)	386 (102)
Engine jacket water flow, Lpm (gpm)	1850 (489)
Charge cooler water flow, Lpm (gpm)	920 (243)
Heat rejected to cooling water at rated kW, dry exhaust, kW (Btu/min) 780 (44374)
Heat rejected to charge cooling water at rated kW, dry exhaust, kW (Btu/min.)	780 (44374)
Water pump type	Centrifugal
Fan diameter, including blades, mm (in.)	2362 (93)
Fan, kWm (HP)	63 (84)
Max. restriction of cooling air, intake and discharge side of radiator, k (in. H2O)	⁻ a 0.125 (0.5)

Remote	Radiator	System	

Exhaust manifold type	Dry
Jacket water engine inlet, mm (in.)	95 (3.75)
Jacket water engine outlet, mm (in.)	95 (3.75)
Intercooler water engine inlet, mm (in.)	83 (3.25)
Intercooler water engine outlet, mm (in.)	83 (3.25)
Static head allowable above engine, kPa (ft. H2O)	98 (32.8)
Note:	Contact your local distributor for cooling system options and specifications based on your specific application.

Operation Requirements

Air Requirements	
Radiator-cooled cooling air, m3/min. (scfm) *	2209 (78000)
High ambient radiator-cooled cooling air, m3/min. (scfm)	2718 (96000)
Cooling air required for generator set when equipped with city water cooling or remote radiator, based on 14°C (25°F) rise, m3/min. rise and ambient temp. of 29°C (85°F) m3/min. (cfm)	991 (35100) J
Combustion air, m3/min. (cfm)	206 (7274)
Heat rejected to ambient air: Engine, kW (Btu/min.)	180 (10240)
Heat rejected to ambient air: Alternator, kW (Btu/min.)	97 (5516)
Radiator-cooled cooling air, m3/min. (scfm) *	2209 (78000)
High ambient radiator-cooled cooling air, m3/min. (scfm)	2718 (96000)
Cooling air required for generator set when equipped with city water cooling or remote radiator, based on 14°C (25°F) rise, m3/min. rise and ambient temp. of 29°C (85°F) m3/min. (cfm)	991 (35100) J
Combustion air, m3/min. (cfm)	206 (7274)
Heat rejected to ambient air: Engine, kW (Btu/min.)	180 (10240)
Heat rejected to ambient air: Alternator, kW (Btu/min.)	97 (5516)
*Air density = 1.20 kg/m3 (0.075 lbm/ft3)	
Fuel Consumption	

Diesel, Lph (gph), at % load	Rating
Standby Fuel Consumption at 100% load	606 Lph (160.1 gph)
Standby Fuel Consumption at 75% load	442 Lph (116.8 gph)
Standby Fuel Consumption at 50% load	299 Lph (79.0 gph)
Standby Fuel Consumption at 25% load	164 Lph (43.2 gph)

Boilers

Attachment L Emission Unit Data Sheet (INDIRECT HEAT EXCHANGER)

Control Device ID No. (must match List Form): NA (Emision Points: 2E & 3E)

Equipment Information

1. Manufacturer: Cleaver Brooks	2. Model No. NB-600D-125					
	Serial No.					
3. Number of units: 2	4. Use: Steam Generation					
5. Rated Boiler Horsepower: 275.3 MMBtu/hr each hp	6. Boiler Serial No.:					
7. Date constructed: January 2016	8. Date of last modification and explain: December 2016					
9. Maximum design heat input per unit:	10. Peak heat input per unit:					
275.3 ×10 ⁶ BTU/hr	275.3 ×10 ⁶ BTU/hr					
11. Steam produced at maximum design output:	12. Projected Operating Schedule:					
230,000 each LB/hr	Hours/Day 24					
	Days/Week 7					
155 psig	Weeks/Year 52					
 13. Type of firing equipment to be used: Pulverized coal Spreader stoker Oil burners Natural Gas Burner Others, specify 	 14. Proposed type of burners and orientation: Vertical Front Wall Opposed Tangential Others, specify 					
15. Type of draft: Forced Induced	16. Percent of ash retained in furnace: 0 %					
17. Will flyash be reinjected? 🗌 Yes 🛛 No	18. Percent of carbon in flyash:0%					
Stack or	Vent Data					
19. Inside diameter or dimensions: 5.5 ft.	20. Gas exit temperature: 650 cooled to 300 °F					
21. Height: 50 ft.	22. Stack serves:					
23. Gas flow rate:47,235ft³/min24. Estimated percent of moisture:20%	 This equipment only Other equipment also (submit type and rating of all other equipment exhausted through this stack or vent) 					

			Fuel Requi	irements		
25.	Туре	Fuel Oil No.	Natural Gas	Gas (other, specify)	Coal, Type:	Other:
	Quantity(atDesignOutput)	gph@60°F	458,833 both boilers ft ³ /hr	ft³/hr	ТРН	
	Annually ×10 ³ gal		3589.2 MMscf/year both boilers	×10 ⁶ ft ³ /hr	tons	
	Sulfur	Sulfur Maximum: wt. % Average: wt. %		gr/100 ft ³	Maximum: wt. %	
	Ash (%)		0		Maximum	
	BTU Content	BTU Content Lbs/Gal.@60°F		BTU/ft ³	BTU/lb	
	Source		Field Gas			
	Supplier					
	Halogens (Yes/No)					
	List and Identify Metals					
26.	Gas burner mode		; omatic hi-low	27. Gas burner ma	nufacture:	
	Automatic full n			28. Oil burner manı	ufacture:	
29.	If fuel oil is used, h	iow is it atomized?	Oil Pressu	ed Air 🗍 Rotary Cı		
30.	Fuel oil preheated:	Yes	No :	31. If yes, indicate	emperature:	°F
32.	Specify the calcul above actual cubic			or combustion of th	e fuel or mixture o	of fuels described
	@	°F,	PSIA,	% m	oisture	
33.	Emission rate at ra	ated capacity:	lb/hr			
34.	Percent excess air	actually required f			%	
05	Caamai		Coal Chara	cteristics		
35.	Seams:					
36.	Proximate analysis	% of	Fixed Carbon: Moisture: Ash:		% of Sulfur: % of Volatile Matter	

Emissions Stream

Pollutant	Pounds per Hour Ib/hr	grain/ACF	@ °F	PSIA
СО	10.17			
Hydrocarbons				
NOx	10.03			
Pb	0.00013			
PM ₁₀	2.75			
SO ₂	0.16			
VOCs	1.10			
Other (specify) PM2.5	2.75			
	*emissions per boiler			
What quantities of polluta	ants will be emitted from t	he boiler after contro	ols?	
Pollutant	Pounds per Hour Ib/hr	grain/ACF	@ °F	PSIA
СО	10.17			
Hydrocarbons				
NOx	10.03			
Pb	0.00013			
PM10	2.75			
SO ₂	0.16			
VOCs	1.10			
	2.75			
Other (specify) PM2.5				
Other (specify) PM2.5	*emissions per boiler			
Other (specify) PM2.5	*emissions per boiler			
Other (specify) PM2.5	*emissions per boiler			
Other (specify) PM2.5 How will waste material f		trol equipment be di	sposed of?	
		trol equipment be dis	sposed of?	
		trol equipment be dis	sposed of?	

42.	Propose	d Monitoring.	Recordkeeping,	Reporting.	and Testing

Please propose monitoring, recordkeeping, and reporting in order to demonstrate compliance with the proposed operating parameters. Please propose testing in order to demonstrate compliance with the proposed emissions limits.

MONITORING PLAN: Please list (1) describe the process parameters and how they were chosen (2) the ranges and how they were established for monitoring to demonstrate compliance with the operation of this process equipment operation or air pollution control device. see Attachment O

TESTING PLAN: Please describe any proposed emissions testing for this process equipment or air pollution control device. see Attachment O

RECORDKEEPING: Please describe the proposed recordkeeping that will accompany the monitoring. see Attachment O

REPORTING: Please describe the proposed frequency of reporting of the recordkeeping. see Attachment O

43. Describe all operating ranges and maintenance procedures required by Manufacturer to maintain warranty. The boilers will be operated at steady state conditions, using the Economizer to lower the outlet temperature to maintain warranty.

	LER PRED								A
Version: NB-Size-2014.0.1 Custor		ero Resourc		-	Dan Carlso			Cleave	rBrooks [®] 🔊
•	sal: 4435/4436	_		Fuel: Natural Gas					
Model			ę	n Pressure:	250	PSIG		 Ma	arch 11, 2016
Boiler load - %	100%	75%	50%	25%					
Steam Flow - Gross Production	230,000	172,500	115,000	57,500					Lb/Hr
Net Steam Flow - Gross less Pegging Stea		172,500	115,000	57,500					Lb/Hr
Pegging Steam	-	-	-	-					Lb/Hr
Steam Pressure - Operating	165	165	165	165					PSIG
Steam Temperature	373	373	373	373					°F
Fuel Input (HHV)	275.3	205.1	136.1	68.4					MMBTU/I
Ambient Air Temperature	80	80	80	80					°F
Relative Humidity	60	60	60	60					%
Excess Air	16.0	16.0	16.0	25.0					%
Flue Gas Recirculation	17.0	17.0	17.0	17.0					%
Steam Output Duty	231.3	173.5	115.7	57.8					MMBTU/H
Heat Release Rate - Volumetric	94,221	70,184	46,572	23,405					BTU/FT3
Heat Release Rate - Area	179,464	133,680	88,707	44,579					BTU/FT2
Heat Flux	21,351								BTU/FT2
Feed Water Temperature	227	227	227	227					°F
Water Temperature Leaving Economizer	343	326	308	291					±10°F
Blow Down	3.0	3.0	3.0	3.0					%
Boiler Gas Exit Temperature	673	597	517	436					±10°F
Economizer Gas Exit Temperature	322	293	268	249					±10°F
Air Flow	233,598	174,004	115,465	62,528					Lb/Hr
Flue Gas to Stack	245,749	183,055	121,471	65,547					Lb/Hr
Flue Gas Including FGR	287,526	214,175	142,122	76,690					Lb/Hr
Fuel Flow	12,150	9,050	6,005	3,018					Lb/Hr
Flue Gas Analysis, Losses, Efficiency									
Dry Gas Loss	4.6	4.1	3.6	3.5					9/
Air Moisture Loss	4.0	4.1	0.1	0.1			_		70 0/
Fuel Moisture Loss	9.9	9.8	9.7	9.6			_		%
	9.9	9.8	9.7	9.6					70
Casing Loss		1.0	1.0	1.2					/0
Margin	1.0								70
Efficiency - LHV	92.5	93.1	93.6	93.1			_		%
Efficiency - HHV	84.0	84.6	85.0	84.5			_		%
Total Pressure Drop Including Economize		10.09	4.32	1.18					IN WC
Products of Combustion - CO2	8.82	8.82	8.82	8.23					% vol.
- H2O	16.91	16.91	16.91	15.91					% vol.
-N2	71.65	71.65	71.65	72.03					% vol.
-02	2.63	2.63	2.63	3.83					% vol.
-\$02	-	-	-	-					% vol.
Fuel Composition - Gas			BOILER SU	IRFACE ARE	EAS-ft2				
methane 77.0411 % vol.				ce Volume:	2,922	ft3			
ethane 14.6564 % vol.		Fu	irnace Proje	cted Area:	1,534	ft2			
propane 4.7435 % vol.			E	vaporator:	7,455	ft2			
butane 1.8515 % vol.			1	Fotal Area:	8,989	ft2			
pentane 0.666 % vol.			Ec	conomizer:	18,887	ft2			
hexane 0.6096 % vol.			Su	perheater:	-	ft2			
carbon dioxide 0.6 % vol						1			
nitrogen 0.3719 % vol									
LHV-Btu/Ib 20,578									
HHV-Btu/lb 22,660	1								



17.0 EXHIBIT 7: PERFORMANCE GUARANTEES

Cleaver-Brooks offers the following performance guarantees specific to this project:

Values apply to each individual boiler package.

PROCESS GUARANTEES (NATURAL GAS / METHANE)	VALUE	UNIT
Maximum Continuous Rating (MCR) Steam Flow		
(at exit of non-return valve)	230,000	lb/hr
Operating Steam Pressure		
(at exit of non-return valve)	<mark>155</mark>	psig
Operating Steam Temperature		
(at exit of non-return valve at 100% MCR)	Saturated	°F
Boiler Feedwater Inlet Temperature	227°F	°F
Inlet Combustion Air Temperature	80	°F
Inlet Combustion Air Relative Humidity	60	%
Boiler Thermal Efficiency		
(Based on HHV and ASME PTC 4 Input-Output Method)	<mark>84.0</mark>	%
Steam Purity		
(With ASME Quality Water per Attached)	99.5% dry steam	
Maximum Noise Rating		
(at 3 Ft in a free field)	85	dBA

BURNER EMISSIONS

Guaranteed Emissions		Natural Gas
NOx	ppmv	30
CO	ppmv	50
PM (Particulate)	Lb/MMBTU	0.010
VOC	Lb/MMBTU	0.004

Based on:

From 25% to 100% MCR corrected to 3% O_2 on a dry basis.

CLEAVER BROOKS technician is required for start-up and adjustments.

PM is exclusive of any particulates in combustion air or other sources of residual particulates from material.

We are offering the above guarantees. All other data contained in this proposal is predicted only and will be finalized at time of engineering submittal after receipt of award. Guarantees are based on the unit being operated per the requirements of the operation and maintenance manual.

If performance testing is required, it is the Buyer's responsibility to provide steam load (or steam vent to atmosphere) and have the equipment tested by a third party during the stated warranty period. If equipment passes such tests, or the tests are not performed before the end of the warranty period, it will be assumed that the equipment is accepted. The cost of all tests is the responsibility of the Buyer.

The operational turndown is as listed above. Emissions guarantees are separate and valid from 25-100% unless stated otherwise.

Fire Water Pump Engine

ENGINE DATA S	SHEET
----------------------	-------

Source Ide	ntification Number ¹	ENG	2/30E				
Engine Mar	ufacturer and Model	John Deere	4045HFC28E				
Manufactu	rer's Rated bhp/rpm	136					
So	urce Status ²	1	NS				
Date Installe	d/Modified/Removed ³	Decem	ber 2016				
Engine Manufact	ured/Reconstruction Date4	Т	BD				
Is this a Certified C	Compression Ignition Engine FR60 Subpart IIII? (Yes or	Y	/es				
	Engine Type ⁶	Dies	el (CI)				
	APCD Type ⁷	Ν	I/A				
Engine,	Fuel Type ⁸	2DO	(diesel)				
Fuel and	H ₂ S (gr/100 scf)	15	ppm				
Combustion Data	Operating kWe	101					
	BSFC (gal/hr)	6.9					
	Fuel throughput (gal/hr)	6.9					
	Fuel throughput (gal/yr)	3,448					
	Operation (hrs/yr)	5	00				
Reference ⁹	Potential Emissions ¹⁰	lbs/hr	tons/yr	lbs/hr	tons/yr	lbs/hr	tons/yr
OT	NO _X	0.85	0.21				
OT	СО	1.11	0.28				
ОТ	VOC	0.045	0.011				
AP	SO ₂	0.27	0.069				
ОТ	PM10	0.066	0.016				
AP	Formaldehyde	.0011	2.8E-4				
ОТ	PM2.5	0.066	0.016				

1. Enter the appropriate Source Identification Number for each natural gas-fueled reciprocating internal combustion compressor/generator engine located at the compressor station. Multiple compressor engines should be designated CE-1, CE-2, CE-3 etc. Generator engines should be designated GE-1, GE-2, GE-3 etc. If more than three (3) engines exist, please use additional sheets.

2. Enter the Source Status using the following codes:

NS Construction of New Source (installation) MS

ES Existing Source RS

Modification of Existing Source

Removal of Source

3. Enter the date (or anticipated date) of the engine's installation (construction of source), modification or removal.

- 4. Enter the date that the engine was manufactured, modified or reconstructed.
- 5. Is the engine a certified stationary spark ignition internal combustion engine according to 40CFR60 Subpart JJJJ. If so, the engine and control device must be operated and maintained in accordance with the manufacturer's emission-related written instructions. You must keep records of conducted maintenance to demonstrate compliance, but no performance testing is required. If the certified engine is not operated and maintained in accordance with the manufacturer's emission-related written instructions, the engine will be considered a non-certified engine and you must demonstrate compliance according to 40CFR§60.4243a(2)(i) through (iii), as appropriate.

Provide a manufacturer's data sheet for all engines being registered.

- 6. Enter the Engine Type designation(s) using the following codes:
 LB2S Lean Burn Two Stroke
 LB4S Lean Burn Four Stroke
- 7. Enter the Air Pollution Control Device (APCD) type designation(s) using the following codes:

	PSC	Air/Fuel Ratio High Energy Ignition System Prestratified Charge Rich Burn & Non-Selective Catalytic Reduction	LEC	Ignition Retard Screw-in Precombustion Chambers Low Emission Combustion Lean Burn & Selective Catalytic Reduction
8.	Enter the F	Fuel Type using the following codes:		
	PQ	Pipeline Quality Natural Gas	RG	Raw Natural Gas

9. Enter the Potential Emissions Data Reference designation using the following codes. Attach all referenced data to this *Compressor/Generator Data Sheet(s)*.

MD	Manufacturer's Data	AP	AP-42
GR	GRI-HAPCalc TM	OT	Other: NSPS IIII or Engine Certification

10. Enter each engine's Potential to Emit (PTE) for the listed regulated pollutants in pounds per hour and tons per year. PTE shall be calculated at manufacturer's rated brake horsepower and may reflect reduction efficiencies of listed Air Pollution Control Devices. Emergency generator engines may use 500 hours of operation when calculating PTE. PTE data from this data sheet shall be incorporated in the *Emissions Summary Sheet*.



UNITED STATES ENVIRONMENTAL PROTECTION AGENCY 2016 MODEL YEAR CERTIFICATE OF CONFORMITY WITH THE CLEAN AIR ACT

OFFICE OF TRANSPORTATION AND AIR QUALITY ANN ARBOR, MICHIGAN 48105

Certificate Issued To: Deere & Company (U.S. Manufacturer or Importer) Certificate Number: GJDXL04.5119-003	Effective Date: 07/24/2015 Expiration Date: 12/31/2016	Byron J, Bunker, Division Director Compliance Division	Issue Date: 07/24/2015 <u>Revision Date:</u> N/A
Model Year: 2016 Manufacturer Type: Original Engine Manufacturer Engine Family: GJDXL04.5119	Em Fue Aft No	 bile/Stationary Indicator: Stationary issions Power Category: 75<=kW<130 I Type: Diesel er Treatment Devices: No After Treatment Devices Installed n-after Treatment Devices: Electronic Control, Smoke Puff Limiter, No atment Device Installed, Engine Design Modification 	on-standard Non-After

Pursuant to Section 111 and Section 213 of the Clean Air Act (42 U.S.C. sections 7411 and 7547) and 40 CFR Part 60, and subject to the terms and conditions prescribed in those provisions, this certificate of conformity is hereby issued with respect to the test engines which have been found to conform to applicable requirements and which represent the following engines, by engine family, more fully described in the documentation required by 40 CFR Part 60 and produced in the stated model year.

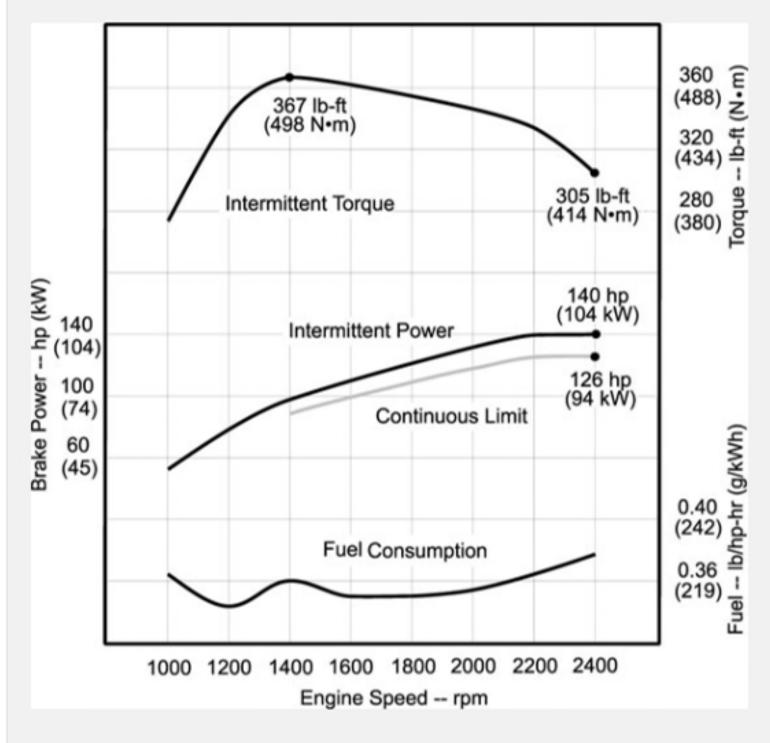
This certificate of conformity covers only those new compression-ignition engines which conform in all material respects to the design specifications that applied to those engines described in the documentation required by 40 CFR Part 60 and which are produced during the model year stated on this certificate of the said manufacturer, as defined in 40 CFR Part 60.

It is a term of this certificate that the manufacturer shall consent to all inspections described in 40 CFR 1068 and authorized in a warrant or court order. Failure to comply with the requirements of such a warrant or court order may lead to revocation or suspension of this certificate for reasons specified in 40 CFR Part 60. It is also a term of this certificate that this certificate may be revoked or suspended or rendered void *ab initio* for other reasons specified in 40 CFR Part 60.

AL PROTECTS

This certificate does not cover engines sold, offered for sale, or introduced, or delivered for introduction, into commerce in the U.S. prior to the effective date of the certificate.

Performance Curves





Nameplate Rating Information

Clarke Model	JU4H-UFADR0
Power Rating (BHP / kW)	136 / 101
Certified Speed (RPM)	2100

Rating Data					
Rating			4045HFC28D		
Certified Pow	Certified Power (kW)		101		
Rated Spe	eed		2100		
Vehicle Model	l Number		Clarke Fire Pump		
Units	g/kW-h	r	g/hp-hr		
NOx	3.70		2.76		
HC	0.17		0.13		
NOx + HC	N/A		N/A		
Pm	0.15		0.11		
CO	1.7		1.3		

Certificate Data

Engine Model Year		2016
EPA Family	Name	GJDXL04.5119
EPA JD N	lame	350HAJ
EPA Certificate	e Number	GJDXL04.5119-003
CARB Executi	ive Order	Not Required
Parent of I	Family	4045HFG82A
Units	g/kW-hr	
NOx	3.36	
HC	0.15	
NOx + HC	N/A	
Pm	0.17	
CO	1.3	

* The emission data listed is measured from a laboratory test engine according to the test procedures of 40 CFR 89 or 40 CFR 1039, as applicable. The test engine is intended to represent nominal production hardware, and w e do not guarantee that every production engine will have identical test results. The family parent data represents multiple ratings and this data may have been collected at a different engine speed and load. Emission results may vary due to engine manufacturing tolerances, engine operating conditions, fuels used, or other conditions beyond our control.

This information is property of Deere & Company. It is provided solely for the purpose of obtaining certification or permits of Deere pow ered equipment. Unauthorized distribution of this information is prohibited

Waste Gas Header Storage Tanks

Provide the following information for <u>each</u> new or modified bulk liquid storage tank as shown on the *Equipment List Form* and other parts of this application. A tank is considered modified if the material to be stored in the tank is different from the existing stored liquid.

IF USING US EPA'S TANKS EMISSION ESTIMATION PROGRAM (AVAILABLE AT <u>www.epa.gov/tnn/tanks.html</u>), APPLICANT MAY ATTACH THE SUMMARY SHEETS IN LIEU OF COMPLETING SECTIONS III, IV, & V OF THIS FORM. HOWEVER, SECTIONS I, II, AND VI OF THIS FORM MUST BE COMPLETED. US EPA'S AP-42, SECTION 7.1, "ORGANIC LIQUID STORAGE TANKS," MAY ALSO BE USED TO ESTIMATE VOC AND HAP EMISSIONS (<u>http://www.epa.gov/tnn/chief/</u>).

I. GENERAL INFORMATION (required)

1. Bulk Storage Area Name	2. Tank Name			
Pre-Treatment	Grit Clarifier Tank			
3. Tank Equipment Identification No. (as assigned on Equipment List Form)	4. Emission Point Identification No. (as assigned on Equipment List Form)			
TK-1055A	4E			
5. Date of Commencement of Construction (for existin	g tanks)			
	New Stored Material 🛛 🛛 Other Tank Modification			
7. Description of TankModification (if applicable) Chan than having two	ge in process – tank is the only grit clarifier now rather			
7A. Does the tank have more than one mode of opera (e.g. Is there more than one product stored in the	ank?)			
7B. If YES, explain and identify which mode is cove completed for each mode).	red by this application (Note: A separate form must be			
7C. Provide any limitations on source operation affecting emissions, any work practice standards (e.g. productior variation, etc.):				
None				
II. TANK INFORM	ATION (required)			
	the internal cross-sectional area multiplied by internal			
562,000 gallons				
9A. Tank Internal Diameter (ft)	9B. Tank Internal Height (or Length) (ft)			
~75	~17			
10A. Maximum Liquid Height (ft)	10B. Average Liquid Height (ft)			
~16	~16			
11A. Maximum Vapor Space Height (ft)	11B. Average Vapor Space Height (ft)			

 1
 1

 12. Nominal Capacity (specify barrels or gallons). This is also known as "working volume" and considers design liquid levels and overflow valve heights.

	13B. Maximum daily throughput (gal/day)			
984,974,400	12,617,280			
14. Number of Turnovers per year (annual net through	nput/maximum tank liquid volume) 1,862			
15. Maximum tank fill rate (gal/min) 8,762				
16. Tank fill method Submerged	Splash 🛛 Bottom Loading			
17. Complete 17A and 17B for Variable Vapor Space				
17A. Volume Expansion Capacity of System (gal)	17B. Number of transfers into system per year			
 18. Type of tank (check all that apply): ☑ Fixed Roof X vertical horizontal other (describe) □ External Floating Roof pontoon roof □ Domed External (or Covered) Floating Roof □ Internal Floating Roof vertical columns □ Variable Vapor Space lifter roof □ Pressurized spherical cylindrication 	double deck roof support self-supporting diaphragm			
 Underground Other (describe) 				
	ת חסא (optional if providing TANKS Summary Sheets).			
19. Tank Shell Construction:				
☑ Riveted□ Gunite lined□ Epoxy-coate20A.Shell Color20B.Roof Color				
21. Shell Condition (if metal and unlined):				
☑ No Rust ☐ Light Rust ☐ Dense Rust ☐ Not applicable				
22A. Is the tank heated? YES NO				
22B. If YES, provide the operating temperature (°F))			
22C. If YES, please describe how heat is provided to tank.				
23. Operating Pressure Range (psig): atmospheric				
24. Complete the following section for Vertical Fixed Roof Tanks Does Not Apply				
24A. For dome roof, provide roof radius (ft) 37.5				
24B. For cone roof, provide slope (ft/ft) NA				
25. Complete the following section for Floating Roof	TanksImage: Does Not Apply			
25A. Year Internal Floaters Installed:				
25B.Primary Seal Type:□Metallic (Mechanica (check one)(check one)□Vapor Mounted Res	,			
25C. Is the Floating Roof equipped with a Secondar	ry Seal?□ YES □ NO			
25D. If YES, how is the secondary seal mounted? (check one) Shoe Rim Other (describe):				
25E. Is the Floating Roof equipped with a weather	shield? 🗆 YES 🛛 NO			

25F. Describe deck fittings; indicate the number of each type of fitting:				
		Б НАТСН	5	
BOLT COVER, GASKETED:	UNBOLTED COVER, GASKETED: UNBOLTED COVER, UNGASKETED:			
	AUTOMATIC GAL	JGE FLOAT WELL		
BOLT COVER, GASKETED:			UNBOLTED COVER, UNGASKETED:	
		N WELL	:	
		JMN – SLIDING	PIPE COLUMN – FLEXIBLE FABRIC SLEEVE SEAL:	
		R WELL	:	
PIP COLUMN – SLIDING COVER, (- SLIDING COVER, UNGASKETED:	
	GAUGE-HATCH	SAMPLE PORT		
SLIDING COVER, GASKETED:			R, UNGASKETED:	
ROOF LEG OR HANGER WELL WEIGHTED MECHANICAL WEIGHTED MECHANICAL SAMPLE WELL-SLIT FABRIC SEAL ACTUATION, GASKETED: (10% OPEN AREA)				
VACUUM BREAKER WEIGHTED MECHANICAL ACTUATION, GASKETED: WEIGHTED MECHANICAL ACTUATION, UNGASKETED:				
	DIM			
RIM VENT WEIGHTED MECHANICAL ACTUATION GASKETED: WEIGHTED MECHANICAL ACTUATION, UNGASKETED			IANICAL ACTUATION, UNGASKETED:	
	DECK DRAIN (3-I	NCH DIAMETER)		
		90% CLOSED:		
	STUB	DRAIN		
1-INCH DIAMETER:				
OTHER (DESCRIBE, ATTACH ADDITIONAL PAGES IF NECESSARY)				

26. Complete the following section for Internal Floating Roof Tanks 🛛 Does Not Apply				
26A. Deck Type: Bolted Wel	ded			
26B. For Bolted decks, provide deck constru	uction:			
26C. Deck seam:				
□ Continuous sheet construction 5 feet w □ Continuous sheet construction 6 feet w				
□ Continuous sheet construction 7 feet w	vide			
□ Continuous sheet construction 5 × 7.5 □ Continuous sheet construction 5 × 12 f				
☐ Other (describe)	eet wide			
26D. Deck seam length (ft)	26E.	Area of deck (ft ²)		
For column supported tanks:	26G.	Diameter of each column:		
26F. Number of columns:	ntional if providi	ng TANKS Summary Sheets)		
27. Provide the city and state on which the da				
Elkins, West Virginia				
28. Daily Average Ambient Temperature (°F)		49.06		
29. Annual Average Maximum Temperature	(°F)	61.15		
30. Annual Average Minimum Temperature	(°F)	36.97		
31. Average Wind Speed (miles/hr)		6.17		
32. Annual Average Solar Insulation Factor (BTU/(ft ² ·day)) 1,193.89				
33. Atmospheric Pressure (psia) 13.73				
V. LIQUID INFORMATION (optional if providing TANKS Summary Sheets)				
34. Average daily temperature range of bulk li	quid:			
34A. Minimum (°F) 20 34B. Maximum (°F) 80				
35. Average operating pressure range of tank	:			
35A. Minimum (psig) atmospheric	35B.	Maximum (psig) atmospheric		
36A. Minimum Liquid Surface Temperatur	re (°F) 36B.	Corresponding Vapor Pressure (psia)		
20		0.05		
	50 0.18			
39. Provide the following for each liquid or gas to be stored in tank. Add additional pages if necessary.				
39A. Material Name or Composition	Influent Water			
39B. CAS Number				
39C. Liquid Density (lb/gal)	8.34			
39D. Liquid Molecular Weight (lb/lb-mole)	Liquid Molecular Weight (lb/lb-mole) 22.56			
39E. Vapor Molecular Weight (lb/lb-mole) 22.56				

Maximum Vapor Pres	ssure						
39F. True (psia) 39G. Reid (psia)							
Months Storage per Y	/ear						
39H. From		Jar	nuary				
39I. To			ember				
	VI. EMISSIONS A	AND CONTR		E DATA (required)			
40. Emission Control	`	ny as apply):	Does No	ot Apply			
Carbon Adsorption ¹							
□ Condenser ¹							
	•		Pressure Se	etting			
□ Inert Gas Blan □ Insulation of T							
Liquid Absorpt							
□ Refrigeration o	· · ·						
□ Rupture Disc (
	rator ¹ (Thermal Oxidiz	zer)					
□ Other ¹ (describ	,						
	opriate Air Pollution C	ontrol Devi	ce Sheet.				
41. Expected Emissic				re or elsewhere in th	e application).		
Material Name &	Breathing Loss	Workin	g Loss	Annual Loss			
CAS No.	(lb/hr)	Amount	Units	(lb/yr)	Estimation Method ¹		
VOCs as oil				2,085.76			
Ammonia				941.65			
Benzene				4.94			
Ethylbenzene				0.24	O WATERO		
Toluene				6.20	O, WATER9		
Xylenes				1.45			
Carbon Dioxide				53,250			
]		
					1		

☑ Remember to attach emissions calculations, including TANKS Summary Sheets if applicable.

Provide the following information for <u>each</u> new or modified bulk liquid storage tank as shown on the *Equipment List Form* and other parts of this application. A tank is considered modified if the material to be stored in the tank is different from the existing stored liquid.

IF USING US EPA'S TANKS EMISSION ESTIMATION PROGRAM (AVAILABLE AT <u>www.epa.gov/tnn/tanks.html</u>), APPLICANT MAY ATTACH THE SUMMARY SHEETS IN LIEU OF COMPLETING SECTIONS III, IV, & V OF THIS FORM. HOWEVER, SECTIONS I, II, AND VI OF THIS FORM MUST BE COMPLETED. US EPA'S AP-42, SECTION 7.1, "ORGANIC LIQUID STORAGE TANKS," MAY ALSO BE USED TO ESTIMATE VOC AND HAP EMISSIONS (<u>http://www.epa.gov/tnn/chief/</u>).

I. GENERAL INFORMATION (required)

1. Bulk Storage Area Name	2. Tank Name			
Pre-Treatment	Stage 1 Clarifier			
 TankEquipment Identification No. (as assigned on Equipment List Form) TK-1055B 	 Emission Point Identification No. (as assigned on Equipment List Form) 4E 			
5. Date of Commencement of Construction (for existin	ng tanks)			
	New Stored Material 🛛 🛛 Other Tank Modification			
7. Description of TankModification (if applicable) Cha clarifier to be in the Stage 1 sludge stream further in t	ange in process – tank is repurposed from a second grit he process flow.			
7A. Does the tank have more than one mode of opera (e.g. Is there more than one product stored in the				
7B. If YES, explain and identify which mode is cove completed for each mode).	red by this application (Note: A separate form must be			
7C. Provide any limitations on source operation affecting emissions, any work practice standards (e.g. production variation, etc.):				
None				
II. TANK INFORM	IATION (required)			
 Design Capacity (specify barrels or gallons). Use height. 	the internal cross-sectional area multiplied by internal			
562,0	00 gallons			
9A. Tank Internal Diameter (ft)	9B. Tank Internal Height (or Length) (ft)			
~75	~17			
10A. Maximum Liquid Height (ft)	10B. Average Liquid Height (ft)			
~16	~16			
11A. Maximum Vapor Space Height (ft)	11B. Average Vapor Space Height (ft)			
1	1			

12. Nominal Capacity (specify barrels or gallons). This is also known as "working volume" and considers design liquid levels and overflow valve heights. 529,000 gallons

13A. Maximum annual throughput (gal/yr)	13B. Maximum daily throughput (gal/day)			
1,132,142,400	3,497,760			
14. Number of Turnovers per year (annual net through				
	2,140			
15. Maximum tank fill rate (gal/min) 2,429				
16. Tank fill method Submerged	Splash 🛛 Bottom Loading			
17. Complete 17A and 17B for Variable Vapor Space				
17A. Volume Expansion Capacity of System (gal)	17B. Number of transfers into system per year			
 18. Type of tank (check all that apply): ☑ Fixed Roof X vertical horizontal other (describe) □ External Floating Roof pontoon roof □ Domed External (or Covered) Floating Roof □ Internal Floating Roof vertical column 				
 Variable Vapor Space lifter roof Pressurized spherical cylindric Underground Other (describe) 	diaphragm			
III. TANK CONSTRUCTION & OPERATION INFORMA	TION (optional if providing TANKS Summary Sheets)			
19. Tank Shell Construction:	ad riveta 🖉 Other (describe)			
☑ Riveted□ Gunite lined□ Epoxy-coate20A.Shell Color20B.Roof Color				
21. Shell Condition (if metal and unlined):				
☑ No Rust □ Light Rust □ Dense Rust □ Not applicable				
22A. Is the tank heated? YES NO				
22B. If YES, provide the operating temperature (°F)				
22C. If YES, please describe how heat is provided to tank.				
23. Operating Pressure Range (psig): atmospheric				
24. Complete the following section for Vertical Fixed	I Roof Tanks Does Not Apply			
24A. For dome roof, provide roof radius (ft) 37.5				
24B. For cone roof, provide slope (ft/ft) NA				
25. Complete the following section for Floating Roof	Tanks 🛛 Does Not Apply			
25A. Year Internal Floaters Installed:				
25B.Primary Seal Type:□Metallic (Mechanic (check one)(check one)□Vapor Mounted Res	, .			
25C. Is the Floating Roof equipped with a Seconda	ry Seal? YES INO			
25D. If YES, how is the secondary seal mounted? (check one) 🗆 Shoe 🗆 Rim 🔲 Other (describe):			
25E. Is the Floating Roof equipped with a weather	shield? YES NO			

25F. Describe deck fittings; indicate the number of each type of fitting:				
		Б НАТСН	5	
BOLT COVER, GASKETED:	UNBOLTED COVER, GASKETED: UNBOLTED COVER, UNGASKETED:			
	AUTOMATIC GAL	JGE FLOAT WELL		
BOLT COVER, GASKETED:			UNBOLTED COVER, UNGASKETED:	
		N WELL	:	
		JMN – SLIDING	PIPE COLUMN – FLEXIBLE FABRIC SLEEVE SEAL:	
		R WELL	:	
PIP COLUMN – SLIDING COVER, (- SLIDING COVER, UNGASKETED:	
	GAUGE-HATCH	SAMPLE PORT		
SLIDING COVER, GASKETED:			R, UNGASKETED:	
ROOF LEG OR HANGER WELL WEIGHTED MECHANICAL WEIGHTED MECHANICAL SAMPLE WELL-SLIT FABRIC SEAL ACTUATION, GASKETED: (10% OPEN AREA)				
VACUUM BREAKER WEIGHTED MECHANICAL ACTUATION, GASKETED: WEIGHTED MECHANICAL ACTUATION, UNGASKETED:				
	DIM			
RIM VENT WEIGHTED MECHANICAL ACTUATION GASKETED: WEIGHTED MECHANICAL ACTUATION, UNGASKETED			IANICAL ACTUATION, UNGASKETED:	
	DECK DRAIN (3-I	NCH DIAMETER)		
		90% CLOSED:		
	STUB	DRAIN		
1-INCH DIAMETER:				
OTHER (DESCRIBE, ATTACH ADDITIONAL PAGES IF NECESSARY)				

26. Complete the following section for Internal Floating Roof Tanks 🛛 Does Not Apply				
26A. Deck Type: 🛛 Bolted 🗌 Weld	26A. Deck Type: Bolted Welded			
26B. For Bolted decks, provide deck construct	ction:			
26C. Deck seam:				
 Continuous sheet construction 5 feet wid Continuous sheet construction 6 feet wid 				
□ Continuous sheet construction 7 feet wid	de			
 Continuous sheet construction 5 × 7.5 fe Continuous sheet construction 5 × 12 fee 				
☐ Other (describe)				
26D. Deck seam length (ft)	26E. Area of deck (ft ²)			
For column supported tanks:	26G. Diameter of each column:			
26F. Number of columns:	tional if providing TANKS Summary Shaata			
27. Provide the city and state on which the dat	tional if providing TANKS Summary Sheets)			
Elkins, West Virginia				
28. Daily Average Ambient Temperature (°F)	-			
29. Annual Average Maximum Temperature (°F) 61.15				
30. Annual Average Minimum Temperature (°F) 36.97				
31. Average Wind Speed (miles/hr) 6.17				
32. Annual Average Solar Insulation Factor (BTU/(ft ² ·day)) 1,193.89				
33. Atmospheric Pressure (psia) 13.73				
V. LIQUID INFORMATION (optional if providing TANKS Summary Sheets)				
34. Average daily temperature range of bulk liquid:				
34A. Minimum (°F) 20	34B. Maximum (°F) 80			
35. Average operating pressure range of tank:				
35A. Minimum (psig) atmospheric	35B. Maximum (psig) atmospheric			
36A. Minimum Liquid Surface Temperature	e (°F) 36B. Corresponding Vapor Pressure (psia)			
20	0.05			
37A. Average Liquid Surface Temperature (
50 38A. Maximum Liquid Surface Temperature	0.18 e (°F) 38B. Corresponding Vapor Pressure (psia)			
80				
39. Provide the following for <u>each</u> liquid or gas to be stored in tank. Add additional pages if necessary.				
39A. Material Name or Composition	Stage 1 Influent			
39B. CAS Number				
39C. Liquid Density (lb/gal)	8.34			
39D. Liquid Molecular Weight (lb/lb-mole)	18			
39E. Vapor Molecular Weight (lb/lb-mole) 18				

Maximum Vapor Pres 39F. True (psia)	ssure						
39G. Reid (psia)							
Months Storage per Y	/ear						
39H. From		Jar	nuary				
39I. To			ember				
				E DATA (required)			
	Devices (checkas mar	ny as apply):	Does No	ot Apply			
□ Carbon Adsorption ¹							
□ Condenser ¹							
Vacuum S	0		Pressure Se	etting			
Inert Gas Blan							
□ Insulation of T □ Liquid Absorpt							
□ Elquid Absorpt	· · · ·						
□ Rupture Disc (
	rator ¹ (Thermal Oxidiz	zer)					
□ Other ¹ (describ	,						
,	opriate Air Pollution C	control Devi	ce Sheet.				
41. Expected Emissic	•			ere or elsewhere in th	e application).		
Material Name &	Breathing Loss	Workin	1	Annual Loss			
CAS No.	(lb/hr)	Amount Units		(lb/yr)	Estimation Method ¹		
VOCs as oil		2,153.9					
Ammonia				916.62			
Benzene		4.98					
Ethylbenzene		0.25 O. WATERO					
Toluene		6.29 O, WATER9					
Xylenes				0.1.47	1		
Carbon Dioxide				36,988			
]		
					1		
					1		

☑ Remember to attach emissions calculations, including TANKS Summary Sheets if applicable.

Provide the following information for <u>each</u> new or modified bulk liquid storage tank as shown on the *Equipment List Form* and other parts of this application. A tank is considered modified if the material to be stored in the tank is different from the existing stored liquid.

IF USING US EPA'S TANKS EMISSION ESTIMATION PROGRAM (AVAILABLE AT <u>www.epa.gov/tnn/tanks.html</u>), APPLICANT MAY ATTACH THE SUMMARY SHEETS IN LIEU OF COMPLETING SECTIONS III, IV, & V OF THIS FORM. HOWEVER, SECTIONS I, II, AND VI OF THIS FORM MUST BE COMPLETED. US EPA'S AP-42, SECTION 7.1, "ORGANIC LIQUID STORAGE TANKS," MAY ALSO BE USED TO ESTIMATE VOC AND HAP EMISSIONS (<u>http://www.epa.gov/tnn/chief/</u>).

I. GENERAL INFORMATION (required)

1. Bulk	Storage Area Name	2.	TankName		
Pre-T	reatment		Clarifier Pump Tanks A & B		
	Equipment Identification No. (as assigned on pment List Form)	4.	Emission Point Identification No. (as assigned on <i>Equipment List Form</i>)		
TK-1	060A and TK-1060B		4E		
5. Date	of Commencement of Construction (for existin	g ta	nks)		
	5 – –	lew	Stored Material 🛛 🛛 Other Tank Modification		
7. Desc	ription of Tank Modification (if applicable)				
Slight	t change in emissions/throughput due to process chan	nge			
7A. Does (e.g.	the tank have more than one mode of opera Is there more than one product stored in the	tion' tank	? 🗆 Yes 🛛 No ?)		
7B. If YE	7B. If YES, explain and identify which mode is covered by this application (Note: A separate form must be				
comp	completed for each mode).				
	de any limitations on source operation affecting tion, etc.):	emi	ssions, any work practice standards (e.g. production		
None	None				
	II. TANK INFORM	ΑΠΟ	DN (required)		
-	gn Capacity (specify barrels or gallons). Use		internal cross-sectional area multiplied by internal		
neigi	height. 23,000 gallons each				
9A. Tank	9A. Tank Internal Diameter (ft) 9B. Tank Internal Height (or Length) (ft)				
	14		20		
10A. N	Aaximum Liquid Height (ft)	10	3. Average Liquid Height (ft)		
	18		18		
11A. N	Iaximum Vapor Space Height (ft)	11	3. Average Vapor Space Height (ft)		

2	2
12. Nominal Capacity (specify barrels or gallons). This	salso known as "working volume" and considers design
liquid levels and overflow valve heights.	
21,000 g	gallonseach

13A. Maximum annual throughput (gal/yr)	13B. Maximum daily throughput (gal/day)			
969,206,400 for both	12,466,080 for both			
14. Number of Turnovers per year (annual net throughput/maximum tank liquid volume) 23,076 each				
15. Maximum tank fill rate (gal/min) 8,657 total flow	ore each			
16. Tank fill method Submerged	Splash 🛛 Bottom Loading			
17. Complete 17A and 17B for Variable Vapor Space				
17A. Volume Expansion Capacity of System (gal)	17B. Number of transfers into system per year			
 18. Type of tank (check all that apply): ☑ Fixed Roof X vertical horizontal other (describe) □ External Floating Roof pontoon roof 	flat roofcone roof <u>X</u> dome roof double deck roof			
Domed External (or Covered) Floating Roof				
Internal Floating Roofvertical column				
Variable Vapor Space lifter roof Pressurized spherical cylindric				
Underground				
☐ Other (describe)				
III. TANK CONSTRUCTION & OPERATION INFORMATION (optional if providing TANKS Summary Sheets)				
19. Tank Shell Construction:				
☐ Riveted ☐ Gunite lined ☐ Epoxy-coate				
20A. Shell Color 20B. Roof Colo	or 20C. Year Last Painted			
21. Shell Condition (if metal and unlined): ☑ No Rust □ Light Rust □ Dense Rust □ Not applicable				
22A. Is the tank heated? □ YES ⊠ NO				
22B. If YES, provide the operating temperature (°F)				
22C. If YES, please describe how heat is provided to tank.				
23. Operating Pressure Range (psig): atmospheric				
24. Complete the following section for Vertical Fixed Roof Tanks Does Not Apply				
24A. For dome roof, provide roof radius (ft) 7				
24B. For cone roof, provide slope (ft/ft)				
25. Complete the following section for Floating Roof Tanks IDoes Not Apply				
25A. Year Internal Floaters Installed:				
25B. Primary Seal Type: ☐ Metallic (Mechanic (check one) ☐ Vapor Mounted Res	, ,			
25C. Is the Floating Roof equipped with a Seconda	ry Seal? YES INO			
25D. If YES, how is the secondary seal mounted? (check one) 🗆 Shoe 🗆 Rim 📄 Other (describe):			
25E. Is the Floating Roof equipped with a weather	shield? YES NO			

25F. Describe deck fittings; indicate the number of each type of fitting:			
		SHATCH	-
BOLT COVER, GASKETED:			UNBOLTED COVER, UNGASKETED:
	AUTOMATIC GAL	IGE FLOAT WELL	
BOLT COVER, GASKETED:			UNBOLTED COVER, UNGASKETED:
		N WELL	:
		JMN – SLIDING	PIPE COLUMN – FLEXIBLE FABRIC SLEEVE SEAL:
		R WELL	
PIP COLUMN – SLIDING COVER, (- SLIDING COVER, UNGASKETED:
	GAUGE-HATCH	SAMPLE PORT	
SLIDING COVER, GASKETED:			R, UNGASKETED:
ROOF LEG OR HANGER WELL WEIGHTED MECHANICAL WEIGHTED MECHANICAL SAMPLE WELL-SLIT FABRIC SEA ACTUATION, GASKETED: (10% OPEN AREA)			
	VACUUM	BREAKER	
WEIGHTED MECHANICAL ACTUATION, GASKETED: WEIGHTED MECHANICAL ACTUATION, UNGASKETED:			
	RIM	vent	
WEIGHTED MECHANICAL ACTUATION GASKETED: WEIGHTED MECHANICAL ACTUATION, UNGASKETED			
	DECK DRAIN (3-I	NCH DIAMETER)	
OPEN:		90% CLOSED:	
	STUB	DRAIN	
1-INCH DIAMETER:			
OTHER (DESCRIBE, ATTACH ADDITIONAL PAGES IF NECESSARY)			

26. Complete the following section for Internal Floating Roof Tanks 🛛 Does Not Apply					
26A. Deck Type: Bolted Welded					
26B. For Bolted decks, provide deck constr					
26C. Deck seam:					
□ Continuous sheet construction 5 feet w □ Continuous sheet construction 6 feet w					
□ Continuous sheet construction 7 feet v	vide				
□ Continuous sheet construction 5 × 7.5 □ Continuous sheet construction 5 × 12					
☐ Other (describe)	leet wide				
26D. Deck seam length (ft)	26E.	Area of deck (ft ²)			
For column supported tanks:	26G.	Diameter of each column:			
26F. Number of columns:	ntional if providi	ling TANKS Summary Sheets)			
27. Provide the city and state on which the d					
Elkins, West Virginia					
28. Daily Average Ambient Temperature (°F	28. Daily Average Ambient Temperature (°F) 49.06				
29. Annual Average Maximum Temperature (°F) 61.15					
30. Annual Average Minimum Temperature (°F) 36.97					
31. Average Wind Speed (miles/hr) 6.17					
32. Annual Average Solar Insulation Factor (BTU/(ft ² ·day)) 1,193.89					
33. Atmospheric Pressure (psia)13.73					
V. LIQUID INFORMATION (optional if providing TANKS Summary Sheets)					
34. Average daily temperature range of bulk liquid:					
34A. Minimum (°F) 20 34B. Maximum (°F) 80					
35. Average operating pressure range of tank					
35A. Minimum (psig) atmospheric		Maximum (psig) atmospheric			
36A. Minimum Liquid Surface Temperatu	re (°F) 36B.	Corresponding Vapor Pressure (psia)			
20					
	50 0.18				
39. Provide the following for <u>each</u> liquid or gas to be stored in tank. Add additional pages if necessary.					
39A. Material Name or Composition					
39B. CAS Number					
39C. Liquid Density (lb/gal)	8.34				
39D. Liquid Molecular Weight (lb/lb-mole)	nole) 18				
39E. Vapor Molecular Weight (lb/lb-mole)	ılar Weight (lb/lb-mole) 18				

Maximum Vapor Pres	ssure					
39F. True (psia) 39G. Reid (psia)						
39G. Reid (psia) Months Storage per N	/ear					
39H. From		Jar	nuary			
39I. To		Dec	ember			
	VI. EMISSIONS A	AND CONTR	OL DEVICE	E DATA (required)		
40. Emission Control Devices (checkas many as apply): Does Not Apply						
Carbon Adsorption ¹						
□ Condenser ¹						
Conservation \	/ent (psig)					
Vacuum S	•		Pressure Se	etting		
Emergency Re						
□ Inert Gas Blan						
Insulation of T						
Liquid Absorpt	· ,					
Refrigeration of R						
Rupture Disc (rator ¹ (Thermal Oxidiz	zor)				
□ Other ¹ (describ	,					
	opriate Air Pollution C	Control Devi	ce Sheet			
41. Expected Emissio				re or elsewhere in th	ne application)	
Material Name &		Workin		Annual Loss		
CAS No.	Breathing Loss (Ib/hr)	Amount Units		(lb/yr)	Estimation Method ¹	
VOCs as oil				308.97		
Ammonia				8.63		
Benzene		0.69				
Ethylbenzene				0.009	O, WATER9 (Combined Total of	
Toluene				0.41	both tanks)	
Xylenes				0.10		
Carbon Dioxide				107,625		
]	
					-	

Remember to attach emissions calculations, including TANKS Summary Sheets if applicable.

Provide the following information for <u>each</u> new or modified bulk liquid storage tank as shown on the *Equipment List Form* and other parts of this application. A tank is considered modified if the material to be stored in the tank is different from the existing stored liquid.

IF USING US EPA'S TANKS EMISSION ESTIMATION PROGRAM (AVAILABLE AT <u>www.epa.gov/tnn/tanks.html</u>), APPLICANT MAY ATTACH THE SUMMARY SHEETS IN LIEU OF COMPLETING SECTIONS III, IV, & V OF THIS FORM. HOWEVER, SECTIONS I, II, AND VI OF THIS FORM MUST BE COMPLETED. US EPA'S AP-42, SECTION 7.1, "ORGANIC LIQUID STORAGE TANKS," MAY ALSO BE USED TO ESTIMATE VOC AND HAP EMISSIONS (<u>http://www.epa.gov/tnn/chief/</u>).

I. GENERAL INFORMATION (required)

1. Bulk Storage Area Name	2. Tank Name				
Pre-Treatment	Oil Collection Tank				
3. TankEquipment Identification No. (as assigned on Equipment List Form)	4. Emission Point Identification No. (as assigned on Equipment List Form)				
TK-1065	4E				
5. Date of Commencement of Construction (for existing	ng tanks)				
6. Type of change 🛛 New Construction 🛛 🛛	. Type of change 🛛 New Construction 🗌 New Stored Material 🖾 Other Tank Modification				
7. Description of Tank Modification (if applicable)					
Slight change in emissions/throughput					
ZA Depaths tank have more than one made of oners					
7A. Does the tank have more than one mode of opera (e.g. Is there more than one product stored in the					
	red by this application (Note: A separate form must be				
completed for each mode).	······································				
7C. Provide any limitations on source operation affecting emissions, any work practice standards (e.g. production					
variation, etc.):					
None					
	IATION (required) the internal cross-sectional area multiplied by internal				
height.	the memar closs-sectional area multiplied by memar				
	00 gallons				
9A. Tank Internal Diameter (ft) 9B. Tank Internal Height (or Length) (ft)					
12	16				
10A. Maximum Liquid Height (ft)	10B. Average Liquid Height (ft)				
15	8				
11A. Maximum Vapor Space Height (ft)	11B. Average Vapor Space Height (ft)				
1	8				
12. Nominal Capacity (specify barrels or gallons). This is also known as "working volume" and considers design					

12,690 gallons

liquid levels and overflow valve heights.

13A. Maximum annual throughput (gal/yr)	13B. Maximum daily throughput (gal/day)			
6,832,800	43,200			
14. Number of Turnovers per year (annual net throughput/maximum tank liquid volume) 538.42				
15. Maximum tank fill rate (gal/min) 30				
16. Tank fill method Submerged	Splash 🛛 Bottom Loading			
17. Complete 17A and 17B for Variable Vapor Space				
17A. Volume Expansion Capacity of System (gal)	17B. Number of transfers into system per year			
18. Type of tank (check all that apply): Image: Mark Structure				
III. TANK CONSTRUCTION & OPERATION INFORMA	TION (optional if providing TANKS Summary Sheets)			
19. Tank Shell Construction:				
Riveted Gunite lined Epoxy-coate				
20A. Shell Color 20B. Roof Colo	or 20C. Year Last Painted			
21. Shell Condition (if metal and unlined): ☑ No Rust □ Light Rust □ Dense Rust □ Not applicable				
22A. Is the tank heated? YES NO				
22B. If YES, provide the operating temperature (°F)				
22C. If YES, please describe how heat is provided to tank.				
23. Operating Pressure Range (psig): to				
24. Complete the following section for Vertical Fixed Roof Tanks Does Not Apply				
24A. For dome roof, provide roof radius (ft) 6				
24B. For cone roof, provide slope (ft/ft)				
25. Complete the following section for Floating Roof Tanks 🛛 Does Not Apply				
25A. Year Internal Floaters Installed:				
25B.Primary Seal Type:□Metallic (Mechanic (check one)(check one)□Vapor Mounted Res	,			
25C. Is the Floating Roof equipped with a Seconda	ry Seal? YES INO			
25D. If YES, how is the secondary seal mounted? (check one) 🗌 Shoe 🔲 Rim 🔲 Other (describe):			
25E. Is the Floating Roof equipped with a weather	shield? 🗆 YES 🛛 NO			

25F. Describe deck fittings; indicate the number of each type of fitting:			
		S HATCH	-
BOLT COVER, GASKETED:			UNBOLTED COVER, UNGASKETED:
	AUTOMATIC GAU	IGE FLOAT WELL	
BOLT COVER, GASKETED:			UNBOLTED COVER, UNGASKETED:
		N WELL	
		JMN – SLIDING	PIPE COLUMN – FLEXIBLE FABRIC SLEEVE SEAL:
		R WELL	
PIP COLUMN – SLIDING COVER, (- SLIDING COVER, UNGASKETED:
	GAUGE-HATCH	SAMPLE PORT	
SLIDING COVER, GASKETED:			R, UNGASKETED:
ROOF LEG OR HANGER WELL WEIGHTED MECHANICAL WEIGHTED MECHANICAL SAMPLE WELL-SLIT FABRIC SEAL ACTUATION, GASKETED: (10% OPEN AREA)			
	VACUUM	BREAKER	
WEIGHTED MECHANICAL ACTUATION, GASKETED: WEIGHTED MECHANICAL ACTUATION, UNGASKETED:			
	RIM		
RIM VENT WEIGHTED MECHANICAL ACTUATION GASKETED: WEIGHTED MECHANICAL ACTUATION, UNGASKET			IANICAL ACTUATION, UNGASKETED:
	DECK DRAIN (3-I	NCH DIAMETER)	
		90% CLOSED:	
	STUB	DRAIN	
1-INCH DIAMETER:			
OTHER (DESCRIBE, ATTACH ADDITIONAL PAGES IF NECESSARY)			

26. Complete the following section for Internal Floating Roof Tanks 🛛 Does Not Apply				
26A. Deck Type: 🛛 Bolted 🔲 Welded				
26B. For Bolted decks, provide deck construction:				
26C. Deck seam:				
 Continuous sheet construction 5 feet wide Continuous sheet construction 6 feet wide 				
Continuous sheet construction 7 feet wide				
□ Continuous sheet construction 5 × 7.5 feet wid □ Continuous sheet construction 5 × 12 feet wide				
☐ Other (describe)	5			
26D. Deck seam length (ft)	26E. Area of deck (ft ²)			
For column supported tanks: 26F. Number of columns:	26G. Diameter of each column:			
	I if providing TANKS Summary Sheets)			
27. Provide the city and state on which the data in th				
Elkins, West Virginia				
28. Daily Average Ambient Temperature (°F)	49.06			
29. Annual Average Maximum Temperature (°F)	61.15			
30. Annual Average Minimum Temperature (°F) 36.97				
31. Average Wind Speed (miles/hr) 6.17				
32. Annual Average Solar Insulation Factor (BTU/(ft ² ·day)) 1,193.89				
33. Atmospheric Pressure (psia)13.73				
V. LIQUID INFORMATION (optional if providing TANKS Summary Sheets)				
34. Average daily temperature range of bulk liquid:				
4A. Minimum (°F) 34B. Maximum (°F)				
35. Average operating pressure range of tank:				
35A. Minimum (psig) 35B. Maximum (psig)				
36A. Minimum Liquid Surface Temperature (°F) 36B. Corresponding Vapor Pressure (psia)				
37A. Average Liquid Surface Temperature (°F)	37B. Corresponding Vapor Pressure (psia)			
A. Maximum Liquid Surface Temperature (°F) 38B. Corresponding Vapor Pressure (psia)				
I 39. Provide the following for <u>each</u> liquid or gas to be stored in tank. Add additional pages if necessary.				
39A. Material Name or Composition				
39B. CAS Number				
39C. Liquid Density (lb/gal)				
39D. Liquid Molecular Weight (lb/lb-mole)				
39E. Vapor Molecular Weight (lb/lb-mole)				

Maximum Vapor Pre	ssure				
39F. True (psia)					
39G. Reid (psia) Months Storage per	Voor				
39H. From	Tear	January			
39I. To		December			
	VI. EMISSIONS AND CONTROL DEVICE DATA (required)			1	
40. Emission Control	40. Emission Control Devices (checkas many as apply): Does Not Apply				
\Box Carbon Adsorption ¹					
\Box Condenser ¹					
	Conservation Vent (psig)				
Vacuum			Pressure S	etting	
	elief Valve (psig)			5	
□ Inert Gas Blar					
□ Insulation of 1	Fank with				
Liquid Absorp	tion (scrubber) ¹				
□ Refrigeration					
Rupture Disc ((psig)				
-	erator ¹ (Thermal Oxidiz	er)			
□ Other ¹ (descril	be):				
¹ Complete appr	opriate Air Pollution C	ontrol Devi	ce Sheet.		
41. Expected Emission Rate (submit Test Data or Calculations here or elsewhere in the application).			e application).		
	1				
Material Name & CAS No.	Breathing Loss (lb/hr)		g Loss Units	Annual Loss (lb/yr)	Estimation Method ¹
Material Name & CAS No.	Breathing Loss (Ib/hr)	Workin Amount	ng Loss Units	Annual Loss (lb/yr)	
Material Name &	Breathing Loss	Workin	ig Loss	Annual Loss	
Material Name & CAS No.	Breathing Loss (Ib/hr)	Workin Amount	ng Loss Units	Annual Loss (lb/yr)	
Material Name & CAS No.	Breathing Loss (Ib/hr)	Workin Amount	ng Loss Units	Annual Loss (lb/yr)	
Material Name & CAS No.	Breathing Loss (Ib/hr)	Workin Amount	ng Loss Units	Annual Loss (lb/yr)	
Material Name & CAS No.	Breathing Loss (Ib/hr)	Workin Amount	ng Loss Units	Annual Loss (lb/yr)	
Material Name & CAS No.	Breathing Loss (Ib/hr)	Workin Amount	ng Loss Units	Annual Loss (lb/yr)	
Material Name & CAS No.	Breathing Loss (Ib/hr)	Workin Amount	ng Loss Units	Annual Loss (lb/yr)	
Material Name & CAS No.	Breathing Loss (Ib/hr)	Workin Amount	ng Loss Units	Annual Loss (lb/yr)	Estimation Method ¹
Material Name & CAS No.	Breathing Loss (Ib/hr)	Workin Amount	ng Loss Units	Annual Loss (lb/yr)	Estimation Method ¹
Material Name & CAS No.	Breathing Loss (Ib/hr)	Workin Amount	ng Loss Units	Annual Loss (lb/yr)	Estimation Method ¹
Material Name & CAS No.	Breathing Loss (Ib/hr)	Workin Amount	ng Loss Units	Annual Loss (lb/yr)	Estimation Method ¹
Material Name & CAS No.	Breathing Loss (Ib/hr)	Workin Amount	ng Loss Units	Annual Loss (lb/yr)	Estimation Method ¹
Material Name & CAS No.	Breathing Loss (Ib/hr)	Workin Amount	ng Loss Units	Annual Loss (lb/yr)	Estimation Method ¹
Material Name & CAS No.	Breathing Loss (Ib/hr)	Workin Amount	ng Loss Units	Annual Loss (lb/yr)	Estimation Method ¹
Material Name & CAS No.	Breathing Loss (Ib/hr)	Workin Amount	ng Loss Units	Annual Loss (lb/yr)	Estimation Method ¹
Material Name & CAS No.	Breathing Loss (Ib/hr)	Workin Amount	ng Loss Units	Annual Loss (lb/yr)	Estimation Method ¹
Material Name & CAS No.	Breathing Loss (Ib/hr)	Workin Amount	ng Loss Units	Annual Loss (lb/yr)	Estimation Method ¹

☑ Remember to attach emissions calculations, including TANKS Summary Sheets if applicable.

Provide the following information for <u>each</u> new or modified bulk liquid storage tank as shown on the *Equipment List Form* and other parts of this application. A tank is considered modified if the material to be stored in the tank is different from the existing stored liquid.

IF USING US EPA'S TANKS EMISSION ESTIMATION PROGRAM (AVAILABLE AT <u>www.epa.gov/tnn/tanks.html</u>), APPLICANT MAY ATTACH THE SUMMARY SHEETS IN LIEU OF COMPLETING SECTIONS III, IV, & V OF THIS FORM. HOWEVER, SECTIONS I, II, AND VI OF THIS FORM MUST BE COMPLETED. US EPA'S AP-42, SECTION 7.1, "ORGANIC LIQUID STORAGE TANKS," MAY ALSO BE USED TO ESTIMATE VOC AND HAP EMISSIONS (<u>http://www.epa.gov/tnn/chief/</u>).

I. GENERAL INFORMATION (required)

1.	Bulk Storage Area Name	2.	TankName
	Pre-Treatment		Equalization Tank
3.	TankEquipment Identification No. (as assigned on <i>Equipment List Form</i>)	4.	Emission Point Identification No. (as assigned on <i>Equipment List Form</i>)
	TK-1070		4E
5.	Date of Commencement of Construction (for existin	ig ta	nks)
6.	Type of change	lew	Stored Material 🛛 🛛 Other Tank Modification
7.	Description of Tank Modification (if applicable)		
	Slight change in emissions/throughput due to process chan	nge	
7A.	Does the tank have more than one mode of opera (e.g. Is there more than one product stored in the		
7B.	If YES, explain and identify which mode is cove	red	by this application (Note: A separate form must be
	completed for each mode).		
7C.	Provide any limitations on source operation affecting	emi	ssions, any work practice standards (e.g. production
	variation, etc.):		
	None		
	II. TANK INFORM		
8.	Design Capacity (specify barrels or gallons). Use height.	the	internal cross-sectional area multiplied by internal
	1,030,0	000	gallons
9A.	Tank Internal Diameter (ft)	9B	Tank Internal Height (or Length) (ft)
	~56		~56
10/	 Maximum Liquid Height (ft) 	10	5 1 5 ()
	48		48
11/		11	5 1 1 5 ()
	8	1	8

12. Nominal Capacity (specify barrels or gallons). This is also known as "working volume" and considers design liquid levels and overflow valve heights.

13A. Maximum annual throughput (gal/yr)	13B. Maximum daily throughput (gal/day)		
969,206,400	12,096,000		
 Number of Turnovers per year (annual net throughput/maximum tank liquid volume) 1,076 			
15. Maximum tank fill rate (gal/min) 8,400			
16. Tank fill method Submerged	Splash 🛛 Bottom Loading		
17. Complete 17A and 17B for Variable Vapor Space			
17A. Volume Expansion Capacity of System (gal)	17B. Number of transfers into system per year		
 18. Type of tank (check all that apply): ■ Fixed Roof X vertical horizontal flat roof cone roof X dome roof other (describe) ■ External Floating Roof pontoon roof double deck roof ■ Domed External (or Covered) Floating Roof ■ Internal Floating Roof vertical column support self-supporting ■ Variable Vapor Space lifter roof diaphragm			
 Pressurizedsphericalcylindric Underground Other (describe) 	al		
III. TANK CONSTRUCTION & OPERATION INFORMATION (optional if providing TANKS Summary Sheets)			
19. Tank Shell Construction: ☑ Riveted ☐ Gunite lined ☐ Epoxy-coate	ed rivets 🛛 Other (describe)		
20A. Shell Color 20B. Roof Colo			
21. Shell Condition (if metal and unlined):			
☑ No Rust □ Light Rust □ Dense R 22A. Is the tank heated? ☑ YES □ NO	ust 🔲 Not applicable		
	greater than or equal to 20 deg E		
 22B. If YES, provide the operating temperature (°F)greater than or equal to 20 deg F 22C. If YES, please describe how heat is provided to tank. Via steam-powered pick heater (H-1073) 			
23. Operating Pressure Range (psig): atmospheri			
24. Complete the following section for Vertical Fixed			
24A. For dome roof, provide roof radius (ft) 28			
24B. For cone roof, provide slope (ft/ft)			
25. Complete the following section for Floating Roof	Tanks 🛛 Does Not Apply		
25A. Year Internal Floaters Installed:			
25B. Primary Seal Type: ☐ Metallic (Mechanica (check one) ☐ Vapor Mounted Res	, , , , , , , , , , , , , , , , , , , ,		
25C. Is the Floating Roof equipped with a Seconda	ry Seal? YES INO		
25D. If YES, how is the secondary seal mounted? (check one) 🗌 Shoe 🔲 Rim 🔲 Other (describe):		
25E. Is the Floating Roof equipped with a weather	shield? 🗆 YES 🛛 NO		

25F. Describe deck fittings; indic	ate the number of	each type of fitting	g:
		S HATCH	-
BOLT COVER, GASKETED:	UNBOLTED COVER, GASKETED: UNBOLTED COVER, UNGASKETED:		
	AUTOMATIC GAU	JGE FLOAT WELL	
BOLT COVER, GASKETED:			UNBOLTED COVER, UNGASKETED:
		N WELL	
		JMN – SLIDING	PIPE COLUMN – FLEXIBLE FABRIC SLEEVE SEAL:
		R WELL	
PIP COLUMN – SLIDING COVER,			- SLIDING COVER, UNGASKETED:
	GAUGE-HATCH	SAMPLE PORT	
SLIDING COVER, GASKETED:			R, UNGASKETED:
ROOF LEG OR HANGER WELL WEIGHTED MECHANICAL WEIGHTED MECHANICAL SAMPLE WELL-SLIT FABRIC SEAL ACTUATION, GASKETED: (10% OPEN AREA)			
VACUUM BREAKER			
WEIGHTED MECHANICAL ACTUATION, GASKETED: WEIGHTED MECHANICAL ACTUATION, UNGASKETED:			IANICAL ACTUATION, UNGASKETED:
	RIM		
RIM VENT WEIGHTED MECHANICAL ACTUATION GASKETED: WEIGHTED MECHANICAL ACTUATION, UNGASKETED:			
	DECK DRAIN (3-I	NCH DIAMETER)	
OPEN:	,	90% CLOSED:	
STUB DRAIN			
1-INCH DIAMETER:	0102		
OTHER (DESCRIBE, ATTACH ADDITIONAL PAGES IF NECESSARY)			
OTTER (DESCI			

26. Complete the following section for Internal Floating Roof Tanks 🛛 Does Not Apply				
26A. Deck Type: 🛛 Bolted 🗌 Weld	26A. Deck Type: Bolted Welded			
26B. For Bolted decks, provide deck construct	ction:			
26C. Deck seam:				
 Continuous sheet construction 5 feet wid Continuous sheet construction 6 feet wid 				
□ Continuous sheet construction 7 feet with	de			
 Continuous sheet construction 5 × 7.5 fe Continuous sheet construction 5 × 12 fe 				
☐ Other (describe)				
26D. Deck seam length (ft) For column supported tanks:	26E. Area of deck (ft ²) 26G. Diameter of each column:			
26F. Number of columns:	20G. Diameter of each column.			
	Intional if providing TANKS Summary Sheets)			
27. Provide the city and state on which the dat				
Elkins, West Virginia				
28. Daily Average Ambient Temperature (°F)	49.06			
29. Annual Average Maximum Temperature (°	°F) 61.15			
30. Annual Average Minimum Temperature (°	2 F) 36.97			
31. Average Wind Speed (miles/hr)	6.17			
32. Annual Average Solar Insulation Factor (B	STU/(ft ² ·day)) 1,193.89			
33. Atmospheric Pressure (psia)	33. Atmospheric Pressure (psia) 13.73			
V. LIQUID INFORMATION (op	V. LIQUID INFORMATION (optional if providing TANKS Summary Sheets)			
34. Average daily temperature range of bulk lique	juid:			
34A. Minimum (°F) 20 34B. Maximum (°F) 80				
35. Average operating pressure range of tank:				
35A. Minimum (psig) atmospheric	35B. Maximum (psig) atmospheric			
36A. Minimum Liquid Surface Temperature	e (°F) 36B. Corresponding Vapor Pressure (psia)			
20	0.05			
37A. Average Liquid Surface Temperature (
50 38A. Maximum Liquid Surface Temperature	0.18 e (°F) 38B. Corresponding Vapor Pressure (psia)			
39. Provide the following for each liquid or gas	is to be stored in tank. Add additional pages if necessary.			
39A. Material Name or Composition	Pre-treated Influent			
39B. CAS Number	Water			
39C. Liquid Density (lb/gal)	8.35			
39D. Liquid Molecular Weight (lb/lb-mole)	18			
39E. Vapor Molecular Weight (lb/lb-mole)	18			

Maximum Vapor Pres	ssure				
39F. True (psia) 39G. Reid (psia)					
39G. Reid (psia) Months Storage per	(ear				
39H. From		Jai	nuary		
39I. To		Dec	ember		
	VI. EMISSIONS	AND CONTR		E DATA (required)	
40. Emission Control		ny as apply)	: Does No	it Apply	
Carbon Adsorp	otion ¹				
Condenser ¹					
Conservation					
Vacuum	•		Pressure S	etting	
Emergency Re					
□ Inert Gas Blan					
Insulation of T					
Liquid Absorpt	, ,				
□ Refrigeration o					
Rupture Disc (psig) rator ¹ (Thermal Oxidi:	- o r)			
□ Other ¹ (describ		201)			
	opriate Air Pollution C	Control Davi			
			Ce Sneet		
				re or elsewhere in th	ne application).
41. Expected Emissic	on Rate (submit Test I	Data or Calo	culations he		
		Data or Calo		ere or elsewhere in th Annual Loss (lb/yr)	ne application).
41. Expected Emission	on Rate (submit Test I Breathing Loss	Data or Calo Workin	culations he	Annual Loss	
41. Expected Emissic Material Name & CAS No.	on Rate (submit Test I Breathing Loss	Data or Calo Workin	culations he	Annual Loss (Ib/yr)	
41. Expected Emissic Material Name & CAS No. VOCs as oil	on Rate (submit Test I Breathing Loss	Data or Calo Workin	culations he	Annual Loss (lb/yr) 372.93	
41. Expected Emissic Material Name & CAS No. VOCs as oil Ammonia	on Rate (submit Test I Breathing Loss	Data or Calo Workin	culations he	Annual Loss (lb/yr) 372.93 10.53	
41. Expected Emissic Material Name & CAS No. VOCs as oil Ammonia Benzene	on Rate (submit Test I Breathing Loss	Data or Calo Workin	culations he	Annual Loss (lb/yr) 372.93 10.53 0.90	
41. Expected Emissic Material Name & CAS No. VOCs as oil Ammonia Benzene Ethylbenzene	on Rate (submit Test I Breathing Loss	Data or Calo Workin	culations he	Annual Loss (lb/yr) 372.93 10.53 0.90 0.015	Estimation Method ¹
41. Expected Emissic Material Name & CAS No. VOCs as oil Ammonia Benzene Ethylbenzene Toluene	on Rate (submit Test I Breathing Loss	Data or Calo Workin	culations he	Annual Loss (lb/yr) 372.93 10.53 0.90 0.015 0.55	Estimation Method ¹
41. Expected Emissic Material Name & CAS No. VOCs as oil Ammonia Benzene Ethylbenzene Toluene Xylenes	on Rate (submit Test I Breathing Loss	Data or Calo Workin	culations he	Annual Loss (lb/yr) 372.93 10.53 0.90 0.015 0.55 0.15	Estimation Method ¹
41. Expected Emissic Material Name & CAS No. VOCs as oil Ammonia Benzene Ethylbenzene Toluene Xylenes	on Rate (submit Test I Breathing Loss	Data or Calo Workin	culations he	Annual Loss (lb/yr) 372.93 10.53 0.90 0.015 0.55 0.15	Estimation Method ¹
41. Expected Emission Material Name & CAS No. VOCs as oil Ammonia Benzene Ethylbenzene Toluene Xylenes	on Rate (submit Test I Breathing Loss	Data or Calo Workin	culations he	Annual Loss (lb/yr) 372.93 10.53 0.90 0.015 0.55 0.15	Estimation Method ¹

Remember to attach emissions calculations, including TANKS Summary Sheets if applicable.

Provide the following information for <u>each</u> new or modified bulk liquid storage tank as shown on the *Equipment List Form* and other parts of this application. A tank is considered modified if the material to be stored in the tank is different from the existing stored liquid.

IF USING US EPA'S TANKS EMISSION ESTIMATION PROGRAM (AVAILABLE AT <u>www.epa.gov/tnn/tanks.html</u>), APPLICANT MAY ATTACH THE SUMMARY SHEETS IN LIEU OF COMPLETING SECTIONS III, IV, & V OF THIS FORM. HOWEVER, SECTIONS I, II, AND VI OF THIS FORM MUST BE COMPLETED. US EPA'S AP-42, SECTION 7.1, "ORGANIC LIQUID STORAGE TANKS," MAY ALSO BE USED TO ESTIMATE VOC AND HAP EMISSIONS (<u>http://www.epa.gov/tnn/chief/</u>).

I. GENERAL INFORMATION (required)

1. Bulk Storage Area Name	2. Tank Name			
Pre-Treatment	Solids Clarifier Tank			
 Tank Equipment Identification No. (as assigned on Equipment List Form) TK-2010 	 Emission Point Identification No. (as assigned on Equipment List Form) 4E 			
5. Date of Commencement of Construction (for existing	tanks)			
5. Type of change 🗌 New Construction 🗌 New Stored Material 🛛 🖾 Other Tank Modification				
7. Description of Tank Modification (if applicable)				
Slight change in emissions/throughput due to proces	ss change			
7A. Does the tank have more than one mode of operation (e.g. Is there more than one product stored in the tan				
7B. If YES, explain and identify which mode is covere completed for each mode).	ed by this application (Note: A separate form must be			
7C. Provide any limitations on source operation affecting emissions, any work practice standards (e.g. production variation, etc.): None				
II. TANK INFORM	ATION (required)			
height.	the internal cross-sectional area multiplied by internal			
	00 gallons			
9A. Tank Internal Diameter (ft)	9B. Tank Internal Height (or Length) (ft)			
66 10A. Maximum Liquid Height (ft)	17 10B. Average Liquid Height (ft)			
	16			
11A. Maximum Vapor Space Height (ft)	11B. Average Vapor Space Height (ft)			
1				
liquid levels and overflow valve heights.	is also known as "working volume" and considers design			
555,6	oo gallollo			

13A. Maximum annual throughput (gal/yr)	13B. Maximum daily throughput (gal/day)			
1,058,558,400	3,600,000			
14. Number of Turnovers per year (annual net throughput/maximum tank liquid volume)				
	2,750			
15. Maximum tank fill rate (gal/min) 2,500				
16. Tank fill method Submerged	Splash 🗌 Bottom Loading			
17. Complete 17A and 17B for Variable Vapor Space Tail	nk Systems 🛛 Does Not Apply			
17A. Volume Expansion Capacity of System (gal)	17B. Number of transfers into system per year			
18. Type of tank (check all that apply): Image: Size of tank (check all that apply):				
 Internal Floating Roof vertical column su Variable Vapor Space lifter roof Pressurized spherical cylindrical Underground Other (describe) 	diaphragm			
	ATION (ontional if providing TANKS Summary Sheets)			
19. Tank Shell Construction:	III. TANK CONSTRUCTION & OPERATION INFORMATION (optional if providing TANKS Summary Sheets) 19. Tank Shell Construction:			
🛛 Riveted 🗌 Gunite lined 🗌 Epoxy-coated	d rivets 🗌 Other (describe)			
20A. Shell Color 20B. Roof Colo	r 20C. Year Last Painted			
21. Shell Condition (if metal and unlined):				
No Rust	ust 🗌 Not applicable			
22A. Is the tank heated? YES NO				
22B. If YES, provide the operating temperature (°F)				
22C. If YES, please describe how heat is provided to t	ank.			
23. Operating Pressure Range (psig): atmospheric				
24. Complete the following section for Vertical Fixed Ro	of Tanks Does Not Apply			
24A. For dome roof, provide roof radius (ft) 33				
24B. For cone roof, provide slope (ft/ft)				
25. Complete the following section for Floating Roof Tanks 🛛 Does Not Apply				
25A. Year Internal Floaters Installed:				
25B.Primary Seal Type:Image: Metallic (Mechanical)(check one)Image: Vapor Mounted Resil				
25C. Is the Floating Roof equipped with a Secondary S	Seal? YES NO			
25D. If YES, how is the secondary seal mounted? (che	eck one) Shoe Rim Other (describe):			
25E. Is the Floating Roof equipped with a weather shie	eld? YES NO			

25F. Describe deck fittings; indicate the number of each type of fitting:			
	ACCESS	S НАТСН	
BOLT COVER, GASKETED:	UNBOLTED COVI	ER, GASKETED:	UNBOLTED COVER, UNGASKETED:
	AUTOMATIC GAL	JGE FLOAT WELL	
BOLT COVER, GASKETED:	UNBOLTED COVI	ER, GASKETED:	UNBOLTED COVER, UNGASKETED:
	COLUM	N WELL	1
BUILT-UP COLUMN - SLIDING			PIPE COLUMN – FLEXIBLE
COVER, GASKETED:	COVER, UNGASH		FABRIC SLEEVE SEAL:
		R WELL	-
PIP COLUMN – SLIDING COVER, G			SLIDING COVER, UNGASKETED:
	AGRETED.		SEIDING COVEN, CNGASKETED.
	GAUGE-HATCH	SAMPLE PORT	
SLIDING COVER, GASKETED:		SLIDING COVER,	, UNGASKETED:
		HANGER WELL	
			SAMPLE WELL-SLIT FABRIC SEAL
ACTUATION, GASKETED:	ACTUATION, UN		(10% OPEN AREA)
	1		
		BREAKER	
WEIGHTED MECHANICAL ACTUAT	ION, GASKETED:	WEIGHTED MECH	ANICAL ACTUATION, UNGASKETED:
	BIM	VENT	
WEIGHTED MECHANICAL ACTUAT			ANICAL ACTUATION. UNGASKETED:
		1 1 1 1	
	DECK DRAIN (3-I	NCH DIAMETER)	
OPEN:		90% CLOSED:	
		1 1 1 1	
		DRAIN	
1-INCH DIAMETER:	0100		
OTHER (DESCI	RIBE, ATTACH ADI	DITIONAL PAGES I	IF NECESSARY)

26. Complete the following section for Internal	Floating Roof Tanks	🛛 Does Not Apply	/	
26A. Deck Type: Dolted We	elded			
26B. For Bolted decks, provide deck constru	uction:			
26C. Deck seam:				
Continuous sheet construction 5 feet w				
Continuous sheet construction 7 feet w	ide			
Continuous sheet construction 5 × 7.5 f				
Other (describe)				
26D. Deck seam length (ft)		rea of deck (ft ²)		
For column supported tanks: 26F. Number of columns:	26G. D	ameter of each column:		
26F. Number of columns: IV. SITE INFORMANTION	(optional if providing	TANKS Summary Sheet	te)	
27. Provide the city and state on which the dat	· · · ·		(5)	
Elkins, West Virginia				
28. Daily Average Ambient Temperature (°F)	49.	06		
29. Annual Average Maximum Temperature (°	F) 61.	15		
30. Annual Average Minimum Temperature (°F	30. Annual Average Minimum Temperature (°F) 36.97			
31. Average Wind Speed (miles/hr)	6.1	7		
32. Annual Average Solar Insulation Factor (B	TU/(ft²·day)) 1,1	93.89		
33. Atmospheric Pressure (psia)	13.	73		
V. LIQUID INFORMATION	l (optional if providing	TANKS Summary Shee	ts)	
34. Average daily temperature range of bulk lie	quid:			
34A. Minimum (°F) 40 34B. Maximum (°F) 80				
35. Average operating pressure range of tank:				
35A. Minimum (psig) atmospheric	35B. M	aximum (psig)	atmospheric	
36A. Minimum Liquid Surface Temperature	(°F) 36B. C	orresponding Vapor Pre	ssure (psia)	
40		13		
37A. Average Liquid Surface Temperature ((°F) 37B. C	orresponding Vapor Pre	ssure (psia)	
38A. Maximum Liquid Surface Temperature	600.2638A.Maximum Liquid Surface Temperature (°F)38B.Corresponding Vapor Pressure (psia)			
	(T) 50D. C.		ssure (psia)	
39. Provide the following for each liquid or gas	39. Provide the following for each liquid or gas to be stored in tank. Add additional pages if necessary.			
39A. Material Name or Composition	Clarifier Feed			
39B. CAS Number	Ad ther			
39C. Liquid Density (lb/gal)	8.35			
39D. Liquid Molecular Weight (lb/lb-mole)	18			
39E. Vapor Molecular Weight (lb/lb-mole)	18			

Maximum Vapor Press 39F. True (psia)	sure				
39G. Reid (psia)					
Months Storage per Y	ear				
39H. From			nuary		
39I. To			ember		
40 Emission Control	VI. EMISSIONS AND CONTROL DEVICE DATA (required) 40. Emission Control Devices (check as many as apply): Does Not Apply				
	,	iy as apply).		л Арріу	
	Carbon Adsorption ¹				
Conservation \	/ent (psig)				
Vacuum S	u •,		Pressure Se	ettina	
	lief Valve (psig)			5	
Inert Gas Blan					
Insulation of Ta	ank with				
🗌 Liquid Absorpti	ion (scrubber) ¹				
Refrigeration o	f Tank				
🗌 Rupture Disc (
	ator ¹ (Thermal Oxidizer)			
Other ¹ (describ	,				
	oriate Air Pollution Cont				
41. Expected Emissio	n Rate (submit Test Da	1	1	or elsewhere in the ap	pplication).
Material Name & CAS No.	Breathing Loss (Ib/hr)	Workin Amount	ig Loss Units	Annual Loss (lb/yr)	Estimation Method ¹
VOCs				2,133.04	
Ammonia				684.41	_
Benzene				3.75	
Ethylbenzene				0.19	O, WATER9
Toluene				4.76	
Xylenes				1.11	
Carbon dioxide				21,692	

Remember to attach emissions calculations, including TANKS Summary Sheets if applicable.

Provide the following information for <u>each</u> new or modified bulk liquid storage tank as shown on the *Equipment List Form* and other parts of this application. A tank is considered modified if the material to be stored in the tank is different from the existing stored liquid.

IF USING US EPA'S TANKS EMISSION ESTIMATION PROGRAM (AVAILABLE AT <u>www.epa.gov/tnn/tanks.html</u>), APPLICANT MAY ATTACH THE SUMMARY SHEETS IN LIEU OF COMPLETING SECTIONS III, IV, & V OF THIS FORM. HOWEVER, SECTIONS I, II, AND VI OF THIS FORM MUST BE COMPLETED. US EPA'S AP-42, SECTION 7.1, "ORGANIC LIQUID STORAGE TANKS," MAY ALSO BE USED TO ESTIMATE VOC AND HAP EMISSIONS (<u>http://www.epa.gov/tnn/chief/</u>).

I. GENERAL INFORMATION (required)

1. Bulk Storage Area Name	2. Tank Name	
Pre-Treatment	Clarifier Effluent Tank	
3. TankEquipment Identification No. (as assigned on Equipment List Form)	Equipment List Form)	
TK-2015	4E	
5. Date of Commencement of Construction (for existing	ig tanks)	
6. Type of change 🛛 New Construction 🗆 N	New Stored Material 🛛 🛛 Other Tank Modification	
7. Description of Tank Modification (if applicable)		
Slight change in emissions/throughput due to proce	ss change	
	-	
ZA Desethe tank have many then are made of an are		
7A. Does the tank have more than one mode of opera (e.g. Is there more than one product stored in the		
	red by this application (Note: A separate form must be	
completed for each mode).	ied by this application (Note: A separate form must be	
70 Brouido any limitations on source an arotion offecting	emissione environtente tenderde (e.g. production	
variation, etc.):	emissions, any work practice standards (e.g. production	
None		
None		
	ATION (required)	
	the internal cross-sectional area multiplied by internal	
height.		
	0 gallons	
9A. Tank Internal Diameter (ft)	9B. Tank Internal Height (or Length) (ft)	
12	14	
10A. Maximum Liquid Height (ft)	10B. Average Liquid Height (ft)	
12	12	
11A. Maximum Vapor Space Height (ft)	11B. Average Vapor Space Height (ft)	
2	2	
12. Nominal Capacity (specify barrels or gallons). Thisi liquid levels and overflow valve beights	salso known as "working volume" and considers design	

13A. Maximum annual throughput (gal/yr)	13B. Maximum daily throughput (gal/day)
994,960,800	3,189,600
14. Number of Turnovers per year (annual net throughput/maximum tank liquid volume) 99,496	
15. Maximum tank fill rate (gal/min) 2,215	
16. Tank fill method Submerged	Splash 🛛 Bottom Loading
17. Complete 17A and 17B for Variable Vapor Space Tank Systems 🛛 Does Not Apply	
17A. Volume Expansion Capacity of System (gal)	17B. Number of transfers into system per year
 18. Type of tank (check all that apply): Fixed Roof X verticalhorizontalflat roofcone roof dome roofother (describe) External Floating Roofpontoon roofdouble deck roof Domed External (or Covered) Floating Roof Internal Floating Roofvertical column supportself-supporting Variable Vapor Spacelifter roofdiaphragm Pressurizedsphericalcylindrical Underground Other (describe)	
III. TANK CONSTRUCTION & OPERATION INFORMATION (optional if providing TANKS Summary Sheets)	
19. Tank Shell Construction: ☑ Riveted ☐ Gunite lined ☐ Epoxy-coated rivets ☐ Other (describe)	
20A. Shell Color 20B. Roof Colo	
21. Shell Condition (if metal and unlined):	
☑ No Rust □ Light Rust □ Dense Rust □ Not applicable	
22A. Is the tank heated? YES NO	
22B. If YES, provide the operating temperature (°F)	
22C. If YES, please describe how heat is provided to tank.	
23. Operating Pressure Range (psig): atmospheric	
24. Complete the following section for Vertical Fixed Roof Tanks Does Not Apply	
24A. For dome roof, provide roof radius (ft) 624B. For cone roof, provide slope (ft/ft)	
25. Complete the following section for Floating Roof Tanks 🛛 Does Not Apply	
25A. Year Internal Floaters Installed:25B. Primary Seal Type: □ Metallic (Mechanica)	al) Shap Sool
(check one) Vapor Mounted Res	
25C. Is the Floating Roof equipped with a Secondary Seal? YES NO	
25D. If YES, how is the secondary seal mounted? (check one) Shoe Rim Other (describe):	
25E. Is the Floating Roof equipped with a weather shield? YES NO	

25F. Describe deck fittings; indicate the number of each type of fitting:			
ACCESS HATCH			
BOLT COVER, GASKETED:			UNBOLTED COVER, UNGASKETED:
	AUTOMATIC GAU	IGE FLOAT WELL	
BOLT COVER, GASKETED:			UNBOLTED COVER, UNGASKETED:
		N WELL	
BUILT-UP COLUMN – SLIDING COVER, GASKETED:		JMN – SLIDING	PIPE COLUMN – FLEXIBLE FABRIC SLEEVE SEAL:
		R WELL	-
PIP COLUMN – SLIDING COVER,			- SLIDING COVER, UNGASKETED:
	GAUGE-HATCH	SAMPLE PORT	
SLIDING COVER, GASKETED:			R, UNGASKETED:
ROOF LEG OR HANGER WELL WEIGHTED MECHANICAL WEIGHTED MECHANICAL SAMPLE WELL-SLIT FABRIC S ACTUATION, GASKETED: (10% OPEN AREA)			
VACUUM BREAKER WEIGHTED MECHANICAL ACTUATION, GASKETED: WEIGHTED MECHANICAL ACTUATION, UNGASKETED			IANICAL ACTUATION, UNGASKETED:
	DIA		
WEIGHTED MECHANICAL ACTUA		VENT WEIGHTED MECH	IANICAL ACTUATION, UNGASKETED:
	DECK DRAIN (3-I	NCH DIAMETER)	
		90% CLOSED:	
STUB DRAIN			
1-INCH DIAMETER:	0.02	2.0	
OTHER (DESCRIBE, ATTACH ADDITIONAL PAGES IF NECESSARY)			
	,		,

26. Complete the following section for Internal Floating Roof Tanks 🛛 Does Not Apply				
26A. Deck Type: Bolted Welded				
26B. For Bolted decks, provide deck construction:				
26C. Deck seam:				
 Continuous sheet construction 5 feet wid Continuous sheet construction 6 feet wid 				
□ Continuous sheet construction 7 feet wid	de			
 Continuous sheet construction 5 × 7.5 fe Continuous sheet construction 5 × 12 fe 				
☐ Other (describe)				
26D. Deck seam length (ft)	26E. Area of deck (ft ²)			
For column supported tanks: 26F. Number of columns:	26G. Diameter of each column:			
	Intional if providing TANKS Summary Sheets)			
27. Provide the city and state on which the dat				
Elkins, West Virginia				
28. Daily Average Ambient Temperature (°F)	49.06			
29. Annual Average Maximum Temperature (°	°F) 61.15			
30. Annual Average Minimum Temperature (°	2 F) 36.97			
31. Average Wind Speed (miles/hr)	31. Average Wind Speed (miles/hr) 6.17			
32. Annual Average Solar Insulation Factor (BTU/(ft ² ·day)) 1,193.89				
33. Atmospheric Pressure (psia)13.73				
V. LIQUID INFORMATION (optional if providing TANKS Summary Sheets)				
34. Average daily temperature range of bulk liquid:				
34A. Minimum (°F) 40	34B. Maximum (°F) 80			
35. Average operating pressure range of tank:				
35A. Minimum (psig) atmospheric	35B. Maximum (psig) atmospheric			
36A. Minimum Liquid Surface Temperature	e (°F) 36B. Corresponding Vapor Pressure (psia)			
40	0.13			
37A. Average Liquid Surface Temperature (
60 0.26				
 Maximum Liquid Surface Temperature (°F) 80 38B. Corresponding Vapor Pressure (psia) 0.51 				
	is to be stored in tank. Add additional pages if necessary.			
39A. Material Name or Composition	Clarifier			
39B. CAS Number	Effluent			
39C. Liquid Density (lb/gal)	8.35			
39D. Liquid Molecular Weight (lb/lb-mole)	18			
9E. Vapor Molecular Weight (lb/lb-mole) 18				

Maximum Vapor Pres 39F. True (psia)	ssure							
39G. Reid (psia)								
Months Storage per	/ear							
39H. From		Jar	nuary					
39I. To			ember					
VI. EMISSIONS AND CONTROL DEVICE DATA (required)								
40. Emission Control	•	ny as apply):	Does Nc	ot Apply				
Carbon Adsorption ¹								
Condenser ¹								
	a b /							
Vacuum S	0		Pressure S	etting				
	u e ,							
□ Inert Gas Blan								
□ Insulation of T								
□ Liquid Absorpt □ Refrigeration of	· · · ·							
□ Rupture Disc (
	rator ¹ (Thermal Oxidiz	70r)						
□ Other ¹ (describ	`	201)						
```	,	Control Devi						
<ul> <li>¹ Complete appropriate Air Pollution Control Device Sheet.</li> <li>41. Expected Emission Rate (submit Test Data or Calculations here or elsewhere in the application).</li> </ul>								
41. Expected Emissio				ere or elsewhere in t	he application).			
	on Rate (submit Test I	Data or Calc	culations he					
41. Expected Emissic Material Name & CAS No.		Data or Calc		ere or elsewhere in t Annual Loss (lb/yr)	he application).			
Material Name &	n Rate (submit Test I Breathing Loss	Data or Calc Workin	culations he	Annual Loss				
Material Name & CAS No.	n Rate (submit Test I Breathing Loss	Data or Calc Workin	culations he	Annual Loss (Ib/yr)				
Material Name & CAS No.	n Rate (submit Test I Breathing Loss	Data or Calc Workin	culations he	Annual Loss (lb/yr) 325.10				
Material Name & CAS No. VOCs Ammonia	n Rate (submit Test I Breathing Loss	Data or Calc Workin	culations he	Annual Loss (lb/yr) 325.10 8.27				
Material Name & CAS No. VOCs Ammonia Benzene	n Rate (submit Test I Breathing Loss	Data or Calc Workin	culations he	Annual Loss (lb/yr) 325.10 8.27 0.64				
Material Name & CAS No. VOCs Ammonia Benzene Ethylbenzene	n Rate (submit Test I Breathing Loss	Data or Calc Workin	culations he	Annual Loss (lb/yr)           325.10           8.27           0.64           0.0087	Estimation Method ¹			
Material Name & CAS No.VOCsAmmoniaBenzeneEthylbenzeneToluene	n Rate (submit Test I Breathing Loss	Data or Calc Workin	culations he	Annual Loss (lb/yr) 325.10 8.27 0.64 0.0087 0.39	Estimation Method ¹			
Material Name & CAS No.VOCsAmmoniaBenzeneEthylbenzeneTolueneXylenes	n Rate (submit Test I Breathing Loss	Data or Calc Workin	culations he	Annual Loss (lb/yr) 325.10 8.27 0.64 0.0087 0.39 0.10	Estimation Method ¹			
Material Name & CAS No.VOCsAmmoniaBenzeneEthylbenzeneTolueneXylenes	n Rate (submit Test I Breathing Loss	Data or Calc Workin	culations he	Annual Loss (lb/yr) 325.10 8.27 0.64 0.0087 0.39 0.10	Estimation Method ¹			
Material Name & CAS No.VOCsAmmoniaBenzeneEthylbenzeneTolueneXylenes	n Rate (submit Test I Breathing Loss	Data or Calc Workin	culations he	Annual Loss (lb/yr) 325.10 8.27 0.64 0.0087 0.39 0.10	Estimation Method ¹			

Provide the following information for <u>each</u> new or modified bulk liquid storage tank as shown on the *Equipment List Form* and other parts of this application. A tank is considered modified if the material to be stored in the tank is different from the existing stored liquid.

IF USING US EPA'S TANKS EMISSION ESTIMATION PROGRAM (AVAILABLE AT <u>www.epa.gov/tnn/tanks.html</u>), APPLICANT MAY ATTACH THE SUMMARY SHEETS IN LIEU OF COMPLETING SECTIONS III, IV, & V OF THIS FORM. HOWEVER, SECTIONS I, II, AND VI OF THIS FORM MUST BE COMPLETED. US EPA'S AP-42, SECTION 7.1, "ORGANIC LIQUID STORAGE TANKS," MAY ALSO BE USED TO ESTIMATE VOC AND HAP EMISSIONS (<u>http://www.epa.gov/tnn/chief/</u>).

#### I. GENERAL INFORMATION (required)

1. Bulk Storage Area Name	2. Tank Name		
Pre-Treatment	Sludge Holding Tank		
3. TankEquipment Identification No. (as assigned on Equipment List Form)	4. Emission Point Identification No. (as assigned on Equipment List Form)		
TK-2020	4E		
Date of Commencement of Construction (for existing tanks)			
. Type of change 🔲 New Construction 🛛 New Stored Material 🛛 Other Tank Modification			
7. Description of Tank Modification (if applicable)			
Slight change in emissions/throughput due to proce	ss change.		
	-		
ZA Desethe tank have many then are made of an are			
7A. Does the tank have more than one mode of opera (e.g. Is there more than one product stored in the			
	red by this application (Note: A separate form must be		
completed for each mode).			
7C. Provide any limitations on source operation affecting	emissions, any work practice standards (e.g. production		
variation, etc.):			
None			
	ATION (required)		
	the internal cross-sectional area multiplied by internal		
height.	00 gallons		
9A. Tank Internal Diameter (ft)	9B. Tank Internal Height (or Length) (ft)		
10A. Maximum Liquid Height (ft)	10B. Average Liquid Height (ft)		
23			
11A. Maximum Vapor Space Height (ft)	11B. Average Vapor Space Height (ft)		
3	3		
12. Nominal Capacity (specify barrels or gallons). Thisi	saiso known as "working volume" and considers design		

90,000 gallons

liquid levels and overflow valve heights.

13A. Maximum annual throughput (gal/yr)	13B. Maximum daily throughput (gal/day)			
44,150,400	432,000			
<ol> <li>Number of Turnovers per year (annual net throughput/maximum tank liquid volume)</li> <li>491</li> </ol>				
15. Maximum tank fill rate (gal/min) 300				
16. Tankfill method   Submerged	Splash 🛛 Bottom Loading			
17. Complete 17A and 17B for Variable Vapor Space				
17A. Volume Expansion Capacity of System (gal)	17B. Number of transfers into system per year			
18. Type of tank (check all that apply):				
III. TANK CONSTRUCTION & OPERATION INFORMA	<b>TION</b> (optional if providing TANKS Summary Sheets)			
19. Tank Shell Construction:				
Riveted Gunite lined Epoxy-coate	ed rivets D Other (describe)			
20A. Shell Color 20B. Roof Colo	or 20C. Year Last Painted			
21. Shell Condition (if metal and unlined): ☑ No Rust □ Light Rust □ Dense Rust □ Not applicable				
22A. Is the tank heated? □ YES				
22B. If YES, provide the operating temperature (°F)				
22C. If YES, please describe how heat is provided to tank.				
23. Operating Pressure Range (psig): atmospheric				
24. Complete the following section for Vertical Fixed Roof Tanks Does Not Apply				
24A. For dome roof, provide roof radius (ft) 13				
24B. For cone roof, provide slope (ft/ft)				
25. Complete the following section for <b>Floating Roof</b>	Tanks 🛛 Does Not Apply			
<ul><li>25A. Year Internal Floaters Installed:</li><li>25B. Primary Seal Type: □ Metallic (Mechanic</li></ul>	al) Shoe Seal 🛛 Liquid Mounted Resilient Seal			
(check one)				
25C. Is the Floating Roof equipped with a Seconda	ry Seal?□ YES □ NO			
25D. If YES, how is the secondary seal mounted? (	check one) 🗆 Shoe 🗆 Rim 🔲 Other (describe):			
25E. Is the Floating Roof equipped with a weather	shield?  YES  NO			

25F. Describe deck fittings; indicate the number of each type of fitting:			
ACCESS HATCH			5
BOLT COVER, GASKETED:			UNBOLTED COVER, UNGASKETED:
	AUTOMATIC GAU	IGE FLOAT WELL	
BOLT COVER, GASKETED:			UNBOLTED COVER, UNGASKETED:
	<u>:</u>	N WELL	
BUILT-UP COLUMN – SLIDING COVER, GASKETED:		JMN – SLIDING	PIPE COLUMN – FLEXIBLE FABRIC SLEEVE SEAL:
		R WELL	
PIP COLUMN – SLIDING COVER,			- SLIDING COVER, UNGASKETED:
	GAUGE-HATCH	SAMPLE PORT	
SLIDING COVER, GASKETED:			R, UNGASKETED:
ROOF LEG OR HANGER WELL WEIGHTED MECHANICAL WEIGHTED MECHANICAL SAMPLE WELL-SLIT FABRIC SE ACTUATION, GASKETED: (10% OPEN AREA)			
VACUUM BREAKER			
WEIGHTED MECHANICAL ACTUATION, GASKETED: WEIGHTED MECHANICAL ACTUATION, UNGASKETED			
	RIM		
RIM VENT WEIGHTED MECHANICAL ACTUATION GASKETED: WEIGHTED MECHANICAL ACTUATION, UN			IANICAL ACTUATION, UNGASKETED:
	DECK DRAIN (3-I	NCH DIAMETER)	
		90% CLOSED:	
STUB DRAIN			
1-INCH DIAMETER:			
OTHER (DESCRIBE, ATTACH ADDITIONAL PAGES IF NECESSARY)			
OTHER (DEGO			

26. Complete the following section for Internal Floating Roof Tanks 🛛 Does Not Apply			
6A. Deck Type:  Bolted  Welded			
6B. For Bolted decks, provide deck construction:			
26C. Deck seam:			
<ul> <li>Continuous sheet construction 5 feet wide</li> <li>Continuous sheet construction 6 feet wide</li> </ul>			
Continuous sheet construction 7 feet wide			
<ul> <li>Continuous sheet construction 5 × 7.5 feet wide</li> <li>Continuous sheet construction 5 × 12 feet wide</li> </ul>			
□ Other (describe)			
26D. Deck seam length (ft)	26E. Area of deck (ft ² )		
For column supported tanks:	26G. Diameter of each column:		
26F. Number of columns:			
	I f providing TANKS Summary Sheets)		
27. Provide the city and state on which the data in th	s section are based.		
Elkins, West Virginia			
28. Daily Average Ambient Temperature (°F)	49.06		
29. Annual Average Maximum Temperature (°F)	61.15		
30. Annual Average Minimum Temperature (°F)	36.97		
31. Average Wind Speed (miles/hr)6.17			
32. Annual Average Solar Insulation Factor (BTU/(ft ² ·day)) 1,193.89			
33. Atmospheric Pressure (psia)13.73			
V. LIQUID INFORMATION (optional if providing TANKS Summary Sheets)			
34. Average daily temperature range of bulk liquid:			
34A.         Minimum (°F)         20         34B.         Maximum (°F)         80			
35. Average operating pressure range of tank:			
35A. Minimum (psig) atmospheric	35B. Maximum (psig) atmospheric		
36A. Minimum Liquid Surface Temperature (°F)	36B. Corresponding Vapor Pressure (psia)		
20 0.05			
A. Average Liquid Surface Temperature (°F) 37B. Corresponding Vapor Pressure (psia)			
50 38A. Maximum Liquid Surface Temperature (°F)	0.18 38B. Corresponding Vapor Pressure (psia)		
	0.51		
39. Provide the following for <u>each</u> liquid or gas to be stored in tank. Add additional pages if necessary.			
39A. Material Name or Composition Settled s	ludge		
39B. CAS Number			
39C. Liquid Density (lb/gal)			
39D. Liquid Molecular Weight (lb/lb-mole)			
39E. Vapor Molecular Weight (lb/lb-mole)			

Maximum Vapor Pres	ssure						
39F. True (psia)							
39G. Reid (psia) Months Storage per Y	/ear						
39H. From	our	Jar	nuary				
39I. To			ember				
	VI. EMISSIONS AND CONTROL DEVICE DATA (required)						
40. Emission Control	•	ny as apply):	🗆 Does No	ot Apply			
□ Carbon Adsorption ¹							
□ Condenser ¹							
Conservation \	/ent (psig)						
Vacuum S	-		Pressure Se	etting			
Emergency Re							
Inert Gas Blan							
□ Insulation of T							
	· · ·						
□ Refrigeration o							
Rupture Disc (							
	rator ¹ (Thermal Oxidiz	zer)					
Other ¹ (describ	pe): opriate Air Pollution C	Control Davi	oo Shaat				
					e englisetien)		
41. Expected Emissic	·				e application).		
Material Name & CAS No.	Breathing Loss (lb/hr)	Workin Amount	g Loss Units	Annual Loss (lb/yr)	Estimation Method ¹		
VOCs		Amount	Onits	552.17			
					-		
Ammonia				226.79	_		
Benzene				2.90			
Ethylbenzene				0.11			
Toluene		3.23 O, WATER9					
Xylenes				0.23			
Carbon dioxide				17,687			
					1		
					-		

Provide the following information for <u>each</u> new or modified bulk liquid storage tank as shown on the *Equipment List Form* and other parts of this application. A tank is considered modified if the material to be stored in the tank is different from the existing stored liquid.

IF USING US EPA'S TANKS EMISSION ESTIMATION PROGRAM (AVAILABLE AT <u>www.epa.gov/tnn/tanks.html</u>), APPLICANT MAY ATTACH THE SUMMARY SHEETS IN LIEU OF COMPLETING SECTIONS III, IV, & V OF THIS FORM. HOWEVER, SECTIONS I, II, AND VI OF THIS FORM MUST BE COMPLETED. US EPA'S AP-42, SECTION 7.1, "ORGANIC LIQUID STORAGE TANKS," MAY ALSO BE USED TO ESTIMATE VOC AND HAP EMISSIONS (<u>http://www.epa.gov/tnn/chief/</u>).

#### I. GENERAL INFORMATION (required)

1. Bulk Storage Area Name	2. Tank Name	
Pre-Treatment	Thermal Feed Tank	
3. TankEquipment Identification No. (as assigned on Equipment List Form)	Equipment List Form)	
TK-2040	4E	
5. Date of Commencement of Construction (for existing	ig tanks)	
	New Stored Material 🛛 🛛 Other Tank Modification	
7. Description of Tank Modification (if applicable)		
Slight change in emissions/throughput due to process cha	nge.	
7A. Does the tank have more than one mode of opera (e.g. Is there more than one product stored in the		
	red by this application (Note: A separate form must be	
completed for each mode).		
	emissions, any work practice standards (e.g. production	
variation, etc.):		
None		
II. TANK INFORM	ATION (required)	
8. Design Capacity (specify barrels or gallons). Use	the internal cross-sectional area multiplied by internal	
height.		
	000 gallons	
9A. Tank Internal Diameter (ft) 9B. Tank Internal Height (or Length) (ft)		
62	62	
10A. Maximum Liquid Height (ft)	10B. Average Liquid Height (ft)	
54	54	
11A. Maximum Vapor Space Height (ft)	11B. Average Vapor Space Height (ft)	
8	8	
12. Nominal Capacity (specify barrels or gallons). Thisi liquid levels and overflow valve heights.	salso known as "working volume" and considers design	

1,240,000 gallons

13A. Maximum annual throughput (gal/yr)	13B. Maximum daily throughput (gal/day)			
994,960,800	3,189,600			
14. Number of Turnovers per year (annual net throughput/maximum tank liquid volume) 802				
15. Maximum tank fill rate (gal/min) 2,215				
16. Tank fill method	Splash 🛛 Bottom Loading			
17. Complete 17A and 17B for Variable Vapor Space				
17A. Volume Expansion Capacity of System (gal)	17B. Number of transfers into system per year			
18. Type of tank (check all that apply):         ☑ Fixed Roof X verticalhorizontalflat roofcone roof dome roofother (describe)         □ External Floating Roofpontoon roofdouble deck roof         □ Domed External (or Covered) Floating Roof         □ Internal Floating Roofvertical column supportself-supporting         □ Variable Vapor Spacelifter roofdiaphragm         □ Pressurizedsphericalcylindrical				
Other (describe)				
	ATION (optional if providing TANKS Summary Sheets)			
19. Tank Shell Construction: ☑ Riveted  ☐ Gunite lined  ☐ Epoxy-coate	ed rivets 🔲 Other (describe)			
20A. Shell Color 20B. Roof Col				
21. Shell Condition (if metal and unlined):				
☑ No Rust       □ Light Rust       □ Dense Rust       □ Not applicable         22A.       Is the tank heated?       □ YES       ☑ NO				
22B. If YES, provide the operating temperature (°F)				
22C. If YES, please describe how heat is provided to tank.				
<ul> <li>23. Operating Pressure Range (psig): atmospheric</li> <li>24. Complete the following section for Vertical Fixed Roof Tanks Does Not Apply</li> </ul>				
<ul> <li>24. Complete the following section for Vertical Fixed Roof Tanks Does Not Apply</li> <li>24A. For dome roof, provide roof radius (ft) 31</li> </ul>				
24B. For cone roof, provide sope (ft/ft)				
25. Complete the following section for <b>Floating Roof Tanks</b> IDoes Not Apply				
25A. Year Internal Floaters Installed:				
25B. Primary Seal Type: ☐ Metallic (Mechanic (check one) ☐ Vapor Mounted Re	,			
25C. Is the Floating Roof equipped with a Seconda	Iry Seal? YES NO			
25D. If YES, how is the secondary seal mounted? (	(checkone) Choe Rim Other (describe):			
25E. Is the Floating Roof equipped with a weather	shield? I YES I NO			

25F. Describe deck fittings; indicate the number of each type of fitting:			
ACCESS HATCH			
BOLT COVER, GASKETED:			UNBOLTED COVER, UNGASKETED:
	AUTOMATIC GAL	JGE FLOAT WELL	
BOLT COVER, GASKETED:			UNBOLTED COVER, UNGASKETED:
		N WELL	:
		JMN – SLIDING	PIPE COLUMN – FLEXIBLE FABRIC SLEEVE SEAL:
		R WELL	:
PIP COLUMN – SLIDING COVER, (			- SLIDING COVER, UNGASKETED:
	GAUGE-HATCH	SAMPLE PORT	
SLIDING COVER, GASKETED:			R, UNGASKETED:
ROOF LEG OR HANGER WELL WEIGHTED MECHANICAL WEIGHTED MECHANICAL SAMPLE WELL-SLIT FABRIC S ACTUATION, GASKETED: (10% OPEN AREA)			
VACUUM BREAKER WEIGHTED MECHANICAL ACTUATION, GASKETED: WEIGHTED MECHANICAL ACTUATION, UNGASKETED			
	DIM		
RIM VENT WEIGHTED MECHANICAL ACTUATION GASKETED: WEIGHTED			IANICAL ACTUATION, UNGASKETED:
	DECK DRAIN (3-I	NCH DIAMETER)	
		90% CLOSED:	
STUB DRAIN			
1-INCH DIAMETER:			
OTHER (DESCRIBE, ATTACH ADDITIONAL PAGES IF NECESSARY)			

26. Complete the following section for Internal Floating Roof Tanks 🛛 Does Not Apply				
6A. Deck Type: 🛛 Bolted 🗌 Welded				
B. For Bolted decks, provide deck construction:				
26C. Deck seam:				
<ul> <li>Continuous sheet construction 5 feet wide</li> <li>Continuous sheet construction 6 feet wide</li> </ul>				
Continuous sheet construction 7 feet wide				
□ Continuous sheet construction 5 × 7.5 feet □ Continuous sheet construction 5 × 12 feet				
☐ Other (describe)	wide			
26D. Deck seam length (ft)	26E. Area of deck (ft ² )			
For column supported tanks:	26G. Diameter of each column:			
26F. Number of columns:	onal if providing TANKS Summary Sheets)			
27. Provide the city and state on which the data				
Elkins, West Virginia				
28. Daily Average Ambient Temperature (°F)	49.06			
29. Annual Average Maximum Temperature (°F)	61.15			
30. Annual Average Minimum Temperature (°F)	36.97			
31. Average Wind Speed (miles/hr) 6.17				
32. Annual Average Solar Insulation Factor (BTU/(ft ² ·day)) 1,193.89				
33. Atmospheric Pressure (psia)13.73				
V. LIQUID INFORMATION (optional if providing TANKS Summary Sheets)				
34. Average daily temperature range of bulk liquid:				
34A. Minimum (°F) 40	34B. Maximum (°F) 80			
35. Average operating pressure range of tank				
35A. Minimum (psig) atmospheric	35B. Maximum (psig) atmospheric			
36A. Minimum Liquid Surface Temperature (°	F) 36B. Corresponding Vapor Pressure (psia)			
40	0.13			
37A. Average Liquid Surface Temperature (°F	, , , , , , , , , , , , , , , , , , , ,			
60 38A. Maximum Liquid Surface Temperature (6	0.26 °F) 38B. Corresponding Vapor Pressure (psia)			
	0.51			
	o be stored in tank. Add additional pages if necessary.			
	luent Water			
39B. CAS Number				
39C. Liquid Density (lb/gal)	8.34			
39D. Liquid Molecular Weight (lb/lb-mole)	18			
39E. Vapor Molecular Weight (lb/lb-mole)	ble) 18			

Maximum Vapor Pres	ssure				
39F. True (psia)					
39G. Reid (psia) Months Storage per N	(ear				
39H. From		Jar	nuary		
39I. To			ember		
VI. EMISSIONS AND CONTROL DEVICE DATA (required)					
40. Emission Control		ny as apply):	🗆 Does No	ot Apply	
□ Carbon Adsorption ¹					
Condenser ¹					
Conservation					
Vacuum S	•		Pressure Se	etting	
Emergency Re	u <b>e</b> ,				
□ Inert Gas Blan					
□ Insulation of T					
□ Liquid Absorpt □ Refrigeration of	· ,				
°					
Rupture Disc (	rator ¹ (Thermal Oxidiz	zor)			
□ Other ¹ (describ		201)			
		Control Devi	ce Sheet		
	<ul> <li>¹ Complete appropriate Air Pollution Control Device Sheet.</li> <li>41. Expected Emission Rate (submit Test Data or Calculations here or elsewhere in the application).</li> </ul>				
					e application).
Material Name &			1		
Material Name & CAS No.	Breathing Loss (lb/hr)		ulations he g Loss Units	ere or elsewhere in th Annual Loss (lb/yr)	e application).
	Breathing Loss	Workin	g Loss	Annual Loss	
CAS No.	Breathing Loss	Workin	g Loss	Annual Loss (Ib/yr)	
CAS No. VOCs	Breathing Loss	Workin	g Loss	Annual Loss (lb/yr) 412.01	Estimation Method ¹
CAS No. VOCs Ammonia	Breathing Loss	Workin	g Loss	Annual Loss (lb/yr) 412.01 10.63	
CAS No. VOCs Ammonia Benzene	Breathing Loss	Workin	g Loss	Annual Loss (lb/yr) 412.01 10.63 0.88	Estimation Method ¹
CAS No. VOCs Ammonia Benzene Ethylbenzene	Breathing Loss	Workin	g Loss	Annual Loss (lb/yr) 412.01 10.63 0.88 0.017	Estimation Method ¹
CAS No. VOCs Ammonia Benzene Ethylbenzene Toluene	Breathing Loss	Workin	g Loss	Annual Loss (lb/yr) 412.01 10.63 0.88 0.017 0.56	Estimation Method ¹
CAS No. VOCs Ammonia Benzene Ethylbenzene Toluene Xylenes	Breathing Loss	Workin	g Loss	Annual Loss (lb/yr) 412.01 10.63 0.88 0.017 0.56 0.16	Estimation Method ¹
CAS No. VOCs Ammonia Benzene Ethylbenzene Toluene Xylenes	Breathing Loss	Workin	g Loss	Annual Loss (lb/yr) 412.01 10.63 0.88 0.017 0.56 0.16	Estimation Method ¹
CAS No. VOCs Ammonia Benzene Ethylbenzene Toluene Xylenes	Breathing Loss	Workin	g Loss	Annual Loss (lb/yr) 412.01 10.63 0.88 0.017 0.56 0.16	Estimation Method ¹

Provide the following information for <u>each</u> new or modified bulk liquid storage tank as shown on the *Equipment List Form* and other parts of this application. A tank is considered modified if the material to be stored in the tank is different from the existing stored liquid.

IF USING US EPA'S TANKS EMISSION ESTIMATION PROGRAM (AVAILABLE AT <u>www.epa.gov/tnn/tanks.html</u>), APPLICANT MAY ATTACH THE SUMMARY SHEETS IN LIEU OF COMPLETING SECTIONS III, IV, & V OF THIS FORM. HOWEVER, SECTIONS I, II, AND VI OF THIS FORM MUST BE COMPLETED. US EPA'S AP-42, SECTION 7.1, "ORGANIC LIQUID STORAGE TANKS," MAY ALSO BE USED TO ESTIMATE VOC AND HAP EMISSIONS (<u>http://www.epa.gov/tnn/chief/</u>).

1. Bulk Storage Area Name	2. Tank Name
Pre-Treatment	Stage 1 Sludge Holding Tank
3. TankEquipment Identification No. (as assigned on Equipment List Form)	4. Emission Point Identification No. (as assigned on Equipment List Form)
TK-1120	4E
5. Date of Commencement of Construction (for existing	ng tanks)
	New Stored Material Dother Tank Modification
7. Description of Tank Modification (if applicable)	
7A. Does the tank have more than one mode of opera (e.g. Is there more than one product stored in the	tank?)
7B. If YES, explain and identify which mode is cove completed for each mode).	red by this application (Note: A separate form must be
7C. Provide any limitations on source operation affecting variation, etc.): None	g emissions, any workpractice standards (e.g. production
II. TANK INFORM	IATION (required)
height.	the internal cross-sectional area multiplied by internal 00 gallons
9A. Tank Internal Diameter (ft)	9B. Tank Internal Height (or Length) (ft)
14	24
10A. Maximum Liquid Height (ft)	10B. Average Liquid Height (ft)
18	18
11A. Maximum Vapor Space Height (ft)	11B. Average Vapor Space Height (ft)
6	6
liquid levels and overflow valve heights.	salso known as "working volume" and considers design
20.00	)0 gallons

13A. Maximum annual throughput (gal/yr)	13B. Maximum daily throughput (gal/day)		
28,908,000	288,000		
14. Number of Turnovers per year (annual net throug	hput/maximum tank liquid volume) 1,445		
15. Maximum tank fill rate (gal/min) 200			
16. Tank fill method   Submerged	Splash 🛛 Bottom Loading		
17. Complete 17A and 17B for Variable Vapor Space			
17A. Volume Expansion Capacity of System (gal)	17B. Number of transfers into system per year		
<ul> <li>18. Type of tank (check all that apply):</li> <li> M Fixed Roof X verticalhorizontalflat roofcone roof dome roofother (describe) </li> <li> External Floating Roofpontoon roofdouble deck roof Domed External (or Covered) Floating Roof Internal Floating Roofvertical column supportself-supporting Variable Vapor Space lifter roofdiaphragm Pressurizedsphericalcylindrical Underground Other (describe)</li></ul>			
III. TANK CONSTRUCTION & OPERATION INFORMA	<b>ATION</b> (optional if providing TANKS Summary Sheets)		
19. Tank Shell Construction:			
Riveted 🛛 Gunite lined 🗆 Epoxy-coate	ed rivets D Other (describe)		
20A. Shell Color 20B. Roof Col	or 20C. Year Last Painted		
21. Shell Condition (if metal and unlined): ☑ No Rust  ☐ Light Rust  ☐ Dense F	Rust 🛛 Not applicable		
22A. Is the tank heated?  YES  NO			
22B. If YES, provide the operating temperature (°F	)		
22C. If YES, please describe how heat is provided			
23. Operating Pressure Range (psig): atmosp			
24. Complete the following section for Vertical Fixed	I Roof Tanks Does Not Apply		
24A. For dome roof, provide roof radius (ft) 7			
<ul> <li>24B. For cone roof, provide slope (ft/ft)</li> <li>25. Complete the following section for Floating Roof Tanks</li> <li>Image: Does Not Apply</li> </ul>			
25A. Year Internal Floaters Installed:	Tanks   Image: Does Not Apply		
25B. Primary Seal Type:   Metallic (Mechanic	al) Shoe Seal 🛛 Liquid Mounted Resilient Seal		
(check one)	· ·		
25C. Is the Floating Roof equipped with a Seconda	ry Seal? YES INO		
25D. If YES, how is the secondary seal mounted? (	check one) 🗆 Shoe 🗆 Rim 📄 Other (describe):		
25E. Is the Floating Roof equipped with a weather	shield?  YES NO		

25F. Describe deck fittings; indicate the number of each type of fitting:				
		Б НАТСН	5	
BOLT COVER, GASKETED:	UNBOLTED COVER, GASKETED: UNBOLTED COVER, UNGASKETED:			
	AUTOMATIC GAL	JGE FLOAT WELL		
BOLT COVER, GASKETED:			UNBOLTED COVER, UNGASKETED:	
		N WELL	:	
		JMN – SLIDING	PIPE COLUMN – FLEXIBLE FABRIC SLEEVE SEAL:	
		R WELL	:	
PIP COLUMN – SLIDING COVER, (			- SLIDING COVER, UNGASKETED:	
	GAUGE-HATCH	SAMPLE PORT		
SLIDING COVER, GASKETED:			R, UNGASKETED:	
ROOF LEG OR HANGER WELL WEIGHTED MECHANICAL WEIGHTED MECHANICAL SAMPLE WELL-SLIT FABRIC SE ACTUATION, GASKETED: (10% OPEN AREA)				
WEIGHTED MECHANICAL ACTUA		BREAKER WEIGHTED MECH	IANICAL ACTUATION, UNGASKETED:	
	DIM			
RIM VENT WEIGHTED MECHANICAL ACTUATION GASKETED: WEIGHTED MECHANICAL ACTUATION			IANICAL ACTUATION, UNGASKETED:	
	DECK DRAIN (3-I	NCH DIAMETER)		
OPEN:	•	90% CLOSED:		
STUB DRAIN				
1-INCH DIAMETER:				
OTHER (DESCRIBE, ATTACH ADDITIONAL PAGES IF NECESSARY)				

26. Complete the following section for Internal Floating Roof Tanks 🛛 Does Not Apply			
26A. Deck Type: 🛛 Bolted 🔲 Welded			
26B. For Bolted decks, provide deck construction:	For Bolted decks, provide deck construction:		
26C. Deck seam:			
<ul> <li>Continuous sheet construction 5 feet wide</li> <li>Continuous sheet construction 6 feet wide</li> </ul>			
Continuous sheet construction 7 feet wide			
□ Continuous sheet construction 5 × 7.5 feet wid □ Continuous sheet construction 5 × 12 feet wide			
☐ Other (describe)	5		
	2		
26D. Deck seam length (ft)	26E. Area of deck (ft ² )		
For column supported tanks:	26G. Diameter of each column:		
26F. Number of columns:	 f providing TANKS Summary Sheets)		
27. Provide the city and state on which the data in th			
Elkins, West Virginia			
28. Daily Average Ambient Temperature (°F)	49.06		
29. Annual Average Maximum Temperature (°F)	61.15		
30. Annual Average Minimum Temperature (°F)	36.97		
31. Average Wind Speed (miles/hr)	6.17		
32. Annual Average Solar Insulation Factor (BTU/(ft ² -	day)) 1,193.89		
33. Atmospheric Pressure (psia)	13.73		
V. LIQUID INFORMATION (optional	if providing TANKS Summary Sheets)		
34. Average daily temperature range of bulk liquid:			
34A. Minimum (°F) 40	34B. Maximum (°F) 80		
35. Average operating pressure range of tank:			
35A. Minimum (psig) atmospheric	35B. Maximum (psig) atmospheric		
36A. Minimum Liquid Surface Temperature (°F) 40	36B. Corresponding Vapor Pressure (psia)		
37A. Average Liquid Surface Temperature (°F) 60	37B. Corresponding Vapor Pressure (psia)		
38A. Maximum Liquid Surface Temperature (°F)	38B. Corresponding Vapor Pressure (psia)		
80			
39. Provide the following for <u>each</u> liquid or gas to be			
39A. Material Name or Composition Settled S	Sludge		
39B. CAS Number			
39C. Liquid Density (lb/gal)			
39D. Liquid Molecular Weight (lb/lb-mole)			
39E. Vapor Molecular Weight (lb/lb-mole)			

Maximum Vapor Pres	ssure						
39F. True (psia)							
39G. Reid (psia) Months Storage per N	(ear						
39H. From		Jar	nuary				
39I. To			ember				
	VI. EMISSIONS AND CONTROL DEVICE DATA (required)						
	Devices(checkas man	ny as apply):	🗆 Does No	t Apply			
□ Carbon Adsorption ¹							
Condenser ¹							
Conservation							
Vacuum S	•		Pressure Se	etting			
Emergency Re							
Inert Gas Blan							
□ Insulation of T							
□ Liquid Absorpt □ Refrigeration of	· /						
ů –							
Rupture Disc (	rator ¹ (Thermal Oxidiz	zor)					
□ Other ¹ (describ	•						
	opriate Air Pollution C	Control Devi	ce Sheet				
	on Rate (submit Test D			re or elsewhere in th	e application).		
Material Name &	Breathing Loss	Workin		Annual Loss			
CAS No.	(lb/hr)	Amount	Units	(lb/yr)	Estimation Method ¹		
VOCs				165.47			
Ammonia				53.08			
Benzene				0.95			
Ethylbenzene				0.028	O, WATER9		
Toluene				0.92			
Xylenes				0.048	-		
Carbon dioxide		11,208					
					]		
					-		

Provide the following information for <u>each</u> new or modified bulk liquid storage tank as shown on the *Equipment List Form* and other parts of this application. A tank is considered modified if the material to be stored in the tank is different from the existing stored liquid.

IF USING US EPA'S TANKS EMISSION ESTIMATION PROGRAM (AVAILABLE AT <u>www.epa.gov/tnn/tanks.html</u>), APPLICANT MAY ATTACH THE SUMMARY SHEETS IN LIEU OF COMPLETING SECTIONS III, IV, & V OF THIS FORM. HOWEVER, SECTIONS I, II, AND VI OF THIS FORM MUST BE COMPLETED. US EPA'S AP-42, SECTION 7.1, "ORGANIC LIQUID STORAGE TANKS," MAY ALSO BE USED TO ESTIMATE VOC AND HAP EMISSIONS (<u>http://www.epa.gov/tnn/chief/</u>).

#### I. GENERAL INFORMATION (required)

1. Bulk Storage Area Name	2. Tank Name
Pre-Treatment	Stage 1 Reaction Tanks A and B
3. TankEquipment Identification No. (as assigned on Equipment List Form)	Equipment List Form)
TK-1105A and TK-1105B	4E
5. Date of Commencement of Construction (for existing	ng tanks)
6. Type of change 🛛 New Construction 🛛 I	New Stored Material Dother Tank Modification
7. Description of Tank Modification (if applicable)	
7A. Does the tank have more than one mode of opera (e.g. Is there more than one product stored in the	
7B. If YES, explain and identify which mode is cove completed for each mode).	red by this application (Note: A separate form must be
7C. Provide any limitations on source operation affecting variation, etc.):	gemissions, any workpractice standards (e.g. production
None	
II. TANK INFORM	IATION (required)
height.	the internal cross-sectional area multiplied by internal
	gallonseach
9A. Tank Internal Diameter (ft)	9B. Tank Internal Height (or Length) (ft)
14	28
10A. Maximum Liquid Height (ft)	10B. Average Liquid Height (ft)
26	26
11A. Maximum Vapor Space Height (ft)	11B. Average Vapor Space Height (ft)
2	2

12. Nominal Capacity (specify barrels or gallons). This is also known as "working volume" and considers design liquid levels and overflow valve heights. 30,000 gallons

13A. Maximum annual throughput (gal/yr)	13B. Maximum daily throughput (gal/day)			
964,476,000 for both	3,168,000 for both			
14. Number of Turnovers per year (annual net through				
	)75 each			
15. Maximum tank fill rate (gal/min) 2200				
16. Tankfill method  Submerged	Splash 🛛 Bottom Loading			
17. Complete 17A and 17B for Variable Vapor Space				
17A. Volume Expansion Capacity of System (gal)	17B. Number of transfers into system per year			
<ul> <li>18. Type of tank (check all that apply):</li> <li>☑ Fixed Roof X vertical horizontal other (describe)</li> <li>□ External Floating Roof pontoon roof</li> <li>□ Domed External (or Covered) Floating Roof</li> </ul>				
<ul> <li>Internal Floating Roof vertical column</li> <li>Variable Vapor Space lifter roof</li> <li>Pressurized spherical cylindric</li> <li>Underground</li> <li>Other (describe)</li> </ul>	diaphragm			
III. TANK CONSTRUCTION & OPERATION INFORMA	<b>TION</b> (optional if providing TANKS Summary Sheets)			
19. Tank Shell Construction:				
☐ Riveted ☐ Gunite lined ☐ Epoxy-coate				
20A. Shell Color 20B. Roof Colo	or 20C. Year Last Painted			
21. Shell Condition (if metal and unlined): ☑ No Rust □ Light Rust □ Dense R	Rust 🔲 Not applicable			
22A. Is the tank heated? ☐ YES				
22B. If YES, provide the operating temperature (°F	)			
22C. If YES, please describe how heat is provided	to tank.			
23. Operating Pressure Range (psig): atmosp	heric			
24. Complete the following section for Vertical Fixed	Roof Tanks Does Not Apply			
24A. For dome roof, provide roof radius (ft) 7	24A. For dome roof, provide roof radius (ft) 7			
24B. For cone roof, provide slope (ft/ft)				
25. Complete the following section for Floating Roof	TanksImage: Does Not Apply			
25A. Year Internal Floaters Installed:				
25B. Primary Seal Type: ☐ Metallic (Mechanica (check one) ☐ Vapor Mounted Res				
25C. Is the Floating Roof equipped with a Seconda	ry Seal?□ YES □ NO			
25D. If YES, how is the secondary seal mounted? (	check one) 🗆 Shoe 🗆 Rim 🔲 Other (describe):			
25E. Is the Floating Roof equipped with a weather	shield? 🗆 YES 🛛 NO			

25F. Describe deck fittings; indicate the number of each type of fitting:					
		S HATCH	-		
BOLT COVER, GASKETED:	UNBOLTED COVER, GASKETED: UNBOLTED COVER, UNGASKETED:				
	AUTOMATIC GAL	IGE FLOAT WELL			
BOLT COVER, GASKETED:			UNBOLTED COVER, UNGASKETED:		
		N WELL	:		
		JMN – SLIDING	PIPE COLUMN – FLEXIBLE FABRIC SLEEVE SEAL:		
		R WELL			
PIP COLUMN – SLIDING COVER,			- SLIDING COVER, UNGASKETED:		
	GAUGE-HATCH	SAMPLE PORT			
SLIDING COVER, GASKETED:			R, UNGASKETED:		
ROOF LEG OR HANGER WELL WEIGHTED MECHANICAL WEIGHTED MECHANICAL SAMPLE WELL-SLIT FABRIC SE ACTUATION, GASKETED: (10% OPEN AREA)					
VACUUM BREAKER					
WEIGHTED MECHANICAL ACTUA	FION, GASKETED:	WEIGHTED MECH	IANICAL ACTUATION, UNGASKETED:		
	RIM				
RIM VENT WEIGHTED MECHANICAL ACTUATION GASKETED: WEIGHTED MECHANICAL ACTUATION, UNGAS			IANICAL ACTUATION, UNGASKETED:		
	DECK DRAIN (3-I	NCH DIAMETER)			
OPEN:	,	90% CLOSED:			
STUB DRAIN					
1-INCH DIAMETER:	0102	2.0			
	OTHER (DESCRIBE, ATTACH ADDITIONAL PAGES IF NECESSARY)				
OTTER (DEOCK					

26. Complete the following section for Internal Floating Roof Tanks 🛛 Does Not Apply				
26A. Deck Type:  Bolted  Welded				
26B. For Bolted decks, provide deck constru	26B. For Bolted decks, provide deck construction:			
26C. Deck seam:				
□ Continuous sheet construction 5 feet w □ Continuous sheet construction 6 feet w				
□ Continuous sheet construction 7 feet w	vide			
□ Continuous sheet construction 5 × 7.5 □ Continuous sheet construction 5 × 12 f				
□ Other (describe)				
		Area of da	al (14)	
26D. Deck seam length (ft) For column supported tanks:	26E. 26G.	Area of de	of each colum	n:
26F. Number of columns:	20G.	Diameter	or each corum	n.
IV. SITE INFORMANTION (0	ptional if provid	g TANKS	Summary She	ets)
27. Provide the city and state on which the da		-		,
Elkins, West Virginia				
28. Daily Average Ambient Temperature (°F)		19.06		
29. Annual Average Maximum Temperature	(°F)	51.15		
30. Annual Average Minimum Temperature	(°F)	36.97		
31. Average Wind Speed (miles/hr)		5.17		
32. Annual Average Solar Insulation Factor (	BTU/(ft²·day))	,193.89		
33. Atmospheric Pressure (psia)		3.73		
V. LIQUID INFORMATION (o	ptional if provid	ng TANKS	Summary She	eets)
34. Average daily temperature range of bulk li	quid:			
34A. Minimum (°F) 40	34B.	Maximum	(°F) 80	
35. Average operating pressure range of tank	2			
35A. Minimum (psig) atmospheric	35B.	Maximum	(psig) atmos	pheric
36A. Minimum Liquid Surface Temperatur	re (°F) 36B.	Correspon	ding Vapor Pr	essure (psia)
40 0.13				
			essure (psia)	
				accura (noia)
38A. Maximum Liquid Surface Temperatu 80				essure (psra)
39. Provide the following for <u>each</u> liquid or gas to be stored in tank. Add additional pages if necessary.				
39A. Material Name or Composition	Stage 1 feed			ĺ
39B. CAS Number				
39C. Liquid Density (lb/gal)	8.34			
39D. Liquid Molecular Weight (lb/lb-mole)	ecular Weight (lb/lb-mole) 18			
E. Vapor Molecular Weight (Ib/Ib-mole) 18				

Maximum Vapor Pres 39F. True (psia)	ssure					
39G. Reid (psia)						
Months Storage per Y	/ear					
39H. From		Jar	nuary			
39I. To			ember			
				E DATA (required)		
40. Emission Control		ny as apply):	Does No	ot Apply		
Carbon Adsorption ¹						
			D	- 11		
	0		Pressure S	etting		
□ Emergency Re	u <b>e</b> ,					
□ Insulation of T						
Liquid Absorpt						
□ Refrigeration of	· · · ·					
□ Rupture Disc (						
	rator ¹ (Thermal Oxidiz	zer)				
□ Other ¹ (describ	,	- /				
	priate Air Pollution C	Control Devi	ce Sheet.			
41. Expected Emissic	on Rate (submit Test [	Data or Calc	ulationshe	ere or elsewhere in th	ne application).	
Material Name &	Breathing Loss	Workin	g Loss	Annual Loss	Estimation Method ¹	
CAS No.	(lb/hr)	Amount	Units	(lb/yr)	Estimation Method	
VOCs				175.76		
Ammonia				57.19		
Benzene				1.36	O, WATER9	
Ethylbenzene				0.030	Emissions for both tanks	
Toluene				1.08		
Xylenes				0.045		
Carbon dioxide						
					1	

Provide the following information for <u>each</u> new or modified bulk liquid storage tank as shown on the *Equipment List Form* and other parts of this application. A tank is considered modified if the material to be stored in the tank is different from the existing stored liquid.

IF USING US EPA'S TANKS EMISSION ESTIMATION PROGRAM (AVAILABLE AT <u>www.epa.gov/tnn/tanks.html</u>), APPLICANT MAY ATTACH THE SUMMARY SHEETS IN LIEU OF COMPLETING SECTIONS III, IV, & V OF THIS FORM. HOWEVER, SECTIONS I, II, AND VI OF THIS FORM MUST BE COMPLETED. US EPA'S AP-42, SECTION 7.1, "ORGANIC LIQUID STORAGE TANKS," MAY ALSO BE USED TO ESTIMATE VOC AND HAP EMISSIONS (<u>http://www.epa.gov/tnn/chief/</u>).

1. Bulk Storage Area Name	2.	. Tank Name
Pre-Treatment		Stage 1 Clarifier Pump Tank
3. TankEquipment Identification Equipment List Form)	No. (as assigned on 4.	. Emission Point Identification No. (as assigned on Equipment List Form)
TK-1115		4E
5. Date of Commencement of Co	nstruction (for existing t	tanks)
6. Type of change 🛛 New Co		w Stored Material D Other Tank Modification
7. Description of Tank Modificat	ion (if applicable)	
7A. Does the tank have more than (e.g. Is there more than one p	roduct stored in the tan	nk?)
7B. If YES, explain and identify completed for each mode).	which mode is coverec	d by this application (Note: A separate form must be
7C. Provide any limitations on sour variation, etc.): None	ce operation affecting er	missions, any work practice standards (e.g. production
	II. TANK INFORMAT	TION (required)
<ol> <li>Design Capacity (specify barr height.</li> </ol>	els or gallons). Use the 18,000 g	e internal cross-sectional area multiplied by internal gallons
9A. Tank Internal Diameter (ft)		B. Tank Internal Height (or Length) (ft)
14		15.5
10A. Maximum Liquid Height (	ft) 10	0B. Average Liquid Height (ft)
8.5		8.5
11A. Maximum Vapor Space H	leight (ft) 1	1B. Average Vapor Space Height (ft)
7		7
12. Nominal Capacity (specify barr liquid levels and overflow val	ve heights.	also known as "working volume" and considers design
	10,000 g	gallons

13A. Maximum annual throughput (gal/yr)	13B. Maximum daily throughput (gal/day)			
969,206,400	3,168,000			
<ol> <li>Number of Turnovers per year (annual net throughput/maximum tank liquid volume) 92,920</li> </ol>				
15. Maximum tank fill rate (gal/min) 2,200				
16. Tank fill method   Submerged	Splash 🛛 Bottom Loading			
17. Complete 17A and 17B for Variable Vapor Space				
17A. Volume Expansion Capacity of System (gal)	17B. Number of transfers into system per year			
<ul> <li>18. Type of tank (check all that apply):</li> <li> Fixed Roof X vertical horizontal flat roof cone roof dome roof other (describe) </li> <li> External Floating Roof pontoon roof double deck roof Domed External (or Covered) Floating Roof Internal Floating Roof vertical column support self-supporting Variable Vapor Space lifter roof diaphragm Pressurized spherical cylindrical Underground Other (describe)</li></ul>				
III. TANK CONSTRUCTION & OPERATION INFORMA	<b>TION</b> (optional if providing TANKS Summary Sheets)			
19. Tank Shell Construction: ☑ Riveted  ☐ Gunite lined  ☐ Epoxy-coate	d rivets D Other (describe)			
20A.     Shell Color       20B.     Roof Color				
21. Shell Condition (if metal and unlined):				
No Rust Light Rust Dense R	ust 🔲 Not applicable			
22A. Is the tank heated? ☐ YES				
22B. If YES, provide the operating temperature (°F)				
22C. If YES, please describe how heat is provided t				
23. Operating Pressure Range (psig): atmosp				
<ul><li>24. Complete the following section for Vertical Fixed</li><li>24A. For dome roof, provide roof radius (ft) 7</li></ul>	Roof Tanks Does Not Apply			
24R. For cone roof, provide slope (ft/ft)				
25. Complete the following section for <b>Floating Roof Tanks</b> I Does Not Apply				
25A. Year Internal Floaters Installed:				
25B. Primary Seal Type:  ☐ Metallic (Mechanica	al) Shoe Seal 🛛 Liquid Mounted Resilient Seal			
(check one) 🛛 Vapor Mounted Res	,			
25C. Is the Floating Roof equipped with a Secondar	ry Seal?□ YES □ NO			
25D. If YES, how is the secondary seal mounted? (c	checkone) 🗆 Shoe 🗆 Rim 🗖 Other (describe):			
25E. Is the Floating Roof equipped with a weather	shield? 🗆 YES 🛛 NO			

25F. Describe deck fittings; indicate the number of each type of fitting:				
		Б НАТСН	5	
BOLT COVER, GASKETED:	UNBOLTED COVER, GASKETED: UNBOLTED COVER, UNGASKETED:			
	AUTOMATIC GAL	JGE FLOAT WELL		
BOLT COVER, GASKETED:			UNBOLTED COVER, UNGASKETED:	
		N WELL	:	
		JMN – SLIDING	PIPE COLUMN – FLEXIBLE FABRIC SLEEVE SEAL:	
		R WELL	:	
PIP COLUMN – SLIDING COVER, (			- SLIDING COVER, UNGASKETED:	
	GAUGE-HATCH	SAMPLE PORT		
SLIDING COVER, GASKETED:			R, UNGASKETED:	
ROOF LEG OR HANGER WELL WEIGHTED MECHANICAL WEIGHTED MECHANICAL SAMPLE WELL-SLIT FABRIC SEAL ACTUATION, GASKETED: (10% OPEN AREA)				
VACUUM BREAKER WEIGHTED MECHANICAL ACTUATION, GASKETED: WEIGHTED MECHANICAL ACTUATION, UNGASKETED			IANICAL ACTUATION, UNGASKETED:	
	DIM			
RIM VENT WEIGHTED MECHANICAL ACTUATION GASKETED: WEIGHTED MECHANICAL ACTUATION			IANICAL ACTUATION, UNGASKETED:	
	DECK DRAIN (3-I	NCH DIAMETER)		
		90% CLOSED:		
STUB DRAIN				
1-INCH DIAMETER:				
OTHER (DESCRIBE, ATTACH ADDITIONAL PAGES IF NECESSARY)				

26. Complete the following section for Interna	al Floating R	of Tar	nks 🛛 Does Not Appl	у
26A. Deck Type: 🛛 Bolted 🗌 Wel	ded			
26B. For Bolted decks, provide deck constru	uction:			
26C. Deck seam:				
<ul> <li>Continuous sheet construction 5 feet w</li> <li>Continuous sheet construction 6 feet w</li> </ul>				
Continuous sheet construction 7 feet w	vide			
□ Continuous sheet construction 5 × 7.5 □ Continuous sheet construction 5 × 12 f				
□ Other (describe)				
26D. Deck seam length (ft)	265		ea of deck (ft ² )	
For column supported tanks: 26F. Number of columns:	260	. Di	ameter of each colum	n:
IV. SITE INFORMANTION (o)	ntional if prov	idina	TANKS Summary She	ets)
27. Provide the city and state on which the da				
Elkins, West Virginia				
28. Daily Average Ambient Temperature (°F)		49.	06	
29. Annual Average Maximum Temperature	(°F)	61.1	15	
30. Annual Average Minimum Temperature (	(°F)	36.9	97	
31. Average Wind Speed (miles/hr)		6.17	7	
32. Annual Average Solar Insulation Factor (I	BTU/(ft²⋅day))	1,19	93.89	
33. Atmospheric Pressure (psia)		13.7	73	
V. LIQUID INFORMATION (o	ptional if pro	iding	TANKS Summary She	eets)
34. Average daily temperature range of bulk lie	quid:			
34A. Minimum (°F) 40	34E	. Ma	aximum (°F) 80	
35. Average operating pressure range of tank	:			
35A. Minimum (psig) atmospheric	35E	. Ma	aximum (psig) atmos	pheric
36A. Minimum Liquid Surface Temperatur	re (°F) 36E	. Cc	prresponding Vapor Pr	essure (psia)
40			0.13	
37A. Average Liquid Surface Temperature	(°F) 37E	. Co	prresponding Vapor Pr	essure (psia)
60 38A. Maximum Liquid Surface Temperatur	re (°F) 38E	C	0.26 prresponding Vapor Pro	ocuro (ocio)
			0.51	
39. Provide the following for each liquid or gas to be stored in tank. Add additional pages if necessary.				
39A. Material Name or Composition	Stage 1 Pu	np		ĺ
39B. CAS Number	Water			
39C. Liquid Density (lb/gal)	8.34			
39D. Liquid Molecular Weight (Ib/Ib-mole) 18				
39E. Vapor Molecular Weight (lb/lb-mole)	18			

Maximum Vapor Pres	ssure						
39F. True (psia)							
39G. Reid (psia) Months Storage per N	/ear						
39H. From		Jar	nuary				
39I. To			ember				
	VI. EMISSIONS A	AND CONTR		<b>DATA</b> (required)	-		
40. Emission Control Devices (checkas many as apply): Does Not Apply							
Carbon Adsorption ¹							
Condenser ¹							
Conservation \							
Vacuum S	•		Pressure Se	etting			
Emergency Re							
□ Inert Gas Blan							
□ Insulation of T							
	,						
Rupture Disc (	rator ¹ (Thermal Oxidiz	vor)					
□ Other ¹ (describ		-01)					
	opriate Air Pollution C	ontrol Devi	ce Sheet				
	on Rate (submit Test D			re or elsewhere in th	e application).		
Material Name &	Breathing Loss	Workin		Annual Loss			
CAS No.	(lb/hr)	Amount	Units	(lb/yr)	Estimation Method ¹		
VOCs				306.47			
Ammonia				8.14			
Benzene				0.63			
Ethylbenzene				0.0086	O, WATER9		
Toluene				0.38			
Xylenes				0.099			
Carbon dioxide	ide 66,953						
					1		

Provide the following information for <u>each</u> new or modified bulk liquid storage tank as shown on the *Equipment List Form* and other parts of this application. A tank is considered modified if the material to be stored in the tank is different from the existing stored liquid.

IF USING US EPA'S TANKS EMISSION ESTIMATION PROGRAM (AVAILABLE AT <u>www.epa.gov/tnn/tanks.html</u>), APPLICANT MAY ATTACH THE SUMMARY SHEETS IN LIEU OF COMPLETING SECTIONS III, IV, & V OF THIS FORM. HOWEVER, SECTIONS I, II, AND VI OF THIS FORM MUST BE COMPLETED. US EPA'S AP-42, SECTION 7.1, "ORGANIC LIQUID STORAGE TANKS," MAY ALSO BE USED TO ESTIMATE VOC AND HAP EMISSIONS (<u>http://www.epa.gov/tnn/chief/</u>).

1. Bulk Storage Area Name	2. Tank Name		
Pre-Treatment	Stage 1 Filtrate Tank		
3. TankEquipment Identification No. (as assigned on Equipment List Form)	<ol> <li>Emission Point Identification No. (as assigned on Equipment List Form)</li> </ol>		
TK-1130	4E		
5. Date of Commencement of Construction (for existing	ng tanks)		
	New Stored Material Dother Tank Modification		
7. Description of Tank Modification (if applicable)			
7A. Does the tank have more than one mode of opera (e.g. Is there more than one product stored in the	tank?)		
7B. If YES, explain and identify which mode is cove completed for each mode).	red by this application (Note: A separate form must be		
7C. Provide any limitations on source operation affecting variation, etc.): None	g emissions, any workpractice standards (e.g. production		
II. TANK INFORM	IATION (required)		
height.	the internal cross-sectional area multiplied by internal 0 gallons		
9A. Tank Internal Diameter (ft)	9B. Tank Internal Height (or Length) (ft)		
6	8		
10A. Maximum Liquid Height (ft)	10B. Average Liquid Height (ft)		
5	5		
11A. Maximum Vapor Space Height (ft)	11B. Average Vapor Space Height (ft)		
3	3		
12. Nominal Capacity (specify barrels or gallons). This is also known as "working volume" and considers design liquid levels and overflow valve heights.			
1,00	0 gallons		

13A. Maximum annual throughput (gal/yr)	13B. Maximum daily throughput (gal/day)				
12,088,800	144,000				
14. Number of Turnovers per year (annual net throughput/maximum tankliquid volume) 12089					
15. Maximum tank fill rate (gal/min) 100					
16. Tank fill method   Submerged	Splash 🛛 Bottom Loading				
17. Complete 17A and 17B for Variable Vapor Space					
17A. Volume Expansion Capacity of System (gal)	17B. Number of transfers into system per year				
<ul> <li>18. Type of tank (check all that apply):</li> <li>Image: Tixed Roof X vertical horizontal flat roof cone roof dome roof other (describe)</li> <li>Image: External Floating Roof pontoon roof double deck roof</li> <li>Image: Domed External (or Covered) Floating Roof</li> <li>Internal Floating Roof vertical column support self-supporting</li> <li>Internal Floating Roof lifter roof diaphragm</li> <li>Image: Pressurized spherical cylindrical</li> <li>Inderground</li> </ul>					
	<b>TION</b> (optional if providing TANKS Summary Sheets)				
19. Tank Shell Construction:					
🛛 Riveted 🛛 Gunite lined 🗆 Epoxy-coate	☑ Riveted				
20A. Shell Color 20B. Roof Colo	or 20C. Year Last Painted				
21. Shell Condition (if metal and unlined): ☑ No Rust □ Light Rust □ Dense Rust □ Not applicable					
22A. Is the tank heated? □ YES					
22B. If YES, provide the operating temperature (°F	)				
22C. If YES, please describe how heat is provided	to tank.				
23. Operating Pressure Range (psig): atmosp	heric				
24. Complete the following section for Vertical Fixed	Roof Tanks Does Not Apply				
24A. For dome roof, provide roof radius (ft) 3					
24B. For cone roof, provide slope (ft/ft)					
25. Complete the following section for Floating Roof	Tanks   Image: Does Not Apply				
25A. Year Internal Floaters Installed:					
25B.Primary Seal Type:□Metallic (Mechanic (check one)(check one)□Vapor Mounted Res	,				
25C. Is the Floating Roof equipped with a Seconda	ry Seal?□ YES □ NO				
25D. If YES, how is the secondary seal mounted? (	check one) 🗆 Shoe 🗆 Rim 📄 Other (describe):				
25E. Is the Floating Roof equipped with a weather	shield? 🗆 YES 🛛 NO				

25F. Describe deck fittings; indicate the number of each type of fitting:				
		Б НАТСН	5	
BOLT COVER, GASKETED:	UNBOLTED COVER, GASKETED: UNBOLTED COVER, UNGASKETED:			
	AUTOMATIC GAL	JGE FLOAT WELL		
BOLT COVER, GASKETED:			UNBOLTED COVER, UNGASKETED:	
		N WELL	:	
		JMN – SLIDING	PIPE COLUMN – FLEXIBLE FABRIC SLEEVE SEAL:	
		R WELL	:	
PIP COLUMN – SLIDING COVER, (			- SLIDING COVER, UNGASKETED:	
	GAUGE-HATCH	SAMPLE PORT		
SLIDING COVER, GASKETED:			R, UNGASKETED:	
ROOF LEG OR HANGER WELL WEIGHTED MECHANICAL WEIGHTED MECHANICAL SAMPLE WELL-SLIT FABRIC SEAL ACTUATION, GASKETED: (10% OPEN AREA)				
VACUUM BREAKER WEIGHTED MECHANICAL ACTUATION, GASKETED: WEIGHTED MECHANICAL ACTUATION, UNGASKETED			IANICAL ACTUATION, UNGASKETED:	
	DIM			
RIM VENT WEIGHTED MECHANICAL ACTUATION GASKETED: WEIGHTED MECHANICAL ACTUATION			IANICAL ACTUATION, UNGASKETED:	
	DECK DRAIN (3-I	NCH DIAMETER)		
		90% CLOSED:		
STUB DRAIN				
1-INCH DIAMETER:				
OTHER (DESCRIBE, ATTACH ADDITIONAL PAGES IF NECESSARY)				

26. Complete the following section for Intern	al Floating	Roof Tar	iks 🛛 Does Not Appl	y	
26A. Deck Type: 🛛 Bolted 🗌 We	26A. Deck Type:  Bolted  Welded				
26B. For Bolted decks, provide deck constr	26B. For Bolted decks, provide deck construction:				
26C. Deck seam:					
□ Continuous sheet construction 5 feet v □ Continuous sheet construction 6 feet v					
□ Continuous sheet construction 7 feet v	vide				
□ Continuous sheet construction 5 × 7.5 □ Continuous sheet construction 5 × 12					
☐ Other (describe)	ieet wide				
26D. Deck seam length (ft)			ea of deck (ft ² )		
For column supported tanks:	2	6G. Dia	ameter of each colum	n:	
26F. Number of columns:	ntional if n	roviding 7	TANKS Summary Sha	oto)	
IV. SITE INFORMANTION (or 27. Provide the city and state on which the d			•	etsj	
Elkins, West Virginia			5 54654.		
28. Daily Average Ambient Temperature (°F)	)	49.0	06		
29. Annual Average Maximum Temperature	(°F)	61.1	5		
30. Annual Average Minimum Temperature	(°F)	36.9	7		
31. Average Wind Speed (miles/hr)		6.17	,		
32. Annual Average Solar Insulation Factor (	(BTU/(ft²⋅day	y)) 1,19	3.89		
33. Atmospheric Pressure (psia)		13.7	/3		
V. LIQUID INFORMATION (c	ptional if p	roviding	TANKS Summary She	ets)	
34. Average daily temperature range of bulk li	iquid:				
<b>34A.</b> Minimum (°F) 40	3	4B. Ma	iximum (°F) 80		
35. Average operating pressure range of tank	c				
35A. Minimum (psig) atmospheric	3	5B. Ma	atmos (psig) atmos	pheric	
36A. Minimum Liquid Surface Temperatu	re (°F) 3	6B. Co	rresponding Vapor Pre	essure (psia)	
40			0.13		
37A. Average Liquid Surface Temperature	e (°F) 3	7B. Co	rresponding Vapor Pre	essure (psia)	
60	uro (۹۲) 2		0.26		
38A. Maximum Liquid Surface Temperatu 80					
39. Provide the following for each liquid or gas to be stored in tank. Add additional pages if necessary.					
39A. Material Name or Composition	Stage 1 Filtr				
39B. CAS Number					
39C. Liquid Density (lb/gal)	8.34	4			
39D. Liquid Molecular Weight (Ib/Ib-mole) 18					
39E. Vapor Molecular Weight (lb/lb-mole)		18			

Maximum Vapor Pres 39F. True (psia)	sure					
39F. True (psia) 39G. Reid (psia)						
Months Storage per Y	'ear					
39H. From		Jar	nuary			
39I. To		Dec	ember			
	VI. EMISSIONS A	AND CONTR	OL DEVIC	E DATA (required)		
40. Emission Control Devices (checkas many as apply): Does Not Apply						
□ Carbon Adsorption ¹						
□ Condenser ¹						
Conservation \	/ent (psig)					
Vacuum S	Setting		Pressure Se	etting		
Emergency Re	elief Valve (psig)					
Inert Gas Blan						
Insulation of T						
Liquid Absorpt	· · ·					
Refrigeration of the second						
Rupture Disc (						
	rator ¹ (Thermal Oxidiz	zer)				
□ Other ¹ (describ	,					
	priate Air Pollution C					
41. Expected Emission	on Rate (submit Test E	Data or Calc	ulationshe	ere or elsewhere in the	e application).	
Material Name &	Breathing Loss	Workin	g Loss	Annual Loss	Estimation Method ¹	
CAS No.	(lb/hr)	Amount	Units	(lb/yr)		
VOCs				66.99		
Ammonia				7.56		
Benzene				0.29		
Ethylbenzene					O, WATER9	
Toluene						
Xylenes						
Carbon dioxide 728						
					1	
					4	

Provide the following information for <u>each</u> new or modified bulk liquid storage tank as shown on the *Equipment List Form* and other parts of this application. A tank is considered modified if the material to be stored in the tank is different from the existing stored liquid.

IF USING US EPA'S TANKS EMISSION ESTIMATION PROGRAM (AVAILABLE AT <u>www.epa.gov/tnn/tanks.html</u>), APPLICANT MAY ATTACH THE SUMMARY SHEETS IN LIEU OF COMPLETING SECTIONS III, IV, & V OF THIS FORM. HOWEVER, SECTIONS I, II, AND VI OF THIS FORM MUST BE COMPLETED. US EPA'S AP-42, SECTION 7.1, "ORGANIC LIQUID STORAGE TANKS," MAY ALSO BE USED TO ESTIMATE VOC AND HAP EMISSIONS (<u>http://www.epa.gov/tnn/chief/</u>).

1. Bulk Storage Area Name	2. Tank Name			
Thermal Process	Recovered Water Tank			
<ol> <li>Tank Equipment Identification No. (as assigned on Equipment List Form) TK-2140</li> </ol>	<ul> <li>4. Emission Point Identification No. (as assigned on Equipment List Form)</li> <li>4E</li> </ul>			
5. Date of Commencement of Construction (for existing	tanks)			
6. Type of change 🗌 New Construction 🗌 New Stored Material 🛛 Other Tank Modification				
7. Description of Tank Modification (if applicable) Chang	ge in process – Change in thermal process			
7A. Does the tank have more than one mode of operation (e.g. Is there more than one product stored in the tan				
7B. If YES, explain and identify which mode is covered by this application (Note: A separate form must be completed for each mode).				
7C. Provide any limitations on source operation affecting emissions, any work practice standards (e.g. production variation, etc.): None				
II. TANK INFORM	ATION (required)			
height.	the internal cross-sectional area multiplied by internal 00 gallons			
9A. Tank Internal Diameter (ft)	9B. Tank Internal Height (or Length) (ft)			
~30	~43			
10A. Maximum Liquid Height (ft)	10B. Average Liquid Height (ft)			
~42	~25			
11A. Maximum Vapor Space Height (ft)	11B. Average Vapor Space Height (ft)			
1	18			
<ol> <li>Nominal Capacity (specify barrels or gallons). This is also known as "working volume" and considers desig liquid levels and overflow valve heights.</li> <li>222,000 gallons</li> </ol>				

13A. Maximum annual throughput (gal/yr)	13B. Maximum daily throughput (gal/day)		
8,777,250	1,810,080		
14. Number of Turnovers per year (annual net throughput/maximum tank liquid volume)			
	39.52		
15. Maximum tank fill rate (gal/min) 1,257			
16. Tank fill method Submerged	Splash 🗌 Bottom Loading		
17. Complete 17A and 17B for Variable Vapor Space Ta	nk Systems 🛛 Does Not Apply		
17A. Volume Expansion Capacity of System (gal)	17B. Number of transfers into system per year		
<ul> <li>18. Type of tank (check all that apply):</li> <li> ⊠ Fixed Roof X vertical horizontal other (describe) □ External Floating Roof pontoon roof □ Domed External (or Covered) Floating Roof </li> </ul>			
<ul> <li>Internal Floating Roofvertical column su</li> <li>Variable Vapor Spacelifter roof</li> <li>Pressurizedsphericalcylindrical</li> <li>Underground</li> </ul>	diaphragm		
Other (describe)			
	ATION (optional if providing TANKS Summary Sheets)		
19. Tank Shell Construction:			
Riveted Gunite lined Epoxy-coate	d rivets Other (describe)		
20A. Shell Color 20B. Roof Colo	r 20C. Year Last Painted		
21. Shell Condition (if metal and unlined): ⊠ No Rust □ Light Rust □ Dense Rust □ Not applicable			
22A. Is the tank heated? $\Box$ YES $\boxtimes$ NO			
22B. If YES, provide the operating temperature (°F)			
22C. If YES, please describe how heat is provided to t	ank.		
23. Operating Pressure Range (psig): atmospheric			
24. Complete the following section for Vertical Fixed Ro	of Tanks Does Not Apply		
24A. For dome roof, provide roof radius (ft) 15			
24B. For cone roof, provide slope (ft/ft) NA			
25. Complete the following section for <b>Floating Roof Tanks</b>			
25A. Year Internal Floaters Installed:			
25B.Primary Seal Type:Image: Metallic (Mechanical)(check one)Image: Vapor Mounted Resil			
25C. Is the Floating Roof equipped with a Secondary S	Seal? YES NO		
25D. If YES, how is the secondary seal mounted? (che	eck one) Shoe Rim Other (describe):		
25E. Is the Floating Roof equipped with a weather shield	eld? YES NO		

25F. Describe deck fittings; indicate the number of each type of fitting:					
ACCESS HATCH					
BOLT COVER, GASKETED:	UNBOLTED COVI	ER, GASKETED:	UNBOLTED COVER, UNGASKETED:		
	AUTOMATIC GAL	JGE FLOAT WELL			
BOLT COVER, GASKETED:	UNBOLTED COVI	ER, GASKETED:	UNBOLTED COVER, UNGASKETED:		
	COLUM	N WELL	1		
BUILT-UP COLUMN - SLIDING			PIPE COLUMN – FLEXIBLE		
COVER, GASKETED:	COVER, UNGASH		FABRIC SLEEVE SEAL:		
		R WELL	-		
PIP COLUMN – SLIDING COVER, G			SLIDING COVER, UNGASKETED:		
	AGRETED.		SEIDING COVEN, CNGASKETED.		
	GAUGE-HATCH	SAMPLE PORT			
SLIDING COVER, GASKETED:		SLIDING COVER,	, UNGASKETED:		
		HANGER WELL			
			SAMPLE WELL-SLIT FABRIC SEAL		
ACTUATION, GASKETED:	ACTUATION, UN		(10% OPEN AREA)		
	1				
WEIGHTED MECHANICAL ACTUAT	ION, GASKETED:	WEIGHTED MECH	ANICAL ACTUATION, UNGASKETED:		
	BIM	VENT			
WEIGHTED MECHANICAL ACTUAT			ANICAL ACTUATION. UNGASKETED:		
		1 1 1 1			
	DECK DRAIN (3-I	NCH DIAMETER)			
OPEN:		90% CLOSED:			
		1 1 1 1			
STUB DRAIN					
1-INCH DIAMETER:					
OTHER (DESCRIBE, ATTACH ADDITIONAL PAGES IF NECESSARY)					

26. Complete the following section for Internal	Floating Roof Tanks	🛛 Does Not Apply	
26A. Deck Type: Dolted We	elded		
26B. For Bolted decks, provide deck constru	uction:		
26C. Deck seam:	i d a		
Continuous sheet construction 5 feet w			
Continuous sheet construction 7 feet w			
Continuous sheet construction 5 × 7.5 f			
Other (describe)			
26D. Deck seam length (ft)	26E. Ar	rea of deck (ft ² )	
For column supported tanks:		ameter of each column:	
26F. Number of columns:			
IV. SITE INFORMANTION	(optional if providing	TANKS Summary Sheets)	
27. Provide the city and state on which the dat	a in this section are b	ased.	
Elkins, West Virginia			
28. Daily Average Ambient Temperature (°F)	49.		
	29. Annual Average Maximum Temperature (°F)61.15		
30. Annual Average Minimum Temperature (°F)36.97			
31. Average Wind Speed (miles/hr)6.17			
32. Annual Average Solar Insulation Factor (BTU/(ft ² ·day)) 1,193.89			
33. Atmospheric Pressure (psia)13.73			
V. LIQUID INFORMATION (optional if providing TANKS Summary Sheets)			
34. Average daily temperature range of bulk lice	quid:		
<b>34A.</b> Minimum (°F) 20	34B. M	aximum (°F) 80	
35. Average operating pressure range of tank:			
35A. Minimum (psig) atmospheric	35B. M	aximum (psig) atmospheric	
36A. Minimum Liquid Surface Temperature	(°F) 36B. Co	prresponding Vapor Pressure (psia)	
20	0.		
37A. Average Liquid Surface Temperature (	(°F) 37B. Co	orresponding Vapor Pressure (psia)	
38A. Maximum Liquid Surface Temperature		prresponding Vapor Pressure (psia)	
80	0		
39. Provide the following for each liquid or gas	to be stored in tank.	Add additional pages if necessary.	
39A. Material Name or Composition	Water		
39B. CAS Number			
39C. Liquid Density (lb/gal)	8.34		
39D. Liquid Molecular Weight (lb/lb-mole)	18		
39E. Vapor Molecular Weight (lb/lb-mole)	18		

Maximum Vapor Pressure 39F. True (psia)				
39G. Reid (psia)				
Months Storage per Year				
39H. From		uary		
391. To				
			E DATA (required)	
40. Emission Control Devices (check as ma	iny as apply):		а Арріу	
$\Box \text{ Condenser}^1$				
Conservation Vent (psig)				
Vacuum Setting		Pressure Se	attina	
Emergency Relief Valve (psig)			Sung	
Inert Gas Blanket of				
$\square$ Insulation of Tank with				
Liquid Absorption (scrubber) ¹				
Refrigeration of Tank				
Rupture Disc (psig)				
Vent to Incinerator ¹ (Thermal Oxidize	er)			
Other ¹ (describe):	,			
¹ Complete appropriate Air Pollution Co	ntrol Device S	heet.		
41. Expected Emission Rate (submit Test D	ata or Calcula	ations here	or elsewhere in the	application).
Material Name & Breathing Loss	Working	g Loss	Annual Loss	
CAS No. (lb/hr)	Amount	Units	(lb/yr)	Estimation Method ¹
VOCs as oil			6797.76	
Ammonia			940.824	
				— O, Material Balance

 1  EPA = EPA Emission Factor, MB = Material Balance, SS = Similar Source, ST = Similar Source Test, Throughput Data, O = Other (specify)

Remember to attach emissions calculations, including TANKS Summary Sheets if applicable.

To be used for affected sources other than asphalt plants, foundries, incinerators, indirect heat exchangers, and quarries.

Identification Number (as assigned on *Equipment List Form*): E-2076 (4E)

1. Name or typ	be and model of proposed affected source:
Deaerator Vent	Condenser. Vents to waste gas header and thermal oxidizer.
made to thi	ate sheet(s), furnish a sketch(es) of this affected source. If a modification is to be s source, clearly indicated the change(s). Provide a narrative description of all the affected source which may affect the production of air pollutants.
3. Name(s) ar	nd maximum amount of proposed process material(s) charged per hour:
<b>4</b> No. (2) 20	
4. Name(s) ar	nd maximum amount of proposed material(s) produced per hour:
Vents at 1121 lb	/hr total mass flow to thermal oxidizer
5. Give chemi	cal reactions, if applicable, that will be involved in the generation of air pollutants:

^{*} The identification number which appears here must correspond to the air pollution control device identification number appearing on the *List Form*.

6.	Co	mbustion Data (if application	able):			
	(a) Type and amount in appropriate units of fuel(s) to be burned:					
	(b)	Chemical analysis of pr	oposed fuel(s), exc	luding coal. in	cluding maxim	um percent sulfur
	()	and ash:				
┢	(C)	Theoretical combustion	air requirement (A	CF/unit of fue	l):	
		@		°F and		psia.
<u> </u>						<b>1</b>
	(d)	Percent excess air:				
	(e)	Type and BTU/hr of bu	rners and all other f	iring equipme	ent planned to b	be used:
<u> </u>	(f)	If coal is proposed as a	source of fuel, ider	ntify supplier a	and seams and	give sizing of the
	.,	coal as it will be fired:				
<u> </u>	(a)	Proposod maximum do	sign host input:			× 10 ⁶ BTU/hr.
Ŀ		Proposed maximum de				^ IU DIU/III.
7.		jected operating schedu				
Ho	ours/	Day 24	Days/Week	7	Weeks/Year	52

8.	Projected amount of pollut devices were used:	ants that would be emitted fro	m this affected source if no control
@		°F and	psia
a.	NOx	lb/hr	grains/ACF
b.	SO ₂	lb/hr	grains/ACF
c.	СО	lb/hr	grains/ACF
d.	PM ₁₀	lb/hr	grains/ACF
e.	Hydrocarbons	lb/hr	grains/ACF
f.	VOCs	1.74 lb/hr	grains/ACF
g.	Pb	lb/hr	grains/ACF
h.	Specify other(s)		
	Ammonia	0.67 lb/hr	grains/ACF
		lb/hr	grains/ACF
		lb/hr	grains/ACF
		lb/hr	grains/ACF

- NOTE: (1) An Air Pollution Control Device Sheet must be completed for any air pollution device(s) used to control emissions from this affected source.
  - (2) Complete the Emission Points Data Sheet.

	and reporting in order to demonstrate compliance Please propose testing in order to demonstrate
MONTORING	RECORDREEPING
	7507010
REPORTING	TESTING
PROPOSED TO BE MONITORED IN ORDER TO DEMON PROCESS EQUIPMENT OPERATION/AIR POLLUTION	
<b>RECORDKEEPING.</b> PLEASE DESCRIBE THE PROP MONITORING.	POSED RECORDKEEPING THAT WILL ACCOMPANY THE

**REPORTING.** PLEASE DESCRIBE THE PROPOSED FREQUENCY OF REPORTING OF THE RECORDKEEPING.

**TESTING.** PLEASE DESCRIBE ANY PROPOSED EMISSIONS TESTING FOR THIS PROCESS EQUIPMENT/AIR POLLUTION CONTROL DEVICE.

10. Describe all operating ranges and maintenance procedures required by Manufacturer to maintain warranty

Other Storage Tanks

# Attachment L EMISSIONS UNIT DATA SHEET STORAGE TANKS

Provide the following information for <u>each</u> new or modified bulk liquid storage tank as shown on the *Equipment List Form* and other parts of this application. A tank is considered modified if the material to be stored in the tank is different from the existing stored liquid.

IF USING US EPA'S TANKS EMISSION ESTIMATION PROGRAM (AVAILABLE AT <u>www.epa.gov/tnn/tanks.html</u>), APPLICANT MAY ATTACH THE SUMMARY SHEETS IN LIEU OF COMPLETING SECTIONS III, IV, & V OF THIS FORM. HOWEVER, SECTIONS I, II, AND VI OF THIS FORM MUST BE COMPLETED. US EPA'S AP-42, SECTION 7.1, "ORGANIC LIQUID STORAGE TANKS," MAY ALSO BE USED TO ESTIMATE VOC AND HAP EMISSIONS (<u>http://www.epa.gov/tnn/chief/</u>).

#### I. GENERAL INFORMATION (required)

1. Bulk Storage Area Name	2. Tank Name	
Chemical Feed Storage	Methanol Bulk Storage Tank	
<ol> <li>Tank Equipment Identification No. (as assigned on Equipment List Form) TK-4115</li> </ol>	<ol> <li>Emission Point Identification No. (as assigned on Equipment List Form) 26E</li> </ol>	
5. Date of Commencement of Construction (for existing	tanks)	
6. Type of change I New Construction I	New Stored Material 🛛 🛛 Other Tank Modification	
<ol> <li>Description of Tank Modification (if applicable) Change in tank throughput</li> </ol>		
7A. Does the tank have more than one mode of operation (e.g. Is there more than one product stored in the tan	k?)	
7B. If YES, explain and identify which mode is covere completed for each mode).	ed by this application (Note: A separate form must be	
7C. Provide any limitations on source operation affecting variation, etc.): None	emissions, any work practice standards (e.g. production	
II. TANK INFORM	ATION (required)	
height.	the internal cross-sectional area multiplied by internal 0 gallons	
9A. Tank Internal Diameter (ft)	9B. Tank Internal Height (or Length) (ft)	
8	22	
10A. Maximum Liquid Height (ft)	10B. Average Liquid Height (ft)	
8	8	
11A. Maximum Vapor Space Height (ft)	11B. Average Vapor Space Height (ft)	
0.5	0.5	
liquid levels and overflow valve heights.	is also known as "working volume" and considers design 0 gallons	

13A. Maximum annual throughput (gal/yr)	13B. Maximum daily throughput (gal/day)		
274,188	2,054		
14. Number of Turnovers per year (annual net throughput/maximum tank liquid volume)			
	34		
15. Maximum tank fill rate (gal/min)			
16. Tank fill method Submerged	Splash 🗌 Bottom Loading		
17. Complete 17A and 17B for Variable Vapor Space Ta	nk Systems 🛛 Does Not Apply		
17A. Volume Expansion Capacity of System (gal)	17B. Number of transfers into system per year		
<ul> <li>18. Type of tank (check all that apply):</li> <li> ○ Fixed Roof vertical X horizontal other (describe) ○ External Floating Roof pontoon roof ○ Domed External (or Covered) Floating Roof </li> </ul>			
<ul> <li>Internal Floating Roof vertical column su</li> <li>Variable Vapor Space lifter roof</li> <li>Pressurized spherical cylindrical</li> <li>Underground</li> <li>Other (describe)</li> </ul>	diaphragm		
	ATION (optional if providing TANKS Summary Sheets)		
19. Tank Shell Construction:			
Riveted Gunite lined Epoxy-coated	d rivets 🛛 Other (describe)		
20A. Shell Color 20B. Roof Colo	r 20C. Year Last Painted		
21. Shell Condition (if metal and unlined):			
🗌 🛛 No Rust 🔤 Light Rust 🔄 Dense R	ust 🗌 Not applicable		
22A. Is the tank heated? $\Box$ YES $\boxtimes$ NO			
22B. If YES, provide the operating temperature (°F)			
22C. If YES, please describe how heat is provided to t	ank.		
23. Operating Pressure Range (psig): to			
24. Complete the following section for Vertical Fixed Ro	of Tanks 🛛 Does Not Apply		
24A. For dome roof, provide roof radius (ft)			
24B. For cone roof, provide slope (ft/ft)			
25. Complete the following section for Floating Roof Tail	nks 🛛 Does Not Apply		
25A. Year Internal Floaters Installed:			
25B.Primary Seal Type:Image: Metallic (Mechanical)(check one)Image: Vapor Mounted Resil			
25C. Is the Floating Roof equipped with a Secondary S	Seal? YES NO		
25D. If YES, how is the secondary seal mounted? (che	eck one) Shoe Rim Other (describe):		
25E. Is the Floating Roof equipped with a weather shield	eld? YES NO		

25F. Describe deck fittings; indicat	te the number of eac	ch type of fitting:	
	ACCESS	S НАТСН	
BOLT COVER, GASKETED:	UNBOLTED COVI	ER, GASKETED:	UNBOLTED COVER, UNGASKETED:
	AUTOMATIC GAL	JGE FLOAT WELL	
BOLT COVER, GASKETED:	UNBOLTED COVI	ER, GASKETED:	UNBOLTED COVER, UNGASKETED:
	COLUM	N WELL	1
BUILT-UP COLUMN - SLIDING			PIPE COLUMN – FLEXIBLE
COVER, GASKETED:	COVER, UNGASH		FABRIC SLEEVE SEAL:
		R WELL	-
PIP COLUMN – SLIDING COVER, G			SLIDING COVER, UNGASKETED:
	AGRETED.		SEIDING COVEN, CNGASKETED.
	GAUGE-HATCH	SAMPLE PORT	
SLIDING COVER, GASKETED:		SLIDING COVER,	, UNGASKETED:
		HANGER WELL	
			SAMPLE WELL-SLIT FABRIC SEAL
ACTUATION, GASKETED:	ACTUATION, UN		(10% OPEN AREA)
	1		
		BREAKER	
WEIGHTED MECHANICAL ACTUATION, GASKETED:		WEIGHTED MECH	ANICAL ACTUATION, UNGASKETED:
	BIM	VENT	
WEIGHTED MECHANICAL ACTUAT			ANICAL ACTUATION. UNGASKETED:
		1 1 1 1	
	DECK DRAIN (3-I	NCH DIAMETER)	
OPEN:		90% CLOSED:	
		1 1 1 1	
		DRAIN	
1-INCH DIAMETER:	0100		
OTHER (DESCI	RIBE, ATTACH ADI	DITIONAL PAGES I	IF NECESSARY)

26. Complete the following section for Internal F	Floating Roof Tanks 🛛 🖾 Does Not Apply			
26A. Deck Type: Deck Type: We	elded			
26B. For Bolted decks, provide deck constru-	iction:			
26C. Deck seam:				
Continuous sheet construction 5 feet wid				
Continuous sheet construction 7 feet with	de			
Continuous sheet construction 5 × 7.5 fe				
Other (describe)				
00D Dools occur longth (ft)				
26D. Deck seam length (ft) For column supported tanks:	26E.       Area of deck (ft²)         26G.       Diameter of each column:			
26F. Number of columns:				
	(optional if providing TANKS Summary Sheets)			
27. Provide the city and state on which the data				
28. Daily Average Ambient Temperature (°F)				
29. Annual Average Maximum Temperature (°F	=)			
30. Annual Average Minimum Temperature (°F)				
31. Average Wind Speed (miles/hr)				
32. Annual Average Solar Insulation Factor (BTU/(ft ² ·day))				
33. Atmospheric Pressure (psia)				
V. LIQUID INFORMATION	(optional if providing TANKS Summary Sheets)			
34. Average daily temperature range of bulk liquid	uid:			
34A. Minimum (°F)	34B. Maximum (°F)			
35. Average operating pressure range of tank:				
35A. Minimum (psig)	35B. Maximum (psig)			
36A. Minimum Liquid Surface Temperature (	(°F) 36B. Corresponding Vapor Pressure (psia)			
37A. Average Liquid Surface Temperature (°	°F) 37B. Corresponding Vapor Pressure (psia)			
38A. Maximum Liquid Surface Temperature	(°F) 38B. Corresponding Vapor Pressure (psia)			
39. Provide the following for each liquid or gas	to be stored in tank. Add additional pages if necessary.			
39A. Material Name or Composition	Methanol			
39B. CAS Number				
39C. Liquid Density (lb/gal)				
39D. Liquid Molecular Weight (lb/lb-mole)				
39E. Vapor Molecular Weight (lb/lb-mole)				

	sure				
39F. True (psia)					
<u>39G.</u> Reid (psia) Months Storage per Yo	ear				
39H. From		Jan	uary		
39I. To			ember		
	VI. EMISSIONS A		OL DEVICI	E DATA (required)	
40. Emission Control I	Devices (check as man	y as apply):	🛛 Does No	ot Apply	
Carbon Adsorp	otion ¹				
Condenser ¹					
Conservation V	/ent (psig)				
Vacuum S	Setting		Pressure Se	etting	
Emergency Re	lief Valve (psig)				
Inert Gas Blank	ket of				
Insulation of Ta	ank with				
🗌 Liquid Absorpti	on (scrubber)1				
Refrigeration o					
Rupture Disc (p					
	ator ¹ (Thermal Oxidizer	)			
Other ¹ (describ	,	/			
•	oriate Air Pollution Con	trol Device S	Sheet.		
	n Rate (submit Test Da			or elsewhere in the ap	plication).
Material Name &	Breathing Loss	Workin		Annual Loss	
CAS No.					
UA3 NU.	(lb/hr)	Amount	Units	(lb/yr)	Estimation Method ¹
VOC	(Ib/hr) 0.024	<b>Amount</b> 0.042	Units lb/hr	(lb/yr) 492.82	EPA – TANKS
VOC	0.024	0.042	lb/hr	492.82	EPA – TANKS
VOC	0.024	0.042	lb/hr	492.82	EPA – TANKS
VOC	0.024	0.042	lb/hr	492.82	EPA – TANKS
VOC	0.024	0.042	lb/hr	492.82	EPA – TANKS
VOC	0.024	0.042	lb/hr	492.82	EPA – TANKS
VOC	0.024	0.042	lb/hr	492.82	EPA – TANKS
VOC	0.024	0.042	lb/hr	492.82	EPA – TANKS
VOC	0.024	0.042	lb/hr	492.82	EPA – TANKS
VOC	0.024	0.042	lb/hr	492.82	EPA – TANKS
VOC	0.024	0.042	lb/hr	492.82	EPA – TANKS
VOC	0.024	0.042	lb/hr	492.82	EPA – TANKS

¹ EPA = EPA Emission Factor, MB = Material Balance, SS = Similar Source, ST = Similar Source Test, Throughput Data, O = Other (specify)

Remember to attach emissions calculations, including TANKS Summary Sheets if applicable.

Fuel Conditioning Skid Heaters

To be used for affected sources other than asphalt plants, foundries, incinerators, indirect heat exchangers, and quarries.

Identification Number (as assigned on Equipment List Form): HTFUEL1 (31E)

1. Name or type and model of proposed affected source:
Fuel Conditioning Heater - 2,400,000 Btu/hr
<ol> <li>On a separate sheet(s), furnish a sketch(es) of this affected source. If a modification is to be made to this source, clearly indicated the change(s). Provide a narrative description of all features of the affected source which may affect the production of air pollutants.</li> </ol>
3. Name(s) and maximum amount of proposed process material(s) charged per hour:
Natural Gas as fuel - 2,353 scf/hr
4. Name(s) and maximum amount of proposed material(s) produced per hour:
Heater is used to increase temperature of gas at fuel conditioning skid
5. Give chemical reactions, if applicable, that will be involved in the generation of air pollutants:
Combustion process

* The identification number which appears here must correspond to the air pollution control device identification number appearing on the *List Form*.

6. Combustion Data (if applic	able):			
(a) Type and amount in ap	propriate units of	fuel(s) to be bu	rned:	
Natural gas as fuel - 2,353 scf/hr				
(b) Chemical analysis of p and ash:	roposed fuel(s), ex	cluding coal, in	cluding maxim	um percent sulfur
Expected 1200 - 1285 Btu/scf gas; however, the standard value of 1020 Btu/scf was used in the emission calculations to be conservative				
(c) Theoretical combustion	n air requirement (	ACF/unit of fue	I):	
@		°F and		psia.
(d) Percent excess air:				
(e) Type and BTU/hr of bu	Irners and all other	r firina eauipme	ent planned to b	be used:
2,400,000 Btu/hr. Natural gas.				
(f) If coal is proposed as a coal as it will be fired:	a source of fuel, id	entify supplier a	and seams and	l give sizing of the
(g) Proposed maximum de	esign heat input:			× 10 ⁶ BTU/hr.
7. Projected operating sched	ule:			
Hours/Day 24	Days/Week	7	Weeks/Year	52

8.	Projected amount of pollutants that would be emitted from this affected source if no control devices were used:				
@		°F and	ł	psia	
a.	NOx	0.24	lb/hr	grains/ACF	
b.	SO ₂	0.0014	lb/hr	grains/ACF	
c.	со	0.20	lb/hr	grains/ACF	
d.	PM ₁₀	0.018	lb/hr	grains/ACF	
e.	Hydrocarbons		lb/hr	grains/ACF	
f.	VOCs	0.013	lb/hr	grains/ACF	
g.	Pb		lb/hr	grains/ACF	
h.	Specify other(s)				
	Total HAP (including HCHO)	0.0044	lb/hr	grains/ACF	
	CO2e	140.9	lb/hr	grains/ACF	
			lb/hr	grains/ACF	
			lb/hr	grains/ACF	

- NOTE: (1) An Air Pollution Control Device Sheet must be completed for any air pollution device(s) used to control emissions from this affected source.
  - (2) Complete the Emission Points Data Sheet.

<ol> <li>Proposed Monitoring, Recordkeeping, Reporting, and Testing Please propose monitoring, recordkeeping, and reporting in order to demonstrate compliance with the proposed operating parameters. Please propose testing in order to demonstrate compliance with the proposed emissions limits.</li> </ol>				
MONITORING	RECORDKEEPING			
DEDODTINO	TEOTINO			
REPORTING	TESTING			
<b>MONITORING.</b> PLEASE LIST AND DESCRIBE THE PROCESS PARAMETERS AND RANGES THAT ARE PROPOSED TO BE MONITORED IN ORDER TO DEMONSTRATE COMPLIANCE WITH THE OPERATION OF THIS PROCESS EQUIPMENT OPERATION/AIR POLLUTION CONTROL DEVICE.				
<b>RECORDKEEPING.</b> PLEASE DESCRIBE THE PROPOSED RECORDKEEPING THAT WILL ACCOMPANY THE MONITORING.				

**REPORTING.** PLEASE DESCRIBE THE PROPOSED FREQUENCY OF REPORTING OF THE RECORDKEEPING.

**TESTING.** PLEASE DESCRIBE ANY PROPOSED EMISSIONS TESTING FOR THIS PROCESS EQUIPMENT/AIR POLLUTION CONTROL DEVICE.

10. Describe all operating ranges and maintenance procedures required by Manufacturer to maintain warranty

To be used for affected sources other than asphalt plants, foundries, incinerators, indirect heat exchangers, and quarries.

Identification Number (as assigned on Equipment List Form): HTFUEL2 (32E)

1. Name or type and model of proposed affected source:
Fuel Conditioning Heater - 2,400,000 Btu/hr
<ol> <li>On a separate sheet(s), furnish a sketch(es) of this affected source. If a modification is to be made to this source, clearly indicated the change(s). Provide a narrative description of all features of the affected source which may affect the production of air pollutants.</li> </ol>
3. Name(s) and maximum amount of proposed process material(s) charged per hour:
Natural Gas as fuel - 2,353 scf/hr
4. Name(s) and maximum amount of proposed material(s) produced per hour:
Heater is used to increase temperature of gas at fuel conditioning skid
5. Give chemical reactions, if applicable, that will be involved in the generation of air pollutants:
5. Give chemical reactions, il applicable, that will be involved in the generation of all polititants.
Combustion process

* The identification number which appears here must correspond to the air pollution control device identification number appearing on the *List Form*.

6. Combustion Data (if applic	able):			
(a) Type and amount in ap	propriate units of	fuel(s) to be bu	rned:	
Natural gas as fuel - 2,353 scf/hr				
(b) Chemical analysis of p and ash:	roposed fuel(s), ex	cluding coal, in	cluding maxim	um percent sulfur
Expected 1200 - 1285 Btu/scf gas; however, the standard value of 1020 Btu/scf was used in the emission calculations to be conservative				
(c) Theoretical combustion	n air requirement (	ACF/unit of fue	I):	
@		°F and		psia.
(d) Percent excess air:				
(e) Type and BTU/hr of bu	Irners and all other	r firina eauipme	ent planned to b	be used:
2,400,000 Btu/hr. Natural gas.				
(f) If coal is proposed as a coal as it will be fired:	a source of fuel, id	entify supplier a	and seams and	l give sizing of the
(g) Proposed maximum de	esign heat input:			× 10 ⁶ BTU/hr.
7. Projected operating sched	ule:			
Hours/Day 24	Days/Week	7	Weeks/Year	52

8.	Projected amount of pollutants that would be emitted from this affected source if no control devices were used:				
@		°F and	ł	psia	
a.	NOx	0.24	lb/hr	grains/ACF	
b.	SO ₂	0.0014	lb/hr	grains/ACF	
c.	со	0.20	lb/hr	grains/ACF	
d.	PM ₁₀	0.018	lb/hr	grains/ACF	
e.	Hydrocarbons		lb/hr	grains/ACF	
f.	VOCs	0.013	lb/hr	grains/ACF	
g.	Pb		lb/hr	grains/ACF	
h.	Specify other(s)				
	Total HAP (including HCHO)	0.0044	lb/hr	grains/ACF	
	CO2e	140.9	lb/hr	grains/ACF	
			lb/hr	grains/ACF	
			lb/hr	grains/ACF	

- NOTE: (1) An Air Pollution Control Device Sheet must be completed for any air pollution device(s) used to control emissions from this affected source.
  - (2) Complete the Emission Points Data Sheet.

<ol> <li>Proposed Monitoring, Recordkeeping, Reporting, and Testing Please propose monitoring, recordkeeping, and reporting in order to demonstrate compliance with the proposed operating parameters. Please propose testing in order to demonstrate compliance with the proposed emissions limits.</li> </ol>				
MONITORING	RECORDKEEPING			
DEDODTINO	TEOTINO			
REPORTING	TESTING			
<b>MONITORING.</b> PLEASE LIST AND DESCRIBE THE PROCESS PARAMETERS AND RANGES THAT ARE PROPOSED TO BE MONITORED IN ORDER TO DEMONSTRATE COMPLIANCE WITH THE OPERATION OF THIS PROCESS EQUIPMENT OPERATION/AIR POLLUTION CONTROL DEVICE.				
<b>RECORDKEEPING.</b> PLEASE DESCRIBE THE PROPOSED RECORDKEEPING THAT WILL ACCOMPANY THE MONITORING.				

**REPORTING.** PLEASE DESCRIBE THE PROPOSED FREQUENCY OF REPORTING OF THE RECORDKEEPING.

**TESTING.** PLEASE DESCRIBE ANY PROPOSED EMISSIONS TESTING FOR THIS PROCESS EQUIPMENT/AIR POLLUTION CONTROL DEVICE.

10. Describe all operating ranges and maintenance procedures required by Manufacturer to maintain warranty

To be used for affected sources other than asphalt plants, foundries, incinerators, indirect heat exchangers, and quarries.

Identification Number (as assigned on Equipment List Form): TK-4301, U-4302, and U-4303

1. Name or type and model of proposed affected source:

Dry calcium carbonate system prior to the slurry tank. Contains a silo, hopper and feeder to feed dry sodium bicarbonate into the bulk tank to be mixed with water into solution before injection into the water treatment system. Emissions assume one transfer point between each of the three pieces of equipment.

 On a separate sheet(s), furnish a sketch(es) of this affected source. If a modification is to be made to this source, clearly indicated the change(s). Provide a narrative description of all features of the affected source w hich may affect the production of air pollutants.

3. Name(s) and maximum amount of proposed process material(s) charged per hour:

Calcium carbonate maximum hourly dry process rate is 380 lb/hr.

Calcium carbonate average dry process rate is 230 lb/hr.

4. Name(s) and maximum amount of proposed material(s) produced per hour:

5. Give chemical reactions, if applicable, that will be involved in the generation of air pollutants:

^{*} The identification number which appears here must correspond to the air pollution control device identification number appearing on the *List Form*.

6.	Combustion	Data (if applica	able):			
	(a) Type and amount in appropriate units of fuel(s) to be burned:					
			roposed fuel(s), ex	cluding coal,	including maxim	num percent sulfur
	and ash	1:				
	(c) Theoret	ical combustion	air requirement (A	CF/unit of fue	el):	
		@		°F and		psia.
	(d) Percent	excess air:				
	(e) Type ar	d BTI l/br of bu	rners and all other f	irina equipme	ent planned to b	e used:
	(f) If a a a list					d aire airing of the
		s proposed as a it w ill be fired:	a source of fuel, ide	entity supplie	r and seams and	a give sizing of the
	000100					
	(g) Propose	ed maximum des	sign heat input:			× 10 ⁶ BTU/hr.
7.	Projected o	perating sched	ıle:			
Но	urs/Day	as needed	Days/Week	7	Weeks/Year	52

8.	8. Projected amount of pollutants that would be emitted from this affected source if no control devices were used:					
@	60	°F and	atmospheric psia			
a.	NO _X	lb/hr	grains/ACF			
b.	SO ₂	lb/hr	grains/ACF			
c.	00	lb/hr	grains/ACF			
d.	PM ₁₀	0.97 lb/hr	grains/ACF			
e.	Hydrocarbons	lb/hr	grains/ACF			
f.	VOCs	lb/hr	grains/ACF			
g.	Pb	lb/hr	grains/ACF			
h.	Specify other(s)					
	PM2.5	0.28 lb/hr	grains/ACF			
		lb/hr	grains/ACF			
		lb/hr	grains/ACF			
		lb/hr	grains/ACF			

- NOTE: (1) An Air Pollution Control Device Sheet must be completed for any air pollution device(s) used to control emissions from this affected source.
  - (2) Complete the Emission Points Data Sheet.

	and reporting in order to demonstrate compliance Please propose testing in order to demonstrate
REPORTING	TESTING
PROPOSED TO BE MONITORED IN ORDER TO DEM THIS PROCESS EQUIPMENT OPERATION/AIR POLL <b>RECORDKEEPING.</b> PLEASE DESCRIBE THE PROP MONITORING. <b>REPORTING.</b> PLEASE DESCRIBE THE PRO RECORDKEEPING.	IE PROCESS PARAMETERS AND RANGES THAT ARE MONSTRATE COMPLIANCE WITH THE OPERATION OF UTION CONTROL DEVICE. POSED RECORDKEEPING THAT WILLACCOMPANY THE OPOSED FREQUENCY OF REPORTING OF THE SED EMISSIONS TESTING FOR THIS PROCESS
	nance procedures required by Manufacturer to

To be used for affected sources other than asphalt plants, foundries, incinerators, indirect heat exchangers, and quarries.

Identification Number (as assigned on *Equipment List Form*): VENT1

1. Name or type and model of proposed affected source:
Fugitive emissions from venting episodes during pigging operations at the fuel skid.
2. On a separate sheet(s), furnish a sketch(es) of this affected source. If a modification is to be
made to this source, clearly indicated the change(s). Provide a narrative description of all
features of the affected source which may affect the production of air pollutants.
3. Name(s) and maximum amount of proposed process material(s) charged per hour:
4. Name(s) and maximum amount of proposed material(s) produced per hour:
- pigging venting - 0.004 tons VOC per event, 0.36 tons CO2e per event
5. Give chemical reactions, if applicable, that will be involved in the generation of air pollutants:
none
* The identification number which appears here must correspond to the air pollution control daying

* The identification number which appears here must correspond to the air pollution control device identification number appearing on the *List Form*.

6.	. Combustion Data (if applicable):					
	(a) Type and amount in appropriate units of fuel(s) to be burned:					
			roposed fuel(s),	excluding coal, i	ncluding maxim	um percent sulfur
	and as	sh:				
	(c) Theore	etical combustion	air requirement	(ACF/unit of fuel	):	
		@		°F and		psia.
		0				pola.
	(d) Percer	nt excess air:				
	(e) Type a	and BTU/hr of bu	rners and all othe	er firing equipme	nt planned to be	e used:
				5 1 1		
			a source of fuel,	identify supplier	and seams and	d give sizing of the
	coal as	s it w ill be fired:				
	(g) Propos	sed maximum des	sign heat input:			× 10 ⁶ BTU/hr.
7.	Projected	operating schedu	ule:			
Ho	urs/Day	not a regular schedule	Days/Week	not a regular schedule	Weeks/Year	not a regular schedule

8.	8. Projected amount of pollutants that would be emitted from this affected source if no control devices were used:						
@	venting events are uncor	trolled °F and	psia				
a.	NO _X	lb/hi	grains/ACF				
b.	SO ₂	lb/hi	grains/ACF				
c.	СО	lb/hi	grains/ACF				
d.	PM ₁₀	lb/hi	grains/ACF				
e.	Hydrocarbons	lb/hi	grains/ACF				
f.	VOCs	7.53 lb/hi	grains/ACF				
g.	Рb	lb/hi	grains/ACF				
h.	Specify other(s)						
	Total HAPs	0.18 lb/hi	grains/ACF				
	CO2e	710.3 lb/hi	grains/ACF				
		lb/hi	grains/ACF				
		lb/hi	grains/ACF				

- NOTE: (1) An Air Pollution Control Device Sheet must be completed for any air pollution device(s) used to control emissions from this affected source.
  - (2) Complete the Emission Points Data Sheet.

	and reporting in order to demonstrate compliance Please propose testing in order to demonstrate
REPORTING	TESTING
PROPOSED TO BE MONITORED IN ORDER TO DEM THIS PROCESS EQUIPMENT OPERATION/AIR POLL <b>RECORDKEEPING.</b> PLEASE DESCRIBE THE PROP MONITORING. <b>REPORTING.</b> PLEASE DESCRIBE THE PROP RECORDKEEPING. <b>TESTING.</b> PLEASE DESCRIBE ANY PROPOSE EQUIPMENT/AIR POLLUTION CONTROL DEVICE.	E PROCESS PARAMETERS AND RANGES THAT ARE IONSTRATE COMPLIANCE WITH THE OPERATION OF UTION CONTROL DEVICE. POSED RECORDKEEPING THAT WILL ACCOMPANY THE PPOSED FREQUENCY OF REPORTING OF THE SED EMISSIONS TESTING FOR THIS PROCESS mance procedures required by Manufacturer to

#### FUGITIVE EMISSIONS FROM PAVED HAULROADS

l =	ndustrial augmentation factor (dimensionless)							
n =	Number of traffic lanes					2		
S =	Surface material silt content (%)							
L =	Surface dust loading (lb/mile)							
Item	Mean Vehicle					Maximum	Control	Control

INDUSTRIAL PAVED HAULROADS (including all equipment traffic involved in process, haul trucks, endloaders, etc.)

ltem Number	Description	Mean Vehicle Weight (tons)	Miles per Trip	Maximum Trips per Hour	Maximum Trips per Year	Control Device ID Number	Control Efficiency (%)
1	Influent Water Tank Truck	40	0.83	25	219,000	NA	NA
2	Chemical Delivery Truck	40	1.06	1	1,825	NA	NA
3	Sludge and Salt Disposal	60	0.38	4	27,375	NA	NA
4	Worker Vehicles	2	1.06	5	3,650	NA	NA
5	Oil Trucks	40	0.83	1	1,095	NA	NA
6							
7							
8							

**Source:** AP-42 Fifth Edition – 11.2.6 Industrial Paved Roads

$$E = 0.077 \times I \times (4 \div n) \times (s \div 10) \times (L \div 1000) \times (W \div 3)^{0.7} =$$

lb/Vehicle Mile Traveled (VMT)

Where:

I =	Industrial augmentation factor (dimensionless)	
n =	Number of traffic lanes	2
S =	Surface meterial silt content (%)	
L =	Surface dust loading (lb/mile)	
W =	Average vehicle weight (tons)	41.62

For lb/hr:  $[lb \div VMT] \times [VMT \div trip] \times [Trips \div Hour] = lb/hr$ 

For TPY: [lb ÷ VMT] × [VMT ÷ trip] × [Trips ÷ Hour] × [Ton ÷ 2000 lb] = Tons/year

### SUMMARY OF PAVED HAULROAD EMISSIONS

lite and Nile	Uncon	trolled	Controlled		
Item No.	lb/hr	TPY	lb/hr	TPY	
1	1.29	5.07	1.29	5.07	
2	0.014	0.054	0.014	0.054	
3	0.073	0.29	0.073	0.29	
4	0.027	0.11	0.027	0.11	
5	0.007	0.025	0.007	0.025	
6					
7					
8					
TOTALS	1.41	5.55	1.41	5.55	

## Attachment L **EMISSIONS UNIT DATA SHEET** BULK LIQUID TRANSFER OPERATIONS

Furnish the following information for each new or modified bulk liquid transfer area or loading rack, as shown on the Equipment List Form and other parts of this application. This form is to be used for bulk liquid transfer operations such as to and from drums, marine vessels, rail tank cars, and tank trucks.

Identification Number (as assigned on Equipment List Form): OILLOAD

1. Loading Area Name: Oil loading from TK-1065

2. Type of cargo vessels accommodated at this rack or transfer point (check as many as apply):

Drums X Tank Trucks □ Marine Vessels □ Rail Tank Cars

3. Loading Rack or Transfer Point Data:

Number of pumps:	1
Number of liquids loaded:	1 –Oil
Maximum number of marine vessels, tank trucks, tank cars, and/or drums loading at one time	One
4. Does ballasting of marine vessels occ □ Yes □ No	cur at this loading area? X Does not apply

5. Describe cleaning location, compounds and procedure for cargo vessels using this transfer point: N/A

6. Are cargo vessels pressure tested for leaks at this or any other location? □ Yes X No

If YES, describe:

page __ of __

WVDEP-OAQ Revision 03-

7. Projected Maximum Operating Schedule (for rack or transfer point as a whole):							
Maximum Jan Mar. Apr June July - Sept. Oct Dec.							
hours/day	24	24	24	24			
days/week	7	7	7	7			
weeks/quarter	all	all	all	all			

8. Bulk Liquid Data (add pages as necessary):							
Pump ID No.	N/A						
Liquid Name		Oil					
Max. daily thro	oughput (1000 gal/day)	21.63					
Max. annual tl	hroughput (1000 gal/yr)	7895					
Loading Meth	od ¹	SUB					
Max. Fill Rate	Max. Fill Rate (gal/min)						
Average Fill Time (min/loading)		TBD					
Max. Bulk Liqi	Max. Bulk Liquid Temperature (°F)						
True Vapor Pr	True Vapor Pressure ²						
Cargo Vessel	Condition ³	U					
Control Equip	ment or Method ⁴	None					
Minimum cont	rol efficiency (%)	0					
Maximum	Loading (lb/hr)	16.70					
Emission Rate Annual (lb/yr)		17,443					
Estimation Method ⁵		EPA					
¹ BF = Bottom Fill SP = Splash Fill SUB = Submerged Fill							
² At maximum bulk liquid temperature							

WVDEP-OAQ Revision 03-

 3  B = Ballasted Vessel, C = Cleaned, U = Uncleaned (dedicated service), O = other (describe)

⁴ List as many as apply (complete and submit appropriate *Air Pollution Control Device Sheets*):CA = Carbon Adsorption
 Condensation
 Condensation
 CC = Scrubber (Absorption)CRA = Compressor-Refrigeration-Absorption
 TO = Thermal Oxidation or Incineration
 CRC = Compression-Refrigeration-Condensation
 VB = Dedicated Vapor Balance (closed system)
 O = other (descibe)

 ⁵ EPA = EPA Emission Factor as stated in AP-42 MB = Material Balance TM = Test Measurement based upon test data submittal O = other (describe)

### 9. Proposed Monitoring, Recordkeeping, Reporting, and Testing

Please propose monitoring, recordkeeping, and reporting in order to demonstrate compliance with the proposed operating parameters. Please propose testing in order to demonstrate compliance with the proposed emissions limits.

MONITORING see Attachment O	RECORDKEEPING see Attachment O
REPORTING	TESTING
see Attachment O	see Attachment O
MONITORING. PLEASE LIST AND DESCRIBE THE F	PROCESS PARAMETERS AND RANGES THAT ARE
PROPOSED TO BE MONITORED IN ORDER TO DEMON	STRATE COMPLIANCE WITH THE OPERATION OF THIS

page __ of __ WVDEP-OAQ Revision 03-

**RECORDKEEPING.** PLEASE DESCRIBE THE PROPOSED RECORDKEEPING THAT WILL ACCOMPANY THE MONITORING.

**REPORTING.** PLEASE DESCRIBE THE PROPOSED FREQUENCY OF REPORTING OF THE RECORDKEEPING.

**TESTING.** PLEASE DESCRIBE ANY PROPOSED EMISSIONS TESTING FOR THIS PROCESS EQUIPMENT/AIR POLLUTION CONTROL DEVICE.

10. Describe all operating ranges and maintenance procedures required by Manufacturer to maintain warranty

page __ of __ WVDEP-OAQ Revision 03-

To be used for affected sources other than asphalt plants, foundries, incinerators, indirect heat exchangers, and quarries. Identification Number (as assigned on *Equipment List Form*): DISP1

1. Name or type and model of proposed affected source:							
Dewatered Stage 2 Sludge Disposal into an appropriate disposal container before being trucked off site.							
<ol> <li>On a separate sheet(s), furnish a sketch(es) of this affected source. If a modification is to be made to this source, clearly indicated the change(s). Provide a narrative description of all features of the affected source which may affect the production of air pollutants.</li> </ol>							
3. Name(s) and maximum amount of proposed process material(s) charged per hour:							
4. Name(s) and maximum amount of proposed material(s) produced per hour:							
Dewatered Sludge - 35 gallons per minute = $2,100$ gallons per hour							
5. Give chemical reactions, if applicable, that will be involved in the generation of air pollutants:							
None							
* The identification number which appears here must correspond to the air pollution control device							

6.	. Combustion Data (if applicable):							
	(a)	Type and amount in ap	propriate units of fu	el(s) to be bu	rned:			
	(b)	Chemical analysis of pr	oposed fuel(s), exc	luding coal. in	cluding maxim	um percent sulfur		
	()	and ash:						
┢	(C)	Theoretical combustion	air requirement (A	CF/unit of fue	I):			
		@		°F and		psia.		
<u> </u>						<b>1</b>		
	(d)	Percent excess air:						
	(e)	Type and BTU/hr of bu	rners and all other f	iring equipme	ent planned to b	be used:		
<u> </u>	(f)	If coal is proposed as a	source of fuel, ider	ntify supplier a	and seams and	give sizing of the		
	.,	coal as it will be fired:						
<u> </u>	(g) Proposed maximum design heat input: × 10 ⁶ BTU/hr.							
Ŀ						^ IU DIU/III.		
7.		jected operating schedu						
Ho	ours/	Day 24	Days/Week	7	Weeks/Year	52		

8.	Projected amount of pollutants that would be emitted from this affected source if no control devices were used:				
@	40-80	°F and	atmospheric psia		
a.	NOx	lb/hr	grains/ACF		
b.	SO ₂	lb/hr	grains/ACF		
c.	СО	lb/hr	grains/ACF		
d.	PM ₁₀	lb/hr	grains/ACF		
e.	Hydrocarbons	lb/hr	grains/ACF		
f.	VOCs	4.52 lb/hr	grains/ACF		
g.	Pb	lb/hr	grains/ACF		
h.	Specify other(s)				
	Total HAPs	0.00052 lb/hr	grains/ACF		
	Ammonia	0.033 lb/hr	grains/ACF		
		lb/hr	grains/ACF		
		lb/hr	grains/ACF		

- NOTE: (1) An Air Pollution Control Device Sheet must be completed for any air pollution device(s) used to control emissions from this affected source.
  - (2) Complete the Emission Points Data Sheet.

<ol> <li>Proposed Monitoring, Recordkeeping, Report Please propose monitoring, recordkeeping, a with the proposed operating parameters. compliance with the proposed emissions lim</li> </ol>	and reporting in order to demonstrate compliance Please propose testing in order to demonstrate
MONITORING See Attachment O	RECORDKEEPING See Attachment O
See Attachment O	
DEDODTINO	TEOTINO
REPORTING See Attachment O	TESTING See Attachment O
PROPOSED TO BE MONITORED IN ORDER TO DEMON	 IE PROCESS PARAMETERS AND RANGES THAT ARE ISTRATE COMPLIANCE WITH THE OPERATION OF THIS
PROCESS EQUIPMENT OPERATION/AIR POLLUTION	CONTROL DEVICE. POSED RECORDKEEPING THAT WILL ACCOMPANY THE
MONITORING.	OSED RECORDREEPING THAT WILL ACCOMPANY THE
<b>REPORTING.</b> PLEASE DESCRIBE THE PRORECORDKEEPING.	OPOSED FREQUENCY OF REPORTING OF THE
<b>TESTING.</b> PLEASE DESCRIBE ANY PROPOSED EMI POLLUTION CONTROL DEVICE.	ISSIONS TESTING FOR THIS PROCESS EQUIPMENT/AIR
	nance procedures required by Manufacturer to
maintain warranty	

### Attachment L EMISSIONS UNIT DATA SHEET GENERAL

To be used for affected sources other than asphalt plants, foundries, incinerators, indirect heat exchangers, and quarries.

Identification Number (as assigned on *Equipment List Form*): DISP2

1. Name or type and model of proposed affected source:				
Salt Disposal into a truck before removal off site.				
<ol> <li>On a separate sheet(s), furnish a sketch(es) of this affected source. If a modification is to be made to this source, clearly indicated the change(s). Provide a narrative description of all features of the affected source which may affect the production of air pollutants.</li> </ol>				
3. Name(s) and maximum amount of proposed process material(s) charged per hour:				
4. Name(s) and maximum amount of proposed material(s) produced per hour:				
Salt (NaCl and CaCl) - 69,412 lb/hr from the 4A stream and 107,624 lb/hr from the 4B stream				
5. Give chemical reactions, if applicable, that will be involved in the generation of air pollutants:				
None				

6.	Combustion Data (if applicable):					
	(a) Type and amount in appropriate units of fuel(s) to be burned:					
	(b)	Chemical analysis of pr	oposed fuel(s), exc	luding coal. in	cluding maxim	um percent sulfur
	()	and ash:				
┢	(C)	Theoretical combustion	air requirement (A	CF/unit of fue	l):	
		@		°F and		psia.
<u> </u>						<b>1</b>
	(d)	Percent excess air:				
	(e) Type and BTU/hr of burners and all other firing equipment planned to be used:					
<u> </u>	(f)	If coal is proposed as a	source of fuel, ider	ntify supplier a	and seams and	give sizing of the
	.,	coal as it will be fired:				
<u> </u>	(a)	Proposod maximum do	sign host input:			× 10 ⁶ BTU/hr.
Ŀ		Proposed maximum de				^ IU DIU/III.
7.		jected operating schedu				
Ho	ours/	Day 24	Days/Week	7	Weeks/Year	52

8.	8. Projected amount of pollutants that would be emitted from this affected source if no control devices were used:				
@		°F and	atmospheric psia		
a.	NOx	lb/hr	grains/ACF		
b.	SO ₂	lb/hr	grains/ACF		
c.	СО	lb/hr	grains/ACF		
d.	PM ₁₀	lb/hr	grains/ACF		
e.	Hydrocarbons	lb/hr	grains/ACF		
f.	VOCs	0.064 lb/hr	grains/ACF		
g.	Pb	lb/hr	grains/ACF		
h.	Specify other(s)				
		lb/hr	grains/ACF		
		lb/hr	grains/ACF		
		lb/hr	grains/ACF		
		lb/hr	grains/ACF		

- NOTE: (1) An Air Pollution Control Device Sheet must be completed for any air pollution device(s) used to control emissions from this affected source.
  - (2) Complete the Emission Points Data Sheet.

	and reporting in order to demonstrate compliance Please propose testing in order to demonstrate
REPORTING See Attachment O	TESTING See Attachment O
	E PROCESS PARAMETERS AND RANGES THAT ARE ISTRATE COMPLIANCE WITH THE OPERATION OF THIS CONTROL DEVICE.
<b>RECORDKEEPING.</b> PLEASE DESCRIBE THE PROF MONITORING.	POSED RECORDKEEPING THAT WILL ACCOMPANY THE
<b>REPORTING.</b> PLEASE DESCRIBE THE PRORECORDKEEPING.	OPOSED FREQUENCY OF REPORTING OF THE
POLLUTION CONTROL DEVICE.	SSIONS TESTING FOR THIS PROCESS EQUIPMENT/AIR
10. Describe all operating ranges and mainten maintain warranty none	nance procedures required by Manufacturer to

### Attachment L **EMISSIONS UNIT DATA SHEET** GENERAL

To be used for affected sources other than asphalt plants, foundries, incinerators, indirect heat exchangers, and quarries. Identification Number (as assigned on *Equipment List Form*): DISP3

1. Name or type and model of proposed affected source:
Dewatered Stage 1 Sludge Disposal into an appropriate disposal container before being trucked off site.
<ol> <li>On a separate sheet(s), furnish a sketch(es) of this affected source. If a modification is to be made to this source, clearly indicated the change(s). Provide a narrative description of all features of the affected source which may affect the production of air pollutants.</li> </ol>
3. Name(s) and maximum amount of proposed process material(s) charged per hour:
4. Name(s) and maximum amount of proposed material(s) produced per hour:
Dowetered Sludge 5 gellens per minute – 200 gellens per hour
Dewatered Sludge - 5 gallons per minute = 300 gallons per hour
5. Give chemical reactions, if applicable, that will be involved in the generation of air pollutants:
None
* The identification number which appears here must correspond to the air pollution control device

The identification number which appears here must correspond to the air pollution control device identification number appearing on the List Form.

6.	Combustion Data (if applicable):					
	(a) Type and amount in appropriate units of fuel(s) to be burned:					
	(b)	Chemical analysis of pr	oposed fuel(s), exc	luding coal. in	cluding maxim	um percent sulfur
	()	and ash:				
┢	(C)	Theoretical combustion	air requirement (A	CF/unit of fue	I):	
		@		°F and		psia.
<u> </u>						<b>1</b>
	(d)	Percent excess air:				
	(e) Type and BTU/hr of burners and all other firing equipment planned to be used:					
<u> </u>	(f)	If coal is proposed as a	source of fuel, ider	ntify supplier a	and seams and	give sizing of the
	.,	coal as it will be fired:				
<u> </u>	(a)	Proposod maximum do	sign host input:			× 10 ⁶ BTU/hr.
Ŀ		Proposed maximum de				^ IU DIU/III.
7.		jected operating schedu				
Ho	ours/	Day 24	Days/Week	7	Weeks/Year	52

8.	Projected amount of pollutants that would be emitted from this affected source if no control devices were used:				
@	40-80	°F and	atmospheric psia		
a.	NOx	lb/h	grains/ACF		
b.	SO ₂	lb/h	grains/ACF		
c.	СО	lb/h	grains/ACF		
d.	PM ₁₀	lb/h	grains/ACF		
e.	Hydrocarbons	lb/h	grains/ACF		
f.	VOCs	0.070 lb/h	grains/ACF		
g.	Pb	lb/h	grains/ACF		
h.	Specify other(s)				
	Total HAPs	0.00025 lb/h	grains/ACF		
	Ammonia	0.038 lb/h	grains/ACF		
		lb/h	grains/ACF		
		lb/h	grains/ACF		

- NOTE: (1) An Air Pollution Control Device Sheet must be completed for any air pollution device(s) used to control emissions from this affected source.
  - (2) Complete the Emission Points Data Sheet.

<ol> <li>Proposed Monitoring, Recordkeeping, Report Please propose monitoring, recordkeeping, a with the proposed operating parameters. compliance with the proposed emissions lim</li> </ol>	and reporting in order to demonstrate compliance Please propose testing in order to demonstrate
MONITORING See Attachment O	RECORDKEEPING See Attachment O
See Attachment O	
DEDODTINO	TEOTINO
REPORTING See Attachment O	TESTING See Attachment O
PROPOSED TO BE MONITORED IN ORDER TO DEMON	 IE PROCESS PARAMETERS AND RANGES THAT ARE ISTRATE COMPLIANCE WITH THE OPERATION OF THIS
PROCESS EQUIPMENT OPERATION/AIR POLLUTION	CONTROL DEVICE. POSED RECORDKEEPING THAT WILL ACCOMPANY THE
MONITORING.	OSED RECORDREEPING THAT WILL ACCOMPANY THE
<b>REPORTING.</b> PLEASE DESCRIBE THE PRORECORDKEEPING.	OPOSED FREQUENCY OF REPORTING OF THE
<b>TESTING.</b> PLEASE DESCRIBE ANY PROPOSED EMI POLLUTION CONTROL DEVICE.	ISSIONS TESTING FOR THIS PROCESS EQUIPMENT/AIR
	nance procedures required by Manufacturer to
maintain warranty	

Attachment M. Air Pollution Control Device Sheets **Thermal Oxidizer** 

	Attachment M Air Pollution Control Device Sheet (FLARE SYSTEM)				
Со	Control Device ID No. (must match Emission Units Table): $1C \text{ and } 4E$				
	Equipment	Information			
1.	Manufacturer: Process Combustion Corporation (PCC) Model No. Ultra Low NOx Waste-Staged	<ol> <li>Method: Elevated flare</li> <li>Ground flare</li> <li>Other</li> <li>Describe</li> <li>Thermal Oxidizer</li> </ol>			
3.	Provide diagram(s) of unit describing capture syste capacity, horsepower of movers. If applicable, state	em with duct arrangement and size of duct, air volume, hood face velocity and hood collection efficiency.			
4.	Method of system used:	Pressure-assisted Non-assisted			
5.	Maximum capacity of flare:	6. Dimensions of stack:			
	11 MMBtu/hr scf/min	Diameter 1 ft.			
	scf/hr	Height 64 ft.			
7.	Estimated combustion efficiency: (Waste gas destruction efficiency) Estimated: 98 % Minimum guaranteed: 98 %	<ul> <li>8. Fuel used in burners:</li> <li>Natural Gas</li> <li>Fuel Oil, Number</li> <li>Other, Specify:</li> </ul>			
9.	Number of burners:	11. Describe method of controlling flame:			
	Rating: 11,000,000 BTU/hr				
10.	Will preheat be used?  Yes  No				
12.	Flare height: 64 ft	14. Natural gas flow rate to flare pilot flame per pilotlight:0.25scf/min			
13.	Flare tip inside diameter: 1 ft	15 scf/hr			
15.	Number of pilot lights: Total BTU/hr	16. Will automatic re-ignition be used?			
<ul> <li>17. If automatic re-ignition will be used, describe the method:</li> <li>18. Is pilot flame equipped with a monitor? Yes No</li> <li>If yes, what type? Thermocouple Infra-Red</li> <li>Ultra Violet Camera with monitoring control room</li> <li>Other, Describe:</li> </ul>					
19.	Hours of unit operation per year: 8,760				

Steam Injection				
20. Will steam injection be used?  Yes	🛛 No	21. Steam pressure PSIG		
		Minimum Expected:		
		Design Movimum		
22. Total Steam flow rate:	LB/hr	23. Temperature: °F		
24. Velocity	ft/sec	25. Number of jet streams		
26. Diameter of steam jets:	in	27. Design basis for steam injected:		
,		LB steam/LB hvdrocarbon		
28. How will steam flow be controlled if steam injection is used?				
·				
Characteristics of the Waste Gas Stream to be Burned				

29.	Name	<b>Quantity</b> Grains of H ₂ S/100 ft ³	<b>Quantity</b> (LB/hr, ft ³ /hr, etc)	Source of Material		
	VOCs	0	220.64 lb/hr	Waste Gas Header		
	HAPs	0	0.47 lb/hr	Waste Gas Header		
	Ammonia	0	57.68 lb/hr	Waste Gas Header		
	Methane	0	TBD	Natural Gas		
30.	Estimate total combustible t	o flare: acf/hr	LB/hr	or ACF/hr		
	(Maximum mass flow rate o	<u>f waste das)</u>	scfm			
31.	Estimated total flow rate to f	lare including materials to	be burned, carrier gases, aux	ciliary fuel, etc.:		
		LB/hr or ACF/hr				
32.	Give composition of carrier	gases:				
	Methane will be added to	-	ream			
		U				
33.	Temperature of emission st	ream:	34. Identify and describe all a	auxiliary fuels to be burned.		
		°F		BTU/scf		
	Heating value of emission s	tream:	BTU/scf BTU/scf			
		BTU/ft ³				
	Mean molecular weight of e	mission stream:				
	MW = Ib/Ib-mo	ble		BTU/scf		
35.	Temperature of flare gas:	°F	36. Flare gas flow rate:	scf/min		
37.	Flare gas heat content: 1,2	00 BTU/ft ³	38. Flare gas exit velocity:	ΓBD scf/min		
39.	Maximum rate during emerg		of equipment or process unit:			
40.	Maximum rate during emerg	gency for one major piece	of equipment or process unit:	BTU/min		
41.	. Describe any air pollution control device inlet and outlet gas conditioning processes (e.g., gas cooling, gas reheating, gas humidification): NA					
	42. Describe the collection material disposal system: NA					
43.	Have you included Flare Co	ntrol Device in the Emiss	sions Points Data Summary S	heet? Yes		

Please propose m	g parameters. Please propose	and Testing porting in order to demonstrate compliance with the testing in order to demonstrate compliance with the RECORDKEEPING: see Attachment O				
REPORTING:		TESTING:				
see Attachment O		see Attachment O				
MONITORING:		ocess parameters and ranges that are proposed to be trate compliance with the operation of this process				
RECORDKEEPING: REPORTING:	Please describe the proposed red	cordkeeping that will accompany the monitoring. emissions testing for this process equipment on air				
TESTING:		emissions testing for this process equipment on air				
45. Manufacturer's Gua 100% for all gase	aranteed Capture Efficiency for eac	ch air pollutant.				
	aranteed Control Efficiency for eac E, HAPs >98% DRE	h air pollutant.				
47. Describe all operat	ing ranges and maintenance proce	dures required by Manufacturer to maintain warranty.				

### 2.3 SYSTEM DESIGN DESCRIPTION

The proposed system is a PCC Ultra Low NOx Waste-Staged Thermal Oxidizer designed to achieve:

- a VOC DRE of 99.9% for the Deaerator Vent stream,
- a maximum NOx emission rate of 1.08 lb/hr (= 4.50 tons/year), and
- a maximum CO emission rate of 0.93 lb/hr (= 4.08 ton/year).

The thermal oxidizer achieves these emission limits by staging the Deaerator Vent gas into multiple zones. At each zone, the chamber is designed to minimize formation of chemical and thermal NOx – which is potentially very large with nitrogen-bound waste streams (such as ammonia) in a single-stage thermal oxidizer. The thermal oxidizer also has a vertical arrangement to provide the most economical configuration. Please see Appendix A for a preliminary General Arrangement Drawing of the proposed waste-staged system.

The Ultra Low NOx Main Burner is rated for 2.2 MM Btu/hr of VRU fuel gas and a combined heat release of 6.0 MM Btu/hr HHV of natural gas and VRU fuel gas. This burner operates with a high excess air air-to-fuel ratio and provides a "cooler" flame at the burner to minimize thermal NOx. In multiple stages downstream of the burner flame front, the Deaerator Vent gas is introduced through custom-designed inlet nozzles. Each Deaerator Vent injection is given sufficient residence time to intimately mix with the products of combustion. Additional secondary combustion air is provided in select waste stages to provide additional air for cooling and to complete the combustion process. The conditions provided in each stage create an environment that biases the bound nitrogen to convert to molecular nitrogen (N2) instead of NOx.

The POC's exit the oxidizing section via the integral exhaust stack tip and are then vented to atmosphere at a termination height of 50'-0". A stainless steel rain hood is offered as an option to provide rain protection at a termination height of 64'-0".



Please note that Information contained in this communication and proposal is confidential, proprietary information. Any unauthorized use, distribution, copying or disclosure of this communication or proposal is prohibited. **Backup Flare** 

### Attachment M Air Pollution Control Device Sheet (FLARE SYSTEM)

Control Device ID No. (must match Emission Units Table):  $2C \ and \ 29E$ 

	Equipment	Information				
1.	Manufacturer: AEREON	2. Method: Elevated flare				
	Model No. SFVP-1236	L Other Describe				
3.	Provide diagram(s) of unit describing capture syste capacity, horsepower of movers. If applicable, state	em with duct arrangement and size of duct, air volume, hood face velocity and hood collection efficiency.				
4.	Method of system used:	Pressure-assisted Non-assisted				
5.	Maximum capacity of flare:	6. Dimensions of stack:				
	1,667 scf/min	Diameter 1 ft.				
	100,000 scf/hr	Height 60 ft.				
7.	Estimated combustion efficiency: (Waste gas destruction efficiency)	<ol> <li>Fuel used in burners:</li> <li>☑ Natural Gas</li> </ol>				
	Estimated: 98 %	— Fuel Oil, Number				
	Minimum guaranteed: 98 %	Other, Specify:				
9.	Number of burners:	11. Describe method of controlling flame:				
	Rating: 1.16e8 BTU/hr					
10.	Will preheat be used?  Yes  No					
12.	Flare height: 60 ft	14. Natural gas flow rate to flare pilot flame per pilot light: 1.03 scf/min				
13.	Flare tip inside diameter: 1 ft	62 scf/hr				
15.	Number of pilot lights:	16. Will automatic re-ignition be used?				
	Total 74400 BTU/hr	🛛 Yes 🗌 No				
17.	If automatic re-ignition will be used, describe the met Pilot is continuously monitored by a thermocou case of a flame-out situation	hod: uple and will provide spark ignition to ignite in the				
18.	<ul> <li>18. Is pilot flame equipped with a monitor?</li> <li>If yes, what type?</li> <li>Thermocouple</li> <li>Infra-Red</li> <li>Ultra Violet</li> <li>Camera with monitoring control room</li> <li>Other, Describe:</li> </ul>					
19.	19. Hours of unit operation per year: pilot - 8,760; scheduled use - 120					

	Steam I	njection		
20. Will steam injection be used?  Yes	🛛 No	21. Steam pressure	PSIG	
		Minimum Expected:		
		Design Maximum		
22. Total Steam flow rate:	LB/hr	23. Temperature:	°F	
24. Velocity	ft/sec	25. Number of jet streams		
26. Diameter of steam jets:	in	27. Design basis for steam injected:		
-		LB steam/LB hvdroc	arbon	
28. How will steam flow be controlled if steam injection is used?				

### Characteristics of the Waste Gas Stream to be Burned

29.		Quantity	Quantity			
20.	Name	Grains of H ₂ S/100 ft ³	(LB/hr, ft ³ /hr, etc)	Source of Material		
	Gas blanket bleed gas		2.2 MMBtu/hr	Waste Gas Header		
	C					
20	Estimate total combustible t	io flare: 1833 ac	of/br I.R/br	or ACF/hr		
50.						
31.	(Maximum mass flow rate of Estimated total flow rate to	f waste gas) 30.56 flare including materials to	scfm. be burned, carrier gases, au	xiliarv fuel. etc.:		
_	1833 acf/hr	LB/hr or ACF/hr	<b>J</b>	<b>,</b> ,		
32.	Give composition of carrier					
		9				
33.	Temperature of emission st	ream:	34. Identify and describe all	auxiliary fuels to be burned.		
		°F		BTU/scf		
	Heating value of emission s			BTU/scf		
	1200		BTU/scf			
	Mean molecular weight of e MW = Ib/Ib-me			BTU/scf		
35	Temperature of flare gas:	°F	36. Flare gas flow rate: 30.5	6 cof/min		
	· · · · · · · · · · · · · · · · · · ·	•	, i i i i i i i i i i i i i i i i i i i			
	Flare gas heat content: 1,2		38. Flare gas exit velocity:			
			of equipment or process unit			
	-		of equipment or process unit			
41.	Describe any air pollution reheating, gas humidificatio		outlet gas conditioning proces	ses (e.g., gas cooling, gas		
	NA	11 <b>)</b> .				
	1111					
12	Describe the collection mat	orial disposal system:				
42.	. Describe the collection material disposal system: NA					
43	Have vou included Flare Co	ontrol Device in the Emis	sions Points Data Summary S	Sheet? Yes		

Please propose m	g parameters. Please propose	and Testing eporting in order to demonstrate compliance with the testing in order to demonstrate compliance with the RECORDKEEPING: see Attachment O			
REPORTING: see Attachment O		TESTING: see Attachment O			
MONITORING:	monitored in order to demons	ocess parameters and ranges that are proposed to be trate compliance with the operation of this process			
RECORDKEEPING: REPORTING:		cordkeeping that will accompany the monitoring. emissions testing for this process equipment on air			
TESTING:	Please describe any proposed pollution control device.	emissions testing for this process equipment on air			
45. Manufacturer's Gua 100% for all gass	aranteed Capture Efficiency for eaces	ch air pollutant.			
46. Manufacturer's Guaranteed Control Efficiency for each air pollutant. VOCs >98% DRE, HAPs >98% DRE					
47. Describe all operat	ing ranges and maintenance proce	edures required by Manufacturer to maintain warranty.			

## FLARE SYSTEMS

## Model 850 FLAMEX Pilot



## **Description**

The Model 850 Pilot is a time-proven product that combines electric spark ignition with continuous spark monitoring, thermocouple monitoring, and retractability. The combination of these highlydemanded features has made the high-alloy, stainless steel Model 850 Pilot one of the most well-received ignition systems on the market. This electric pilot provides a rapid, direct spark every 10 to 20 seconds, ensuring reliable ignition. The Model 850 features an inspirator that induces air into the fuel gas line, creating a combustible mixture for the pilot to ignite. The pilot flame is continuously monitored by an integrated thermocouple, providing for automatic and immediate re-ignition in a flame-out scenario. Additionally, the Model 850 Pilot can be independently retracted to grade for ease of maintenance and inspection while the flare remains in service.

### **Design Features**

- Durable, high-alloy stainless steel construction
- Fully retractable for ease of maintenance
- Low operating costs
- Eliminates the need for costly ladders and platforms
- Rapid ignition and re-ignition response time
- Low fuel consumption
- Designed to operate with 120, 240 VAC, 12, 24 VDC, and solar power
- Designed to maintain a stable flame in up to 150 mph (240 km/hr) winds
- Ease of installation for all retrofit applications



## FLARE SYSTEMS


### PRODUCT SPECIFICATIONS

# Model 850 FLAMEX Pilot

		PILOT HEAD
Materials		=)
Pilot Head:	304 Stainless Steel	A.
	316 Stainless Steel	There are a second and a second a
	310 Stainless Steel	
	Incoloy/ Inconel	
Pilot Body:	304 Stainless Steel	
	316 Stainless Steel	
	310 Stainless Steel	, III
	Incoloy/ Inconel	
Inspirator:	Cast Iron	
Pilot Gas Line:	304 Stainless Steel	
	316 Stainless Steel	
	310 Stainless Steel	
	Incoloy/ Inconel	
		PILOT GAS LINE

# **Specifications**

Tip Length: Weight: Consumption: Fuel: 10 Feet (3.3 m)
75 Ibs (34.1 kg)
62 SCFH of Natural Gas @ 8 psig
Natural Gas, Propane, Butane



🜢 AEREON

# **Design Results and Summary**



Quote No.: Description:	16-10444 SFVP-1236 x 60 Ft Flare System	Customer:	Veolia Water	Location: Antero Clearwater Facility Prepared by: LAM Date: 4/13/2016
AMBIENT CO	ONDITIONS		USCS	SI
Ambient Tem	perature*:		89.6 °F	32 °C
Wind Speed (	Radiation Only):		20 mph	32.2 km/hr
Solar Radiatio *Used only in Brzustow	vski's Radiation Calculation Method.		250 Btu/ft ² -hr	789 W/m ²
Molecular We	eight:		21.31	21.31
Max. Volumet	tric Flow Rate*:		2.4 MMSCFD	67961.7 m ³ /day
Max. Mass Flo	ow Rate:		5620.8 lbs/hr	2549.5 kg/hr
Inlet Gas Tem	perature:		60.0 °F	15.6 °C
	lease: is considered at standard conditions. ALCULATIONS		1.16E+08 Btu/Hr	3.39E+04 kW
Proposed Flar	e Tip:		SFVP-1236	6 Air-Assist Flare
Flara Tin Diam	a ataw		12.0 in	204.8 mm

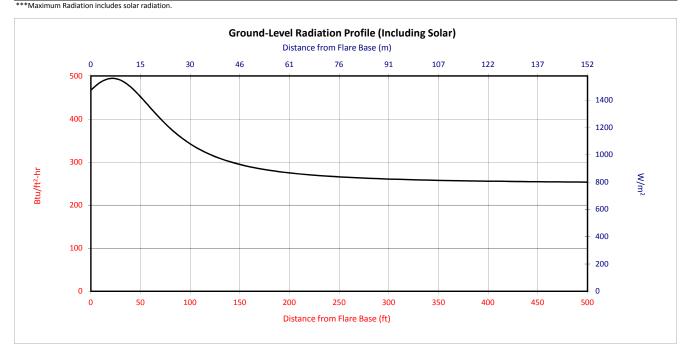
Proposed Flare Tip:	SFVP-1236 Air-Assist Flare		
Flare Tip Diameter:	12.0 in	304.8 mm	
Exit Velocity:	35.5 ft/sec	10.8 m/sec	
Pressure Drop of Tip & Seal:	0.0 psi	0.1 kPa	

### FLARE RISER CALCULATIONS

Minimum Flare Height:	60.0 Ft	18.3 m		
Pressure Drop of Inlet and Riser:	<mark>0.0</mark> psi	0.1 kPa		
Total Pressure Drop of Flare Riser and Tip**:	0.0 psi	0.2 kPa		
**Includes predicted inlet losses.				

#### **RADIATION RESULTS**

Maximum Radiation at Grade***:	494.3 Btu/ft ² -hr	1559.4 W/m ²		
Solar Radiation Considered:	250.0 Btu/ft ² -hr	788.6 W/m ²		
Distance to Maximum Radiation:	20.0 ft	6.1 m		
***Mavimum Padiation includes color radiation				



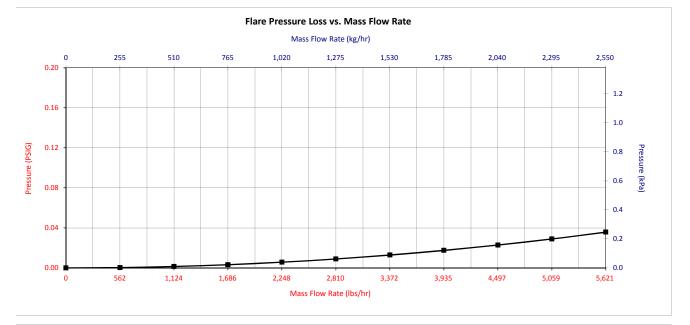
# Pressure/Flow Rate Modeling

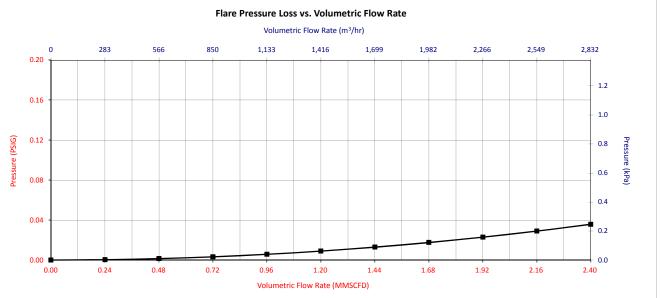


Quote No.:	16-10444	Customer:	Veolia Water	Location: Antero Clearwater Facility
Description:	SFVP-1236 x 60 Ft			Prepared by: LAM
	Flare System			<b>Date:</b> 4/13/2016
INPUT PARAMETERS			USCS	SI
Molecular Weight:		21.31	21.31	
Max. Volumetric Flow Rate*:		2.4 MMSCFD	67968.0 m³/day	
Max. Mass Flow Rate:		5620.8 lbs/hr	2549.5 kg/hr	
Inlet Gas Temperature:			60.0 °F	15.6 °C
*Volumetric flow rate i	s considered at standard conditions.			

#### PRESSURE CALCULATIONS

Proposed Flare Tip:	SFVP-1236 Air-Assist Flare					
Total Pressure Drop of Liquid Seal:	<mark>0.0</mark> psi	0.0 kPa				
Total Pressure Drop of Integral Knockout Drum:	0.0 psi	0.0 kPa				
Total Pressure Drop of Flame Arrestor:	0.0 psi	0.0 kPa				
Total Pressure Drop of Flare System*:	0.04 psi	0.2 kPa				
Flare system pressure drop excludes separators, liquid seals, and flame arrestors.	·					







# **Noise Analysis**

Quote No.:	Quote No.:         16-10444         Customer:         Veolia Water         Location:         Antero Clearwater								
Description:	Prepared by: LAM								
	Flare System			<b>Date:</b> 4/13/2016					
INPUT PARAMETERS			USCS	SI					
Molecular We	eight:		21.31	21.31					
Max. Volumetric Flow Rate*:			2.4 MMSCFD	67968.0 m ³ /day					
Max. Mass Flow Rate:			5620.8 lbs/hr	2549.5 kg/hr					

60.0 °F

15.6 °C

*Volumetric flow rate is considered at standard conditions.

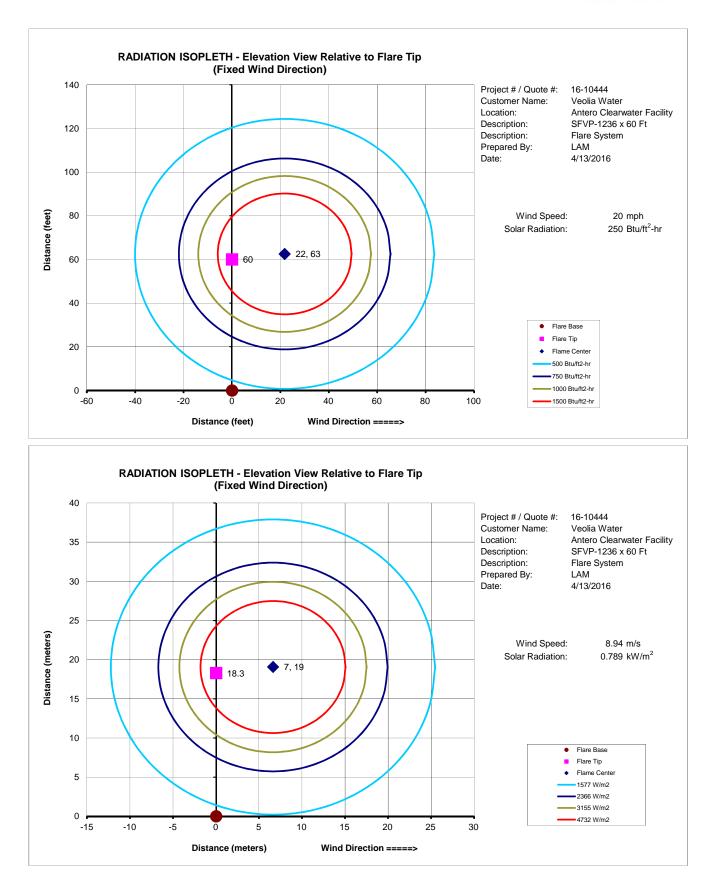
### FLARE TIP CALCULATIONS

Inlet Gas Temperature:

Proposed Flare Tip:	SFVP-1236 Air-Assist Flare							
Flare Tip Diameter:	12.0 in	304.8 mm						
Exit Velocity:	35.5 ft/sec	10.8 m/sec						
Maximum Sound Level:	70.1 dB (A)							







Attachment N. Supporting Emissions Calculations

# **Emission Calculations**

ACCESS ROADS				
PROAD	Paved Facility Roads	AP-42 Section 13.2.1 Paved Roads, Final Section, January 2011.	Paved roads to the facility and inside facility	Oil truck traffic added
TRUCK OFF-LOADIN	NG STATION			
P-1051	Influent water unloading	AP-42 Section 5.2 Equation 1	Influent water is trucked in. Effluent oil is piped. Effluent water is piped and is treated.	Not modified
TRUCK OIL LOADIN	G STATION			
OILLOAD	Oil Offloading	AP-42 Section 5.2 Equation 1	Oil from TK-1065 is trucked out of the facility	New emission source
PRE-TREATMENT				
TK-1055A	Grit Clarifier Tank	WATER9 program. Material Balance Stream 102 as influent water.	Covered and controlled by thermal oxidizer. 75' D x 17' H - 560,000 gallons working volume	Modified emissions due to process change and material balance
TK-1055B	Stage 1 Clarifier Tank	WATER9 program.	Covered and controlled by thermal oxidizer. 75' D x 17' H - 560,000 gallons working volume	Modified emissions due to change in operation
TK-1060A/TK-1060B	Clarifier Pump Tank A and B	WATER9 program.	Covered and controlled by thermal oxidizer. 14' D x 20' H - 21,000 gallons working volume	Modified emissions due to process change and material balance
TK-1070	Equalization Tank	WATER9 program.	Covered and controlled by thermal oxidizer. 56' D x 56' H - 900,000 gallons working volume	Modified emissions due to process change and material balance
TK-1065	Oil Collection Tank	TANKS 4.0.9d. Assume all crude to be conservative.	Covered and controlled by thermal oxidizer. 12' D x 16' H - 12,000 gallons working volume	Modified emissions due to change in throughput
TK-2010	Solids Clarifier Tank	WATER9 program. Solids recycle added in.	Covered and controlled by thermal oxidizer. 66' D x 17' H 385,000 gallons working volume	Modified emissions due to process change and material balance
TK-2015	Clarifier Effluent Tank	WATER9 program.	Covered and controlled by thermal oxidizer. 12' D x 14' H - 10,000 gallons working volume	Modified emissions due to process change and material balance
TK-2040	Thermal Feed Tank	WATER9 program.	Covered and controlled by thermal oxidizer. 62' D x 62' H - 1,240,000 gallons working volume	Modified emissions due to process change and material balance
TK-1120	Stage 1 Sludge Holding Tank	WATER9 program.	Covered and controlled by thermal oxidizer. 14' D x 24' H - 20,000 gallons working volume. Mixed Tank.	New emission source
TK-1105A/TK-1105B	Stage 1 Reaction Tanks	WATER9 program. Solids recycle added in.	Covered and controlled by thermal oxidizer. 14' D x 28' H - 30,000 gallons working volume. Mixed Tank.	New emission sources
TK-1115	Stage 1 Clarifier Pump Tank	WATER9 program.	Covered and controlled by thermal oxidizer. 14' D x 15.5' H - 10,000 gallons working volume.	New emission source
TK-1130	Stage 1 Filtrate Tank	WATER9 program.	Covered and controlled by thermal oxidizer. 6' D x 8' H - 1,000 gallons working volume. Mixed Tank.	New emission source
TK-2020	Stage 2 Sludge Holding Tank	WATER9 program.	Covered and controlled by thermal oxidizer. 26' D x 26' H - 90,000 gallons working volume. Mixed Tank	Modified emissions due to process change and material balance
	Stage 1 Sludge Dewatering	No emissions from the enclosed dewatering system. Emissions are calculated upon disposal however.		New, but no emissions
	Stage 2 Sludge Dewatering	No emissions from the enclosed dewatering system. Emissions are calculated upon disposal however.		Not modified

		-4	ininary and Emissions	
TK-2030	Sludge Filtrate Tank	Tank has been removed from facility		Tank physically removed from facility
DISP1	Dewatered Stage 2 Sludge Disposal	Mass Balance of Stream 126 and assumed short term storage. 10% volatilize based on EPA-453/R-94-080A Section 9		Modified emissions due to throughput change and operation change
DISP3	Dewatered Stage 1 Sludge Disposal	Mass Balance of Stream 118 and assumed short term storage. 10% volatilize based on EPA-453/R-94-080A Section 9		New emission source
THERMAL PROCI	ESS SYSTEM			
	Thermal System	No emissions. Steam from the boiler is used as a heat source. Also contains heat exchangers.		
TK-2320	CIP Tank	Flat cover tank. No emissions. Contains mild acid solution for descaling (dilute hydrochloric or citric)	1,950 gallons	Not modified
E-2076	Deaerator Vent Condenser	Mass Balance Stream 225	Vents to thermal oxidizer	Modified emissions due to process change and material balance
TK-2085	Steam Condensate Flash Tank	Incoming and outgoing streams show only water with no organics. No emissions.	4,800 gallons - non-pressurized bullet tank	Not modified
TK-2180	Boiler Feedwater Tank	Only water with no organics. No emissions.	17.5' D x 17.5' H - 54,200 gallons	Not modified
TK-2149	Brine Maker Tank	Based on surrounding material streams only water without organics. No emissions		Not modified
TK-2120	Process Distillate Level Tank	Influent - Material Balance Streams 226, 251, 261, 271. TANKS 4.0.9d	5,575 gallons - non-pressurized bullet tank	Not modified
TK-2130	Barometric Condenser Hot Well	Due to change in process, VOCs are vented prior to this tank or condensed out and vented downstream in TK-2140. No Emissions	Size is 7,580 working gallon or 18,000 gallons design and vented to atmosphere. Was 100,000 gallon tank working volume and vented to thermal oxidizer	Modified emissions due to process change and material balance. Change in tank size and not vented to thermal oxidizer anymore.
TK-2160	4A Disposal Centrate Tank	Updated material balance shows no VOC vapor emissions from this tank.	Covered - 7,560 gallons working volume - 10' D x 13' 9" H Mixed tank	Modified emissions due to process change and material balance. No longer connected to the thermal oxidizer since there are no VOC emissions from the tank.
DISP2	Salt Disposal	Mass Balance Stream 269 and 283. Assumed 100% of GROs volatilize.	Comprised of streams 4A and 4B	Modified emissions due to process change and material balance
TK-2140	Recovered Water Tank	Material Balance Stream 263	230,000 gallons - Vents to thermal oxidizer	Not modified
TK-2315	Boiler Deaerator Tank	Incoming stream shows only water and no organics. No emissions -pressurized.	Bullet type tank - 15 psi - 9,942 gallons	Not modified
TK-2450	Boiler Blowdown Flash Tank	Based on influent stream to tank, only water without organics. No emissions	1,000 gallons - 7' D x 8.5' H	New tank, but no emissions
TK-2460	4B Disposal Centrate Tank	Updated material balance shows no VOC vapor emissions from this tank.	7,560 gallons working volume - 10' D x 13' 9" H	New tank, but no emissions
CT-2335	Cooling Tower Basin	AP-42 Chapter 13.4 and manufacturer data	Three fans	Not modified

		-4	ninary and Emissions	
H-2185A/B	Boiler A/B	AP-42 Chapter 1.4 and manufacturer spec sheet		Modified due to synthetic minor fuel limitation of 89% of maximum or 3589.2 MMscf/year
	Boiler Chemical Treatment A/B	DeMinimis Source #9 from 45CSR13 Table 45-13B - Boiler water treatment operations		Not modified
POST TREATMENT	SYSTEM			
		Material Balance Streams 402, 405. Material Balance.	Open top -726 500 gal - 64' D x 32'	Not modified
TK-2500	Post Treatment Tank 1	See notes on emission tab		
TK-2550 and TK-2555	Post Treatment Tank 2 and 3	Material Balance Stream 403. See notes on emission tab	open top - 726,500 gal - 64' D x 32'. Aerated tank open top - 363,300 gal - 48' D x 30' Aerated tank	Not modified
CF-2510	Post Treatment Clarifier	Mass Balance Streams 406. Open top tanks and mixed. See notes on emission tab		Not modified
TK-2515	Post Treatment Effulent Tank	Mass Balance Stream 407. WATER9	Closed top - 10,000 gal - 12' D x 14'	Not modified
TK-2520	Post Treatment Sludge Tank	Mass Balance Stream 408 - Mixed tank. WATER9	Open top - 750 gal - 6' D x 6'	Not modified
TK-2545	Product Water Storage Tank	DeMinimis Source #15 from 45CSR13 Table 45-13B - demineralized water tank	Covered 22' D x 24' H - 60,000 gallons	Not modified
CHEMICAL FEED				
TK-4175	Clarifier Polymer Aging Tank	Tank has been removed from facility		Tank physically removed from facility
TK-2800	Breakpoint Chlorination Frac Tank	New Tank - Mobile unit. No emissions of VOC or ammonia.	17,850 gallon tank. 43' L x 8' W x 11'9" H	New tank, but no emissions
TK-4036	Sodium Sulfate Silo	AP-42 8.12 for Sodium Carbonate	90 ton - 2,200 ft^3	Not modified
U-4037/U-4038	Sodium Sulfate Bin Discharger and Feeder	AP-42 8.12 for Sodium Carbonate	200-2000 lbs/hr	Not modified
TK-4039	Sodium Sulfate Day Tank	Inorganic material and wet process - Insignificant emissions	2,200 gallons - was 1,500 gallons in previous version	Tank size change
TK-4046A/TK-4046B	Lime Silo A/B	AP-42 11.17	160 ton - 9,000 ft^3	Not modified
TK-4049A/TK-4049B	Lime Slurry Premix Tank A/B	Tanks have been removed from facility		Tank physically removed from facility
U-4047A/U-4047B	Lime Bin Discharger A/B	AP-42 11.17	1,500 - 8,000 lb/hr	Not modified
TK-4049A/TK-4049B	Lime Slurry Tank A/B	Inorganic material and wet process - no emissions	5,000 gallons each - was 15,000 gallons in previous version	Tank size change
TK-4160	Solids Clarifier Polymer System Aging Tank	Tank has been removed from facility		Tank physically removed from facility
TK-4165	Dewatering Polymer System Aging Tank	Tank has been removed from facility		Tank physically removed from facility
TK-4011	Sodium Bicarbonate Silo	AP-42 8.12 for Sodium Carbonate		Not modified
U-4012/U-4013	Sodium Bicarbonate Bin Discharger and Feeder	AP-42 8.12 for Sodium Carbonate		Not modified
TK-4017	Sodium Bicarbonate Day Tank	Mixed Tank - Inorganic material and wet process - no emissions	950 gallons - was 1,000 gallons in previous version	Tank size change

		-4-1-1	ninaly and Emissions	
TK-4170	Post Treatment Polymer System Aging Tank	Insignificant emissions - Polymer contains no volatiles or other components of concern.	Closed top - 75 gallons	Not modified
U-4075	CO2 Feeder System	CO2 is pressurized and dissolved in water. No emissions from the feeder system due to pressurizing.		Not modified
TK-4000	Ferric Chloride Storage Tank	Inorganic material and wet process - Insignificant emissions	Closed top - 6,000 gallons	Not modified
TK-4020	Caustic Bulk Storage Tank	Sodium hydroxide in dilute solution - Insignificant emissions	Closed top - 7,000 gallons	Not modified
TK-4115	Methanol Bulk Storage Tank	TANKS 4.0.9	Closed top - 8,000 gallons	Emissions change due to change in throughput
TK-4180	Sulfuric Acid Bulk Storage Tank	Tank has been removed from facility		Tank physically removed from facility
TK-4025	Hydrogen Peroxide Tank	Insignificant emissions- inorganic material	6,000 gallons - was 320 gallons in previous version	Tank size change
TK-4080	Sodium Bisulfite Tank	Insignificant emissions- inorganic material	5,400 gallons - was 320 gallons in previous version	Tank size change
TK-4054/4057/4120 /4155	Polymer Totes	Insignificant emissions - Polymer contains no volatiles or other components of concern.	320 gallons	Not modified
TK-4015	Antifoam Tote	Insignificant emissions - Antifoam contains no volatiles or other components of concern.	320 gallons	Not modified
TK-4125	Phosphoric Acid Tote	Insignificant emissions - small tank, inogranic, stable liquid, low vapor pressure	320 gallons	Not modified
TK-4150	Micronutrient Tote	Insignificant Emissions - Micro Stimulant blend of micronutrients, trace minerals, amio acids and	320 gallons	Not modified
TK-4065	Urea Tote	Insignificant Emissions - small tank, insignificant volatility, 50/50 mix water and urea	320 gallons	Not modified
TK-4185	Sodium Hypochlorite Tote	Insignificant emissions - small tank, inorganic material, < 15% solution	320 gallons	Not modified
TK-4190	Hydrex 2252 Tote	Insignificant emissions - small tank, no constituents of concern	320 gallons	Not modified
TK-4200	Calcium Chloride Bulk Tank	Inorganic material and wet process - Insignificant emissions	6,000 gallons	New tank, but no emissions
TK-4210	Hydrex 2233 Totes	Insignificant emissions - small tank, no constituents of concern	320 gallons	New tank, but no emissions
TK-4220	Hydrex 1425 Totes	Insignificant emissions - small tank, no constituents of concern	320 gallons	New tank, but no emissions
TK-4230	Hydrex 1317 Totes	Insignificant emissions - small tank, no constituents of concern	320 gallons	New tank, but no emissions
TK-4240	Hydrex 1565 Totes	Insignificant emissions - small tank, no constituents of concern	320 gallons	New tank, but no emissions
TK-4250	Hydrex 1605 Totes	Insignificant emissions - small tank, no constituents of concern	320 gallons	New tank, but no emissions
TK-4260	Demulsifier Tote	Insignificant emissions - small tank, no constituents of concern	320 gallons	New tank, but no emissions
TK-4270	Crystallizer Antifoam Tote	Insignificant emissions - small tank, no constituents of concern	320 gallons	New tank, but no emissions

TK-4301	Calcium Carbonate Silo	AP-42 8.12 for Sodium Carbonate	36 ton - 1,200 ft^3	New emission source
TK-4309	Calcium Carbonate Hopper	AP-42 8.12 for Sodium Carbonate	25 ft^3	New emission source
TK-4310	Stage 1 Clarifier Polymer Tote	Insignificant emissions - small tank, no constituents of concern	320 gallons	New tank, but no emissions
TK-4255	Antiscalant Tote	Insignificant emissions - small tank, no constituents of concern	320 gallons	New tank, but no emissions
TK-4500	Breakpoint Chlorination Sodium Hypochlorite Tank	Insignificant emissions- inorganic material	4,000 gallons	New tank, but no emissions
GENERAL	•			
	Fugitive Component Leaks	DeMinimis emissions. Most processes are in liquid phase or have <1% VOCs. Once process is in vapor phase, volatiles and oils have been removed or get adsorbed by the solids or otherwise consumed in the		Not modified
U-1080	Thermal Oxidizer	11 MMBtu/hr	Controls gas from waste gas header	Modified equipment - increased capacity
GEN-1	Emergency Generator	EPA Tier 2 emission factors and AP-42 Section 3.3		Modified equipment - increased horsepower and true emergency status per Quad I
U-1090	Emergency Flare	Meant to handle gas blanket bleed system while thermal oxidizer is down for maintenance		New emission source
ENG-2	Fire Water Pump Engine	EPA certified. Will meet 40 CFR Part 60, Subpart IIII emission limits. AP-42 for HAPs		New emission source
VENT1	Fuel Skid Pig Venting	6" receiver expected to operate at 1100 psi with 1025 cubic foot volume at standard conditions		New emission source
TK-SLOP	Fuel Skid Slop Tank	No liquids stored in tank - just dry gas running through. No emissions as it is a closed system.	500 gallons	New tank, but no emissions
HTFUEL1	Fuel Skid Heater 1	2.4 MMBtu/hr natural gas heater - AP-42 Section 1.4 Emission Factors		New emission source
HTFUEL2	Fuel Skid Heater 2	2.4 MMBtu/hr natural gas heater - AP-42 Section 1.4 Emission Factors		New emission source
	Fuel Skid	Will also contain inlet separator, measurement skid, fuel gas scrubber, and pressure vessel - no emissions as closed loop		New equipment, but no emissions

## **Emissions Summary Total**

Company:	Antero Treatment LLC
Facility Name:	Antero Clearwater Facility
Facility Location:	Doddridge County, WV

Source	N	Dx	С	0	VC	00	S	02	PM	-10	PM	-2.5	HA	Ps	CO ₂ e
Source	lb/hr	tpy	lb/hr	tpy	lb/hr	tpy	lb/hr	tpy	lb/hr	tpy	lb/hr	tpy	lb/hr	tpy	tpy
<u>Engines</u>															
Emergency Generator	25.78	1.29	16.83	0.84	2.69	0.13	0.03	0.002	0.96	0.048	0.96	0.048	0.030	0.0015	180
Fire Pump Engine	0.85	0.21	1.11	0.28	0.045	0.011	0.27	0.069	0.066	0.016	0.066	0.016	0.0035	0.00087	38.7
Boilers															
Boiler 1	10.03	39.21	10.17	39.79	1.10	4.31	0.16	0.63	2.75	10.77	2.75	10.77	0.51	1.99	126,393
Boiler 2	10.03	39.21	10.17	39.79	1.10	4.31	0.16	0.63	2.75	10.77	2.75	10.77	0.51	1.99	126,393
Thermal Oxidizer															
Oxidizer, Pilot and Waste Gas- controlled Process Tanks															
Emergency Flare															
Truck Unloading															
Truck Unloading Influent Water					59.22	54.04							0.40	0.36	47,820
Truck Loading of Oil					16.70	8.72									
Cooling Tower															
Cooling Tower									0.94	4.12	0.94	4.12			
<u>Tanks</u>															
Process Tanks					222.62	787.11							0.49	1.39	758
Storage Tanks					0.067	0.25							0.067	0.25	
<u>Heaters</u>															
Fuel Skid Heaters	0.47	2.06	0.40	1.73	0.026	0.11	0.0028	0.012	0.036	0.16	0.036	0.16	0.0089	0.039	1,234
Fugitive Emissions															
Sludge and Salt Disposal					4.66	20.39							0.00077	0.0034	0.032
Bulk Transfer Points									2.65	5.64	0.75	1.59			
Fugitive Dust Emissions									1.41	5.55	0.35	1.36			
Fuel Skid Pig Venting					7.53	0.20							0.18	0.0047	18
Facility PTE =	47.15	81.99	38.68	82.42	315.75	879.57	0.63	1.35	11.57	37.07	8.60	28.83	2.19	6.02	302,835

### UNCONTROLLED POTENTIAL EMISSION SUMMARY

## **Emissions Summary Total**

Company:	Antero Treatment LLC
Facility Name:	Antero Clearwater Facility
Facility Location:	Doddridge County, WV

### CONTROLLED POTENTIAL EMISSION SUMMARY

Source	N	Ox	C	0	VC	00	S	02	PM	-10	PM	-2.5	HA	Ps	CO ₂ e
Source	lb/hr	tpy	lb/hr	tpy	lb/hr	tpy	lb/hr	tpy	lb/hr	tpy	lb/hr	tpy	lb/hr	tpy	tpy
Engines															
Emergency Generator	25.78	1.29	16.83	0.84	2.69	0.13	0.03	0.002	0.96	0.048	0.96	0.048	0.030	0.0015	180
Fire Pump Engine	0.85	0.21	1.11	0.28	0.045	0.011	0.27	0.069	0.066	0.016	0.066	0.016	0.0035	0.00087	38.7
<u>Boilers</u>															
Boiler 1	10.03	39.21	10.17	39.79	1.10	4.31	0.16	0.63	2.75	10.77	2.75	10.77	0.51	1.99	126,393
Boiler 2	10.03	39.21	10.17	39.79	1.10	4.31	0.16	0.63	2.75	10.77	2.75	10.77	0.51	1.99	126,393
Thermal Oxidizer															
Oxidizer, Pilot and Waste Gas- controlled Process Tanks	1.08	4.74	0.93	4.08	4.41	15.58	1.06E-05	4.64E-05	1.34E-04	5.87E-04	1.34E-04	5.87E-04	9.49E-03	2.69E-02	5,939
Emergency Flare	0.16	0.041	0.69	0.068	0.00040	0.0018	4.38E-05	1.92E-04	5.54E-04	2.43E-03	5.54E-04	2.43E-03	1.37E-04	6.01E-04	54
Truck Unloading															
Truck Unloading Influent Water					18.59	16.86							0.12	0.11	15,015
Truck Loading of Oil					16.70	8.72									
Cooling Tower															
Cooling Tower									0.94	4.12	0.94	4.12			
<u>Tanks</u>															
Process Tanks					1.97	7.90							0.013	0.052	483
Storage Tanks					0.067	0.25							0.067	0.25	
Heaters															
Fuel Skid Heaters	0.47	2.06	0.40	1.73	0.026	0.11	0.0028	0.012	0.036	0.16	0.036	0.16	0.0089	0.039	1234
Fugitive Emissions															
Sludge and Salt Disposal					4.66	20.39							0.00077	0.0034	3.18E-02
Bulk Transfer Points									2.65	5.64	0.75	1.59			
Fugitive Dust Emissions									1.41	5.55	0.35	1.36			
Fuel Skid Pig Venting					7.53	0.20							0.18	0.0047	18
Facility PTE =	48.39	86.77	40.30	86.57	58.90	78.78	0.63	1.35	11.57	37.07	8.61	28.84	1.45	4.46	275,749

### **Emissions Summary Total**

Company:	Antero Treatment LLC
Facility Name:	Antero Clearwater Facility
Facility Location:	Doddridge County, WV

Source	BENZENE TOLUENE				ETHYLBENZENE		XYLENES		FORMALDEHYDE		n-HEXANE		METHANOL		AMMONIA*	
	lb/hr	tpy	lb/hr	tpy	lb/hr	tpy	lb/hr	tpy	lb/hr	tpy	lb/hr	tpy	lb/hr	tpy	lb/hr	tpy
<u>Engines</u>																
Emergency Generator	1.70E-02	8.51E-04	6.16E-03	3.08E-04			4.23E-03	2.12E-04	1.73E-03	8.65E-05						
Fire Pump Engine	8.82E-04	2.20E-04	3.86E-04	9.66E-05			2.69E-04	6.73E-05	1.12E-03	2.79E-04						
<u>Boilers</u>																
Boiler 1	5.67E-04	2.22E-03	9.18E-04	3.59E-03					2.02E-02	7.92E-02	4.86E-01	1.90E+00				
Boiler 2	5.67E-04	2.22E-03	9.18E-04	3.59E-03					2.02E-02	7.92E-02	4.86E-01	1.90E+00				
Thermal Oxidizer																
Oxidizer, Pilot and Waste Gas-controlled Process Tanks																
Emergency Flare																
Truck Unloading																
Truck Unloading Influent Water	2.89E-01	2.64E-01	2.25E-02	2.05E-02	1.48E-02	1.35E-02	7.01E-02	6.40E-02			1.70E-04	1.55E-04				
Truck Loading of Oil																
Cooling Tower																
Cooling Tower																
<u>Tanks</u>																
Process Tanks	2.24E-01	5.86E-01	2.15E-01	6.40E-01	7.31E-03	2.35E-02	3.84E-02	1.36E-01					-		59.65	251.90
Storage Tanks							-						6.67E-02	2.46E-01	0.29	1.18
Heaters																
Fuel Skid Heaters									3.53E-04	1.55E-03						
Fugitive Emissions																
Sludge and Wetcake Disposal	3.94E-04	1.73E-03	2.27E-04	9.96E-04	1.10E-05	4.83E-05	1.38E-04	6.06E-04							0.071	0.31
Bulk Transfer Points																
Fugitive Dust Emissions							-	-					-			
Fuel Skid Pig Venting	5.37E-03	1.40E-04	1.51E-02	3.92E-04	3.22E-03	8.37E-05	2.79E-03	7.25E-05			1.53E-01	3.99E-03				
Facility PTE =	0.54	0.86	0.26	0.67	0.025	0.037	0.12	0.20	0.044	0.16	1.13	3.80	0.067	0.25	60.0	253.4

#### SPECIATED HAPS UNCONTROLLED POTENTIAL EMISSION SUMMARY

*Ammonia is not a HAP but is included in the speciated table

## **Emissions Summary Total**

Company:	Antero Treatment LLC
Facility Name:	Antero Clearwater Facility
Facility Location:	Doddridge County, WV

BENZENE TOLUENE ETHYLBENZENE XYLENES FORMALDEHYDE n-HEXANE METHANOL AMMONIA*																
Source	BENZ	ENE	TOLU	IENE	ETHYLB	ENZENE	XYL	ENES	FORMAL	DEHYDE	n-HE			ANOL	AMM	JNIA*
oburee	lb/hr	tpy	lb/hr	tpy												
<u>Engines</u>																
Emergency Generator	1.70E-02	8.51E-04	6.16E-03	3.08E-04			4.23E-03	2.12E-04	1.73E-03	8.65E-05			-			
Fire Pump Engine	8.82E-04	2.20E-04	3.86E-04	9.66E-05			2.69E-04	6.73E-05	1.12E-03	2.79E-04			-			
<u>Boilers</u>																
Boiler 1	5.67E-04	2.22E-03	9.18E-04	3.59E-03					2.02E-02	7.92E-02	4.86E-01	1.90E+00				
Boiler 2	5.67E-04	2.22E-03	9.18E-04	3.59E-03					2.02E-02	7.92E-02	4.86E-01	1.90E+00	-			
Thermal Oxidizer																
Oxidizer, Pilot and Waste Gas-controlled Process Tanks	4.42E-03	1.15E-02	4.20E-03	1.24E-02	1.42E-04	4.52E-04	7.06E-04	2.48E-03	1.32E-06	5.80E-06	3.18E-05	1.39E-04			1.15	4.88
Emergency Flare	1.53E-07	6.71E-07	2.48E-07	1.09E-06					5.47E-06	2.40E-05	1.31E-04	5.75E-04				
Truck Unloading																
Truck Unloading Influent Water	9.08E-02	8.24E-02	7.06E-03	6.40E-03	4.65E-03	4.22E-03	2.20E-02	2.00E-02			5.34E-05	4.85E-05				
Truck Loading of Oil													-			
Cooling Tower																
Cooling Tower																
<u>Tanks</u>																
Process Tanks	3.29E-03	1.32E-02	5.20E-03	2.08E-02	2.24E-04	8.98E-04	3.07E-03	1.23E-02					-		1.97	7.88
Storage Tanks													6.67E-02	2.46E-01	0.29	1.18
<u>Heaters</u>																
Fuel Skid Heaters									3.53E-04	1.55E-03			-			
Fugitive Emissions																
Sludge and Wetcake Disposal	3.94E-04	1.73E-03	2.27E-04	9.96E-04	1.10E-05	4.83E-05	1.38E-04	6.06E-04					-		0.071	0.31
Bulk Transfer Points													-			
Fugitive Dust Emissions													-			
Fuel Skid Pig Venting	5.37E-03	1.40E-04	1.51E-02	3.92E-04	3.22E-03	8.37E-05	2.79E-03	7.25E-05			1.53E-01	3.99E-03	-			
Facility PTE =	0.12	0.11	0.040	0.049	0.0082	0.0057	0.033	0.036	0.044	0.16	1.13	3.81	0.067	0.25	3.49	14.25

### SPECIATED HAPS CONTROLLED POTENTIAL EMISSION SUMMARY

*Ammonia is not a HAP but is included in the speciated table

## **Emergency Generator Emission Calculations**

Company:	Antero Treatment LLC
Facility Name:	Antero Clearwater Facility
Facility Location:	Doddridge County, WV
Source Description:	Emergency Generator
Emission Unit ID:	GEN-1

#### Source Information - Per Engine

Engine Make/Model	Mitsubishi	S16R-Y2PTAW2-1
Generator Make/Model	Kohler	2000REOZMD
Generator Rating	2,000	kWe
Horsepower at Rated kW	2,923	bhp
Fuel Consumption	160.1	gallons/hr
Heating Value ¹	21.94	MMBtu/hr
Density of Fuel	7.10	lb/gal
Fuel Heating Value	19,300	Btu/lb
Operating Hours ²	100	hrs/yr
Notes:		

1) Calculated

2) Generator will be used for emergency purposes only with 100 hours/year allotted for testing and maintenance.

3) Generator will only be used for safe shut down of the facility during a power outage and not for normal operation.

### Potential Emissions per Generator

Pollutant	Emissi	on Factor⁴	Estimated Emissions		ions	Source of Emissions Factors
ronatant	(lb/MMBtu)	(g/bhp-hr)	(lb/hr)	(lb/yr)	(tpy)	
NOx		4.0	25.78		1.29	EPA Certification data
со		2.6	16.83		0.84	EPA Tier 2 Nonroad Diesel Engine Emission Factor per Quad I
VOC		0.42	2.69		0.13	EPA Certification data for Total Hydrocarbons
SO ₂	1.52E-03		0.033		0.0017	AP-42, Chapter 3.4, Table 3.4-1; 15 ppm sulfur
PM ₁₀		0.15	0.96		0.048	EPA Tier 2 Nonroad Diesel Engine Emission Factor per Quad I
PM _{2.5}		0.15	0.96		0.048	EPA Tier 2 Nonroad Diesel Engine Emission Factor per Quad I
Acetaldehyde	2.52E-05		5.53E-04	0.055	2.76E-05	AP-42, Chapter 3.4, Table 3.4-3
Acrolein	7.88E-06		1.73E-04	0.017	8.64E-06	AP-42, Chapter 3.4, Table 3.4-3
Benzene	7.76E-04		1.70E-02	1.70	8.51E-04	AP-42, Chapter 3.4, Table 3.4-3
Formaldehyde	7.89E-05		1.73E-03	0.17	8.65E-05	AP-42, Chapter 3.4, Table 3.4-3
Toluene	2.81E-04		6.16E-03	0.62	3.08E-04	AP-42, Chapter 3.4, Table 3.4-3
Xylenes	1.93E-04		4.23E-03	0.42	2.12E-04	AP-42, Chapter 3.4, Table 3.4-3
Total HAPS			0.030	2.99	0.0015	
Dellutent	Emissi	on Factor	Est	imated Emiss	ions	Ocurre of Entire Inc.
Pollutant	(kg/l	MMBtu)	(lb/hr)		(tpy)	Source of Emissions Factors
CO ₂	7	3.96	3,586		179.3	40 CFR Part 98, Subpart C, Table C-1
CH ₄	0.	.003	0.15		0.0073	40 CFR Part 98, Subpart C, Table C-2
N ₂ O	0.	0006	0.029		0.0015	40 CFR Part 98, Subpart C, Table C-2
CO ₂ e			3,598		179.9	40 CFR Part 98, Subpart A, Table A-1

4) CO and PM emissions factors are per the 40 CFR Part 60 Subpart IIII limits for an emergency engine of this size. The Tested Certification limits included on the spec sheet are within these limits.

The NOx and VOC emission factors are the tested certification limits as the total of NOx and HC fall within the 40 CFR Part 60 Subpart IIII limits.

## Fire Water Pump Engine

Company:	Antero Treatment LLC
Facility Name:	Antero Clearwater Facility
Facility Location:	Doddridge County, WV
Source Description:	Fire Water Pump Engine
Emission Unit ID:	ENG-2

#### Source Information - Per Engine

Engine Make/Model	John Dee	re 4045HFC28E
Fire Water Pump Model	Clarke J	IU4H-UFADR0
Displacement	4.5	Liter
Horsepower	136	bhp
Fuel Consumption	6.9	gallons/hr
Heating Value ¹	0.94	MMBtu/hr
Density of Fuel	7.10	lb/gal
Fuel Heating Value	19,300	Btu/lb
Operating Hours ²	500	hrs/yr
Notes:		

Notes:

1) Calculated

2) Fire pump engine will be used for emergency purposes only with 500 hours/year allotted for testing and maintenance.
 3) Engine pump will be used to provide fire water from the fire loop to the cooling tower only in case of an emergency.

#### Potential Emissions per Engine

Pollutant	Emiss	ion Factor	Estimated Emissions		ions	Source of Emissions Factors
Foliatalit	(lb/MMBtu)	(g/bhp-hr)	(lb/hr)	(lb/yr)	(tpy)	Source of Emissions Factors
NOx		2.85	0.85		0.21	40CFR Part 60 Subpart IIII, Table 4 minus VOC emission factor
СО		3.70	1.11		0.28	40CFR Part 60 Subpart IIII, Table 4
VOC		0.15	0.045		0.011	EPA Certificate Data
SO ₂	2.90E-01		0.27		0.069	AP-42, Chapter 3.3-1
PM ₁₀		0.22	0.066		0.016	40CFR Part 60 Subpart IIII, Table 4
PM _{2.5}		0.22	0.066		0.016	40CFR Part 60 Subpart IIII, Table 4
Acetaldehyde	7.67E-04		7.25E-04	0.36	1.81E-04	AP-42, Chapter 3.3-2
Acrolein	9.25E-05		8.74E-05	0.044	2.19E-05	AP-42, Chapter 3.3-2
Benzene	9.33E-04		8.82E-04	0.44	2.20E-04	AP-42, Chapter 3.3-2
Formaldehyde	1.18E-03		1.12E-03	0.56	2.79E-04	AP-42, Chapter 3.3-2
Toluene	4.09E-04		3.86E-04	0.19	9.66E-05	AP-42, Chapter 3.3-2
Xylenes	2.85E-04		2.69E-04	0.13	6.73E-05	AP-42, Chapter 3.3-2
Total HAPS			0.0035	1.73	0.00087	
Dellutent	Emiss	ion Factor	Est	imated Emiss	ions	October of Entireiting Factors
Pollutant	(kg/	MMBtu)	(lb/hr)		(tpy)	Source of Emissions Factors
CO ₂	7	3.96	154.4		38.61	40 CFR Part 98, Subpart C, Table C-1
CH₄	0	.003	0.0063		0.0016	40 CFR Part 98, Subpart C, Table C-2
N ₂ O	0.	0006	0.0013		0.00031	40 CFR Part 98, Subpart C, Table C-2
CO ₂ e			155.0		38.75	40 CFR Part 98, Subpart A, Table A-1

## **Natural Gas Fired Boiler Emissions**

Company:	Antero Treatment LLC
Facility Name:	Antero Clearwater Facility
Location:	Doddridge County, WV
Source Description:	Steam Boilers A and B
Emission Unit IDs:	H-2185A and H-2185B

#### Source Information

Source Description:		Boilers
Hours of Operation	8,760	hr/yr
Design Heat Rate per Boiler	275.3	MMBtu/hr
Fuel Use Factor	0.89	
Number of Boilers	2	
Fuel Heat Value	1,200	Btu/scf
Fuel Use for both Boilers	3,589.2	MMscf/yr
Fuel Use for both Boilers	0.46	MMscf/hr

Fuel Heat Value based on natural gas in the area of the Facility

Hourly fuel use is based on the maximum fuel for full operation of both boilers. Annual fuel use is based on an 89% fuel use limit for both boilers in total. *Potential Emissions per Boiler*¹

Pollutant	Emission Factor	Emissions	Emissions	Emission Factor
Poliutant	(lb/MMBtu)	(lb/hr)	(tpy)	Source
NO _X	0.036	10.03	39.21	Manufacturer Spec Sheet (converted from ppmw)
CO	0.037	10.17	39.79	Manufacturer Spec Sheet (converted from ppmw)
VOC	0.004	1.10	4.31	Manufacturer Spec Sheet
PM ₁₀	0.010	2.75	10.77	Manufacturer Spec Sheet
PM _{2.5}	0.010	2.75	10.77	Manufacturer Spec Sheet
Pollutant	Emission Factor	Emissions	Emissions	Emission Factor
Poliutant	(lb/MMscf)	(lb/hr)	(tpy)	Source
SO ₂	0.6	0.16	0.63	AP-42 Ch. 1.4 Table 1.4-2
Lead	0.0005	0.00013	0.00053	AP-42 Ch. 1.4 Table 1.4-2
Pollutant	Emission Factor	Emissions	Emissions	Emission Factor
Foliutant	(lb/MMscf)	(lb/hr)	(tpy)	Source
Benzene	2.10E-03	0.00057	0.0022	AP-42 Ch. 1.4 Table 1.4-3
Dichlorobenzene	1.20E-03	0.00032	0.0013	AP-42 Ch. 1.4 Table 1.4-3
Formaldehyde	7.50E-02	0.020	0.079	AP-42 Ch. 1.4 Table 1.4-3
n-Hexane	1.80E+00	0.49	1.90	AP-42 Ch. 1.4 Table 1.4-3
Naphthalene	6.10E-04	0.00016	0.00064	AP-42 Ch. 1.4 Table 1.4-3
Toluene	3.40E-03	0.00092	0.0036	AP-42 Ch. 1.4 Table 1.4-3
Other HAPs	8.82E-05	0.000024	0.000093	AP-42 Ch. 1.4 Table 1.4-3-sum of minor HAPs
Total HAPs	1.88E+00	0.51	1.99	AP-42 Ch. 1.4 Table 1.4-3
Pollutant	Emission Factor	Emissions	Emissions	Emission Factor
Poliutant	(kg/MMBtu)	(lb/hr)	(tpy)	Source
Carbon Dioxide	53.06	32,282	126,263	40 CFR Part 98, Subpart C, Table C-1
Methane	0.001	0.61	2.38	40 CFR Part 98, Subpart C, Table C-2
Nitrous Oxide	0.0001	0.061	0.24	40 CFR Part 98, Subpart C, Table C-2
CO ₂ e		32,316	126,393	40 CFR Part 98, Subpart A, Table A-1

Notes

1. Total fuel usage is assumed to be equally split between the two boilers for emissions purposes; however in actual operations, one boiler may operate more than the other. Fuel usage is total for both boilers and may or may not be not be used equally between both boilers, however total boiler emissions and fuel usage will not be exceeded regardless of how the fuel is used in actual operations.

## **Thermal Oxidizer Combustion Emissions**

Company:	Antero Treatment LLC
Facility Name:	Antero Clearwater Facility
Facility Location:	Doddridge County, WV
Source Description:	Thermal Oxidizer for Waste Gas Header
Emission Unit ID:	U-1080

#### Combustion Emissions

Thermal Oxidizer Rating ¹ :	11.00	MMBtu/hr
Gas Heating Value ² :	1,200	Btu/scf
Hours of Operation:	8,760	hr/yr

Pollutant	Emission Factor (Ib/MMBtu)	Emissions ³ (Ibs/hr)	Emissions ³ (tons/yr)
Particulate Matter (PM/PM ₁₀ /PM _{2.5} )	N/A - Smokeless Design		
Sulfur Dioxide (SO ₂ )	N/A - Combusted Gas has no Sulfur		
Nitrogen Oxides (NO _x )		1.08	4.73
Carbon Monoxide (CO)		0.93	4.07

¹ Maximum heat input is used to calculate emissions, so as to be conservative.

² Methane with a heating value of 1200 Btu/hr will be added to the thermal oxidizer to assist in combustion.
³ Emissions from manufacturer data.

#### NOx Emissions from Combusting Ammonia

The thermal oxidizer is designed such that the vented waste gas goes through multiple stages of combustion allowing streams heavy in nitrogen (i.e. from ammonia) to convert to molecular nitrogen rather than NOx thus there are no extra emissions of NOx from ammonia combustion.

Pollutant	Emissions (Ibs/hr)	Emissions (tons/yr)	
Nitrogen Oxides (NO _x )	0.00	0.00	

#### Pilot Emissions

Pilot Heating Value:	1,200	Btu/scf	
Hours of Operation:	8,760	hr/yr	
Total Pilot Natural Gas Usage 6:	1.50E-05	MMscf/hr	

Pollutant	Emission Factor (Ib/MMscf) ⁴	Emissions (Ibs/hr)	Emissions (tons/yr)
Particulate Matter (PM/PM ₁₀ /PM _{2.5} )	7.6	1.34E-04	5.87E-04
Nitrogen Oxides (NO _x )	100	1.76E-03	7.73E-03
Sulfur Dioxide (SO ₂ )	0.6	1.06E-05	4.64E-05
Carbon Monoxide (CO)	84	1.48E-03	6.49E-03
Volatile Organic Compounds (VOC)	5.5	9.71E-05	4.25E-04
Benzene	2.10E-03	3.71E-08	1.62E-07
Toluene	3.40E-03	6.00E-08	2.63E-07
Formaldehyde	7.50E-02	1.32E-06	5.80E-06
n-Hexane	1.80E+00	3.18E-05	1.39E-04
Total HAPs ^{4,5}	1.88	3.32E-05	1.45E-04

⁴ Emission Factors from AP-42 Tables 1.4-1, 1.4-2, 1.4-3, and 1.4-4 (7/98).

⁵ Sum of Emissions Factors published for pollutants classified as "HAPS" under AP-42 Table 1.4-3.
⁶ Typical pilot gas usage

### Total Thermal Oxidizer Emissions

Pollutant	Total Potential Emission Rate (Ibs/hr)	Total Potential Emission Rate (tons/year)	
Particulate Matter (PM/PM ₁₀ /PM _{2.5} )	1.34E-04	5.87E-04	
Nitrogen Oxides (NO _x )	1.08	4.74	
Sulfur Dioxide (SO ₂ )	1.06E-05	4.64E-05	
Carbon Monoxide (CO)	0.93	4.08	
Volatile Organic Compounds (VOC)	9.71E-05	4.25E-04	
Total HAPs	3.32E-05	1.45E-04	

#### Greenhouse Gas Emissions

Pollutant	Emission Factor	Emissions	Emissions	Emission Factor
Foliutant	(kg/MMBtu)	(lb/hr)	(tpy)	Source
Carbon Dioxide	53.06	1,292.0	5,659.0	40 CFR Part 98, Subpart C, Table C-1
Methane	0.001	0.024	0.11	40 CFR Part 98, Subpart C, Table C-2
Nitrous Oxide	0.0001	0.0024	0.011	40 CFR Part 98, Subpart C, Table C-2
CO ₂ e		1,293.3	5,664.8	40 CFR Part 98, Subpart A, Table A-1

## **Emergency Flare Combustion Emissions**

Company:	Antero Treatment LLC
Facility Name:	Antero Clearwater Facility
Facility Location:	Doddridge County, WV
Source Description:	Emergency Gas Blanket Flare
Emission Unit ID:	U-1090

#### **Combustion Emissions - Maintenance Use**

Flare Rating ¹ :	2.20	MMBtu/hr
Gas Heating Value ² :	1,200	Btu/scf
Hours of Operation ¹ :	120	hr/yr

Pollutant	Emission Factor ³ (Ib/MMBtu)	Emissions (Ibs/hr)	Emissions (tons/yr)
Particulate Matter (PM/PM ₁₀ /PM _{2.5} )	N/A - Smokeless Design		
Sulfur Dioxide (SO ₂ )	N/A - Combusted Gas has no Sulfur		
Nitrogen Oxides (NO _x )	0.068	0.15	0.0090
Carbon Monoxide (CO)	0.31	0.68	0.041

¹ Flare will be used for 5 days of annual maintenance during shutdown for gas blanket bleed system. Bleed system is rated at 2.2 MMBtu/hr. ² Typical heating value of gas at facility

³ Emission Factors from Table 13.5-1 and 13.5-2 of AP-42 Section 13.5 (April 2015)

#### Pilot Emissions - Continuous Use

Pilot Heating Value:	1,200	Btu/scf	
Hours of Operation ⁶ :	8,760	hr/yr	
Total Pilot Natural Gas Usage ⁶ :	6.20E-05	MMscf/hr	

Pollutant	Emission Factor (Ib/MMscf) ⁴	Emissions (Ibs/hr)	Emissions (tons/yr)
Particulate Matter (PM/PM ₁₀ /PM _{2.5} )	7.6	5.54E-04	2.43E-03
Nitrogen Oxides (NO _x )	100	7.29E-03	3.19E-02
Sulfur Dioxide (SO ₂ )	0.6	4.38E-05	1.92E-04
Carbon Monoxide (CO)	84	6.13E-03	2.68E-02
Volatile Organic Compounds (VOC)	5.5	4.01E-04	1.76E-03
Benzene	2.10E-03	1.53E-07	6.71E-07
Toluene	3.40E-03	2.48E-07	1.09E-06
Formaldehyde	7.50E-02	5.47E-06	2.40E-05
n-Hexane	1.80E+00	1.31E-04	5.75E-04
Total HAPs ^{4,5}	1.88	1.37E-04	6.01E-04

⁴ Emission Factors from AP-42 Tables 1.4-1, 1.4-2, 1.4-3, and 1.4-4 (7/98).

⁵ Sum of Emissions Factors published for pollutants classified as "HAPS" under AP-42 Table 1.4-3.

⁶ Pilot gas usage from manufacturer specification. Assumed the pilot would be used continuously.

### Total Flare Emissions

Pollutant	Total Potential Emission Rate (Ibs/hr)	Total Potential Emission Rate (tons/year)
Particulate Matter (PM/PM ₁₀ /PM _{2.5} )	5.54E-04	2.43E-03
Nitrogen Oxides (NO _x )	0.16	0.041
Sulfur Dioxide (SO ₂ )	4.38E-05	1.92E-04
Carbon Monoxide (CO)	0.69	0.068
Volatile Organic Compounds (VOC)	4.01E-04	1.76E-03
Total HAPs	1.37E-04	6.01E-04

#### Greenhouse Gas Emissions

Pollutant	Emission Factor	Emissions	Emissions	Emission Factor
Fonutant	(kg/MMBtu)	(lb/hr)	(tpy)	Source
Carbon Dioxide	53.06	266.7	53.69	40 CFR Part 98, Subpart C, Table C-1
Methane	0.001	0.0050	0.0010	40 CFR Part 98, Subpart C, Table C-2
Nitrous Oxide	0.0001	0.00050	0.00010	40 CFR Part 98, Subpart C, Table C-2
CO ₂ e		12.3	53.75	40 CFR Part 98, Subpart A, Table A-1

## Truck Unloading Emissions

Company:	Antero Treatment LLC
Facility Name:	Antero Clearwater Facility
Facility Location:	Doddridge County, WV
Source Description:	Unloading Influent Water from Trucks
Emission Unit ID:	P-1051

#### AP - 42, Chapter 5.2 L_L = 12.46 x S x P x M / T

- L_L = Loading Loss Emission Factor (lbs VOC/1000 gal loaded)
  - S = Saturation Factor
  - P = True Vapor Pressure of the Loaded Liquid (psia)
  - M = Vapor Molecular Weight of the Loaded Liquid (lbs/lbmol)
  - T = Temperature of Loaded Liquid (^oR)

#### VOC Emissions (tpy) = L_L (lbs VOC/1000 gal) * 42 gal/bbl * 365 days/year * production (bbl/day)

#### UNCONTROLLED

					L	Unloading	VOC	Benzene	Toluene	E-benzene	Xylenes	n-Hexane	CO ₂ e
Source	S ¹	P (psia) ²	M ³	T (ºF) ⁴	(lb/1000 gal)	(bbl/day)	(tpy)	(tpy)	(tpy)	(tpy)	(tpy)	(tpy)	(tpy)
Influent Water	0.6	0.37	22.56	66.6	0.12	60,000	54.04	0.26	0.021	0.014	0.064	0.00016	47,820.03

					L	Unloading	VOC	Benzene	Toluene	E-benzene	Xylenes	n-Hexane	CO ₂ e
Source	S ¹	P (psia) ²	M ³	T (ºF) ⁴	(lb/1000 gal)	(bbl/hr)	(lb/hr)	(lb/hr)	(lb/hr)	(lb/hr)	(lb/hr)	(lb/hr)	(lb/hr)
Influent Water	0.6	0.37	22.56	66.6	0.12	12,000	59.22	0.29	0.022	0.015	0.070	0.00017	52,405.52

#### CONTROLLED

					L	Unloading	VOC	Benzene	Toluene	E-benzene	Xylenes	n-Hexane	CO ₂ e
Source	S ¹	P (psia) ²	M ³	T (ºF) ⁴	(lb/1000 gal)	(bbl/day)	(tpy)	(tpy)	(tpy)	(tpy)	(tpy)	(tpy)	(tpy)
Influent Water	0.6	0.37	22.56	66.6	0.12	60,000	16.86	0.082	0.0064	0.0042	0.020	0.000048	15,015.49

					L	Unloading	VOC	Benzene	Toluene	E-benzene	Xylenes	n-Hexane	CO ₂ e
Source	S ¹	P (psia) ²	M ³	T (ºF) ⁴	(lb/1000 gal)	(bbl/hr)	(lb/hr)	(lb/hr)	(lb/hr)	(lb/hr)	(lb/hr)	(lb/hr)	(lb/hr)
Influent Water	0.6	0.37	22.56	66.6	0.12	12,000	18.59	0.091	0.0071	0.0047	0.022	0.000053	16,455.33

Notes: 1. Saturation factor from AP-42, Table 5.2-1 (Submerged loading: dedicated normal service).

2. Vapor pressure is referenced from ProMax runs for produced water from wells in the area of the facility.

3. Molecular weight of the vapor is referenced from ProMax runs for produced water from wells in the area of the facility. A 20% buffer was added to account for variability in the produced water.

- 4. Temperature based on the temperature used in the ProMax runs corresponding to the vapor pressure.
- 5. HAPs and CO2e calculated using the relative weight percentages of the corresponding ProMax runs.
- 6. Short term loading assumes the maximum rate of 8400 gallons per minute when all 16 bays are used.
- 7. Influent water is unloaded into TK-1055A/B. This tank is controlled by the thermal oxidizer at 98%. Assume 70% of the unloading vapors are captured and controlled for a total of 68.6% control efficiency.
- 8. Although the influent water can be a mix of produced water and water from drilling and completion activities, it was assumed for the calculation that the influent water will be 100% produced water as that has a higher percentage of VOCs than flowback water.

## **Truck Loading Emissions**

Company:	Antero Treatment LLC
Facility Name:	Antero Clearwater Facility
Facility Location:	Doddridge County, WV
Source Description:	Loading Oil from TK-1065
Emission Unit ID:	OILLOAD

## AP - 42, Chapter 5.2 $L_{L} = 12.46 \times S \times P \times M / T$

L_L = Loading Loss Emission Factor (lbs VOC/1000 gal loaded)

- S = Saturation Factor
- P = True Vapor Pressure of the Loaded Liquid (psia)
- M = Vapor Molecular Weight of the Loaded Liquid (lbs/lbmol)
- T = Temperature of Loaded Liquid (°R)

## UNCONTROLLED

					L	Loading	VOC
Source	S ¹	P (psia) ²	M ³	T (⁰F) ⁴	(lb/1000 gal)	(bbl/day)	(tpy)
Oil from TK-1065	0.6	3.10	50.00	65.0	2.21	515	8.72

					L	Loading ⁵	VOC
Source	S ¹	P (psia) ²	M ³	T (ºF) ⁴	(lb/1000 gal)	(bbl/hr)	(lb/hr)
Oil from TK-1065	0.6	3.10	50.00	65.0	2.21	180	16.70

Notes:

1. Saturation factor from AP-42, Table 5.2-1 (Submerged loading: dedicated normal service).

2. Vapor pressure is referenced from AP-42 Table 7.1-2 for Crude Oil and 65 deg F.

- 3. Molecular weight of the vapor is referenced from AP-42 Table 7.1-2 for Crude Oil.
- 4. Temperature based referenced from average temperature in the area.
- 5. Short term loading assumes one truck per hour with an 180 bbl truck.

## **Cooling Tower Emissions**

Company:	Antero Treatment LLC
Facility Name:	Antero Clearwater Facility
	Doddridge County, WV
Source Description:	Cooling Tower Drift Loss
Emission Unit ID:	CT-2335

Circulation Rate: 34,500 g Operating Hours: 8,760 h

) gpm hrs/yr TDS:

5,450 ppm

Drift Loss: 0.001 %

Emission Source	Circulation rate (gal/hr)	Circulating Water TDS content (ppm)	Liquid Drift Loss (%)	Water Density (Ibs/gal)	Operating hours (hrs/yr)	PM10 (Ib/hr)	PM10 (ton/yr)
Cooling Tower	2,070,000	5,450	0.001	8.34	8,760	0.94	4.12

Notes:

- 1. Circulation rate and drift loss based on design data.
- 2. Circulating water TDS from data on expected influent water streams.
- 3. Design data shows an evaporation rate of 472 gpm, however there are no volatile compounds in the water for evaproation emissions.
- 4. Emissions calculated using AP-42 Chapter 13.4 guidance. "Conservatively high PM-10 emissions can be obtained by multiplying the total drift factor by TDS and assume that upon evaporation all are PM-10".

## Circulation Water Quality (based on 10 COC)

	Units	Average Concentration
Cations:		
Calcium	mg/L as Ca	< 250
Magnesium	mg/L as Mg	< 0.2
Sodium	mg/L	< 1,269
Potassium	mg/L	< 0.5
Barium	mg/L	< 0.5
Strontium	mg/L	< 0.5
Total Iron	mg/L	< 0.1
Ammonium	mg/L	< 37.5
Manganese	mg/L	< 0.1
Lithium	mg/L	< 0.5
Anions:		
Bicarbonate	mg/L	< 1,460
Carbonate	mg/L	< 3.1
Hydroxide	mg/L	< 0.1
Sulfate	mg/L	< 10
Bromide	mg/L	< 0.2
Chloride	mg/L	< 950
Nitrate	mg/L	< 1,328

	Units	Average Concentration
Other Constituents:		
pН	S.U.	7.5 – 8.5
Water Temperature	deg F	80 - 90
Silica	mg/L	< 0.5
Total Dissolved Solids (calculated)	mg/L	< 5,450
Total Alkalinity	mg/L as CaCO ₃	< 1,205
Total Suspended Solids	mg/L	< 25
Free Oil & Grease (> 20 µm)	mg/L	< 0.5

## Waste Gas Header Emission Sources

Company:	Antero Treatment LLC
Facility Name:	Antero Clearwater Facility
Facility Location:	Doddridge County, WV
Source Description:	Tanks going to the Waste Gas Header

#### Uncontrolled Emissions

Pollutant	TK-1	055A	TK-10	60A/B	TK-	1070	TK-11	05A/B	TK-1	055B	TK-1	1115	TK-2	2010	TK-2	2015
	(lb/hr)	(tpy)	(lb/hr)	(tpy)	(lb/hr)	(tpy)	(lb/hr)	(tpy)	(lb/hr)	(tpy)	(lb/hr)	(tpy)	(lb/hr)	(tpy)	(lb/hr)	(tpy)
VOCs	33.38	52.14	8.25	7.72	8.62	9.32	1.05	4.39	15.37	53.85	2.19	7.66	14.71	53.33	2.29	8.13
Ammonia	6.18	23.54	0.24	0.22	0.25	0.26	0.34	1.43	5.63	22.92	0.057	0.20	4.03	17.11	0.058	0.21
Benzene	0.062	0.12	0.019	0.017	0.020	0.023	0.0084	0.034	0.036	0.12	0.0045	0.016	0.025	0.094	0.0046	0.016
Ethylbenzene	0.0024	0.0061	0.00025	0.00023	0.00028	0.00039	0.00018	0.00074	0.0016	0.0062	0.000058	0.00022	0.0012	0.0047	0.000061	0.00022
Toluene	0.070	0.15	0.011	0.010	0.012	0.014	0.0063	0.027	0.042	0.16	0.0026	0.0095	0.029	0.12	0.0027	0.010
Xylene	0.010	0.036	0.0028	0.0026	0.0030	0.0037	0.00026	0.0011	0.0089	0.037	0.00065	0.0025	0.0064	0.028	0.00069	0.0026
Manganese																
Selenium																
TOTAL HAPs	0.14	0.32	0.033	0.030	0.035	0.040	0.015	0.063	0.088	0.32	0.0078	0.028	0.062	0.25	0.0081	0.028
Carbon Dioxide	15.76	26.62	59.34	53.81	52.64	53.60	2.62	10.84	5.29	18.49	9.44	33.48	2.81	10.85	6.92	25.45

Pollutant	TK-	2040	TK-1	065	TK-	1120	TK-	1130	TK-2	2020	TK-2	2140	E-2	076	тот	ALS
	(lb/hr)	(tpy)	(lb/hr)	(tpy)	(lb/hr)	(tpy)	(lb/hr)	(tpy)	(lb/hr)	(tpy)	(lb/hr)	(tpy)	(lb/hr)	(tpy)	(lb/hr)	(tpy)
VOCs	2.78	10.30	0.91	2.18	1.13	4.14	0.43	1.67	3.84	13.80	38.80	169.94	86.90	380.62	220.64	779.21
Ammonia	0.071	0.27			0.34	1.33	0.044	0.19	1.47	5.67	5.37	23.52	33.60	147.17	57.68	244.03
Benzene	0.0060	0.022			0.0081	0.024	0.0018	0.0072	0.025	0.073					0.22	0.57
Ethylbenzene	0.00011	0.00041			0.00019	0.00070	5.43E-24	2.30E-23	0.00074	0.0027					0.0071	0.023
Toluene	0.0036	0.014			0.0067	0.023	9.49E-24	3.91E-23	0.024	0.081					0.21	0.62
Xylene	0.0010	0.0039			0.00030	0.0012	5.93E-25	2.59E-24	0.0014	0.0058					0.035	0.12
Manganese																
Selenium																
TOTAL HAPs	0.011	0.040			0.015	0.049	0.0018	0.0072	0.051	0.16					0.47	1.34
Carbon Dioxide	6.95	26.45			2.36	5.60	0.11	0.36	3.44	8.84					167.68	274.41

## Waste Gas Header Emission Sources

Company:	Antero Treatment LLC
Facility Name:	Antero Clearwater Facility
Facility Location:	Doddridge County, WV
Source Description:	Tanks going to the Waste Gas Header

#### **Controlled Emissions**

Pollutant	TK-1	055A	TK-10	60A/B	TK-	1070	TK-11	05A/B	TK-1	055B	TK-	1115	TK-2	2010	TK-2	2015
	(lb/hr)	(tpy)														
VOCs	0.67	1.04	0.17	0.15	0.17	0.19	0.021	0.088	0.31	1.08	0.044	0.15	0.29	1.07	0.046	0.16
Ammonia	0.12	0.47	0.0048	0.0043	0.0050	0.0053	0.0068	0.029	0.11	0.46	0.0011	0.0041	0.081	0.34	0.0012	0.0041
Benzene	1.2E-03	2.5E-03	3.8E-04	3.5E-04	4.0E-04	4.5E-04	1.7E-04	6.8E-04	7.2E-04	2.5E-03	9.0E-05	3.2E-04	5.0E-04	1.9E-03	9.2E-05	3.2E-04
Ethylbenzene	4.8E-05	1.2E-04	4.9E-06	4.5E-06	5.7E-06	7.9E-06	3.5E-06	1.5E-05	3.3E-05	1.2E-04	1.2E-06	4.3E-06	2.3E-05	9.4E-05	1.2E-06	4.4E-06
Toluene	1.4E-03	3.1E-03	2.3E-04	2.1E-04	2.4E-04	2.8E-04	1.3E-04	5.4E-04	8.4E-04	3.1E-03	5.1E-05	1.9E-04	5.9E-04	2.4E-03	5.4E-05	1.9E-04
Xylene	2.0E-04	7.3E-04	5.5E-05	5.1E-05	6.0E-05	7.4E-05	5.2E-06	2.3E-05	1.8E-04	7.4E-04	1.3E-05	5.0E-05	1.3E-04	5.5E-04	1.4E-05	5.1E-05
Manganese																
Selenium																
TOTAL HAPs	0.0029	0.0064	0.00067	0.00061	0.00071	0.00081	0.00030	0.0013	0.0018	0.0065	0.00016	0.00056	0.0012	0.0049	0.00016	0.00057
Carbon Dioxide	15.76	26.62	59.34	53.81	52.64	53.60	2.62	10.84	5.29	18.49	9.44	33.48	2.81	10.85	6.92	25.45

Pollutant	TK-	2040	TK-	1065	TK-	1120	TK-	130	TK-:	2020	TK-2	2140	E-2	076	TOT	TALS
	(lb/hr)	(tpy)	(lb/hr)	(tpy)	(lb/hr)	(tpy)	(lb/hr)	(tpy)	(lb/hr)	(tpy)	(lb/hr)	(tpy)	(lb/hr)	(tpy)	(lb/hr)	(tpy)
VOCs	0.056	0.21	0.018	0.044	0.023	0.083	0.0086	0.033	0.077	0.28	0.78	3.40	1.74	7.61	4.41	15.58
Ammonia	0.0014	0.0053			0.0069	0.027	0.00088	0.0038	0.029	0.11	0.11	0.47	0.67	2.94	1.15	4.88
Benzene	1.2E-04	4.4E-04			1.6E-04	4.7E-04	3.7E-05	1.4E-04	5.0E-04	1.5E-03					4.42E-03	1.15E-02
Ethylbenzene	2.1E-06	8.3E-06			3.8E-06	1.4E-05	1.1E-25	4.6E-25	1.5E-05	5.4E-05					1.42E-04	4.52E-04
Toluene	7.2E-05	2.8E-04			1.3E-04	4.6E-04	1.9E-25	7.8E-25	4.7E-04	1.6E-03					4.20E-03	1.24E-02
Xylene	2.0E-05	7.9E-05			5.9E-06	2.4E-05	1.2E-26	5.2E-26	2.7E-05	1.2E-04					7.06E-04	2.48E-03
Manganese																
Selenium																
TOTAL HAPs	0.00021	0.00080			0.00030	0.0010	0.000037	0.00014	0.0010	0.0032					9.46E-03	2.68E-02
Carbon Dioxide	6.95	26.45			2.36	5.60	0.11	0.36	3.44	8.84					167.68	274.41

%

Notes:

1. Waste Gas Header is controlled by a thermal oxidizer with a control efficiency of at least 98

2. EPA's WATER9 program was used to calculate the emissions of all the emission points shown except for TK-1065, E-2076, and TK-2140. TK-1065 was assumed all crude to be conservative and emissions were calculated using TANKS 4.09d. E-2076 emissions were from Material Balance Stream 225. TK-2140 emissions were calculated using Stream 263.

E-2076 has VOCs in the stream whereas it did not during the initial application. The process changed such that most of the VOCs will be vented through this point from the thermal system.

The process has also changed such that the VOCs in the liquid in TK-2130 will stay in solution and ultimately be vented from TK-2140, which emits much more VOC than previously.

TK-2130 is no longer connected to the waste gas header and thermal oxidizer.

3. Emissions from TK-1055A/B and TK-2010 are likely less than shown. WATER9 does not allow for covered clarifiers so more emissions are likely generated in the model due to air flow over the tanks.

4. Influent stream into TK-1055A/B is Material Balance Stream 102. Pound per hour emissions are calculated using peak flow and annual emissions use the average flow.

5. Metal HAPs are shown for completeness but stay in solution so there are no air emissions.

6. Only those compounds above the detection limit are shown as otherwise emissions are not quantifiable.

7. TK-2160 and TK-2460 do not have VOCs being vented due to process change. Neither tank is hooked up to the waste gas header or thermal oxidizer.

## Post Treatment System Tanks

Company:	Antero Treatment LLC
Facility Name:	Antero Clearwater Facility
Facility Location:	Doddridge County, WV
Source Description:	Post Treatment System Tanks
Emission Unit ID:	TK-2500, TK-2550, TK-2555, CF-2510, TK-2520, and TK-2515

		TI	K-2500 ^{1,2,3}	,4,5			TK-255	0 and TK-2	2555 ^{1,6,7}			(	CF-2510 ^{1,3}	,8	
	2034833	L/hr Peak	1860242	L/hr Average	e	2044577	L/hr Peak	1858789	L/hr Average	Ð	515346	L/hr Peak	468558	L/hr Average	e
	In	Out	Delta	Emiss	sions ^{4,5}	In	Out	Delta	Emis	sions	In	Out	Delta	Emis	sions
	mg/L	mg/L	mg/L	(lb/hr)	(tpy)	mg/L	mg/L	mg/L	(lb/hr)	(tpy)	mg/L	mg/L	mg/L	(lb/hr)	(tpy)
VOCs as oil	6.41	1.13	5.28	1.18	4.74	1.13	1.13	0.0	0.00	0.00	1.13	1.13	0.0	0.00	0.00
Ammonia	24.90	3.00	21.90	1.96	7.87	3.00	3.00	0.0	0.00	0.00	3.00	3.00	0.0	0.00	0.00
Benzene	0.017	0.003	0.01	0.0031	0.013	0.003	0.003	0.0	0.00	0.00	0.003	0.003	0.0	0.00	0.00
3&4 Methylbenzene	0.005	0.001	0.004	0.00090	0.0036	0.001	0.001	0.0	0.00	0.00	0.001	0.001	0.0	0.00	0.00
Cumene	0.0005	0.0	0.0005	0.00011	0.00044										
Ethylbenzene	0.0010	0.0	0.0010	0.00022	0.00090										
Phenol	0.0005	0.00	0.0005	0.00011	0.00044										
Toluene	0.03	0.005	0.02	0.0049	0.020	0.01	0.01	0.0	0.00	0.00	0.005	0.005	0.0	0.00	0.00
Xylene	0.016	0.003	0.01	0.0029	0.012	0.003	0.003	0.0	0.00	0.00	0.0030	0.0030	0.0	0.00	0.00
TOTAL HAPs	0.067	0.012	0.05	0.012	0.049	0.012	0.012	0.0	0.00	0.00	0.012	0.012	0.0	0.00	0.00
Carbon Dioxide	8.40	32.00	-23.60			32.00	5.30	26.70	120.35	479.24	5.00	5.30	-0.30		

## **Post Treatment System Tanks**

Company:	Antero Treatment LLC
Facility Name:	Antero Clearwater Facility
Facility Location:	Doddridge County, WV
Source Description:	Post Treatment System Tanks
Emission Unit ID:	TK-2500, TK-2550, TK-2555, CF-2510, TK-2520, and TK-2515

	TK-2	515 ⁹	TK-2	520 ⁹			
	Emis	sions	Emis	sions			
	(lb/hr)	(tpy)					
VOCs as oil	0.77	3.10	0.015	0.064			
Ammonia	0.0014	0.0057	0.00089	0.0039			
Benzene	1.2E-04	5.0E-04	2.1E-05	9.1E-05			
3&4 Methylbenzene	7.5E-09	3.0E-08	3.8E-09	1.7E-08			
Cumene							
Ethylbenzene							
Phenol							
Toluene	2.4E-04	9.6E-04	3.0E-05	1.3E-04			
Xylene	1.6E-04	6.2E-04	1.6E-06	7.2E-06			
TOTAL HAPs	0.00052	0.0021	0.00005	0.00023			
Carbon Dioxide	0.95	3.81	0.027	0.12			

Notes

1. Due to the nature of the processes for the Post Treatment tanks, emissions will be calculated by mass balance based on Material Balance Stream data. In and out concentrations shown are based on material balance in the liquid phase and it is assumed the difference in concentration is due to volatilization unless denoted otherwise by the process.

2. Influent Streams to TK-2500 are 298, 402, and 405 and the sum of the streams is shown above.

3.Negative delta concentrations in the liquid phase in this case means added to the system.

4. Due to the nature of the process, the volatile components in TK-2500 are expected to adsorb onto the biosolids that are formed or otherwise consumed in the process based on experience with the process from the design firm. Its is expected that 95% of the organics will be adsorbed or consumed.

5. It is assumed most all of the ammonia (98%) will be reduced in TK-2500 as explained in Attachment G.

6. The rest of the process train (TK-2550 to CF-2510) only has changes regarding air emissions in CO2.

7. Influent Stream to TK-2550 and TK-2555 is 403 and is shown above.

8. Influent Stream to CF-2510 is 406 and is shown above.

9. Influent Streams to TK-2520 and TK-2515 are 407 and 408. Emissions are calculated from these tanks by WATER9 as there was not enough data on the effluent streams to perform material balance.

## Atmospheric Storage Tank Working and Breathing Emissions

Company:	Antero Treatment LLC
Facility Name:	Antero Clearwater Facility
Facility Location:	Doddridge County, WV
Source Description:	Atmospheric Storage Tanks
Emission Unit IDs:	TK-2120 and TK-4115

TANK	Peak Flow	Avg Flow	VOCs		Meth	anol	Amm	ionia
DESCRIPTION	(gph)	(gph)	(lb/hr)	(tpy)	(lb/hr)	(tpy)	(lb/hr)	(tpy)
Process Distillate Level Tank (TK-2120)	74,580	68,400					0.29	1.18
Methanol Bulk Storage Tank (TK-4115)	85.6	31.3	0.067	0.25	0.067	0.25		
TOTAL			0.067	0.25	0.067	0.25	0.29	1.18

Notes:

- 1. EPA Tanks 4.0.9d used to calculate standing, working, and breathing emissions.
- 2. Pounds per hour emissions calculated using the peak flow rate from the Material Balance Sheet and tons per year emissions calculated using the average flow rate from the Material Balance Sheet.
- 3. Process Distillate Level Tank uses Material Balance streams 226, 251, 261, and 271. Only stream 226 contained ammonia so the concentration was adjusted for total flow.
- 4. Methanol is both a HAP and VOC.

## **Sludge and Salt Disposal Emissions**

Company:	Antero Treatment LLC
Facility Name:	Antero Clearwater Facility
Facility Location:	Doddridge County, WV
Source Description:	Sludge and Wetcake Disposal Emissions
Emission Unit ID:	DISP1, DISP2, and DISP3

	Stage 1	Sludge D	Disposal	Stage 2	2 Sludge D	Disposal			Salt Di	isposal		
		DISP3			DISP1		DI	SP2 - 4A S	Salt	DISP2 - 4B Salt		
	1,136	L/hr Averag		7,949	L/hr Averag		69,412	lb/hr Avera	ge	107,624 Ib/hr Average		
	In	Emissi	ions ^{1,3,4}	In	Emissi	ons ^{2,3,4}	In	Emiss	sions⁵	In	Emiss	sions⁵
	mg/L	(lb/hr)	(tpy)	mg/L	(lb/hr)	(tpy)	ppmw	(lb/hr)	(tpy)	ppmw	(lb/hr)	(tpy)
VOCs	280	0.070	0.31	2,580	4.52	19.80	0.10	0.0051	0.022	0.50	0.059	0.26
Ammonia	151	0.038	0.17	132	0.033	0.14						
Benzene	1.00	2.5E-04	1.1E-03	0.575	1.4E-04	6.3E-04						
Ethylbenzene	0.00	0.0E+00	0.0E+00	0.044	1.1E-05	4.8E-05						
Toluene	0.00	0.0E+00	0.0E+00	0.908	2.3E-04	1.0E-03						
Xylene	0.00	0.0E+00	0.0E+00	0.553	1.4E-04	6.1E-04						
TOTAL HAPs	1.00	0.00025	0.0011	2.08	0.00052	0.0023						
Carbon Dioxide ³	29	0.0073	0.032	0.002	5.01E-07	2.19E-06						

Notes

1. Influent Stream for the Stage 1 dewatered sludge is 118.

2. Influent Stream for the Stage 2 dewatered sludge is 126.

3. DISP1 and DISP3 transferred to appropriate disposal containers to be taken to a landfill. Based on short term on-site storage from Section 9 of EPA-453/R-94-080A Air Emissions Models for Waste and Wastewater, the fraction volatilized to the air is estimated to be less than 10%.

4. Although Streams 118 and 126 have solids present, both DISP1 and DISP3 are wet processes so none of the particulates and associated HAPs bound to the particulates are expected to be released into the air. DISP1 has approximately 30-35% wet solids and DISP3 has approximately 60-75% wet solids. Additionally, DISP1 is via a covered disposal process and DISP3 disposal process is in a building.

5. Assumes 100% of the VOCs present in the salt are volatilized at the Antero Clearwater Facility.

## **Process Feeder System Particulate Matter Emissions**

Company:	Antero Treatment LLC
Facility Name:	Antero Clearwater Facility
Facility Location:	Doddridge County, WV

#### Feed Rates into the Water Treatment System

DrySodium Sulfate - Max Process Rate:	120	lb/hr	
Dry Sodium Sulfate - Avg Process Rate:	49.5	lb/hr	
Dry Lime Feeder System A - Max Process Rate:	600	lb/hr	
Dry Lime Feeder System A - Avg Process Rate:	250	lb/hr	
Dry Lime Feeder System B - Max Process Rate:	600	lb/hr	
Dry Lime Feeder System B - Avg Process Rate:	250	lb/hr	
Dry Sodium Bicarbonate Feeder System - Max Process Rate:	25	lb/hr	
Dry Sodium Bicarbonate Feeder System - Avg Process Rate:	11.7	lb/hr	
Dry Calcium Carbonate Feeder System - Max Process Rate:	380	lb/hr	
Dry Calcium Carbonate Feeder System - Avg Process Rate:	230	lb/hr	

#### Emissions Multiplier Ratio

lb PM2.5/ton	1.30E-05	Table 11.19.2-2 (controlled)
lb PM10/ton	4.60E-05	Table 11.19.2-2 (controlled)
lb PM/ton	1.40E-04	Table 11.19.2-2 (controlled)

#### Sodium Sulfate Feeder System

Source ID	Emission Source	Emissio	Emission Factor		Emission Factor		M	PN	110 ³	PM	2.5 ⁴	Emission Factor Source
Source ID		LIIISSIC					(ton/yr) ²	(lb/hr) ¹	(ton/yr) ²	(lb/hr) ¹	(ton/yr) ²	
TK-4036	Sodium Sulfate Silo ⁵	5.2	lb/ton product	0.31	0.56	0.10	0.19	0.029	0.05	AP-42 Table 8.12-3 for Sodium Carbonate		
U-4037	Sodium Sulfate Bin Discharger5	5.2	lb/ton product	0.31	0.56	0.10	0.19	0.029	0.05	AP-42 Table 8.12-3 for Sodium Carbonate		
U-4038	Sodium Sulfate Bin Feeder5	5.2	lb/ton product	0.31	0.56	0.10	0.19	0.029	0.05	AP-42 Table 8.12-3 for Sodium Carbonate		
System Total Max Hourly Emissions:			0.94	lb/hr	0.31	lb/hr	0.087	lb/hr				
	System Total Average Annual Emissions:			1.69	ton/yr	0.56	ton/yr	0.16	ton/yr			

1) The hourly emissions (lb/hr) are determined using the max hourly production rate for the system.

2) The annual emissions (ton/yr) are determined using the average hourly production rate for the system.

3) Emission factors for PM10 are not provided in AP-42 Table 8.12-3. Therefore, the PM10 emissions are based on AP-42 11.19.2 Crushed Stone and Pulverized Mineral Processing and the particule size multiplier ratio PM10/PM of 4.6E-05/1.4E-04, shown in AP-42, Table 11.19.2-2.

4) Emission factors for PM2.5 are not provided in AP-42 Table 8.12-3. Therefore, the PM2.5 emissions are based on AP-42 11.19.2 Crushed Stone and Pulverized Mineral Processing and the particule size multiplier ratio PM2.5/PM10 of 1.3E-05/4.6E-05, shown in AP-42, Table 11.19.2-2.

5) Emission calculations for each source assume that the process feed rate is equal to the system production rates. Additionally, it is assumed that each emission source accounts for a single drop point.

## **Process Feeder System Particulate Matter Emissions**

Company:	Antero Treatment LLC
Facility Name:	Antero Clearwater Facility
Facility Location:	Doddridge County, WV

#### Bulk Lime Feeder System A

Source ID	Emission Source	Emission Fac		P	м	PM	110 ³	PM	2.5 ⁴	Emission Factor Source		
Source ib		LIIISSIC	Emission Factor		LINSSION Factor		(ton/yr) ²	(lb/hr) ¹	(ton/yr) ²	(lb/hr) ¹	(ton/yr) ²	
TK-4046A	Lime Silo A ⁵	2.2	lb/ton product	0.66	1.20	0.22	0.40	0.061	0.11	AP-42 Table 11.17-4 for Lime Processing		
U-4047A	Lime Bin Discharger A ⁵	2.2	lb/ton product	0.66	1.20	0.22	0.40	0.061	0.11	AP-42 Table 11.17-4 for Lime Processing		
U-4048A	Lime Bin Feeder A ⁵	2.2	lb/ton product	0.66	1.20	0.22	0.40	0.061	0.11	AP-42 Table 11.17-4 for Lime Processing		
System Total Max Hourly Emissions:				1.98	lb/hr	0.65	lb/hr	0.18	lb/hr			
	System Total Average Annual Emissions:			3.61	ton/yr	1.19	ton/yr	0.34	ton/yr			

1) The hourly emissions (lb/hr) are determined using the max hourly production rate for the system.

2) The annual emissions (ton/yr) are determined using the average hourly production rate for the system.

3) Emission factors for PM10 are not provided in AP-42 Table 11.17-4. Therefore, the PM10 emissions are based on AP-42 11.19.2 Crushed Stone and Pulverized Mineral Processing and the particule size multiplier ratio PM10/PM of 4.6E-05/1.4E-04, shown in AP-42, Table 11.19.2-2.

4) Emission factors for PM2.5 are not provided in AP-42 Table 11.17-4. Therefore, the PM2.5 emissions are based on AP-42 11.19.2 Crushed Stone and Pulverized Mineral Processing and the particule size multiplier ratio PM2.5/PM10 of 1.3E-05/4.6E-05, shown in AP-42, Table 11.19.2-2.

5) Emission calculations for each source assume that the process feed rate is equal to the system production rates. Additionally, it is assumed that each emission source accounts for a single drop point.

#### Bulk Lime Feeder System B

Source ID	Emission Source	Emissio	Emission Factor		Emission Factor		Emission Easter		м	PM	110 ³	PM	2.5 ⁴	Emission Factor Source
Source ib		LIIISSIC					(ton/yr) ²	(lb/hr) ¹	(ton/yr) ²	(lb/hr) ¹	(ton/yr) ²			
TK-4046B	Lime Silo B⁵	2.2	lb/ton product	0.66	1.20	0.22	0.40	0.061	0.11	AP-42 Table 11.17-4 for Lime Processing				
U-4047B	Lime Bin Discharger B ⁵	2.2	lb/ton product	0.66	1.20	0.22	0.40	0.061	0.11	AP-42 Table 11.17-4 for Lime Processing				
U-4048B	Lime Bin Feeder B ⁵	2.2	lb/ton product	0.66	1.20	0.22	0.40	0.061	0.11	AP-42 Table 11.17-4 for Lime Processing				
System Total Max Hourly Emissions:			1.98	lb/hr	0.65	lb/hr	0.18	lb/hr						
	System Total Average Annual Emissions:			3.61	ton/yr	1.19	ton/yr	0.34	ton/yr					

1) The hourly emissions (lb/hr) are determined using the max hourly production rate for the system.

2) The annual emissions (ton/yr) are determined using the average hourly production rate for the system.

3) Emission factors for PM10 are not provided in AP-42 Table 11.17-4. Therefore, the PM10 emissions are based on AP-42 11.19.2 Crushed Stone and Pulverized Mineral Processing and the particule size multiplier ratio PM10/PM of 4.6E-05/1.4E-04, shown in AP-42, Table 11.19.2-2.

4) Emission factors for PM2.5 are not provided in AP-42 Table 11.17-4. Therefore, the PM2.5 emissions are based on AP-42 11.19.2 Crushed Stone and Pulverized Mineral Processing and the particule size multiplier ratio PM2.5/PM10 of 1.3E-05/4.6E-05, shown in AP-42, Table 11.19.2-2.

5) Emission calculations for each source assume that the process feed rate is equal to the system production rates. Additionally, it is assumed that each emission source accounts for a single drop point.

## **Process Feeder System Particulate Matter Emissions**

Company:	Antero Treatment LLC
Facility Name:	Antero Clearwater Facility
Facility Location:	Doddridge County, WV

#### Sodium Bicarbonate Feeder System

Source ID	Source ID Emission Source		Emission Easter		Emission Factor		м	PM	110 ³	PM	2.5 ⁴	Emission Factor Source
Source ib		Emission Factor		(lb/hr) ¹	(ton/yr) ²	(lb/hr) ¹	(ton/yr) ²	(lb/hr) ¹	(ton/yr) ²			
TK-4012	Sodium Bicarbonate Silo ⁵	5.2	lb/ton product	0.065	0.13	0.021	0.044	0.0060	0.012	AP-42 Table 8.12-3 for Sodium Carbonate		
U-4012	Sodium Bicarbonate Bin Discharger ⁵	5.2	lb/ton product	0.065	0.13	0.021	0.044	0.0060	0.012	AP-42 Table 8.12-3 for Sodium Carbonate		
U-4013	Sodium Bicarbonate Volumentric Feeder ⁵	5.2	lb/ton product	0.065	0.13	0.021	0.044	0.0060	0.012	AP-42 Table 8.12-3 for Sodium Carbonate		
System Total Max Hourly Emissions:			0.20	lb/hr	0.064	lb/hr	0.018	lb/hr				
System Total Average Annual Emissions:				0.40	ton/yr	0.13	ton/yr	0.037	ton/yr			

1) The hourly emissions (lb/hr) are determined using the max hourly production rate for the system.

2) The annual emissions (ton/yr) are determined using the average hourly production rate for the system.

3) Emission factors for PM10 are not provided in AP-42 Table 8.12-3. Therefore, the PM10 emissions are based on AP-42 11.19.2 Crushed Stone and Pulverized Mineral Processing and the particule size multiplier ratio PM10/PM of 4.6E-05/1.4E-04, shown in AP-42, Table 11.19.2-2.

4) Emission factors for PM2.5 are not provided in AP-42 Table 8.12-3. Therefore, the PM2.5 emissions are based on AP-42 11.19.2 Crushed Stone and Pulverized Mineral Processing and the particule size multiplier ratio PM2.5/PM10 of 1.3E-05/4.6E-05, shown in AP-42, Table 11.19.2-2.

5) Emission calculations for each source assume that the process feed rate is equal to the system production rates. Additionally, it is assumed that each emission source accounts for a single drop point.

#### Calcium Carbonate Feeder System

Source ID	D Emission Source		Emission Easter		Emission Factor		м	PN	110 ³	РМ	2.5 ⁴	Emission Factor Source
Source ID	Emission Source	Emission Factor		(lb/hr) ¹	(ton/yr) ²	(lb/hr) ¹	(ton/yr) ²	(lb/hr) ¹	(ton/yr) ²			
TK-4301	Calcium Carbonate Silo ⁵	5.2	lb/ton product	0.99	2.62	0.32	0.86	0.092	0.24	AP-42 Table 8.12-3 for Sodium Carbonate		
U-4302	Calcium Carbonate Bin Discharger ⁵	5.2	lb/ton product	0.99	2.62	0.32	0.86	0.092	0.24	AP-42 Table 8.12-3 for Sodium Carbonate		
U-4303	Calcium Carbonate Volumentric Feeder ⁵	5.2	lb/ton product	0.99	2.62	0.32	0.86	0.092	0.24	AP-42 Table 8.12-3 for Sodium Carbonate		
System Total Max Hourly Emissions:			2.96	lb/hr	0.97	lb/hr	0.28	lb/hr				
System Total Average Annual Emissions:			7.86	ton/yr	2.58	ton/yr	0.73	ton/yr				

1) The hourly emissions (lb/hr) are determined using the max hourly production rate for the system.

2) The annual emissions (ton/yr) are determined using the average hourly production rate for the system.

3) Emission factors for PM10 are not provided in AP-42 Table 8.12-3. Therefore, the PM10 emissions are based on AP-42 11.19.2 Crushed Stone and Pulverized Mineral Processing and the particule size multiplier ratio PM10/PM of 4.6E-05/1.4E-04, shown in AP-42, Table 11.19.2-2.

4) Emission factors for PM2.5 are not provided in AP-42 Table 8.12-3. Therefore, the PM2.5 emissions are based on AP-42 11.19.2 Crushed Stone and Pulverized Mineral Processing and the particule size multiplier ratio PM2.5/PM10 of 1.3E-05/4.6E-05, shown in AP-42, Table 11.19.2-2.

5) Emission calculations for each source assume that the process feed rate is equal to the system production rates. Additionally, it is assumed that each emission source accounts for a single drop point.

## Natural Gas Fueled Fuel Conditioning Skid Heater Emissions

Company:	Antero Treatment LLC
Facility Name:	Antero Clearwater Facility
Location:	Doddridge County, WV
Source Description:	Fuel Conditioning Heater

### Source Information

Emission Unit ID:	HTFUEL1 and HTFUEL2				
Source Description:	Fuel Conditioning Heaters				
Hours of Operation	8,760	hr/yr			
Design Heat Rate	2.40	MMBtu/hr			
Number of Heaters	2				
Fuel Heat Value	1,020	Btu/scf			
Fuel Use- all heaters	41.22	MMscf/yr			

### **Emission Calculations for all Heaters**

Pollutant	Emission Factor	Emissions	Emissions	Emission Factor
Fondtant	(lb/MMscf)	(lb/hr)	(tpy)	Source
NO _X	100	0.47	2.06	AP-42 Ch. 1.4 Table 1.4-1
CO	84	0.40	1.73	AP-42 Ch. 1.4 Table 1.4-1
VOC	5.5	0.026	0.11	AP-42 Ch. 1.4 Table 1.4-2
PM ₁₀ /PM _{2.5}	7.6	0.036	0.16	AP-42 Ch. 1.4 Table 1.4-2
SO ₂	0.6	0.0028	0.012	AP-42 Ch. 1.4 Table 1.4-2
Formaldehyde	0.075	0.00035	0.0015	AP-42 Ch. 1.4 Table 1.4-3
Total HAPs (including HCHO) ¹	1.9	0.0089	0.039	AP-42 Ch. 1.4 Table 1.4-3
Pollutant	Emission Factor	Emissions	Emissions	Emission Factor
Pollutant	(kg/MMBtu)	(lb/hr)	(tpy)	Source
Carbon Dioxide	53.06	281.43	1,232.7	40 CFR Part 98, Subpart C, Table C-1
Methane	0.001	0.0053	0.023	40 CFR Part 98, Subpart C, Table C-2
Nitrous Oxide	0.0001	0.00053	0.0023	40 CFR Part 98, Subpart C, Table C-2
CO ₂ e		281.72	1,233.9	40 CFR Part 98, Subpart A, Table A-1

1. Only those HAP pollutants above detection thresholds were included.

### Sample Calculations:

Fuel Consumption (MMscf/yr) = Heater Size (MMBtu/hr) * Hours of Operation (hrs/yr)

Fuel Heat Value (Btu/scf) * Heater Efficiency

Emissions (tons/yr) = Emission Factor (lbs/MMscf) * Fuel Consumption (MMscf/yr) 2,000 (lbs/ton)

## **Fugitive Emissions From Venting Episodes**

Company:	Antero Treatment LLC
Facility Name:	Antero Clearwater Facility
Facility Location:	Doddridge County, WV
Source Description:	Fugitive Emissions-Venting Episodes

	VOC Venting Emissions									
Type of Event ¹	Number Of Events (event/yr)	Amount Vented per Event (scf/event)	Molecular Weight of Vented Gas (Ib/Ib-mol)	Total Emissions (ton/yr)	VOC Weight Fraction ³	VOC Emissions (ton/yr)				
Pigging Venting (VENT1)	52	767	19.17	1.01	0.19	0.20				
Total Emissions (tons/yr)						0.20				

HAPs Venting Emissions										
Type of Event ¹	Benzene Weight Fraction ³	Benzene Emissions (tpy)	Toluene Weight Fraction ³	Toluene Emissions (tpy)	Ethylbenzene Weight Fraction ³	Ethylbenzene Emissions (tpy)	Xylene Weight Fraction ³	Xylene Emissions (tpy)	n-Hexane Weight Fraction ³	n-Hexane Emissions (tpy)
Pigging Venting (VENT1)	1.39E-04	1.40E-04	3.89E-04	3.92E-04	8.31E-05	8.37E-05	7.20E-05	7.25E-05	3.96E-03	3.99E-03
Total Emissions (tons/yr)		1.40E-04		3.92E-04		8.37E-05		7.25E-05		3.99E-03

GHG Venting Emissions									
	Number	Amount	Molecular						
Type of Event ¹	Of	Vented per	Weight of	CH₄	CO ₂	CH ₄	CO ₂	CO ₂ e	
	Events	Event	Vented Gas	Weight	Weight	Emissions	Emissions	Emissions	
	(event/yr)	(scf/event)	(lb/lb-mol)	Fraction ³	Fraction ³	(ton/yr)	(ton/yr)	(tpy)	
Pigging Venting (VENT1)	52	767	19.17	0.73	0.0056	0.74	0.0056	18.47	
Total Emissions (tons/yr)						0.74	0.0056	18.47	

1) Estimated number of events from engineering based on other facilities

2) Amount vented is based on the 10.25 cubic foot cylinder adjusted from standard conditions to 1100 psia expected operating condition

3) Weight Fraction is from a gas analysis that will be typical for the facility

## **Fugitive Dust Emissions**

Company:	Antero Treatment LLC
Facility Name:	Antero Clearwater Facility
Facility Location:	Doddridge County, WV
Source Description:	Fugitive Dust from Travel on the Facility Roads
Emission Unit ID:	PROAD

Vehicles	Truck Weight ¹	Trips per year	Trips per day ²	Distance per r (truck in an		VMT per year
	tons			feet	miles	miles
Influent Water Trucks	40	219,000	600	4,400	0.83	182,500
Oil Trucks	40	1,095	3	4,400	0.83	913
Chemical Delivery Trucks	40	1,825	5	5,600	1.06	1,936
Sludge/Salt Trucks	60	27,375	75	2,000	0.38	10,369
Worker Vehicles	2	3,650	10	5,600	1.06	3,871

Equation Parameter	Value
<b>Eext</b> , annual size-specific emission factor for PM ₁₀ & PM _{2.5} (paved roads) extrapolated	see table below
for natural mitigation	
k, Particle size multiplier for particle size range (PM ₁₀ ), (lb/VMT)	0.0022
(Source: AP-42 Table 13.2.1-1)	0.0022
k, Particle size multiplier for particle size range (PM _{2.5} ), (lb/VMT)	0.00054
(Source: AP-42 Table 13.2.2-2)	0.00054
<b>sL</b> , surface material silt content, $(g/m^2)$ (Source: AP-42 Table 13.2.1-2) ⁴	0.6
W, mean weight (tons) of the vehicles traveling the road	41.62
<b>P</b> , number of "wet" days with at least 0.254 mm (0.01 in) of precipitation during the averaging period, based on AP-42 Figure 13.2.1-2.	150

Annual:

$$E_{ext} = [k (sL)^{0.91} \times (W)^{1.02}] (1 - P/4N)$$

Hourly:

Source of Equations: AP-42 Section 13.2.1

$$E = k (sL)^{0.91} \times (W)^{1.02}$$

PM₁₀ Emissions

Emission Factor	Vehicle miles	s traveled	PM ₁₀ Em	issions
(Ib/VMT)	(VMT/hr) (VMT/yr)		(lb/hr)	(tons/yr)
0.062	23		1.41	
0.056		199,589		5.55

### PM_{2.5} Emissions

Emission Factor	Vehicle miles traveled		PM ₁₀ Em	issions
(Ib/VMT)	(VMT/hr)	(VMT/yr)	(lb/hr)	(tons/yr)
0.015	23		0.35	
0.014		199,589		1.36

Table Notes:

1. Truck weights are assumed to be empty on one leg and loaded on the other.

 Influent trucks are based on 100 bbl trucks at 60,000 bbl/day. Chemical trucks are based on at most 24,000 gallons of chemicals per day needed at the facility in 5,000 gallon trucks. Sludge and salt disposal trucks are based on expected number of trucks. Worker vehicles are based on 2 shifts per day with a maximum of 5 workers per shift. Oil trucks are based on 447 bbl/day of oil loaded out with 180 bbl trucks.

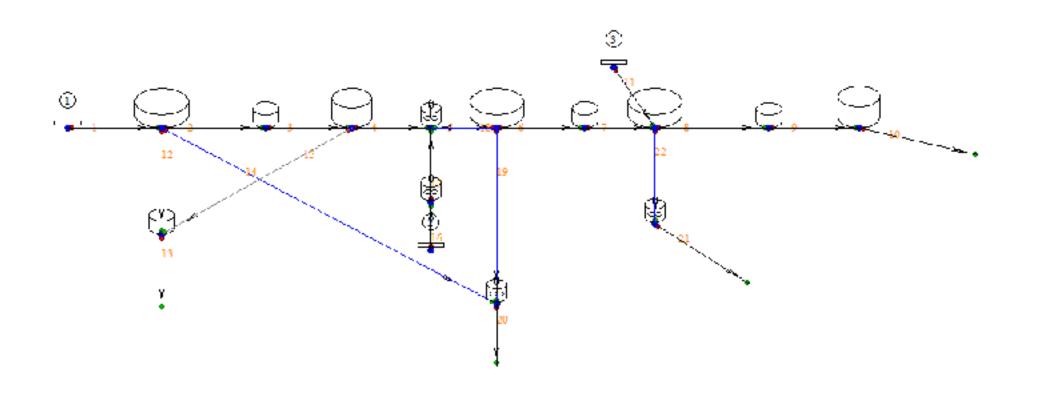
3. Distance per round trip is based on the proposed site layout and the various truck bays.

4. The silt loading value of 0.6 g/m² is for public roads. Although the facility is industrial, the facility will not be a source of particlate matter generation as would a mining facility, so the public road silt loading was deemed appropriate.

WATER9 Model Output

## 08-12-2016

No.	Name	Unit type	flow rate (L/s)	Нq
11 12 13 14 15 16 17 18 19 20	Influent to TK1055 TK1055A TK1060AB TK1070 TK1105AB TK1055B TK1115 TK2010 TK2015 TK2040 Solids Recycle Oil from TK1055A TK1065 Sludge from TK1055 Oil from TK1070 Stage 1 Filtrate TK1130 Solids Recycle Stage 1 Sludge TK1120 TK2020	hard piped, no headspace circular clarifier storage tank storage tank mix tank circular clarifier storage tank circular clarifier storage tank storage tank hard piped, no headspace oil removal stream storage tank divert flow oil removal stream hard piped, no headspace mix tank divert flow divert flow mix tank	116.28 116.28 115.71 135.01 115.39 122.49 122.49 122.49 14.73 .25 .82 1.7 .57	
22	Stage 2 Sludge	divert flow	7.63	0



## 08-12-2016

(L/s)	
1Influent to TK1055hard piped, no headspace552.82TK1055Acircular clarifier546.173TK1060ABstorage tank546.174TK1070storage tank545.225TK1105ABmix tank176.026TK1055Bcircular clarifier138.177TK1115storage tank144.488TK2010circular clarifier151.019TK2015storage tank151.0110TK2040storage tank151.0111Solids Recyclehard piped, no headspace22.9312Oil from TK1055Aoil removal stream.9513TK1065storage tank1.914Sludge from TK1055divert flow5.6816Stage 1 Filtratehard piped, no headspace6.3117TK1120mix tank6.3118Solids Recycledivert flow6.9420TK120mix tank12.6221TK2020mix tank16.422Stage 2 Sludgedivert flow16.423default hard pipedhard piped, no headspace138.824Oil from TK1070oil removal stream.95	

<pre>General System Specifications</pre>	$\begin{array}{c} 0 \\ 50 \\ 5 \\ 61 \\ 40 \\ 25 \\ 84 \\ 128 \\ 66 \\ 447 \\ 500 \\ .015 \\ .016 \\ .006 \\ 12 \\ 25 \\ 5 \\ 2 \\ .4 \\ .5 \end{array}$
Type of unit is hard piped, no headspace 1 101 Description of unit 2 102 Underflow T (C) 3 103 Total water added at the unit (l/s) 7 107 Open surface=1 8 108 Subsurface entrance=1 9 109 subsurface exit =1 10 110 radius of underflow conduit (cm) 11 111 distance to next unit (cm) 12 112 slope of underflow conduit waste 1 added to system at unit 1 waste 2 added to system at unit 0 waste 3 added to system at unit 0	1 Influent to TK1055 25 0 1 1 12 500 0.015
Type of unit is circular clarifier 1 101 Description of unit 2 2 Wastewater temperature (C) 3 35 secondary clarifier diameter (m) 4 36 secondary clarifier depth (m) 5 83 clarifier solids removal efficiency 6 12 waterfall drop height (cm) 7 13 clarifier weir/circumference 8 364 Center well present, =1 10 366 number of identical units in parallel waste 1 added to system at unit 0 waste 2 added to system at unit 0 waste 3 added to system at unit 0	2 TK1055A 25 22.86 5.1816 0.7 20 0.5 0 1

Type of unit is storage tank 1 101 Description of unit 3 TK1060AB 2 2 Wastewater temperature (C) 25 3 84 Open surface area of tank (m2) 0 4 85 Density of liquid in tank (g/cc) 1 5 92 tank waste Mwt, water=18 18 6 93 unit storage time (days) 0 7 94 tank paint factor 0.6 8 95 tank diameter (m) 4.2672 9 96 tank vapor space height (m) 0.53 10 97 diurnal temp. change (deg.C) 11 6.096 11 99 tank height (m) 12 9 oil in composite wastewater (wt. %) 0 13 515 Product factor crude oil =0.75 else 1.0 1 waste 1 added to system at unit 0 waste 2 added to system at unit 0 waste 3 added to system at unit 0 Type of unit is storage tank 1 101 Description of unit 4 TK1070 2 2 Wastewater temperature (C) 25 3 84 Open surface area of tank (m2) 0 4 85 Density of liquid in tank (g/cc) 1 5 92 tank waste Mwt, water=18 18 6 93 unit storage time (days) 0 7 94 tank paint factor 0.6 8 95 tank diameter (m) 17.069 9 96 tank vapor space height (m) 2.2 10 97 diurnal temp. change (deg.C) 11 11 99 tank height (m) 17.069 12 9 oil in composite wastewater (wt. %) 0 13 515 Product factor crude oil =0.75 else 1.0 1 waste 1 added to system at unit 0 waste 2 added to system at unit 0 waste 3 added to system at unit 0 Type of unit is mix tank 1 101 Description of unit 5 TK1105AB 2 2 Wastewater temperature (C) 25 3 37 length of unit (m) 4.2672 4 59 width of unit (m) 4.2672 5 38 depth of unit (m) 8.5344 6 29 Area of agitation (each aerator,m2) 13 7 30 Total number of agitators in the unit 1 8 31 Power of agitation (each aerator, HP) 10 9 32 Impeller diameter (cm) 60 10 33 Impeller rotation (RPM) 1200 13 72 if there is plug flow, enter 1 0

0 15 87 Aeration air flow (m3/s) 16 234 vent air emission control factor 0 17 65 If covered, then enter 1 0 waste 1 added to system at unit 0 waste 2 added to system at unit 0 waste 3 added to system at unit 0 Type of unit is circular clarifier 1 101 Description of unit 6 TK1055B 2 2 Wastewater temperature 25 (C) 3 35 secondary clarifier diameter (m) 22.86 4 36 secondary clarifier depth (m) 5.1816 5 83 clarifier solids removal efficiency 0.7 6 12 waterfall drop height (cm) 20 7 13 clarifier weir/circumference 0.5 8 364 Center well present, =1 0 10 366 number of identical units in parallel 1 waste 1 added to system at unit 0 waste 2 added to system at unit 0 waste 3 added to system at unit 0 Type of unit is storage tank 1 101 Description of unit 7 TK1115 2 2 Wastewater temperature (C) 25 3 84 Open surface area of tank (m2) 0 4 85 Density of liquid in tank (g/cc) 1 5 92 tank waste Mwt, water=18 18 6 93 unit storage time (days) 0 7 94 tank paint factor 0.6 8 95 tank diameter (m) 4.2672 9 96 tank vapor space height (m) 2 10 97 diurnal temp. change (deg.C) 11 11 99 tank height (m) 4.7244 12 9 oil in composite wastewater (wt. %) 0 13 515 Product factor crude oil =0.75 else 1.0 1 waste 1 added to system at unit 0 waste 2 added to system at unit 0 waste 3 added to system at unit 0 Type of unit is circular clarifier 1 101 Description of unit 8 TK2010 2 2 Wastewater temperature 25 (C) 3 35 secondary clarifier diameter (m) 20.117 4 36 secondary clarifier depth (m) 5.1816 5 83 clarifier solids removal efficiency 0.7 6 12 waterfall drop height (cm) 20 7 13 clarifier weir/circumference 0.5 8 364 Center well present, =1 0 10 366 number of identical units in parallel 1

0 waste 1 added to system at unit waste 2 added to system at unit 0 waste 3 added to system at unit 0 Type of unit is storage tank 1 101 Description of unit 9 TK2015 2 2 Wastewater temperature (C) 25 3 84 Open surface area of tank (m2) 0 4 85 Density of liquid in tank (g/cc) 1 5 92 tank waste Mwt, water=18 18 6 93 unit storage time (days) 0 7 94 tank paint factor 0.6 8 95 tank diameter (m) 3.6576 9 96 tank vapor space height (m) 0.66 10 97 diurnal temp. change (deg.C) 11 11 99 tank height (m) 4.2672 12 9 oil in composite wastewater (wt. %) 0 13 515 Product factor crude oil =0.75 else 1.0 1 waste 1 added to system at unit 0 waste 2 added to system at unit 0 waste 3 added to system at unit 0 Type of unit is storage tank 1 101 Description of unit 10TK2040 2 2 Wastewater temperature (C) 25 3 84 Open surface area of tank (m2) 0 4 85 Density of liquid in tank (g/cc) 1 5 92 tank waste Mwt, water=18 18 6 93 unit storage time (days) 0 7 94 tank paint factor 0.6 8 95 tank diameter (m) 18.898 9 96 tank vapor space height (m) 2.2 10 97 diurnal temp. change (deg.C) 11 11 99 tank height (m) 18.898 12 9 oil in composite wastewater (wt. %) 0 13 515 Product factor crude oil =0.75 else 1.0 1 waste 1 added to system at unit 0 waste 2 added to system at unit 0 waste 3 added to system at unit 0 Type of unit is hard piped, no headspace 1 101 Description of unit 11Solids Recycle 2 102 Underflow T (C) 25 3 103 Total water added at the unit (1/s) 14.73 7 107 Open surface=1 0 8 108 Subsurface entrance=1 1 9 109 subsurface exit =1 1 10 110 radius of underflow conduit (cm) 12 11 111 distance to next unit (cm) 500

0.015 12 112 slope of underflow conduit waste 1 added to system at unit 3 waste 2 added to system at unit 0 waste 3 added to system at unit 0 Type of unit is oil removal stream 1 101 Description of unit 120il from TK1055A 2 134 flow diversion rate (l/s) 0.25 3 121 fraction oil in waste diverted 1 waste 1 added to system at unit 0 waste 2 added to system at unit 0 waste 3 added to system at unit 0 Type of unit is storage tank 1 101 Description of unit 13TK1065 2 2 Wastewater temperature (C) 25 3 84 Open surface area of tank (m2) 0 4 85 Density of liquid in tank (g/cc) 0.847 5 92 tank waste Mwt, water=18 80 6 93 unit storage time (days) 0 7 94 tank paint factor 0.6 8 95 tank diameter (m) 3.6576 9 96 tank vapor space height (m) 0.55 10 97 diurnal temp. change (deg.C) 11 11 99 tank height (m) 4.8768 12 9 oil in composite wastewater (wt. %) 10 13 515 Product factor crude oil =0.75 else 1.0 0.75 waste 1 added to system at unit 0 waste 2 added to system at unit 0 waste 3 added to system at unit 0 Type of unit is divert flow 1 101 Description of unit 14Sludge from TK1055 2 134 flow diversion rate (l/s) 1.7 4 343 fraction waste flow diverted 0 waste 1 added to system at unit 0 waste 2 added to system at unit 0 waste 3 added to system at unit 0 Type of unit is oil removal stream 1 101 Description of unit 150il from TK1070 2 134 flow diversion rate (l/s) 0.57 3 121 fraction oil in waste diverted 1 waste 1 added to system at unit 0 waste 2 added to system at unit 0 waste 3 added to system at unit 0 Type of unit is hard piped, no headspace 1 101 Description of unit 16Stage 1 Filtrate

<pre>2 102 Underflow T (C) 3 103 Total water added at the unit (l/s) 7 107 Open surface=1 8 108 Subsurface entrance=1 9 109 subsurface exit =1 10 110 radius of underflow conduit (cm) 11 111 distance to next unit (cm) 12 112 slope of underflow conduit waste 1 added to system at unit 2 waste 2 added to system at unit 0 waste 3 added to system at unit 0</pre>	25 1.45 0 1 1 12 500 0.015
Type of unit is mix tank 1 101 Description of unit 2 2 Wastewater temperature (C) 3 37 length of unit (m) 4 59 width of unit (m) 5 38 depth of unit (m) 6 29 Area of agitation (each aerator,m2) 7 30 Total number of agitators in the unit 8 31 Power of agitation (each aerator,HP) 9 32 Impeller diameter (cm) 10 33 Impeller rotation (RPM) 13 72 if there is plug flow, enter 1 15 87 Aeration air flow (m3/s) 16 234 vent air emission control factor 17 65 If covered, then enter 1 waste 1 added to system at unit 0 waste 2 added to system at unit 0 waste 3 added to system at unit 0	17TK1130 25 1.8288 1.8288 2.4384 2 1 5 60 1200 0 0 0
Type of unit is divert flow 1 101 Description of unit 2 134 flow diversion rate (1/s) 4 343 fraction waste flow diverted waste 1 added to system at unit 0 waste 2 added to system at unit 0 waste 3 added to system at unit 0	18Solids Recycle 17.85 0
Type of unit is divert flow 1 101 Description of unit 2 134 flow diversion rate (l/s) 4 343 fraction waste flow diverted waste 1 added to system at unit 0 waste 2 added to system at unit 0 waste 3 added to system at unit 0	19Stage 1 Sludge 1.77 0
Type of unit is mix tank 1 101 Description of unit	20TK1120

<pre>2 2 Wastewater temperature (C) 3 37 length of unit (m) 4 59 width of unit (m) 5 38 depth of unit (m) 6 29 Area of agitation (each aerator,m2) 7 30 Total number of agitators in the unit 8 31 Power of agitation (each aerator,HP) 9 32 Impeller diameter (cm) 10 33 Impeller rotation (RPM) 13 72 if there is plug flow, enter 1 15 87 Aeration air flow (m3/s) 16 234 vent air emission control factor 17 65 If covered, then enter 1 waste 1 added to system at unit 0 waste 2 added to system at unit 0 waste 3 added to system at unit 0</pre>	25 4.2672 4.2672 7.3152 13 1 10 60 1200 0 0 0
Type of unit is mix tank 1 101 Description of unit 2 2 Wastewater temperature (C) 3 37 length of unit (m) 4 59 width of unit (m) 5 38 depth of unit (m) 6 29 Area of agitation (each aerator,m2) 7 30 Total number of agitators in the unit 8 31 Power of agitation (each aerator,HP) 9 32 Impeller diameter (cm) 10 33 Impeller rotation (RPM) 13 72 if there is plug flow, enter 1 15 87 Aeration air flow (m3/s) 16 234 vent air emission control factor 17 65 If covered, then enter 1 waste 1 added to system at unit 0 waste 2 added to system at unit 0 waste 3 added to system at unit 0	21TK2020 25 7.9248 7.9248 45 1 30 60 1200 0 0 0
Type of unit is divert flow 1 101 Description of unit 2 134 flow diversion rate (l/s) 4 343 fraction waste flow diverted waste 1 added to system at unit 0 waste 2 added to system at unit 0 waste 3 added to system at unit 0	22Stage 2 Sludge 7.63 0

# SUMMARY FOR EMISSIONS AT UNIT 2 TK1055A circular claifier 8/12/2016 11:03

COMPOUND NAME	conc in	fe air	fe bio		conc out	emissions
	(ppmw)				(ppmw)	(g/s)
AMMONIA *	1.32E+02	0.04339		0	1.24E+02	6.77E-01
BENZENE	5.74E-01	0.05232		0	5.34E-01	3.55E-03
ETHYLBENZENE	4.40E-02	0.03358		0	4.17E-02	1.75E-04
OIL (decane as surrogate)	2.81E+02	0.04516		0	2.62E+02	1.50E+00
TOLUENE	9.07E-01	0.04156		0	8.53E-01	4.46E-03
XYLENE	5.53E-01	0.01597		0	5.34E-01	1.04E-03
CARBON DIOXIDE	9.90E+01	0.06544		0	9.10E+01	7.66E-01
MANGANESE	0.00E+00	0		0	0.00E+00	0.00E+00
SELENIUM	0.00E+00	0		0	0.00E+00	0.00E+00

Total rate for all compounds

# SUMMARY FOR EMISSIONS AT UNIT 3 TK1060AB storage tank 8/12/2016 11:03

COMPOUND NAME	conc in	fe air	fe bio		conc out	emissions
	(ppmw)				(ppmw)	(g/s)
AMMONIA *	1.26E+02	0.00042		0	1.26E+02	6.21E-03
BENZENE	5.43E-01	0.00789		0	5.39E-01	4.99E-04
ETHYLBENZENE	4.24E-02	0.00133		0	4.24E-02	6.54E-06
OIL (decane as surrogate)	2.67E+02	0.00717		0	2.65E+02	2.22E-01
TOLUENE	8.68E-01	0.00295		0	8.65E-01	2.97E-04
XYLENE	5.43E-01	0.00117		0	5.42E-01	7.38E-05
CARBON DIOXIDE	9.25E+01	0.14398		0	7.92E+01	1.55E+00
MANGANESE	0.00E+00	0		0	0.00E+00	0.00E+00
SELENIUM	0.00E+00	0		0	0.00E+00	0.00E+00

## Total rate for all compounds

1.78E+00

2.95E+00

# SUMMARY FOR EMISSIONS AT UNIT 4 TK1070 storage tank 8/12/2016 11:03

COMPOUND NAME	conc in	fe air	fe bio		conc out	emissions
	(ppmw)				(ppmw)	(g/s)
AMMONIA *	1.26E+02	0.00052		0	1.26E+02	7.57E-03
BENZENE	5.39E-01	0.01034		0	5.31E-01	6.48E-04
ETHYLBENZENE	4.24E-02	0.0023		0	4.21E-02	1.14E-05
OIL (decane as surrogate)	2.65E+02	0.00872		0	2.61E+02	2.68E-01
TOLUENE	8.65E-01	0.00396		0	8.57E-01	3.98E-04
XYLENE	5.42E-01	0.00169		0	5.39E-01	1.06E-04
CARBON DIOXIDE	7.92E+01	0.16755		0	6.56E+01	1.54E+00
MANGANESE	0.00E+00	0		0	0.00E+00	0.00E+00
SELENIUM	0.00E+00	0		0	0.00E+00	0.00E+00

Total rate for all compounds

# SUMMARY FOR EMISSIONS AT UNIT 5 TK1105AB mix tank 8/12/2016 11:03

COMPOUND NAME	conc in	fe air	fe bio		conc out	emissions
	(ppmw)				(ppmw)	(g/s)
AMMONIA *	1.27E+02	0.00241		0	1.26E+02	4.11E-02
BENZENE	5.44E-01	0.01328		0	5.37E-01	9.76E-04
ETHYLBENZENE	4.26E-02	0.00373		0	4.24E-02	2.14E-05
OIL (decane as surrogate)	2.66E+02	0.00352		0	2.65E+02	1.26E-01
TOLUENE	8.66E-01	0.00665		0	8.60E-01	7.77E-04
XYLENE	5.47E-01	0.00044		0	5.47E-01	3.24E-05
CARBON DIOXIDE	6.53E+01	0.03539		0	6.30E+01	3.12E-01
MANGANESE	8.01E+00	2.96E-25		0	8.01E+00	3.21E-25
SELENIUM	3.40E-01	2.96E-25		0	3.40E-01	1.36E-26

Total rate for all compounds

SUMMARY FOR EMISSIONS AT UNIT 6 TK1055B circular clarifier 8/12/2016 11:03

COMPOUND NAME	conc in f	fe air	fe bio		conc out	emissions
	(ppmw)				(ppmw)	(g/s)
AMMONIA *	1.26E+02	0.03869		0	1.03E+02	6.59E-01
BENZENE	5.37E-01	0.04943		0	4.25E-01	3.59E-03
ETHYLBENZENE	4.24E-02	0.03121		0	3.41E-02	1.79E-04
OIL (decane as surrogate)	2.65E+02	0.04325		0	2.11E+02	1.55E+00
TOLUENE	8.60E-01	0.03896		0	6.87E-01	4.52E-03
XYLENE	5.47E-01	0.01435		0	4.48E-01	1.06E-03
CARBON DIOXIDE	6.30E+01	0.06258		0	4.96E+01	5.32E-01
MANGANESE	0.00E+00	0		0	0.00E+00	0.00E+00
SELENIUM	0.00E+00	0		0	0.00E+00	0.00E+00

## Total rate for all compounds

2.75E+00

4.81E-01

# SUMMARY FOR EMISSIONS AT UNIT 7 TK1115 storage tank 8/12/2016 11:03

COMPOUND NAME	conc in	fe air	fe bio		conc out	emissions
	(ppmw)				(ppmw)	(g/s)
AMMONIA *	1.20E+02	0.00042		0	1.20E+02	5.85E-03
BENZENE	4.97E-01	0.00792		0	4.93E-01	4.54E-04
ETHYLBENZENE	3.99E-02	0.00135		0	3.99E-02	6.22E-06
OIL (decane as surrogate)	2.46E+02	0.00775		0	2.45E+02	2.20E-01
TOLUENE	8.03E-01	0.00296		0	8.01E-01	2.75E-04
XYLENE	5.24E-01	0.00118		0	5.23E-01	7.12E-05
CARBON DIOXIDE	5.80E+01	0.14393		0	4.96E+01	9.63E-01
MANGANESE	0.00E+00	0		0	0.00E+00	0.00E+00
SELENIUM	0.00E+00	0		0	0.00E+00	0.00E+00

Total rate for all compounds

# SUMMARY FOR EMISSIONS AT UNIT 8 TK2010 circular clarifier 8/12/2016 11:03

COMPOUND NAME	conc in	fe air	fe bio		conc out	emissions
	(ppmw)				(ppmw)	(g/s)
AMMONIA *	1.19E+02	0.03175		0	1.08E+02	4.92E-01
BENZENE	4.93E-01	0.04209		0	4.43E-01	2.70E-03
ETHYLBENZENE	3.96E-02	0.02627		0	3.62E-02	1.36E-04
OIL (decane as surrogate)	3.18E+02	0.03705		0	2.87E+02	1.53E+00
TOLUENE	7.98E-01	0.03299		0	7.23E-01	3.42E-03
XYLENE	5.17E-01	0.01185		0	4.79E-01	7.97E-04
CARBON DIOXIDE	4.40E+01	0.05446		0	3.91E+01	3.12E-01
MANGANESE	0.00E+00	0		0	0.00E+00	0.00E+00
SELENIUM	0.00E+00	0		0	0.00E+00	0.00E+00

Total rate for all compounds

# SUMMARY FOR EMISSIONS AT UNIT 9 TK2015 storage tank 8/12/2016 11:03

COMPOUND NAME	conc in	fe air	fe bio		conc out	emissions
	(ppmw)				(ppmw)	(g/s)
AMMONIA *	1.15E+02	0.00042		0	1.15E+02	5.95E-03
BENZENE	4.70E-01	0.00795		0	4.67E-01	4.58E-04
ETHYLBENZENE	3.85E-02	0.00134		0	3.84E-02	6.29E-06
OIL (decane as surrogate)	3.05E+02	0.00625		0	3.03E+02	2.34E-01
TOLUENE	7.69E-01	0.00297		0	7.66E-01	2.80E-04
XYLENE	5.09E-01	0.00118		0	5.08E-01	7.36E-05
CARBON DIOXIDE	4.15E+01	0.14395		0	3.56E+01	7.32E-01
MANGANESE	0.00E+00	0		0	0.00E+00	0.00E+00
SELENIUM	0.00E+00	0		0	0.00E+00	0.00E+00

## Total rate for all compounds

9.73E-01

2.35E+00

# SUMMARY FOR EMISSIONS AT UNIT 10 TK2040 storage tank 8/12/2016 11:03

COMPOUND NAME	conc in	fe air	fe bio		conc out	emissions
	(ppmw)				(ppmw)	(g/s)
AMMONIA *	1.15E+02	0.00054		0	1.15E+02	7.64E-03
BENZENE	4.67E-01	0.01108		0	4.61E-01	6.33E-04
ETHYLBENZENE	3.84E-02	0.00253		0	3.83E-02	1.19E-05
OIL (decane as surrogate)	3.03E+02	0.00798		0	3.01E+02	2.96E-01
TOLUENE	7.66E-01	0.00425		0	7.63E-01	3.99E-04
XYLENE	5.08E-01	0.00182		0	5.08E-01	1.13E-04
CARBON DIOXIDE	3.56E+01	0.17472		0	2.93E+01	7.61E-01
MANGANESE	0.00E+00	0	1	0	0.00E+00	0.00E+00
SELENIUM	0.00E+00	0	1	0	0.00E+00	0.00E+00

Total rate for all compounds

1.07E+00

## SUMMARY FOR EMISSIONS AT UNIT 13 TK1065 storage tank 8/12/2016 11:03

COMPOUND NAME	conc in	fe air	fe bio		conc out	emissions
	(ppmw)				(ppmw)	(g/s)
AMMONIA *	1.27E+02	0.00152		0	1.27E+02	1.59E-04
BENZENE	6.20E-01	0.00115		0	6.19E-01	5.86E-07
ETHYLBENZENE	5.71E-02	0.00036	i i	0	5.71E-02	1.70E-08
OIL (decane as surrogate)	5.17E+02	1.56E-05		0	5.17E+02	6.62E-06
TOLUENE	1.08E+00	0.00044		0	1.08E+00	3.90E-07
XYLENE	7.32E-01	0.00018		0	7.31E-01	1.06E-07
CARBON DIOXIDE	7.73E+01	0.06427		0	7.23E+01	4.07E-03
MANGANESE	0.00E+00	0	1	0	0.00E+00	0.00E+00
SELENIUM	0.00E+00	0	1	0	0.00E+00	0.00E+00

Total rate for all compounds

SUMMARY FOR EMISSIONS AT UNIT 17	TK1130 mix tank
8/12/2016 11:03	

COMPOUND NAME	conc in	fe air	fe bio		conc out	emissions
	(ppmw)				(ppmw)	(g/s)
AMMONIA *	1.26E+02	0.02977		0	1.22E+02	5.44E-03
BENZENE	1.00E+00	0.1423		0	8.58E-01	2.06E-04
ETHYLBENZENE	1.00E-20	0.04556		0	9.54E-21	6.61E-25
OIL (decane as surrogate)	2.32E+02	0.14322		0	1.99E+02	4.82E-02
TOLUENE	1.00E-20	0.07754		0	9.23E-21	1.12E-24
XYLENE	1.00E-20	0.00513		0	9.95E-21	7.44E-26
CARBON DIOXIDE	2.40E+01	0.30096		0	1.68E+01	1.05E-02
MANGANESE	8.00E+00	4.05E-24		0	8.00E+00	4.70E-26
SELENIUM	3.40E-01	4.05E-24		0	3.40E-01	2.00E-27

## Total rate for all compounds

# SUMMARY FOR EMISSIONS AT UNIT 20 TK1120 mix tank 8/12/2016 11:03

COMPOUND NAME	conc in	fe air	fe bio		conc out	emissions
	(ppmw)				(ppmw)	(g/s)
AMMONIA *	1.28E+02	0.08586		0	1.17E+02	3.82E-02
BENZENE	5.72E-01	0.34352		0	3.75E-01	6.82E-04
ETHYLBENZENE	4.56E-02	0.12683		0	3.98E-02	2.01E-05
OIL (decane as surrogate)	2.85E+02	0.12038		0	2.51E+02	1.19E-01
TOLUENE	9.23E-01	0.2064		0	7.33E-01	6.61E-04
XYLENE	5.92E-01	0.01676		0	5.82E-01	3.44E-05
CARBON DIOXIDE	7.90E+01	0.58794		0	3.26E+01	1.61E-01
MANGANESE	8.23E+00	1.15E-23		0	8.23E+00	3.28E-25
SELENIUM	3.50E-01	1.15E-23		0	3.50E-01	1.40E-26

Total rate for all compounds

3.20E-01

4.24E-03

6.43E-02

# SUMMARY FOR EMISSIONS AT UNIT 21 TK2020 mix tank 8/12/2016 11:03

COMPOUND NAME	conc in	fe air	fe bio		conc out	emissions
	(ppmw)				(ppmw)	(g/s)
AMMONIA *	1.18E+02	0.18104		0	9.67E+01	1.63E-01
BENZENE	4.99E-01	0.54822		0	2.25E-01	2.09E-03
ETHYLBENZENE	4.10E-02	0.24677		0	3.09E-02	7.71E-05
OIL (decane as surrogate)	3.25E+02	0.16003		0	2.73E+02	3.97E-01
TOLUENE	8.18E-01	0.37289		0	5.13E-01	2.33E-03
XYLENE	5.42E-01	0.04011		0	5.20E-01	1.66E-04
CARBON DIOXIDE	4.32E+01	0.77207		0	9.84E+00	2.54E-01
MANGANESE	7.29E+00	2.62E-23		0	7.29E+00	1.46E-24
SELENIUM	3.09E-01	2.62E-23		0	3.09E-01	6.17E-26

Total rate for all compounds

8.19E-01

# SUMMARY FOR EMISSIONS AT UNIT 2 TK1055A circular clarifier 8/12/2016 11:59

COMPOUND NAME	conc in	fe air	fe bio		conc out	emissions
	(ppmw)				(ppmw)	(g/s)
AMMONIA *	1.32E+02	0.01067		0	1.29E+02	7.78E-01
BENZENE	5.74E-01	0.02474		0	5.52E-01	7.85E-03
ETHYLBENZENE	4.40E-02	0.0125		0	4.28E-02	3.04E-04
OIL (decane as surrogate)	2.81E+02	0.02707		0	2.68E+02	4.21E+00
TOLUENE	9.07E-01	0.01749		0	8.79E-01	8.77E-03
XYLENE	5.53E-01	0.00412		0	5.43E-01	1.26E-03
CARBON DIOXIDE	9.90E+01	0.03629		0	9.42E+01	1.99E+00
MANGANESE	0.00E+00	0		0	0.00E+00	0.00E+00
SELENIUM	0.00E+00	0		0	0.00E+00	0.00E+00

Total rate for all compounds

SUMMARY FOR EMISSIONS AT UNIT 3 TK1060AB storage tank 8/12/2016 11:59

COMPOUND NAME	conc in	fe air	fe bio		conc out	emissions
	(ppmw)				(ppmw)	(g/s)
AMMONIA *	1.31E+02	0.00042		0	1.31E+02	3.00E-02
BENZENE	5.59E-01	0.00784		0	5.55E-01	2.40E-03
ETHYLBENZENE	4.33E-02	0.0013		0	4.33E-02	3.09E-05
OIL (decane as surrogate)	2.72E+02	0.00701		0	2.70E+02	1.04E+00
TOLUENE	8.90E-01	0.00293		0	8.87E-01	1.42E-03
XYLENE	5.49E-01	0.00116		0	5.49E-01	3.48E-04
CARBON DIOXIDE	9.54E+01	0.14354		0	8.17E+01	7.48E+00
MANGANESE	0.00E+00	0		0	0.00E+00	0.00E+00
SELENIUM	0.00E+00	0		0	0.00E+00	0.00E+00

#### Total rate for all compounds

8.55E+00

6.99E+00

# SUMMARY FOR EMISSIONS AT UNIT 4 TK1070 storage tank 8/12/2016 11:59

COMPOUND NAME	conc in	fe air	fe bio		conc out	emissions
	(ppmw)				(ppmw)	(g/s)
AMMONIA *	1.31E+02	0.00044		0	1.30E+02	3.14E-02
BENZENE	5.55E-01	0.00836		0	5.49E-01	2.53E-03
ETHYLBENZENE	4.33E-02	0.00151		0	4.31E-02	3.57E-05
OIL (decane as surrogate)	2.70E+02	0.00737		0	2.67E+02	1.09E+00
TOLUENE	8.87E-01	0.00314		0	8.83E-01	1.52E-03
XYLENE	5.49E-01	0.00127		0	5.47E-01	3.80E-04
CARBON DIOXIDE	8.17E+01	0.14867		0	6.94E+01	6.63E+00
MANGANESE	0.00E+00	0		0	0.00E+00	0.00E+00
SELENIUM	0.00E+00	0		0	0.00E+00	0.00E+00

Total rate for all compounds

7.76E+00

# SUMMARY FOR EMISSIONS AT UNIT 5 TK1105AB mix tank 8/12/2016 11:59

COMPOUND NAME	conc in	fe air	fe bio		conc out	emissions
	(ppmw)				(ppmw)	(g/s)
AMMONIA *	1.32E+02	0.00185		0	1.31E+02	4.29E-02
BENZENE	5.90E-01	0.01023		0	5.84E-01	1.06E-03
ETHYLBENZENE	4.43E-02	0.00286		0	4.41E-02	2.23E-05
OIL (decane as surrogate)	2.78E+02	0.0027		0	2.78E+02	1.32E-01
TOLUENE	8.85E-01	0.00511		0	8.80E-01	7.96E-04
XYLENE	5.53E-01	0.00034		0	5.53E-01	3.28E-05
CARBON DIOXIDE	6.84E+01	0.02739		0	6.65E+01	3.30E-01
MANGANESE	8.14E+00	2.27E-25		0	8.14E+00	3.25E-25
SELENIUM	4.81E-02	2.27E-25		0	4.81E-02	1.92E-27

Total rate for all compounds

SUMMARY FOR EMISSIONS AT UNIT 6 TK1055B circular clarifier 8/12/2016 11:59

COMPOUND NAME	conc in	fe air	fe bio	(	conc out	emissions
	(ppmw)				(ppmw)	(g/s)
AMMONIA *	1.31E+02	0.03065		0	9.72E+01	7.09E-01
BENZENE	5.84E-01	0.04395		0	4.08E-01	4.52E-03
ETHYLBENZENE	4.41E-02	0.02674		0	3.12E-02	2.08E-04
OIL (decane as surrogate)	2.78E+02	0.03965		0	1.94E+02	1.94E+00
TOLUENE	8.80E-01	0.03405		0	6.19E-01	5.28E-03
XYLENE	5.53E-01	0.01148		0	3.98E-01	1.12E-03
CARBON DIOXIDE	6.65E+01	0.05699		0	4.70E+01	6.67E-01
MANGANESE	0.00E+00	0		0	0.00E+00	0.00E+00
SELENIUM	0.00E+00	0		0	0.00E+00	0.00E+00

### Total rate for all compounds

3.32E+00

5.06E-01

# SUMMARY FOR EMISSIONS AT UNIT 7 TK1115 storage tank 8/12/2016 11:59

COMPOUND NAME	conc in	fe air	fe bio		conc out	emissions
	(ppmw)				(ppmw)	(g/s)
AMMONIA *	1.18E+02	0.00042		0	1.18E+02	7.22E-03
BENZENE	4.97E-01	0.0079		0	4.93E-01	5.68E-04
ETHYLBENZENE	3.81E-02	0.00134		0	3.80E-02	7.37E-06
OIL (decane as surrogate)	2.36E+02	0.00809		0	2.34E+02	2.76E-01
TOLUENE	7.54E-01	0.00295		0	7.52E-01	3.22E-04
XYLENE	4.84E-01	0.00117		0	4.84E-01	8.22E-05
CARBON DIOXIDE	5.72E+01	0.14383		0	4.90E+01	1.19E+00
MANGANESE	0.00E+00	0		0	0.00E+00	0.00E+00
SELENIUM	0.00E+00	0		0	0.00E+00	0.00E+00

Total rate for all compounds

1.47E+00

# SUMMARY FOR EMISSIONS AT UNIT 8 TK2010 circular clarifier 8/12/2016 11:59

COMPOUND NAME	conc in	fe air	fe bio		conc out	emissions
	(ppmw)				(ppmw)	(g/s)
AMMONIA *	1.18E+02	0.0258		0	1.03E+02	5.08E-01
BENZENE	4.93E-01	0.03794		0	4.23E-01	3.13E-03
ETHYLBENZENE	3.80E-02	0.02309		0	3.31E-02	1.47E-04
OIL (decane as surrogate)	3.25E+02	0.03412		0	2.79E+02	1.85E+00
TOLUENE	7.55E-01	0.02939		0	6.53E-01	3.71E-03
XYLENE	4.82E-01	0.00994		0	4.25E-01	8.02E-04
CARBON DIOXIDE	4.23E+01	0.05007		0	3.60E+01	3.55E-01
MANGANESE	0.00E+00	0		0	0.00E+00	0.00E+00
SELENIUM	0.00E+00	0		0	0.00E+00	0.00E+00

Total rate for all compounds

# SUMMARY FOR EMISSIONS AT UNIT 9 TK2015 storage tank 8/12/2016 11:59

conc in	fe air	fe bio		conc out	emissions
(ppmw)				(ppmw)	(g/s)
1.14E+02	0.00042		0	1.14E+02	7.27E-03
4.69E-01	0.00821		0	4.65E-01	5.81E-04
3.67E-02	0.00139		0	3.67E-02	7.69E-06
3.10E+02	0.00616		0	3.08E+02	2.88E-01
7.24E-01	0.00309		0	7.22E-01	3.38E-04
4.72E-01	0.00123		0	4.71E-01	8.74E-05
3.99E+01	0.14463		0	3.41E+01	8.71E-01
0.00E+00	0		0	0.00E+00	0.00E+00
0.00E+00	0		0	0.00E+00	0.00E+00
	(ppmw) 1.14E+02 4.69E-01 3.67E-02 3.10E+02 7.24E-01 4.72E-01 3.99E+01 0.00E+00	(ppmw) 1.14E+02 0.00042 4.69E-01 0.00821 3.67E-02 0.00139 3.10E+02 0.00616 7.24E-01 0.00309 4.72E-01 0.00123 3.99E+01 0.14463 0.00E+00 0	(ppmw) 1.14E+02 0.00042 4.69E-01 0.00821 3.67E-02 0.00139 3.10E+02 0.00616 7.24E-01 0.00309 4.72E-01 0.00123 3.99E+01 0.14463 0.00E+00 0	(ppmw) 1.14E+02 0.00042 0 4.69E-01 0.00821 0 3.67E-02 0.00139 0 3.10E+02 0.00616 0 7.24E-01 0.00309 0 4.72E-01 0.00123 0 3.99E+01 0.14463 0 0.00E+00 0 0	(ppmw)(ppmw)1.14E+020.0004201.14E+024.69E-010.0082104.65E-013.67E-020.0013903.67E-023.10E+020.0061603.08E+027.24E-010.0030907.22E-014.72E-010.0012304.71E-013.99E+010.1446303.41E+010.00E+00000.00E+00

#### Total rate for all compounds

1.17E+00

2.72E+00

# SUMMARY FOR EMISSIONS AT UNIT 10 TK2040 storage tank 8/12/2016 11:59

COMPOUND NAME	conc in	fe air	fe bio		conc out	emissions
	(ppmw)				(ppmw)	(g/s)
AMMONIA *	1.14E+02	0.00052		0	1.14E+02	8.95E-03
BENZENE	4.65E-01	0.01082		0	4.60E-01	7.60E-04
ETHYLBENZENE	3.67E-02	0.0024		0	3.66E-02	1.33E-05
OIL (decane as surrogate)	3.08E+02	0.00754		0	3.06E+02	3.51E-01
TOLUENE	7.22E-01	0.00417		0	7.19E-01	4.55E-04
XYLENE	4.71E-01	0.00177		0	4.70E-01	1.26E-04
CARBON DIOXIDE	3.41E+01	0.16987		0	2.83E+01	8.75E-01
MANGANESE	0.00E+00	0		0	0.00E+00	0.00E+00
SELENIUM	0.00E+00	0		0	0.00E+00	0.00E+00

Total rate for all compounds

1.24E+00

# SUMMARY FOR EMISSIONS AT UNIT 13 TK1065 storage tank 8/12/2016 11:59

COMPOUND NAME	conc in	fe air	fe bio		conc out	emissions
	(ppmw)				(ppmw)	(g/s)
AMMONIA *	1.32E+02	0.00125		0	1.32E+02	3.15E-04
BENZENE	7.23E-01	0.00075		0	7.23E-01	1.03E-06
ETHYLBENZENE	7.34E-02	0.00018		0	7.34E-02	2.48E-08
OIL (decane as surrogate)	7.87E+02	1.11E-05		0	7.87E+02	1.66E-05
TOLUENE	1.32E+00	0.00028		0	1.32E+00	6.91E-07
XYLENE	9.31E-01	9.94E-05		0	9.31E-01	1.76E-07
CARBON DIOXIDE	8.88E+01	0.05436		0	8.40E+01	9.17E-03
MANGANESE	0.00E+00	0		0	0.00E+00	0.00E+00
SELENIUM	0.00E+00	0		0	0.00E+00	0.00E+00

Total rate for all compounds

# SUMMARY FOR EMISSIONS AT UNIT 17 TK1130 mix tank 8/12/2016 11:59

COMPOUND NAME	conc in	fe air	fe bio		conc out	emissions
	(ppmw)				(ppmw)	(g/s)
AMMONIA *	1.26E+02	0.007		0	1.25E+02	5.57E-03
BENZENE	1.00E+00	0.03672		0	9.63E-01	2.32E-04
ETHYLBENZENE	1.00E-20	0.01085		0	9.89E-21	6.85E-25
OIL (decane as surrogate)	2.32E+02	0.03699		0	2.23E+02	5.42E-02
TOLUENE	1.00E-20	0.01895		0	9.81E-21	1.20E-24
XYLENE	1.00E-20	0.00118		0	9.99E-21	7.47E-26
CARBON DIOXIDE	2.40E+01	0.09003		0	2.18E+01	1.36E-02
MANGANESE	8.00E+00	9.31E-25		0	8.00E+00	4.70E-26
SELENIUM	3.40E-01	9.31E-25		0	3.40E-01	2.00E-27

#### Total rate for all compounds

# SUMMARY FOR EMISSIONS AT UNIT 20 TK1120 mix tank 8/12/2016 11:59

COMPOUND NAME	conc in	fe air	fe bio		conc out	emissions
	(ppmw)				(ppmw)	(g/s)
AMMONIA *	1.36E+02	0.02518		0	1.33E+02	4.33E-02
BENZENE	6.39E-01	0.12586		0	5.59E-01	1.02E-03
ETHYLBENZENE	4.98E-02	0.03842		0	4.79E-02	2.41E-05
OIL (decane as surrogate)	3.11E+02	0.03624		0	3.00E+02	1.42E-01
TOLUENE	9.97E-01	0.06677		0	9.30E-01	8.40E-04
XYLENE	6.32E-01	0.00467		0	6.29E-01	3.72E-05
CARBON DIOXIDE	8.35E+01	0.28189		0	5.99E+01	2.97E-01
MANGANESE	8.46E+00	3.16E-24		0	8.46E+00	3.37E-25
SELENIUM	1.82E-01	3.16E-24		0	1.82E-01	7.26E-27

Total rate for all compounds

4.84E-01

9.50E-03

7.36E-02

# SUMMARY FOR EMISSIONS AT UNIT 21 TK2020 mix tank 8/12/2016 11:59

COMPOUND NAME	conc in	fe air	fe bio		conc out	emissions
	(ppmw)				(ppmw)	(g/s)
AMMONIA *	1.19E+02	0.09485		0	1.08E+02	1.85E-01
BENZENE	5.21E-01	0.37154		0	3.27E-01	3.18E-03
ETHYLBENZENE	4.11E-02	0.13792		0	3.54E-02	9.29E-05
OIL (decane as surrogate)	3.47E+02	0.08494		0	3.18E+02	4.83E-01
TOLUENE	8.09E-01	0.22496		0	6.27E-01	2.98E-03
XYLENE	5.28E-01	0.02		0	5.17E-01	1.73E-04
CARBON DIOXIDE	4.27E+01	0.61895		0	1.63E+01	4.34E-01
MANGANESE	6.91E+00	1.23E-23		0	6.91E+00	1.40E-24
SELENIUM	4.48E-02	1.23E-23		0	4.48E-02	9.06E-27

_ ___

Total rate for all compounds

1.11E+00

TANKS 4.0.9d Model Output

### TANKS 4.0.9d Emissions Report - Detail Format Tank Indentification and Physical Characteristics

Identification User Identification: City: State: Company: Type of Tank: Description:	TK-1065 - Average Flow Bridgeport West Virginia Antero Treatment LLC Vertical Fixed Roof Tank Oil Collection Tank 12,000 Gallons Average Flow							
Tank Dimensions Shell Height (ft): Diameter (ft): Liquid Height (ft) : Avg. Liquid Height (ft): Volume (gallons): Turnovers: Net Throughput(gal/yr): Is Tank Heated (y/n):	16.00 12.00 15.00 8.00 12,690.44 538.42 6,832,800.00 N							
Paint Characteristics Shell Color/Shade: Shell Condition Roof Color/Shade: Roof Condition:	Gray/Medium Good Gray/Medium Good							
Roof Characteristics Type: Height (ft) Radius (ft) (Dome Roof)	Dome 1.00 6.00							
Breather Vent Settings Vacuum Settings (psig): Pressure Settings (psig)	-0.03 0.03							

Meterological Data used in Emissions Calculations: Elkins, West Virginia (Avg Atmospheric Pressure = 13.73 psia)

### TANKS 4.0.9d Emissions Report - Detail Format Liquid Contents of Storage Tank

TK-1065 - Average Flow - Vertical Fixed Roof Tank Bridgeport, West Virginia

,			ily Liquid S perature (d		Liquid Bulk Temp	Bulk			Vapor Mol.	Liquid Mass	Vapor Mass	Mol.	Basis for Vapor Pressure
Mixture/Component	Month	Avg.	Min.	Max.	(deg F)	Avg.	Min.	Max.	Weight.	Fract.	Fract.	Weight	Calculations
Crude oil (RVP 5)	All	57.20	47.16	67.23	52.14	2.7228	2.2221	3.3106	50.0000			207.00	Option 4: RVP=5

#### TANKS 4.0.9d Emissions Report - Detail Format Detail Calculations (AP-42)

## TK-1065 - Average Flow - Vertical Fixed Roof Tank Bridgeport, West Virginia

Annual Emission Calcaulations	
Standing Losses (Ib):	661.9249
Vapor Space Volume (cu ft):	961.8509
Vapor Density (lb/cu ft):	0.0245 0.1711
Vapor Space Expansion Factor: Vented Vapor Saturation Factor:	0.1711
	0.4430
Tank Vapor Space Volume: Vapor Space Volume (cu ft):	961.8509
Tank Diameter (ft):	12.0000
Vapor Space Outage (ft):	8.5046
Tank Shell Height (ft):	16.0000
Average Liquid Height (ft):	8.0000
Roof Outage (ft):	0.5046
Roof Outage (Dome Roof)	0 5046
Roof Outage (ft): Dome Radius (ft):	0.5046 6.0000
Shell Radius (ft):	6.0000
Vapor Density	
Vapor Density (lb/cu ft):	0.0245
Vapor Molecular Weight (lb/lb-mole):	50.0000
Vapor Pressure at Daily Average Liquid	
Surface Temperature (psia):	2.7228
Daily Avg. Liquid Surface Temp. (deg. R):	516.8667 49.0583
Daily Average Ambient Temp. (deg. F): Ideal Gas Constant R	49.0565
(psia cuft / (lb-mol-deg R)):	10.731
Liquid Bulk Temperature (deg. R):	511.8083
Tank Paint Solar Absorptance (Shell):	0.6800
Tank Paint Solar Absorptance (Roof):	0.6800
Daily Total Solar Insulation Factor (Btu/sqft day):	1,193.8870
Vapor Space Expansion Factor	
Vapor Space Expansion Factor:	0.1711
Daily Vapor Temperature Range (deg. R):	40.1436
Daily Vapor Pressure Range (psia):	1.0884
Breather Vent Press. Setting Range(psia):	0.0600
Vapor Pressure at Daily Average Liquid Surface Temperature (psia):	2.7228
Vapor Pressure at Daily Minimum Liquid	2.7220
Surface Temperature (psia):	2.2221
Vapor Pressure at Daily Maximum Liquid	
Surface Temperature (psia):	3.3106
Daily Avg. Liquid Surface Temp. (deg R):	516.8667
Daily Min. Liquid Surface Temp. (deg R): Daily Max. Liquid Surface Temp. (deg R):	506.8308 526.9026
Daily Ambient Temp. Range (deg. R):	24.1833
Vented Vapor Saturation Factor	
Vented Vapor Saturation Factor:	0.4490
Vapor Pressure at Daily Average Liquid:	
Surface Temperature (psia):	2.7228
Vapor Space Outage (ft):	8.5046
Working Losses (Ib):	3,694.0651
Vapor Molecular Weight (lb/lb-mole):	50.0000
Vapor Pressure at Daily Average Liquid	2.7228
Surface Temperature (psia): Annual Net Throughput (gal/yr.):	6,832,800.0000
Annual Turnovers:	538.4209
Turnover Factor:	0.2224
Maximum Liquid Volume (gal):	12,690.4443
Maximum Liquid Height (ft):	15.0000
Tank Diameter (ft):	12.0000
Working Loss Product Factor:	0.7500
Total Losses (lb):	4,355.9900
Total 203003 (ID).	4,555.5500

#### TANKS 4.0.9d Emissions Report - Detail Format Individual Tank Emission Totals

#### **Emissions Report for: Annual**

TK-1065 - Average Flow - Vertical Fixed Roof Tank Bridgeport, West Virginia

	Losses(lbs)								
Components	Working Loss	Breathing Loss	Total Emissions						
Crude oil (RVP 5)	3,694.07	661.92	4,355.99						

### TANKS 4.0.9d Emissions Report - Detail Format Tank Indentification and Physical Characteristics

Identification User Identification: City: State: Company: Type of Tank: Description:	TK-1065 - Peak Flow Bridgeport West Virginia Antero Treatment LLC Vertical Fixed Roof Tank Oil Collection Tank 12,000 Gallons Peak Flow
Tank Dimensions Shell Height (ft): Diameter (ft): Liquid Height (ft) : Avg. Liquid Height (ft): Volume (gallons): Turnovers: Net Throughput(gal/yr): Is Tank Heated (y/n):	16.00 12.00 15.00 8.00 12,690.44 1,242.51 15,768,000.00 N
Paint Characteristics Shell Color/Shade: Shell Condition Roof Color/Shade: Roof Condition:	Gray/Medium Good Gray/Medium Good
Roof Characteristics Type: Height (ft) Radius (ft) (Dome Roof)	Dome 1.00 6.00
Breather Vent Settings Vacuum Settings (psig): Pressure Settings (psig)	-0.03 0.03

Meterological Data used in Emissions Calculations: Elkins, West Virginia (Avg Atmospheric Pressure = 13.73 psia)

#### TANKS 4.0.9d Emissions Report - Detail Format Liquid Contents of Storage Tank

TK-1065 - Peak Flow - Vertical Fixed Roof Tank Bridgeport, West Virginia

,			ily Liquid Si perature (de		Liquid Bulk Temp	Vapor Pressure (psia)		(psia)	Vapor Mol.	Liquid Mass	Vapor Mass	Mol.	Basis for Vapor Pressure
Mixture/Component	Month	Avg.	Min.	Max.	(deg F)	Avg.	Min.	Max.	Weight.	Fract.	Fract.	Weight	Calculations
Crude oil (RVP 5)	All	57.20	47.16	67.23	52.14	2.7228	2.2221	3.3106	50.0000			207.00	Option 4: RVP=5

#### TANKS 4.0.9d Emissions Report - Detail Format Detail Calculations (AP-42)

#### TK-1065 - Peak Flow - Vertical Fixed Roof Tank Bridgeport, West Virginia

Annual Emission Calcaulations	
Standing Losses (Ib):	661.9249
Vapor Space Volume (cu ft):	961.8509
Vapor Density (lb/cu ft):	0.0245
Vapor Space Expansion Factor:	0.1711
Vented Vapor Saturation Factor:	0.4490
Tank Vapor Space Volume:	961 8509
Vapor Space Volume (cu ft): Tank Diameter (ft):	12.0000
Vapor Space Outage (ft):	8.5046
Tank Shell Height (ft):	16.0000
Average Liquid Height (ft):	8.0000
Roof Outage (ft):	0.5046
Roof Outage (Dome Roof)	
Roof Outage (ft):	0.5046
Dome Radius (ft):	6.0000
Shell Radius (ft):	6.0000
Vapor Density Vapor Density (lb/cu ft):	0.0245
Vapor Molecular Weight (lb/lb-mole):	50.0000
Vapor Pressure at Daily Average Liquid	00.0000
Surface Temperature (psia):	2.7228
Daily Avg. Liquid Surface Temp. (deg. R):	516.8667
Daily Average Ambient Temp. (deg. F):	49.0583
Ideal Gas Constant R	10.731
(psia cuft / (lb-mol-deg R)): Liquid Bulk Temperature (deg. R):	511.8083
Tank Paint Solar Absorptance (Shell):	0.6800
Tank Paint Solar Absorptance (Roof):	0.6800
Daily Total Solar Insulation	
Factor (Btu/sqft day):	1,193.8870
Vapor Space Expansion Factor	
Vapor Space Expansion Factor:	0.1711 40.1436
Daily Vapor Temperature Range (deg. R): Daily Vapor Pressure Range (psia):	1.0884
Breather Vent Press. Setting Range(psia):	0.0600
Vapor Pressure at Daily Average Liquid	
Surface Temperature (psia):	2.7228
Vapor Pressure at Daily Minimum Liquid	
Surface Temperature (psia):	2.2221
Vapor Pressure at Daily Maximum Liquid	3.3106
Surface Temperature (psia): Daily Avg. Liquid Surface Temp. (deg R):	516.8667
Daily Min. Liquid Surface Temp. (deg R):	506.8308
Daily Max. Liquid Surface Temp. (deg R):	526.9026
Daily Ambient Temp. Range (deg. R):	24.1833
Vented Vapor Saturation Factor	
Vented Vapor Saturation Factor:	0.4490
Vapor Pressure at Daily Average Liquid:	0 7000
Surface Temperature (psia): Vapor Space Outage (ft):	2.7228 8.5046
Working Losses (lb):	7,314.4359 50.0000
Vapor Molecular Weight (lb/lb-mole): Vapor Pressure at Daily Average Liquid	50.0000
Surface Temperature (psia):	2.7228
Annual Net Throughput (gal/yr.):	15,768,000.0000
Annual Turnovers:	1,242.5097
Turnover Factor:	0.1908
Maximum Liquid Volume (gal):	12,690.4443
Maximum Liquid Height (ft):	15.0000
Tank Diameter (ft): Working Loss Product Easter:	12.0000
Working Loss Product Factor:	0.7500
Total Losses (lb):	7,976.3609
	1,010.0000

#### TANKS 4.0.9d Emissions Report - Detail Format Individual Tank Emission Totals

#### **Emissions Report for: Annual**

TK-1065 - Peak Flow - Vertical Fixed Roof Tank Bridgeport, West Virginia

	Losses(lbs)									
Components	Working Loss	Breathing Loss	Total Emissions							
Crude oil (RVP 5)	7,314.44	661.92	7,976.36							

### TANKS 4.0.9d Emissions Report - Detail Format Tank Indentification and Physical Characteristics

Identification User Identification: City: State: Company: Type of Tank: Description:	TK2120 Doddridge County, WV Antero Resources Horizontal Tank Process Distillate Level Tank 5575 gallons Sandstrom Water Treatment
Tank Dimensions Shell Length (ft): Diameter (ft): Volume (gallons): Turnovers: Net Throughput(gal/yr): Is Tank Heated (y/n): Is Tank Underground (y/n):	26.00 6.00 5.575.00 104.205.91 599,184,000.00 Y N
Paint Characteristics Shell Color/Shade: Shell Condition	White/White Good
Breather Vent Settings Vacuum Settings (psig): Pressure Settings (psig)	0.00 0.00

Meterological Data used in Emissions Calculations: Elkins, West Virginia (Avg Atmospheric Pressure = 13.73 psia)

### TANKS 4.0.9d Emissions Report - Detail Format Liquid Contents of Storage Tank

			ily Liquid S perature (d		Liquid Bulk Temp	Vapo	r Pressure	(psia)	Vapor Mol.	Liquid Mass	Vapor Mass	Mol.	Basis for Vapor Pressure
Mixture/Component	Month	Avg.	Min.	Max.	(deg F)	Avg.	Min.	Max.	Weight.	Fract.	Fract.	Weight	Calculations
TK2120	All	154.00	88.00	200.00	154.00	4.1618	0.6778	11.6651	18.0063			18.02	
ammonia						461.8699	176.6238	798.7771	17.0300	0.0001	0.0131	17.03	Option 2: A=7.55466, B=1002.711, C=247.885
Water						4.1046	0.6558	11.5669	18.0200	0.9999	0.9869	18.02	Option 2: A=8.10765, B=1750.286, C=235

#### TANKS 4.0.9d Emissions Report - Detail Format Detail Calculations (AP-42)

Annual Emission Calcaulations	
Standing Losses (lb):	1,557.3748
Vapor Space Volume (cu ft):	468.2374
Vapor Density (lb/cu ft):	0.0114
Vapor Space Expansion Factor:	1.3307 0.6018
Vented Vapor Saturation Factor:	0.6018
Tank Vapor Space Volume:	
Vapor Space Volume (cu ft):	468.2374
Tank Diameter (ft): Effective Diameter (ft):	6.0000 14.0970
Vapor Space Outage (ft):	3.0000
Tank Shell Length (ft):	26.0000
Vapor Density	
Vapor Density (lb/cu ft):	0.0114
Vapor Molecular Weight (lb/lb-mole):	18.0063
Vapor Pressure at Daily Average Liquid	
Surface Temperature (psia):	4.1618 613.6700
Daily Avg. Liquid Surface Temp. (deg. R): Daily Average Ambient Temp. (deg. F):	49.0583
Ideal Gas Constant R	49.0000
(psia cuft / (lb-mol-deg R)):	10.731
Liquid Bulk Temperature (deg. R):	613.6700
Tank Paint Solar Absorptance (Shell): Daily Total Solar Insulation	0.1700
Factor (Btu/sqft day):	1,193.8870
Vapor Space Expansion Factor	
Vapor Space Expansion Factor:	1.3307
Daily Vapor Temperature Range (deg. R):	112.0000
Daily Vapor Pressure Range (psia):	10.9874
Breather Vent Press. Setting Range(psia): Vapor Pressure at Daily Average Liquid	0.0000
Surface Temperature (psia): Vapor Pressure at Daily Minimum Liquid	4.1618
Surface Temperature (psia):	0.6778
Vapor Pressure at Daily Maximum Liquid Surface Temperature (psia):	11.6651
Daily Avg. Liquid Surface Temp. (deg R):	613.6700
Daily Min. Liquid Surface Temp. (deg R):	547.6700
Daily Max. Liquid Surface Temp. (deg R):	659.6700
Daily Ambient Temp. Range (deg. R):	24.1833
Vented Vapor Saturation Factor	
Vented Vapor Saturation Factor:	0.6018
Vapor Pressure at Daily Average Liquid: Surface Temperature (psia):	4,1618
Vapor Space Outage (ft):	3.0000
Working Losses (lb):	178,489.8067
Vapor Molecular Weight (lb/lb-mole):	18.0063
Vapor Pressure at Daily Average Liquid	
Surface Temperature (psia):	4.1618
Annual Net Throughput (gal/yr.):	599,184,000.0000
Annual Turnovers: Turnover Factor:	104,205.9130 0.1670
Tank Diameter (ft):	6.0000
Working Loss Product Factor:	1.0000
-	
Total Losses (lb):	180,047.1815

### TANKS 4.0.9d Emissions Report - Detail Format Individual Tank Emission Totals

#### **Emissions Report for: Annual**

	Losses(lbs)								
Components	Working Loss	Breathing Loss	Total Emissions						
TK2120	178,489.81	1,557.37	180,047.18						
Water	176,150.63	1,536.96	177,687.60						
ammonia	2,339.17	20.41	2,359.58						

### TANKS 4.0.9d Emissions Report - Detail Format Tank Indentification and Physical Characteristics

Identification User Identification: City: State: Company: Type of Tank: Description:	TK2120 Doddridge County, WV Antero Resources Horizontal Tank Process Distillate Level Tank 5575 gallons Sandstrom Water Treatment
Tank Dimensions Shell Length (ft): Diameter (ft): Volume (gallons): Turnovers: Net Throughput(gal/yr): Is Tank Heated (y/n): Is Tank Underground (y/n):	26.00 6.00 5.575.00 117,187.59 653,320,800.00 Y N
Paint Characteristics Shell Color/Shade: Shell Condition	White/White Good
Breather Vent Settings Vacuum Settings (psig): Pressure Settings (psig)	0.00 0.00

Meterological Data used in Emissions Calculations: Elkins, West Virginia (Avg Atmospheric Pressure = 13.73 psia)

### TANKS 4.0.9d Emissions Report - Detail Format Liquid Contents of Storage Tank

			ily Liquid S perature (d		Liquid Bulk Temp	Vapo	r Pressure	(psia)	Vapor Mol.	Liquid Mass	Vapor Mass	Mol.	Basis for Vapor Pressure
Mixture/Component	Month	Avg.	Min.	Max.	(deg F)	Avg.	Min.	Max.	Weight.	Fract.	Fract.	Weight	Calculations
TK2120	All	154.00	88.00	200.00	154.00	4.1618	0.6778	11.6651	18.0063			18.02	
ammonia						461.8699	176.6238	798.7771	17.0300	0.0001	0.0131	17.03	Option 2: A=7.55466, B=1002.711, C=247.885
Water						4.1046	0.6558	11.5669	18.0200	0.9999	0.9869	18.02	Option 2: A=8.10765, B=1750.286, C=235

#### TANKS 4.0.9d Emissions Report - Detail Format Detail Calculations (AP-42)

Annual Emission Calcaulations	
Standing Losses (lb):	1,557.3748
Vapor Space Volume (cu ft):	468.2374
Vapor Density (lb/cu ft):	0.0114
Vapor Space Expansion Factor:	1.3307
Vented Vapor Saturation Factor:	0.6018
Tank Vapor Space Volume:	
Vapor Space Volume (cu ft):	468.2374
Tank Diameter (ft):	6.0000
Effective Diameter (ft):	14.0970 3.0000
Vapor Space Outage (ft): Tank Shell Length (ft):	26.0000
Vapor Density	
Vapor Density (lb/cu ft):	0.0114
Vapor Molecular Weight (Ib/Ib-mole):	18.0063
Vapor Pressure at Daily Average Liquid	
Surface Temperature (psia):	4.1618
Daily Avg. Liquid Surface Temp. (deg. R):	613.6700
Daily Average Ambient Temp. (deg. F): Ideal Gas Constant R	49.0583
(psia cuft / (lb-mol-deg R)):	10.731
Liquid Bulk Temperature (deg. R):	613.6700
Tank Paint Solar Absorptance (Shell):	0.1700
Daily Total Solar Insulation Factor (Btu/sqft day):	1,193.8870
	1,100.0010
Vapor Space Expansion Factor	4 0007
Vapor Space Expansion Factor: Daily Vapor Temperature Range (deg. R):	1.3307 112.0000
Daily Vapor Pressure Range (bsia):	10.9874
Breather Vent Press. Setting Range(psia):	0.0000
Vapor Pressure at Daily Average Liquid	
Surface Temperature (psia):	4.1618
Vapor Pressure at Daily Minimum Liquid Surface Temperature (psia):	0.6778
Vapor Pressure at Daily Maximum Liquid	0.0778
Surface Temperature (psia):	11.6651
Daily Avg. Liquid Surface Temp. (deg R):	613.6700
Daily Min. Liquid Surface Temp. (deg R):	547.6700
Daily Max. Liquid Surface Temp. (deg R):	659.6700
Daily Ambient Temp. Range (deg. R):	24.1833
Vented Vapor Saturation Factor	
Vented Vapor Saturation Factor:	0.6018
Vapor Pressure at Daily Average Liquid:	4 4040
Surface Temperature (psia): Vapor Space Outage (ft):	4.1618 3.0000
vapor space Outage (it).	3.0000
Working Losses (lb):	194,579.3416
Vapor Molecular Weight (Ib/Ib-mole):	18.0063
Vapor Pressure at Daily Average Liquid	10.0000
Surface Temperature (psia):	4.1618
Annual Net Throughput (gal/yr.):	653,320,800.0000
Annual Turnovers:	117,187.5874
Turnover Factor:	0.1669
Tank Diameter (ft):	6.0000
Working Loss Product Factor:	1.0000
Total Losses (lb):	196,136.7164

### TANKS 4.0.9d Emissions Report - Detail Format Individual Tank Emission Totals

#### **Emissions Report for: Annual**

	Losses(lbs)								
Components	Working Loss	Breathing Loss	Total Emissions						
TK2120	194,579.34	1,557.37	196,136.72						
Water	192,029.31	1,536.96	193,566.27						
ammonia	2,550.03	20.41	2,570.44						

### TANKS 4.0.9d

#### Emissions Report - Detail Format Tank Indentification and Physical Characteristics

Identification User Identification: City: State: Company: Type of Tank: Description:	TK-4115 Methanol Bulk Tank Doddridge County West Virginia Antero Treatment Horizontal Tank 8000 gallon storage tank						
Tank Dimensions Shell Length (ft): Diameter (ft): Volume (gallons): Turnovers: Net Throughput(gal/yr): Is Tank Heated (y/n): Is Tank Underground (y/n):	22.00 8.00 8.00.00 34.27 274,188.00 N N						
Paint Characteristics Shell Color/Shade: Shell Condition	Gray/Medium Good						
Breather Vent Settings Vacuum Settings (psig): Pressure Settings (psig)	-0.03 0.03						

Meterological Data used in Emissions Calculations: Elkins, West Virginia (Avg Atmospheric Pressure = 13.73 psia)

#### TANKS 4.0.9d Emissions Report - Detail Format Liquid Contents of Storage Tank

,			ily Liquid Si perature (de		Liquid Bulk Temp	Vapor Pressure (psia)		(psia)	Vapor Mol.	Liquid Mass	Vapor Mass	Mol.	Basis for Vapor Pressure
Mixture/Component	Month	Avg.	Min.	Max.	(deg F)	Avg.	Min.	Max.	Weight.	Fract.	Fract.	Weight	Calculations
Methyl alcohol	All	57.20	47.16	67.23	52.14	1.3195	0.9508	1.8044	32.0400			32.04	Option 2: A=7.897, B=1474.08, C=229.13

#### TANKS 4.0.9d Emissions Report - Detail Format Detail Calculations (AP-42)

Annual Emission Calcaulations	
Standing Losses (Ib):	216.8293
Vapor Space Volume (cu ft):	704.3571
Vapor Density (lb/cu ft):	0.0076
Vapor Space Expansion Factor:	0.1416
Vented Vapor Saturation Factor:	0.7814
Tank Vapor Space Volume:	
Vapor Space Volume (cu ft):	704.3571
Tank Diameter (ft):	8.0000
Effective Diameter (ft):	14.9734
Vapor Space Outage (ft): Tank Shell Length (ft):	4.0000 22.0000
• ( )	22.0000
Vapor Density Vapor Density (lb/cu ft):	0.0076
Vapor Molecular Weight (lb/lb-mole):	32.0400
Vapor Pressure at Daily Average Liguid	32.0400
Surface Temperature (psia):	1.3195
Daily Avg. Liquid Surface Temp. (deg. R):	516.8667
Daily Average Ambient Temp. (deg. F):	49.0583
Ideal Gas Constant R	10.0000
(psia cuft / (lb-mol-deg R)):	10.731
Liquid Bulk Temperature (deg. R):	511.8083
Tank Paint Solar Absorptance (Shell):	0.6800
Daily Total Solar Insulation Factor (Btu/sqft day):	1,193.8870
Vapor Space Expansion Factor Vapor Space Expansion Factor:	0.1416
Daily Vapor Temperature Range (deg. R):	40.1436
Daily Vapor Pressure Range (psia):	0.8536
Breather Vent Press. Setting Range(psia):	0.0600
Vapor Pressure at Daily Average Liquid	
Surface Temperature (psia):	1.3195
Vapor Pressure at Daily Minimum Liquid	
Surface Temperature (psia):	0.9508
Vapor Pressure at Daily Maximum Liquid	
Surface Temperature (psia):	1.8044
Daily Avg. Liquid Surface Temp. (deg R):	516.8667
Daily Min. Liquid Surface Temp. (deg R):	506.8308
Daily Max. Liquid Surface Temp. (deg R):	526.9026 24.1833
Daily Ambient Temp. Range (deg. R):	24.1655
Vented Vapor Saturation Factor	0 7014
Vented Vapor Saturation Factor: Vapor Pressure at Daily Average Liguid:	0.7814
Surface Temperature (psia):	1.3195
Vapor Space Outage (ft):	4.0000
Working Losses (lb):	275.9956
Vapor Molecular Weight (lb/lb-mole):	32.0400
Vapor Pressure at Daily Average Liquid	
Surface Temperature (psia):	1.3195
Annual Net Throughput (gal/yr.):	274,188.0000
Annual Turnovers:	34.2735
Turnover Factor:	1.0000
Tank Diameter (ft):	8.0000
Working Loss Product Factor:	1.0000
Total Losses (lb):	492.8249

#### TANKS 4.0.9d Emissions Report - Detail Format Individual Tank Emission Totals

**Emissions Report for: Annual** 

	Losses(lbs)								
Components	Working Loss Breathing Loss Total E								
Methyl alcohol	276.00	216.83	492.82						

### TANKS 4.0.9d

#### Emissions Report - Detail Format Tank Indentification and Physical Characteristics

Identification User Identification: City: State: Company: Type of Tank: Description:	TK-4115 Methanol Bulk Tank Doddridge County West Virginia Antero Treatment Horizontal Tank 8000 gallon storage tank
Tank Dimensions Shell Length (ft): Diameter (ft): Volume (gallons): Turnovers: Net Throughput(gal/yr): Is Tank Heated (y/n): Is Tank Underground (y/n):	22.00 8.00 93.73 749,856.00 N
Paint Characteristics Shell Color/Shade: Shell Condition	Gray/Medium Good
Breather Vent Settings Vacuum Settings (psig): Pressure Settings (psig)	-0.03 0.03

Meterological Data used in Emissions Calculations: Elkins, West Virginia (Avg Atmospheric Pressure = 13.73 psia)

#### TANKS 4.0.9d Emissions Report - Detail Format Liquid Contents of Storage Tank

,			ily Liquid Si perature (de		Liquid Bulk Temp	Vapor Pressure (psia)		(psia)	Vapor Mol.	Liquid Mass	Vapor Mass	Mol.	Basis for Vapor Pressure
Mixture/Component	Month	Avg.	Min.	Max.	(deg F)	Avg.	Min.	Max.	Weight.	Fract.	Fract.	Weight	Calculations
Methyl alcohol	All	57.20	47.16	67.23	52.14	1.3195	0.9508	1.8044	32.0400			32.04	Option 2: A=7.897, B=1474.08, C=229.13

#### TANKS 4.0.9d Emissions Report - Detail Format Detail Calculations (AP-42)

Annual Emission Calcaulations	
Standing Losses (Ib):	216.8293
Vapor Space Volume (cu ft):	704.3571
Vapor Density (lb/cu ft):	0.0076
Vapor Space Expansion Factor:	0.1416
Vented Vapor Saturation Factor:	0.7814
Tank Vapor Space Volume:	704 0574
Vapor Space Volume (cu ft):	704.3571
Tank Diameter (ft):	8.0000
Effective Diameter (ft):	14.9734
Vapor Space Outage (ft): Tank Shell Length (ft):	4.0000 22.0000
• ( )	
Vapor Density	0.0076
Vapor Density (lb/cu ft): Vapor Molecular Weight (lb/lb-mole):	32.0400
Vapor Pressure at Daily Average Liquid	32.0400
	1.3195
Surface Temperature (psia): Daily Avg. Liquid Surface Temp. (deg. R):	516.8667
	49.0583
Daily Average Ambient Temp. (deg. F): Ideal Gas Constant R	49.0000
(psia cuft / (lb-mol-deg R)):	10.731
Liquid Bulk Temperature (deg. R):	511.8083
Tank Paint Solar Absorptance (Shell):	0.6800
Daily Total Solar Insulation	
Factor (Btu/sqft day):	1,193.8870
Vapor Space Expansion Factor	
Vapor Space Expansion Factor:	0.1416
Daily Vapor Temperature Range (deg. R):	40.1436
Daily Vapor Pressure Range (psia):	0.8536
Breather Vent Press. Setting Range(psia):	0.0600
Vapor Pressure at Daily Average Liquid	
Surface Temperature (psia):	1.3195
Vapor Pressure at Daily Minimum Liquid	
Surface Temperature (psia):	0.9508
Vapor Pressure at Daily Maximum Liquid	4 0044
Surface Temperature (psia):	1.8044 516.8667
Daily Avg. Liquid Surface Temp. (deg R):	
Daily Min. Liquid Surface Temp. (deg R):	506.8308
Daily Max. Liquid Surface Temp. (deg R): Daily Ambient Temp. Range (deg. R):	526.9026 24.1833
	24.1055
Vented Vapor Saturation Factor Vented Vapor Saturation Factor:	0.7814
Vapor Pressure at Daily Average Liquid:	0.7014
Surface Temperature (psia):	1.3195
Vapor Space Outage (ft):	4.0000
·	
Working Losses (lb):	367.3821
Vapor Molecular Weight (lb/lb-mole):	32.0400
Vapor Pressure at Daily Average Liquid	
Surface Temperature (psia):	1.3195
Annual Net Throughput (gal/yr.):	749,856.0000
Annual Turnovers:	93.7320
Turnover Factor:	0.4867
Tank Diameter (ft):	8.0000
Working Loss Product Factor:	1.0000
Total Losses (lb):	584.2114

#### TANKS 4.0.9d Emissions Report - Detail Format Individual Tank Emission Totals

**Emissions Report for: Annual** 

	Losses(lbs)		
Components	Working Loss	Breathing Loss	Total Emissions
Methyl alcohol	367.38	216.83	584.21

Attachment O. Monitoring, Recordkeeping, Reporting, and Testing Plans

## Monitoring, Recordkeeping, Reporting, and Testing Plans

The following is a summary of the methods to comply with the requirements of West Virginia Division of Air Quality (WVDAQ) 45CSR13 rules and regulations for the Clearwater Facility, including federal and state regulatory requirements.

## 1. Summary of Key Operational Throughput Limits

- a. Maximum liquids loaded: 21,900,000 barrels per year (919,800,000 gallons per year).
- b. Maximum fuel use for both boilers is 3589.2 MMscf/year.
- c. Maximum oil loaded out: 188,048 barrels per year (7,898,016 gallons per year).

## 2. Operational Requirements

- a. Generator engine will meet Tier II emission standards and will be fueled by diesel only. Fire water pump engine will be fueled by diesel only.
- b. Boilers will be fueled by natural gas only at a heater rating no more than 275.3 MMBtu/hr.
- c. No fuel-burning unit of any kind will have opacity greater than 10 percent based on a six minute block average observation.
- d. Boilers will meet applicable requirements of 40 CFR Part 60 Subpart Db.
- e. The thermal oxidizer capacity will not exceed 11.0 MMBtu/hr, will achieve 98 percent destruction efficiency, will operate at all times that gas is vented to it, will have a flame present at all times, and will have no visible emissions other than for periods not to exceed a total of 5 minutes during any 2 consecutive hours.
- f. The thermal oxidizer will be operated per manufacturer instructions.
- g. Waste gas header storage tanks potential emissions shall be routed to the thermal oxidizer with destruction efficiency greater than 98 percent at all times.
- h. Liquid loadout trucks will use the submerged-fill method.
- i. Facility roads and driveways will be gravel until they can be paved.

## 3. Monitoring

- a. Hours of operation for the emergency engine and fire water pump will be monitored; including emergency, maintenance and testing, and non-emergency hours.
- b. An initial Method 22 observation will be conducted of the thermal oxidizer for a minimum of 2 hours.
- c. Monthly Method 22 observations will be conducted of the thermal oxidizer for a minimum of 10 minutes each.
- d. Monthly olfactory, visual, and auditory inspections will be conducted of the tanks closed vent and control system (thermal oxidizer) for leaks or defects that could result in emissions. Leaks will be repaired as soon as practicable (no later than 5 days for first attempt).
- e. The presence of thermal oxidizer flame will be continuously monitored.
- f. The daily and rolling twelve-month average amount of liquids unloaded and loaded will be monitored.
- g. The daily and rolling twelve-month average amount of sludge disposed of will be monitored.

h. The daily and rolling twelve-month average amount of salt disposed of will be monitored.

## 4. Recordkeeping

- a. Records will be kept in company records (on or off-site) for a minimum of 5 years.
- b. Records will be kept of inspections, observations, preventive maintenance, malfunctions, and shutdowns of all onsite equipment.
- c. Records will be kept of the date, time, and duration of each time that a thermal oxidizer flame is not present at the thermal oxidizer as well as startup, shutdown, and malfunctions of the thermal oxidizer.
- d. Records will be kept of generator engine and fire water pump maintenance and run time.
- e. Records will be kept of the fuel combusted in the boilers including the sulfur content, the actual run time of each boiler, and all opacity inspections.
- f. The daily and rolling twelve-month average amount of liquids unloaded and loaded will be recorded.
- g. The daily and rolling twelve-month average amount of sludge disposed of will be recorded.
- h. The daily and rolling twelve-month average amount of salt disposed of will be recorded.

## 5. Notifications and Reports

- a. Notify WVDAQ within 30 calendar days of commencement of construction.
- b. Notify WVDAQ within 30 calendar days of startup.
- c. Upon startup, file a Certificate to Operate (CTO) application and pay fees to WVDAQ for the period from startup to the following June 30 and then annually renew the CTO and pay fees. Maintain CTO on-site.
- d. For stack testing, file protocol at least 30 days prior to test and notify WVDAQ and EPA of the test at least 15 days prior to test. Report results within 60 days of test.
- e. If operations are suspended for 60 days or more, notify WVDAQ within 2 weeks after the 60th day.

Attachment P. Public Notice

## AIR QUALITY PERMIT NOTICE Notice of Modification Application – Antero Clearwater Facility

Notice is given that Antero Treatment LLC has applied to the West Virginia Department of Environmental Protection, Division of Air Quality, for a modification to a 45CSR13 Construction Permit for a water treatment facility located south of US-50 near Greenwood, in Doddridge County, West Virginia. The latitude and longitude coordinates are: 39.26425N, 80.90675W.

The applicant estimates the following changes in potential to discharge the following Regulated Air Pollutants will be:

Pollutant	Emission Rate (tons per year)	
Nitrogen Oxides (NOx)	-8.09	
Carbon Monoxide (CO)	-8.84	
Volatile Organic Compounds (VOCs)	12.24	
Particulate Matter less than 10 µm (PM ₁₀ )	1.90	
Particulate Matter less than 2.5 µm (PM _{2.5} )	-0.23	
Sulfur Dioxide (SO ₂ )	-0.47	
Total Hazardous Air Pollutants (HAPs)	0.55	
Carbon Dioxide Equivalent (CO2e)	-26,220	

Startup of operation is planned to begin on or about March 2017, with construction starting in December 2016. Written comments will be received by the West Virginia Department of Environmental Protection, Division of Air Quality, 601 57th Street, SE, Charleston, WV 25304, for at least 30 calendar days from the date of publication of this notice.

Any questions regarding this permit application should be directed to the DAQ at (304) 926-0499, extension 1250, during normal business hours.

Dated this the 26th day of September 2016.

By: Antero Resources Corporation Barry Schatz Senior Environmental and Regulatory Manager 1615 Wynkoop Street Denver, CO 80202 Attachment R. Authority/Delegation of Authority

### Attachment R AUTHORITY OF CORPORATION OR OTHER BUSINESS ENTITY (DOMESTIC OR FOREIGN)

TO: The West Virginia Department of Environmental Protection, Division of Air Quality

DATE: June 13 , 2016

ATTN.: Director

The undersigned hereby files with the West Virginia Department of Environmental Protection, Division of Air Quality, a permit application and hereby certifies that the said name is a trade name which is used in the conduct of an incorporated business or other business entity.

Further, the corporation or the business entity certifies as follows:

(1) Barry Schatz (is/are) the authorized representative(s) and in that capacity may represent the interest of the corporation or the business entity and may obligate and legally bind the corporation or the business entity.

(2) The corporation or the business entity is authorized to do business in the State of West Virginia.

(3) If the corporation or the business entity changes its authorized representative(s), the corporation or the business entity shall notify the Director of the West Virginia Department of Environmental Projection, pivision of Air Quality, immediately upon such change.

Al Schopp, Regional Senior Vice President and Chier Administrative Officer

President or Other Authorized Officer (Vice President, Secretary, Treasurer or other official in charge of a principal business function of the corporation or the business entity)

(If not the President, then the corporation or the business entity must submit certified minutes or bylaws stating legal authority of other authorized officer to bind the corporation or the business entity).

Secretary

Antero Treatment LLC

Name of Corporation or business entity