WEST VIA

WEST VIRGINIA DEPARTMENT OF **ENVIRONMENTAL PROTECTION**

APPLICATION FOR NSR PERMIT

DIVISION OF AIR QUALITY 601 57 th Street, SE Charleston, WV 25304 (304) 926-0475 www.dep.wv.gov/daq		AND TITLE V PERMIT REVISION (OPTIONAL)							
PLEASE CHECK ALL THAT APPLY TO NSR (45CSR13) (IF KNOT CONSTRUCTION MODIFICATION RELOCATION CLASS I ADMINISTRATIVE UPDATE TEMPORARY AFTER-THE-FA		PLEASE CHECK TYPE OF 45CSR30 (TITLE V) REVISION (IF ANY): ADMINISTRATIVE AMENDMENT MINOR MODIFICATION SIGNIFICANT MODIFICATION IF ANY BOX ABOVE IS CHECKED, INCLUDE TITLE V REVISION INFORMATION AS ATTACHMENT S TO THIS APPLICATION							
FOR TITLE V FACILITIES ONLY: Please refer to "Title V Revision Guidance" in order to determine your Title V Revision options (Appendix A, "Title V Permit Revision Flowchart") and ability to operate with the changes requested in this Permit Application.									
Sec	tion I. General								
Name of applicant (as registered with the WV Secretar Allegheny Energy Supply Company LLC	y of State's Office):	2. Federal Er	mployer ID No. <i>(FEIN):</i> 233020481						
3. Name of facility (if different from above):		4. The applicant is the:							
Pleasants Power Station		⊠ OWNER	□OPERATOR □ BOTH						
5A. Applicant's mailing address: 800 Cabin Hill Drive		5B. Facility's present physical address: State Route 2 (No. 1 Power Station Blvd.)							
Greensburg, PA 15601	Willow Island, WV 2	Willow Island, WV 26134							
 6. West Virginia Business Registration. Is the applicant If YES, provide a copy of the Certificate of Incorpora change amendments or other Business Registration C If NO, provide a copy of the Certificate of Authority/a amendments or other Business Certificate as Attachn 	ation/Organization/Limi Certificate as Attachmen Authority of L.L.C./Reg	ted Partnershi t A.	p (one page) including any name						
7. If applicant is a subsidiary corporation, please provide t	he name of parent corpo	ration:							
8. Does the applicant own, lease, have an option to buy or	r otherwise have control	of the <i>proposed</i>	d site? 🛛 YES 🗌 NO						
 If YES, please explain: Applicant is owner/opera 	ator of facility.								
 If NO, you are not eligible for a permit for this source. 	 If NO, you are not eligible for a permit for this source. 								
 Type of plant or facility (stationary source) to be const administratively updated or temporarily permitted crusher, etc.): A Refined Coal System is to be installe chemicals to coal for pollution control. 	(e.g., coal preparation pl	coal preparation plant, primary Classification System							
11A. DAQ Plant ID No. (for existing facilities only): 0 7 3 - 0 0 0 0 5	associated with this	List all current 45CSR13 and 45CSR30 (Title V) permit numbers associated with this process (for existing facilities only): Title V R30-R30-07300005-2013							

All	All of the required forms and additional information can be found under the Permitting Section of DAQ's website, or requested by phone.						
12A.							
-	For Modifications, Administrative Updates or Temporary permits at an existing facility, please provide directions to the present location of the facility from the nearest state road;						
_	For Construction or Relocation permits , please provide directions to the <i>proposed new site location</i> from the nearest state road. Include a MAP as Attachment B .						
	Follow I-77 North from Charleston, WV. Take Exit between Willow Island, WV and Belmont, WV.	#179 to State Route 2 North. The facilit	y is located on the left of Route 2				
12.B	. New site address (if applicable):	12C. Nearest city or town:	12D. County:				
N/A		Willow Island, WV	Pleasants				
12.E	. UTM Northing (KM): 4357.00	12F. UTM Easting (KM): 489.0	12G. UTM Zone: 17				
A Re	Briefly describe the proposed change(s) at the facilited fined Coal System is to be installed for the application application of the storage silos and a storage tank, the filed process description.	on of sorbent chemicals to coal for pollu					
14A. –	Provide the date of anticipated installation or change of this is an After-The-Fact permit application, providing did happen: / /		14B. Date of anticipated Start-Up if a permit is granted: 11/16/2015				
14C	Provide a Schedule of the planned Installation of/application as Attachment C (if more than one uni		units proposed in this permit				
15.	Provide maximum projected Operating Schedule o Hours Per Day 8 Days Per Week 7	f activity/activities outlined in this applica Weeks Per Year 52	ation:				
16.	ls demolition or physical renovation at an existing fa	cility involved? TYES NO					
17 . i	Risk Management Plans. If this facility is subject to	112(r) of the 1990 CAAA, or will becom	e subject due to proposed				
С	hanges (for applicability help see www.epa.gov/cepp	oo), submit your Risk Management Pla	n (RMP) to U. S. EPA Region III.				
18 . I	Regulatory Discussion. List all Federal and State a	air pollution control regulations that you be	pelieve are applicable to the				
р	roposed process (if known). A list of possible applica	able requirements is also included in Atta	achment S of this application				
(Fitle V Permit Revision Information). Discuss applica	bility and proposed demonstration(s) of	compliance (if known). Provide this				
ir	formation as Attachment D.						
	Section II. Additional att	achments and supporting de	ocuments.				
	nclude a check payable to WVDEP – Division of Air	Quality with the appropriate application	fee (per 45CSR22 and				
	5CSR13).						
	Include a Table of Contents as the first page of you		rty on which the stationers				
	Provide a Plot Plan , e.g. scaled map(s) and/or sket source(s) is or is to be located as Attachment E (Re		ny on which the stationary				
– Ir	dicate the location of the nearest occupied structure	e (e.g. church, school, business, residen	ce).				
	22. Provide a Detailed Process Flow Diagram(s) showing each proposed or modified emissions unit, emission point and control device as Attachment F.						

OO Deside - Brasses Bearington A								
23. Provide a Process Description as A		de to the facility since the last narmit review (if applicable)						
	 Also describe and quantify to the extent possible all changes made to the facility since the last permit review (if applicable). All of the required forms and additional information can be found under the Permitting Section of DAQ's website, or requested by phone. 							
24. Provide Material Safety Data Sheets	(MSDS) for all materials proc	essed, used or produced as Attachment H.						
- For chemical processes, provide a MS	DS for each compound emitted	d to the air.						
25. Fill out the Emission Units Table and	d provide it as Attachment I.							
26. Fill out the Emission Points Data Su	ımmary Sheet (Table 1 and T	able 2) and provide it as Attachment J.						
27. Fill out the Fugitive Emissions Data	Summary Sheet and provide	it as Attachment K.						
28. Check all applicable Emissions Unit	Data Sheets listed below:							
☐ Bulk Liquid Transfer Operations	☐ Haul Road Emissions	☐ Quarry						
☐ Chemical Processes	☐ Hot Mix Asphalt Plant	☐ Solid Materials Sizing, Handling and Storage						
☐ Concrete Batch Plant	☐ Incinerator	Facilities						
☐ Grey Iron and Steel Foundry	☐ Indirect Heat Exchanger	☐ Storage Tanks						
☐ General Emission Unit, specify								
Fill out and provide the Emissions Unit D	ata Sheet(s) as Attachment	<u>.</u>						
29. Check all applicable Air Pollution Co	ontrol Device Sheets listed be	olow:						
☐ Absorption Systems	Baghouse	☐ Flare						
☐ Adsorption Systems	☐ Condenser	☐ Mechanical Collector						
☐ Afterburner	☐ Electrostatic Precipi	tator						
☐ Other Collectors, specify								
Fill out and provide the Air Pollution Con	trol Device Sheet(s) as Attac	hment M.						
30. Provide all Supporting Emissions C Items 28 through 31.	alculations as Attachment N	, or attach the calculations directly to the forms listed in						
testing plans in order to demonstrate	31. Monitoring, Recordkeeping, Reporting and Testing Plans. Attach proposed monitoring, recordkeeping, reporting and testing plans in order to demonstrate compliance with the proposed emissions limits and operating parameters in this permit application. Provide this information as Attachment O.							
measures. Additionally, the DAQ may								
32. Public Notice. At the time that the a	application is submitted, place	a Class I Legal Advertisement in a newspaper of general						
circulation in the area where the sour	ce is or will be located (See 45	CSR§13-8.3 through 45CSR§13-8.5 and <i>Example Legal</i>						
Advertisement for details). Please s	ubmit the Affidavit of Publica	tion as Attachment P immediately upon receipt.						
33. Business Confidentiality Claims.	oes this application include co	onfidential information (per 45CSR31)?						
⊠ YES	☐ NO Attachment G co	ntains a confidential process description of the Chem-						
Mod Refined Coal Process.								
If YES, identify each segment of information on each page that is submitted as confidential and provide justification for each segment claimed confidential, including the criteria under 45CSR§31-4.1, and in accordance with the DAQ's "Precautionary Notice – Claims of Confidentiality" guidance found in the General Instructions as Attachment Q.								
Section III. Certification of Information								
34. Authority/Delegation of Authority. Check applicable Authority Form be		other than the responsible official signs the application.						
☐ Authority of Corporation or Other Busin	ness Entity [☐ Authority of Partnership						
☐ Authority of Governmental Agency ☐ Authority of Limited Partnership								

Submit completed and signed Authority Form All of the required forms and additional informa		on of DAQ's website, or requested by phone.					
35A. Certification of Information. To certify this permit application, a Responsible Official (per 45CSR§13-2.22 and 45CSR§30-2.28) or Authorized Representative shall check the appropriate box and sign below.							
Certification of Truth, Accuracy, and Comp	leteness						
I, the undersigned Responsible Official / Authorized Representative, hereby certify that all information contained in this application and any supporting documents appended hereto, is true, accurate, and complete based on information and belief after reasonable inquiry I further agree to assume responsibility for the construction, modification and/or relocation and operation of the stationary source described herein in accordance with this application and any amendments thereto, as well as the Department of Environmental Protection, Division of Air Quality permit issued in accordance with this application, along with all applicable rules and regulations of the West Virginia Division of Air Quality and W.Va. Code § 22-5-1 et seq. (State Air Pollution Control Act). If the business or agency changes its Responsible Official or Authorized Representative, the Director of the Division of Air Quality will be notified in writing within 30 days of the official change.							
Compliance Certification Except for requirements identified in the Title V Application for which compliance is not achieved, I, the undersigned hereby certify that, based on information and belief formed after reasonable inquiry, all air contaminant sources identified in this application are in compliance with all applicable requirements.							
SIGNATURE		OATE:					
·	use blue ink)	(Please use blue ink)					
35B. Printed name of signee: Mark J. Valach		35C. Title: Director, Pleasants Plant					
35D. E-mail: valachm@firstenergycorp.com	36E. Phone: 304-665-3120	36F. FAX:					
36A. Printed name of contact person (if differe	nt from above): Eric R. Foster	36B. Title: Engineer IV					
36C. E-mail: efoster@firstenergycorp.com	36D. Phone: 330-436-1530	36E. FAX: 330-777-6514					
PLEASE CHECK ALL APPLICABLE ATTACHMEN	ITS INCLUDED WITH THIS PERMIT APPLICATI	ON:					
Attachment A: Business Certificate Attachment B: Map(s) Attachment C: Installation and Start Up Schedule Attachment D: Regulatory Discussion Attachment E: Plot Plan Attachment F: Detailed Process Flow Diagram(s) Attachment G: Process Description Attachment H: Material Safety Data Sheets (MSDS) Attachment I: Emission Points Data Summary Sheet Attachment S: Fugitive Emissions Data Summary Sheet Attachment K: Fugitive Emissions Data Summary Sheet Attachment L: Emissions Unit Data Sheet(s) Attachment M: Air Pollution Control Device Sheet(s) Attachment N: Supporting Emissions Calculations Attachment O: Monitoring/Recordkeeping/Reporting/Testing Plans Attachment P: Public Notice Attachment Q: Business Confidential Claims Attachment R: Authority Forms Attachment S: Title V Permit Revision Information Attachment S: Title V Permit Revision Information							
Please mail an original and three (3) copies of the complete permit application with the signature(s) to the DAQ, Permitting Section, at the address listed on the first page of this application. Please DO NOT fax permit applications.							

FOR AGENCY USE ONLY – IF THIS IS A TITLE V SOURCE:

Forward 1 copy of the application to the Title V Permitting Group and:
☐ For Title V Administrative Amendments:
☐ NSR permit writer should notify Title V permit writer of draft permit,
☐ For Title V Minor Modifications:
☐ Title V permit writer should send appropriate notification to EPA and affected states within 5 days of receipt,
☐ NSR permit writer should notify Title V permit writer of draft permit.
☐ For Title V Significant Modifications processed in parallel with NSR Permit revision:
☐ NSR permit writer should notify a Title V permit writer of draft permit,
☐ Public notice should reference both 45CSR13 and Title V permits,
☐ EPA has 45 day review period of a draft permit.
All of the required forms and additional information can be found under the Permitting Section of DAQ's website, or requested by phone.

Attachment A

Business Certificate

WEST VIRGINIA STATE TAX DEPARTMENT BUSINESS REGISTRATION CERTIFICATE

ISSUED TO:

ALLEGHENY ENERGY SUPPLY COMPANY LLC 800 CABIN HILL DR GREENSBURG, PA 15601-1650

BUSINESS REGISTRATION ACCOUNT NUMBER

1015-5330

This certificate is issued on:

06/22/2011

This certificate is issued by
the West Virginia State Tax Commissioner
in accordance with Chapter 11, Article 12, of the West Virginia Code

The person or organization identified on this certificate is registered to conduct business in the State of West Virginia at the location above.

This certificate is not transferrable and must be displayed at the location for which issued.

This certificate shall be permanent until cessation of the business for which the certificate of registration was granted or until it is suspended, revoked or cancelled by the Tax Commissioner.

Change in name or change of location shall be considered a cessation of the business and a new certificate shall be required.

TRAVELING/STREET VENDORS: Must carry a copy of this certificate in every vehicle operated by them. CONTRACTORS, DRILLING OPERATORS, TIMBER/LOGGING OPERATIONS: Must have a copy of this certificate displayed at every job site within West Virginia.

atL006 v.4 L1792982144


Attachment C Installation and Start Up Schedule

AJG Pleasants Power Section 45 Preliminary Schedule 5 Days / Week Schedule

1	ask Name	% Complete	Duration	Start	Finish	4 5 6 7 8 9 10 11 12 13 14 15 16 17 18 19 20 21 22 23 24 25 26 27 28 29 30 31 32 33 34 35 36 37 38 39 40 41 42 43 44 45 46
49	32 AJG Pleasants Power Refined Coal Facility	0%	125 days	Mon 6/1/15	Fri 11/20/15	Pleasants Power Refined Coal Facility
	Milestones	0%	125 days	Mon 6/1/15	Fri 11/20/15	
	LNTP	100%	0 days	Mon 6/1/15	Mon 6/1/15	6/1
	EPC Contract Executed	0%	0 days	Fri 7/17/15	Fri 7/17/15	7/17
	Permits Complete	0%	0 days	Fri 7/24/15	Fri 7/24/15	7/24
I	Mobilization for Construction	0%	0 days	Mon 8/3/15	Mon 8/3/15	8/3
	Mechanical Completion	0%	0 days	Fri 11/13/15	Fri 11/13/15	
	End of Commissioning	0%	0 days	Fri 11/20/15	Fri 11/20/15	
	Project Complete / Demobilization	0%	0 days	Fri 11/20/15	Fri 11/20/15	
	Permitting	0%	35 days	Mon 6/1/15	Fri 7/17/15	
	Air Notification Submittal	0%	10 days	Mon 6/8/15	Fri 6/19/15	
	Air WVDNR Review	0%	20 days	Mon 6/22/15	Fri 7/17/15	Air WVDNR Review
	SW / NPDES Notification Submittal	0%	10 days	Mon 6/1/15	Fri 6/12/15	SW / NPDES Notification Submittal
	SW / NPDES WVDNR Review	0%	20 days	Mon 6/15/15	Fri 7/10/15	SW / NPDES WVDNR Review
	Engineering	0%	110 days	Mon 6/1/15		Engineering
	Structural / Mechanical	0%	44 days	Fri 6/12/15		Structural / Mechanical
	Unit xxxx - Existing Conveyor C5-A	0%	5 days	Thu 7/30/15	Wed 8/5/15	Unit xxx - Existing Conveyor C5-A
	Unit xxxx - Existing Conveyor C5-B	0%	5 days	Thu 7/30/15	Wed 8/5/15	Unit xxxx - Existing Conveyor C5-B
=	Unit 3000 - Existing Transfer Tower	0%	10 days	Fri 6/12/15		Unit 3000 - Existing Transfer Tower
_	Unit 3100 - S-Sorb System	0%	7 days	Tue 7/21/15		Unit 3100 - S-Sorb System
	Unit 3200 - Mitagent System	0%	7 days	Fri 7/10/15		Unit 3200 - Mitagent System
	Unit 3500 - Pump House	0%	10 days	Fri 6/26/15	Thu 7/9/15	Unit 3500 - Pump House
	Unit 3700 - Mersorb Truck Unloading / Containment	0%	5 days	Thu 8/6/15		Unit 3700 - Mersoro Truck Unloading / Containment
	Units 8200 / 8300 - S-Sorb Silos	0%	10 days	Fri 7/10/15		Units 8200 / 8300 - S-Sorb Silos
	Unit 9200 - MCC	0%	5 days	Mon 7/6/15	Fri 7/10/15	Unit 9200 - MCC
	Electrical	0%	110 days	Mon 6/1/15		Electrical
	Unit 9200 - MCC	0%	25 days	Mon 6/1/15	Fri 7/3/15	Unit 9200 - MCC
	Single Lines	0%	20 days	Mon 7/6/15	Fri 7/31/15	Single Lines
	Instrumentaion	0%	20 days	Mon 7/6/15	Fri 7/31/15	Instrumentaion
	Lighting	0%	10 days	Mon 8/3/15	Fri 8/14/15	Lighting
	Programming	0%	30 days	Mon 9/21/15		Programming
	Procurement	0%	77 days		Mon 10/12/15	Procurement
	Structural / Mechanical	0%	77 days		Mon 10/12/15	Structural / Mechanical
	Relocated Equipment	0%	10 days	Mon 8/3/15	Fri 8/14/15	Relocated Equipment
	Unit xxxx - Existing Conveyor C5-A	0%	30 days	Thu 8/6/15		Unit xxxx - Existing Conveyor C5-A
	Unit xxxx - Existing Conveyor C5-B	0%	30 days		Wed 9/16/15	Unit xxxx - Existing Conveyor C5-B
	Unit 3000 - Existing Transfer Tower	0%	40 days	Fri 6/26/15		Unit 3000 - Existing Transfer Tower
	Unit 3100 - Existing Transfer Tower Unit 3100 - S-Sorb System	0%	10 days	Mon 8/3/15	Fri 8/14/15	Unit 3000 - Existing Transfer Tower Unit 3100 - S-Sorb System
	Unit 3200 - Mitagent System	0%	-		Mon 10/12/15	Unit 3200 - Mitagent System
	Unit 3500 - Pump House	0%	60 days		Wed 9/23/15	Unit 3500 - Pump House
	•		54 days			Unit 3700 - Pump House Unit 3700 - Mersorb Truck Unloading / Containment
	Unit 3700 - Mersorb Truck Unloading / Containment	0%	10 days		Wed 8/26/15	
	Units 8200 / 8300 - S-Sorb Silos	0%	54 days		Wed 10/7/15	Units 3200 / 8300 - S-Sorb Silos Unit 9200 - MCC
	Unit 9200 - MCC	0%	45 days	Mon 7/13/15	Fri 9/11/15	
	Electrical	0%	45 days	Mon 6/29/15	Fri 8/28/15	Electrical and MCC Cont
	Electrical and MCC Gear	0%	45 days	Mon 6/29/15	Fri 8/28/15	Electrical and MCC Gear
	Grounding	0%	10 days	Mon 7/27/15	Fri 8/7/15	Grounding
	Conduit, Wiire, and Instrumentation	0%	10 days	Mon 8/17/15	Fri 8/28/15	Conduit, Wiire, and Instrumentation
	Construction	0%	95 days	Mon 7/6/15		Construction
	Pre-Mobilization Work	0%	20 days	Mon 7/6/15	Fri 7/31/15	
	Relocate Car Port	0%	10 days	Mon 7/6/15	Fri 7/17/15	
	Relocate Crusher House Building Heater & Propane Tank	0%	20 days	Mon 7/6/15	Fri 7/31/15	



Task Project Summary Split External Tasks Milestone External Milestone Summary Inactive Task









Date: Tue 6/9/15


AJG Pleasants Power Section 45 Preliminary Schedule 5 Days / Week Schedule

ID 👩	Task Name	% Complete	Duration	Start	Finish	4	14 15 16 43	19 10 20 24	6	7	8	9	27 20 20	0	11	46 47
52	Clean Out Old Coal Handling Building	0%	20 days	Mon 7/6/15	Fri 7/31/15		14 15 16 17	18 19 20 21	22 23 24 25	26 27 28 2	9 30 31 32	33 34 35 36	37 38 39	40 41 42	2 43 44 45	46 47 4
53	Disconnect Piping from Urea Silos	0%	20 days	Mon 7/6/15	Fri 7/31/15											
54	Disconnect Electrical from Urea Silos	0%	20 days	Mon 7/6/15	Fri 7/31/15											
55	Civil	0%	45 days	Tue 8/4/15										 		
56	Unit 3500 - Pump House Foundations	0%	25 days	Tue 8/4/15	Mon 9/7/15				Unit 3500 - Pum	p House Found	ations			<u> </u>		
57	Unit 3700 - Mersorb Truck Unloading / Containment Foundations	0%	14 days	Tue 8/4/15	Fri 8/21/15		Unit 3700 -	Mersorb Truck U		-						
58	Unit 8200/8300 - Silo Foundations	0%	20 days	Tue 9/8/15	Mon 10/5/15					Unit 82	00/8300 - Silo F	oundations 📥				
59	Unit 3100 - S-Sorb System Foundations	0%	14 days	Tue 9/8/15	Fri 9/25/15					Unit 3100 - S	-Sorb System F	oundations 🚡		_		
60	Unit 3200 - Mitagent System Foundations	0%	14 days	Tue 9/8/15	Fri 9/25/15					Unit 3200 - Mit	agent System F	oundations 🚡		Щ		
61	Unit 9200 - MCC Foundations	0%	3 days	Tue 9/8/15	Thu 9/10/15					Ur	it 9200 - MCC F	oundations 🍒				
62	Structural / Mechanical	0%	79 days	Fri 7/24/15	Wed 11/11/15				Structura	al / Mechanical						
63	Unit xxxx - Existing Conveyor C5-A	0%	5 days	Thu 9/17/15	Wed 9/23/15					Un	it xxxx - Existin	g Conveyor C5-	\			
64	Unit xxxx - Existing Conveyor C5-B	0%	5 days	Thu 9/24/15	Wed 9/30/15						Unit xxxx - Exi	sting Conveyor	C5-B			
65	Unit 3000 - Existing Transfer Tower	0%	30 days	Fri 8/21/15	Thu 10/1/15				Uni	t 3000 - Existing	Transfer Towe	r_				
66	Unit 3100 - S-Sorb System	0%	10 days	Mon 9/28/15	Fri 10/9/15						Uni	t 3100 - S-Sorb	System 📥			
67	Unit 3200 - Mitagent System	0%	20 days	Tue 10/13/15	Mon 11/9/15							Unit 3200 - I	litagent Sys	stem 🗀 📉		
68	Unit 3500 - Pump House	0%	35 days	Thu 9/24/15	Wed 11/11/15						Uni	t 3500 - Pump H	ouse 📥			
69	Unit 3700 - Mersorb Truck Unloading / Containment	0%	7 days	Mon 8/24/15	Tue 9/1/15			Ur	it 3700 - Mersor	b Truck Unload	in <mark>g / Containme</mark>	ent				
70	Units 8200 / 8300 - Take Down Urea Silos and Refurbish on Site	0%	50 days	Fri 7/24/15	Thu 10/1/15		Units 8200 / 830	0 - Take Down U	ea Si os and Re	efurbish on Site				$-\!\!\perp\!\!\!\perp$		
71	Units 8200 / 8300 - S-Sorb Silos	0%	25 days	Thu 10/8/15	Wed 11/11/15							its 8200 / 8300 -		os 💮 💮		
72	Unit 9200 - MCC	0%	5 days	Mon 9/14/15	Fri 9/18/15						u	nit 9200 - MCC				
73	Electrical	0%	61 days	Fri 8/21/15	Fri 11/13/15						Electrical				•	
74	Grounding	0%	5 days	Fri 8/21/15	Thu 8/27/15						Grounding	· — <u> </u>				
75	Unit 9200 - MCC	0%	30 days	Mon 8/31/15	Fri 10/9/15						Unit 9200	- MCC				
76	Transformer	0%	10 days	Mon 10/5/15	Fri 10/16/15							Т	ransformer			
77	Conduit, Wiire and Devices	0%	25 days	Mon 10/12/15	Fri 11/13/15							Conduit, Wi	ire and Devi	ices		4
78	Commissioning	0%	5 days	Mon 11/16/15	Fri 11/20/15											
79	Commissioning	0%	5 days	Mon 11/16/15	Fri 11/20/15									Co	mmissioning	



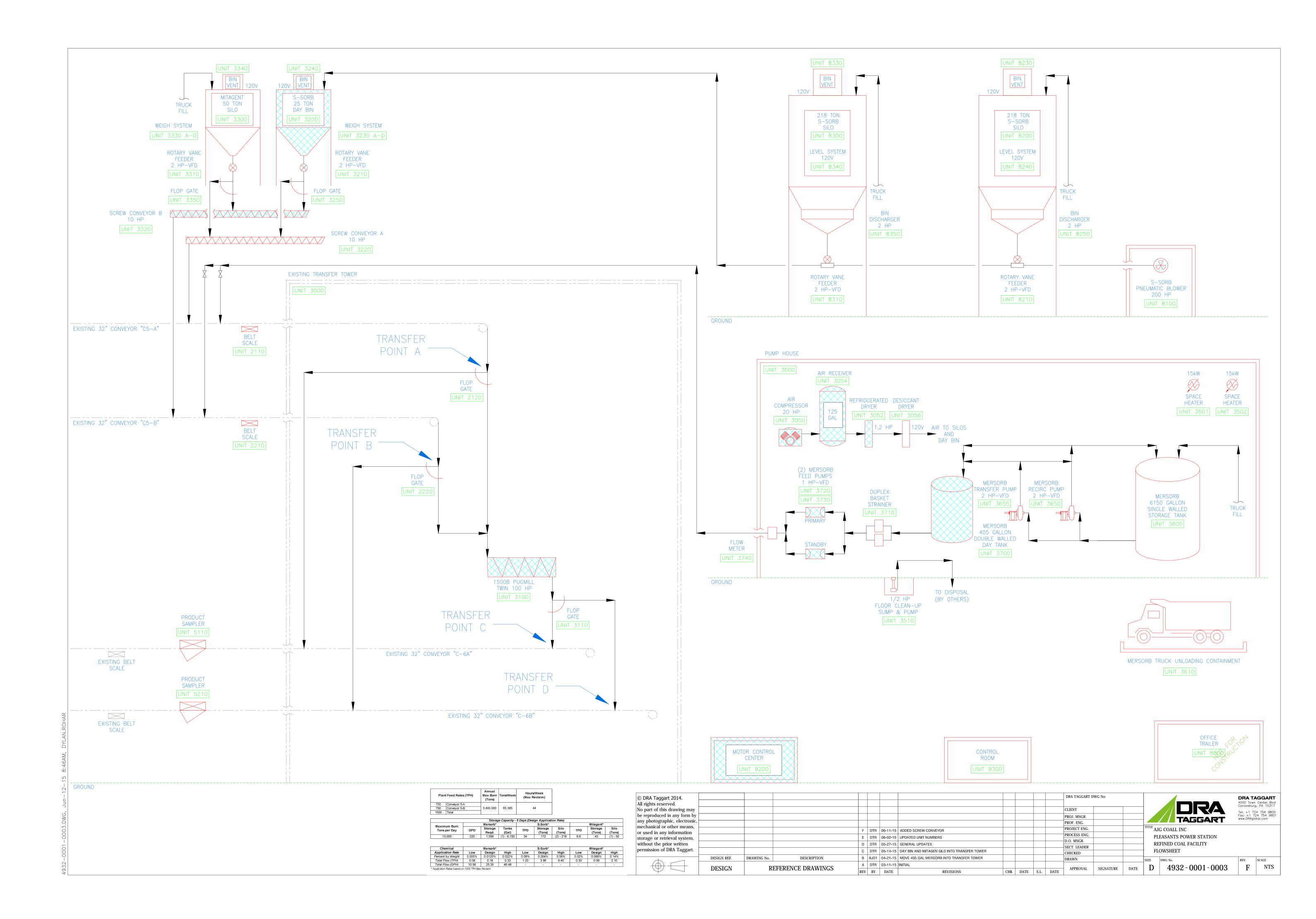
Task Project Summary Inactive Milestone Manual Summary Rollup == Progress Split Deadline External Tasks Inactive Summary Manual Summary Milestone External Milestone Manual Task Start-only Summary Inactive Task **Duration-only** Finish-only

Attachment E Plot Plan



Attachment F

Detailed Process Flow Diagrams



ATTACHMENT G
PROCESS DESCRIPTION (CONFIDENTIAL
BUSINESS INFORMATION)



Production of Refined Coal using the Chem-Mod Process

This report contains confidential and proprietary information regarding the Chem-Mod Process. This report is intended for use in applications to regulatory entities for construction permits. Recipients of this package may use the information for this intended purpose only. Recipients may not disseminate information regarding the chemical components, reactions, or processes to others without the express permission of Chem-Mod LLC.



Purpose

The facility and process described in this report is designed to produce a Refined Coal fuel as described in Title 26, Section 45 of the United States Code. This code requires that for a fuel to qualify as a Refined Coal, it must exhibit reduced emission of Nitrogen Oxides (NO_X) combined with reduced emission of either Sulfur Dioxide (SO₂) or Mercury (Hg) when burnt in the production of steam.

Most Refined Coal production facilities will be constructed at the facility which will burn the fuel (host facility). This eliminates the need to protect the Refined Coal from weathering as it can be produced and supplied on a just in time basis. Likewise it allows for reliable compliance with the regulatory requirement that the Refined Coal be burned in the production of steam. This report is written to describe such an installation.

Process

The Chem-Mod Process uses proprietary chemical sorbent additives to reduce the formation of NO_X and for the capture of Hg when coal is burned to produce steam for commercial use, industrial processes, or the generation of electricity.

The Chem-Mod solution is a dual-reagent coal pretreatment method which uses a halogen for mercury oxidation and a dry-powder sorbent for capture of mercury and other oxidized metals. The halogen is added to the coal as a salt solution, in this case 52% CaBr₂ in water. The Chem-Mod trade name for this additive is MerSorb. The dry powder sorbent is made from raw feed, product and by-product materials from the cement industry. The Chem-Mod trade name for this additive is S-Sorb. The S-Sorb properties are specified for different rank coals to avoid unwanted balance-of-plant (BoP) or emissions issues. The component materials in the S-Sorb are dictated by the applicable specification. These two reagents are typically added to the coal when the coal is bunkered for firing in the steam generator. The product of the coal and additives is called Refined Coal.

When coal is burned Mercury (Hg) is released from the mineral matrix in elemental form (Hg⁰). Mercury in coal is mainly associated with sulfide minerals such as pyrite. The Hg⁰ is gaseous at all temperatures throughout the boiler and air quality control (AQC) system, and as it is comparatively non-reactive, most all is released up the stack. When refined coal is burned the MerSorb is thermally decomposed in the furnace and the Bromine (Br) reacts with Hg⁰ to produce the oxidized form (Hg²⁺). The Hg²⁺ form is very reactive and can be removed from the flue gases in a number of ways. It can react with solid particles such as the S-Sorb. It also can be absorbed on powdered activated carbon (PAC) or in wet scrubber liquor. The metals captured by the S-Sorb, including Hg are bound in a zeolite-type structure, which are not leachable to the environment. TCLP data show that Chem-Mod refined coal ash has lower levels of most constituents compared to untreated coal. TCLP levels are consistently less than RCRA limits and in most all cases are below Drinking Water limits. In the Chem-Mod solution, NO_x



emissions are reduced by reaction with the S-Sorb. NO_X is reduced by simple base-acid chemical reactions with elements in the S-Sorb.

Chem-Mod in cooperation with B&W also offers an alternative TriSorb (three-sorbent) solution, which includes the use of Mitagent™ in conjunction with the original solution (MerSorb plus S-Sorb). Mitagent reduces the amount of Br required for Hg oxidation, and also reacts with non-metal gas-phase species such as Selenium (Se), Phosphorus (P) and Arsenic (As). The latter two elements are known to cause SCR catalyst deactivation. Phosphorus occurs in higher concentrations in some Powder River Basin coals, and As is common in high-sulfur Eastern coals. It should be added that the S-Sorb also is known to react with gas-phase As and consequently improve catalyst lifetimes.

Facility

Sorbents are delivered to the facility in various ways, depending upon the production capacity of the facility. S-Sorb and Mitagent are delivered as a dry bulk product usually supplied in pneumatic tank trucks or rail cars. MerSorb is provided as an aqueous solution delivered in tank trucks, rail cars, or chemical totes.

Upon receipt, the sorbents are conveyed or pumped to appropriate on site storage facilities; tanks or tote storage areas for the liquid MerSorb and silos for the dry S-Sorb. Again, the size of the on site storage containers are determined by the production capacity of the facility to provide a reasonable on site volume for production. Containment structures will be constructed to comply with applicable regulations.

Coal is diverted from the existing host plant feed system to the Refined Coal facility for the purpose of adding the sorbents to produce a Refined Coal. The conveyors and mixers of the Refined Coal facility are of sufficient capacity to process all coal used by the host facility at the maximum rate the host facility reclaims the coal from its storage yard. The coal is conveyed to the mixer were it is combined with the S-Sorb, MerSorb, and possibly Mitagent. The MerSorb is pumped from the storage tank(s) to the mixer using a metering pump which can be controlled to provide the proper mass of sorbent to the coal stream. The S-Sorb and Mitagent are conveyed to the mixer using proportional feeders which can be controlled to provide the required mass of sorbent to the coal stream. The coal and sorbents are then thoroughly mixed in a mechanical device sized to provide even distribution of the sorbents with the coal. The Refined Coal is then conveyed back to the host facility's coal reclaim system for use in the furnaces.

Scales, flow meters, volumetric controls, pressure, temperature, and other instrumentation is provided as necessary to properly control the process. Inputs from the measuring devices are fed to a process control system which controls all components to properly proportion and blend the components to produce a consistent product.



The facility is designed such that all coal flow can bypass the facility at any time so as not to adversely impact operation of the host facility in the unlikely event that the Refined Coal facility is inoperable.

Effects on Host Facility

The primary effect on the host facility is the reduction of NO_X and Hg air emissions from the facility. NO_X is reduced by adsorption in the boiler. Hg is reduced by the oxidation of elemental mercury and the subsequent capture of mercuric compounds in ceramicized matrices in the ash which is captured as fly ash or bottom ash in the host facility's collection systems.

The Refined Coal facility may add three to five transfer points to the fuel handling system, depending on the configuration of the existing reclaim system. These transfer points will be controlled for fugitive dust in the same manner as existing systems or as required by regulation.

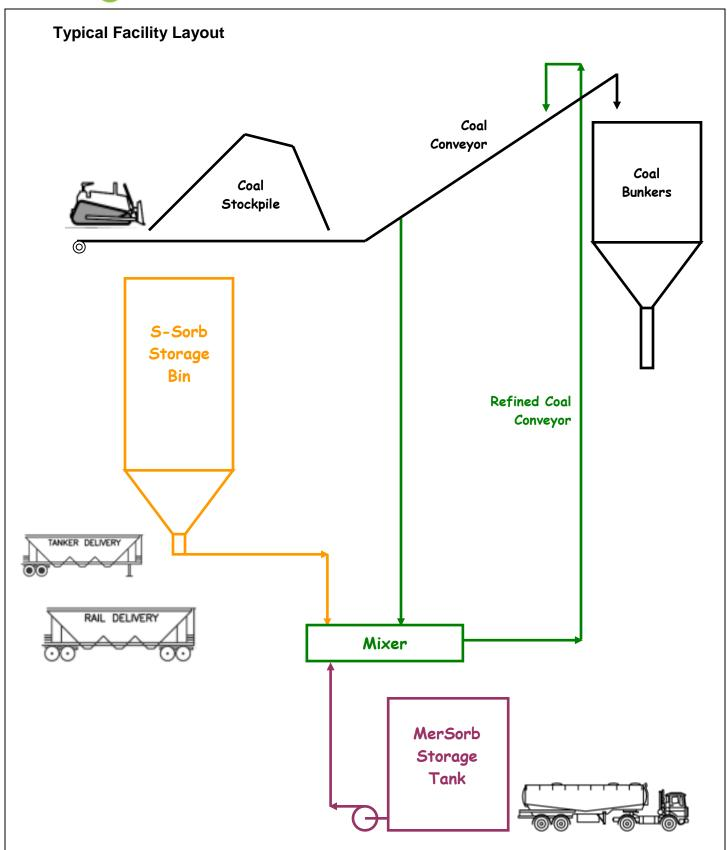
The sorbent additives essentially increase the "ash" component of the fuel and report to the ash collection equipment of the host facility. The sorbents will typically increase the ash percentage of the fuel 0.3%. The host facility must be capable of handling this increased ash loading in the flue gas particulate removal and handling systems.

In some facilities burning subbituminous coals, boiler deposits and corrosion of downstream flue gas components have been observed. These detrimental effects have been resolved by changes in plant operating procedures and in some cases material retrofits.

Stations have benefitted from increased SCR catalyst life due to S-Sorb and Mitagent reacting with gas phase Arsenic and Phosphorous.

Stations equipped with wet flue gas desulfurization equipment may utilize the Tri-Sorb version of refined coal to allow use of halogen oxidizers for Hg control by counteracting the effect halogens have on Selenium species which may cause water quality issues in scrubbed units.







Gallagher Clean Energy Refined Coal System Process Description FirstEnergy – Pleasants Power Station

Introduction

This document provides a detailed description of the layout and operation of the proposed Refined Coal System that will be installed at the Pleasants Power Station. For a general introduction to the Refined Coal program please refer to "Production of Refined Coal utilizing the Chem Mod Process". That document provides a description of the Refined Coal Program (IRS Section 45), information on the sorbents used in the process, how the sorbents reduce emissions, and description of a typical installation.

System Overview

The Refined Coal System at Pleasants will consist of a mixer and the associated chemical application equipment necessary to add the three required Chem-Mod sorbents to the coal necessary to produce refined coal. The unit numbers called out in this document refer to the equipment designations used in the process flow diagram (DRA Taggart Drawing 4932-0001-0003) which provides a graphic presentation of the system.

Pug Mill Mixer

The mixer (UNIT 3150) will be installed in the transfer tower between Conveyors C5A/B and Conveyors C6A/B. The system will be configured with flop gates that allow the coal to either be fed to the mixer to produce refined coal or to bypass the mixer so that the boiler can be operated on coal directly reclaimed from the yard to minimize detrimental impact on the power station availability. The mixer will be a twin screw pug mill which has a capacity of processing 1500+ tons of coal per hour. The three sorbents (MerSorb, S-Sorb, and Mitagent) will be added to the coal at the tail end of Conveyors C5A and/or C5B.

MerSorb System

The MerSorb application system will be located in a new pumphouse adjacent to the crusher house. The primary components of this system will be a 405 gallon day storage tank (UNIT 3630), application pumps (UNITS 3650, 3655), and a flow meter.

S-Sorb System

The S-Sorb application system will be located on the ground level adjacent to the crusher house. The primary components will be a 25 ton day bin (UNIT 3100), rotary vane feeder (UNIT 3130) to control the application rate, and a screw conveyor (UNIT 3120) to move the S-Sorb to the coal conveyors.

Mitagent System

The Mitagent application system will be located on the ground level adjacent to the crusher house. The primary components will be a 50 ton feed silo (UNIT 3200), rotary vane feeder (UNIT 3230) to control the application rate, and a screw conveyor (UNIT 3120) to move the S-Sorb to the coal conveyors.



Gallagher Refined Coal System Process Description FirstEnergy - Pleasants Power Station

Bulk Storage

In addition to the application systems there will be bulk storage systems for MerSorb and S-Sorb. For S-Sorb there will be two 218 ton capacity silos (UNITS 8200/8300) and a transfer blower (UNIT 8100). For MerSorb there will be a 6150 gallon storage tank (UNIT 3600) and transfer pumps (UNITS 3610/3620). These systems provide for bulk storage of sorbents on site to ensure availability. They also provide the means to transfer from the bulk storage containers to the day bin/tank for application.

Power and Control

The facility has a new Motor Control Center to provide power to all components. The MCC will be fed from the station bus. The facility has a PLC based control system. The PLC receives input from process instrumentation and provides output control signals to all components in the system. The PLC will be installed along with the MCC in a new electrical building.

Process

The coal being fed to the boiler house will be diverted from the discharge of Conveyors C5A and C5B into the mixer. Scales installed in Conveyors C5A and C5B sense the coal flow rate to the mixer and transmit that information to the PLC. The facility PLC calculates the required flow rates of MerSorb, S-Sorb, and Mitagent for the given coal flow.

MerSorb will be pumped from the day tank by an application pump, through a flow meter and into distribution manifolds on conveyors C5A and/or C5B where it will be applied to the coal. The application pumps will be fitted with variable frequency drives that will be controlled by the PLC. The measured flow rate will be communicated to the PLC which continuously adjusts the pump speed to match the flow of MerSorb to the coal flow.

S-Sorb will be fluidized in the day bin and discharged via a rotary vane feeder. The vane feeder will be fitted with a variable frequency drive that will be controlled by the PLC. The day bin sits on load cells which supply net weight indication to the PLC. As S-Sorb is discharged from the bin the change in weight will be used by the PLC to calculate the application rate of the S-Sorb. The PLC continuously adjusts the vane feeder to match flow of S-Sorb to the coal flow. The S-Sorb will be discharged from the vane feeder into a transfer screw conveyor which discharges the S-Sorb and Mitagent where they will be applied to the coal on conveyors C5A and/or C5B.

Mitagent will be fluidized in the silo and discharged via a rotary vane feeder. The vane feeder will be fitted with a variable frequency drive that will be controlled by the PLC. The day bin sits on load cells which supply net weight indication to the PLC. As Mitagent is discharged from the bin the change in weight will be used by the PLC to calculate the application rate of the Mitagent. The PLC continuously adjusts the vane feeder to match flow of Mitagent to the coal flow. The S-Sorb will be discharged from



Gallagher Refined Coal System Process Description Clean Energy FirstEnergy – Pleasants Power Station

the vane feeder into a transfer screw conveyor which discharges the Mitagent and S-Sorb where they will be applied to the coal on conveyors C5A and/or C5B.

Conveyors C5A and/or C5B will discharge the Coal, MerSorb, S-Sorb, and Mitagent into the mixer which will thoroughly blend them. The mixer will then discharge the now Refined Coal onto the plant conveyors C6A and/or C6B where it subsequently flows to the silos for each boiler.

Application Rates

The required sorbent application rates are established to comply with the NOx and Hg emission reduction requirements of the Section 45 Refined Coal program. The required rate per unit of coal is determined in testing at the University of North Dakota's Energy and Environmental Research Center. These rates are quantified as a percentage of sorbent by weight to the coal. Over time these rates may vary as there are changes in the coal being burned and improvements to the sorbents are made. Additionally rates may change with changes to the boiler and associated pollution control devices.

Since the completion of the original test program and permitting process, Chem-Mod has worked with the various utilities burning refined coal to reduce the sorbent applications necessary to qualify the coal as refined coal. In the case of the Pleasants installation the current application rates for the sorbents have been significantly reduced due to enhancements to the sorbents and the emission control equipment installed at Pleasants. For Pleasants, the application rates that will be used are given in the table below.

	<u>Lo</u>		<u>Hi</u>				
Coal Reclaim Rate	400	TPH	1500	TPH	Coal Full Burn Rate	542 TPH	13,000 TPD
MerSorb Rate	0.012%						
	6.76	GPH	25.35	GPH	220 GPD at Full Burn	80,197	7 GPY at Full Burn
S-Sorb Rate	0.264%						
	1.056	TPH	3.96	TPH	34 TPD at Full Burn	12,410	TPY at Full Burn
Mitagent Rate	0.066%						
Wiitageiit Nate			0.00	====	0.770	2.20	
	0.264	TPH	0.99	TPH	9 TPD at Full Burn	3,28	5 TPY at Full Burn

It is anticipated that these rates will remain in effect for the life of the project; however they may be changed in order to keep the refined coal in compliance with the IRS regulation.

Attachment H Material Safety Data Sheets (MSDS)

Quality Magnetite LLC

2620 Big Sandy Road Kenova, WV 25530

(Reproduce locally)

Material Safety Data Sheet	U.S. Department of Labor
IDENTITY (as Used on Label and List) MAGNETITE // COAL FLOAT	Note: Blank spaces are not permitted. If any item is not applicable or no information is available, the space must be marked to indicate that.
Section I	
Manufacturer's name	Emergency Telephone Number
QUALITY MAGNETITE LLC	(304) 453-2222
Address (Number, Street, City, State and ZIP Code)	Telephone Number for Information
2620 BIG SANDY ROAD	(304) 453-2222
KENOVA, WV 25530	Date Prepared 4/13/13
Section II—Hazardous Ingredients/Identity Information	
Hazardous Components (Specific Chemical Identity, Common Nar	me(s)) Other Limits OSHA PEL ACGIH TLV Recommended % (optional)
TRADE NAME: MAGNETITE // COAL FLOAT	
SYNONYMS: IRON OXIDE; BLACK IRON; MAGNE	ETITE BLACK; IRON BLACK; BLACK IRON OXIDE
CHEMICAL FAMILY: MINERAL	
COMPONENT: FERRIC OXIDE RED	COMPONENT: SILICON DIOXIDE
CAS NUMBER: 1309-37-1	CAS NUMBER: 7631-86-9
PERCENTAGE: <97	PERCENTAGE: <3.5
ACMIDANT FERRIS FERRIS OVER	COMPONENT OURSE
COMPONENT: FERRIC-FERROUS OXIDE	COMPONENT: QUARTZ
CAS NUMBER: 1317-61-9	CAS NUMBER: 14808-60-7
PERCENTAGE: <97	PERCENTAGE: <3.5
Section III—Physical/Chemical Characteristics	
Boiling Point Not applicable	Specific Gravity (H ₂ 0 = 1) 5.1
Vonor Proceure (mm Ha)	Melting Point 2851 F (1566 C)
Not applicable	Evaporation Rate (Butyl Acetate = 1)
Vapor Density (AIR = 1) Not applicable	Not applicable
Solubility in Water Insoluble	Not applicable
Appearance and Odor	
Appearance and Odor Solid, Grey to Black, Powder, C	Odorless
Section IV—Fire and Explosion Hazard Data	L Flormachia Limita
Flash Point (Method Used) Not applicable	Flammable Limits LEL Not VEL Not applicate
	Not applicable applicable
Extinguishing Media Use extinguishing agents approp	priate for surrounding fire.
Special Fire Fighting Procedures Move container from finer combustion by-products. Stay upwind and ke	re area if it can be done without risk. Avoid inhalation of materia
Unusual Fire and Explosion Hazards Negligible fire hazard	Н

OSHA 174 Sept. 1985

On atlant V. Danathalta Data			
Section V—Reactivity Data			
Stability Stable at normal	Unstable Not	Conditions to	^{Avoid} Avoid generating dust.
temperatures and			
pressures			
•	Stable at normal		
	temperatures and		
	pressures		
Incompatibility (Materials to Avoid)	Oxidizing materials		
Hazardous Decomposition or Byprod	ucts Thormal documents	ion producto, missellano	ous decomposition products.
	nermai decompositi	ion products: miscenaned	bus decomposition products.
Hazardous	May Occur Not	Conditions to	Avoid Not applicable
Polymerization Will not	applicable		
polymerize			
	Will Not Occur Not		
	applicable		
Section VI—Health Hazard Dat		<u> </u>	
Route(s) of Entry	Inhalation? Yes	Skin?	Indestion?
Notice(3) of Entry	Yes	Skin? Yes	Ingestion? Yes
Health Hazards (Acute and Chronic)	Respiratory tract irritation	on, skin irritation, eye irrit	ation
	Troopiratory traot irritation	m, okur mrkation, oyo mrk	
Carcinogenicity Not classified	NTP? No	IARC Monographs? Hu	man OSHA Regulated? No
as Human Carcinogen	140	Inadequate Evide	
as Human Carcinogen		Animal suggest n	
		Allillai suggest ii	one.
Signs and Symptoms of Exposure D	ifficulty of breathing, chi	lls. fever. nausea. vomitir	ng, diarrhea, chest pain, headache,
hyperactivity		,,,	.g, a.a, ccc pa,ca.a.cc,
Madia at Candistana			
Medical Conditions Generally Aggravated by Exposure F	Posniratory		
Generally Aggravated by Exposure F	respiratory		
Emergency and First Aid Procedures	Inhalation: If adverse ef	fects occur. remove to un	contaminated area. Give CPR if not
breathing, get immediate n	nedical attention.	, , , , , , , , , , , , , , , , , , , ,	
Skin Contact: Wash with se		d large amounts of water	
	· ·	_	
Eye Contact: Flush eyes w	ith plenty of water. Get in	nedical attention if irritation	on develops or persists.
Section VII—Precautions for S	afe Handling and Use		
Steps to Be Taken in Case Material I	s Polossod or Spillod		
	neep ou	t of water supplies and se	ewer, clean up residue with high-
efficiency particulate vacu	um.		
Shipping Class: 55	NFC # 044780-01 Bags	044780-02 Box or Drum	
- M D			
waste Disposal Method This prod	duct, as supplied, when d	discarded or disposed of,	is not hazardous waste according to
40 CFR 261. Dispose in acc	cordance with all applica	ble regulations	_
<u> </u>			
Precautions to Be Taken in Handling	and Storing		
r recautions to be raken in rialiding	Store and hand	le in accordance with all	current regulation and standards.
Store outside or in a detac	hed building. Avoid crea	ting dust, contact with ey	es, skin and clothing.
Other Precautions None			
None			
Section VII—Control Measures			

Respiratory Protection (Specify Type) A NIOSH approved air-purifying respirator with approved cartridge or canister may be appropriate under extreme circumstances where airborne concentrations are expected to exceed exposure limits.

Ventilation	Local Exhaust Preferred means for controlling exposure.	Special Not applicable.					
	Mechanical (General) Preferred means for controlli	Other Not applicable.					
	exposure.						
Protective Glogical gloves.	Protective Gloves Wear appropriate chemical resistant		Eye Protection Wear appropriate splash resistant safety goggles. Provide an emergency eye wash fountain and				
•		/ or q	/ or quick rinse shower in immediate work area.				
Other Protect	tive Clothing or Equipment Wear appropriate chemical	resistar	nt clothing.				
Work/Hygieni	^{ic Practices} Avoid causing dust – keep work area v	vell ven	tilated.				





SECTION 1: IDENTIFICATION OF SUBSTANCE/MIXTURE AND COMPANY

Product Identifier

Product Form: Mixture **Product Name:** MerSorb CAS No. 7789-41-5 Formula: $CaBr_2 + H_2O$

Chemical Family: Halide Salt Solution

Synonyms: Calcium Bromide Solution, Brine Solution

Intended Use of Product

Coal additive for Mercury Emission Reduction

Name, Address, and Telephone Number of Responsible Party

Chem-Mod LLC 2 Pierce Place 20th Floor Itasca, IL 44224

Telephone: 866-846-4789

Emergency Telephone Number:

1-412-889-7718

SECTION 2: HAZARDS IDENTIFICATION

Classification of Substance (GHS-US)

Serious Eye Irritant, Category 2A Skin Irritant, Category 3

Label Elements (GHS-US)

Hazard Pictogram(s)



Signal Word Warning





Hazard Statements

- H319 Causes serious eye irritation.
- H316 Causes mild skin irritation.
- H303 May be harmful if swallowed.
- H333 May be harmful if inhaled.

Precautionary Statements

P280 Wear eye protection, long sleeves and pants, protective gloves.

P305+351+338 IF IN EYES: Rinse cautiously with water for several minutes. Remove contact lenses if present and easy to do. Continue rinsing.

P337+313 IF EYE IRRITATION PERSISTS: Seek medical advice/attention.

P264 Wash hands, forearms, and exposed areas thoroughly after handling.

P363 Wash contaminated clothing before reuse.

P301+330+331 IF SWALLOWED: Rinse mouth. Do NOT induce vomiting. Drink plenty of water.

P261 Avoid breathing mist, spray, or vapors.

P284 In case of inadequate ventilation wear respiratory protection.

Other Hazards

No additional information available.

SECTION 3: COMPOSITION / INFORMATION ON INGREDIENTS

SUBSTANCE NAME	FORMULA	CAS No.	%	GHS-US Classification
Calcium Bromide	CaBr ₂	7789-41-5	≥ 51.5	Serious Eye Irritant, Category 2A Skin Irritant, Category 3
Water	H ₂ O	7732-18-5	≤ 48.5	None

SECTION 4: FIRST AID MEASURES

First Aid Measures

General:

Never give anything by mouth to an unconscious person.

If you feel unwell, seek medical advice.

Eye Contact:

Rinse thoroughly with water for several minutes. Remove contact lenses, if present and easy to do. Continue rinsing. IF irritation continues, seek immediate medical assistance.

Skin Contact:

Wash thoroughly with soap and water. Remove contaminated clothing.





Ingestion:

Rinse mouth, do not induce vomiting. Drink plenty of water.

Inhalation:

When symptoms occur: go to open air and ventilate suspected area. Remove person to fresh air and rest in position for comfortable breathing. If you feel unwell, seek medical advice.

Symptoms (most important both acute and delayed)

After eye contact, may cause eye irritation

After skin contact, may cause irritation

After ingestion, may cause nausea

After inhalation, may cause irritation of upper respiratory tract, drowsiness, or dizziness

Indication immediate medical attention and special treatment is needed

Discomfort or distress in affected individual

SECTION 5: FIRFIGHTING MEASURES

Extinguishing Media:

MerSorb is a nonflammable solution.

For fires involving materials surrounding or containing this product, all conventional media correct for the material involved are acceptable.

Special Hazards:

Exposure to elevated temperature ($>700^{\circ}$ C/1300°F) may cause thermal decomposition resulting in release of bromine, hydrogen bromide, and/or calcium oxides.

Special Protective Equipment / Precautions for Firefighters:

Firefighters should use SCBA in enclosed structures.

SECTION 6: ACCIDENTAL RELEASE MEASURES

Personal Precautions / Protective Equipment:

Wear appropriate PPE, including:

- Safety glasses or goggles
- Long sleeves and pants
- Rubberized gloves

Ventilate area to clear mist or vapors





Emergency Procedures:

Stop leak if possible and safe to do so.

For large spills, dike the area and collect the material for re-use or later disposal.

Collect remaining/small spill amounts with the aid of wet vacuum and water absorbent material. Place sorbents into containers for later disposal. Move containers from spilled area.

Environmental Precautions:

Calcium Bromide is not identified as a hazardous material.

Methods and Material for Containment and Disposal:

Use water proof diking materials to contain large leaks.

Use pumps or wet vacuums to greatest extent possible to recover spilled material into drums, tanks, or other containers.

While there is no discharge limit for Calcium Bromide solutions, good practice includes avoiding discharge to the environment. Dispose of collected absorbed material in accordance with federal, state, and local regulations.

SECTION 7: HANDLING AND STORAGE

Precautions for Safe Handling:

Wear appropriate PPE, including:

- Safety glasses or goggles
- Long sleeves and pants
- Rubberized gloves

Avoid contact with eyes or skin.

Supply trucks are offloaded by pressurizing tank truck to low pressure (max 14 psig [1 bar]). A leak during transfer may create a mist or vapor cloud. Avoid entering such clouds without a NIOSH/MSHA approved organic/acid gas cartridge.

Conditions for Safe Storage:

Storage containers (tanks, drums, etc.) should be constructed of corrosion resistant materials or coated with corrosion resistant material. Recommended materials of construction for containers are polyethylene, stainless steel, carbon steel with all internal surfaces coated with epoxy.





SECTION 8: EXPOSURE CONTROLS / PERSONAL PROTECTION

Control Parameters (Occupational Exposure Limits or Biological Limits)

Calcium Bromide		
USA ACGIH	TLV (TWA, STEL, CEIL)	Not established
USA OSHA	PEL (TWA, STEL, CEIL)	Not established

Engineering Controls:

If fugitive release areas are enclosed, provide local exhaust ventilation for those areas. Where there is possibility of exposure, eyewash station should be provided close to the work area.

Individual Protection Measures

Eye/Face Protection: For normal operations, safety glasses with side shields are required. When performing operations on pressurized vessels (offloading delivery trucks) or when performing maintenance where spray of material is possible, wear tight fitting chemical goggles.

Skin Protection: Use rubberized work gloves. Long sleeved shirts and long pants should be worn. Protective barrier creams may be used on exposed skin surfaces.

Respiratory: A respirator is not indicated under normal handling. Should a leak result in misting or vapor cloud, allow the cloud to dissipate before entering the area. If a vapor cloud must be entered, use NIOSH/MSHA approved organic/acid gas cartridge respirator.

SECTION 9: PHYSICAL AND CHEMICAL PROPERTIES

Appearance: Clear liquid.

Odor: Normally odorless but may have faint "earth" odor

Not Applicable

Odor threshold: Not Available

pH: 6 to 8

Melting/freezing point: Not Available

Boiling point: 264°F

Explosive limits:

Flash point:

Evaporation rate:

Flammability:

Not Applicable

Non-flammable

Flammability limits:

Not Applicable





<u>Vapor pressure:</u> Not Available

Vapor density: Not Available

Relative density: > 1.68 (water = 1.0)

Solubility: Miscible

Partition coefficient: Not Available

Auto-ignition temp: Not Applicable

Decomposition temp: $> 1300^{\circ}$ F

<u>Viscosity:</u> Varies with temperature

SECTION 10: STABILITY AND REACTIVITY

Reactivity: Not reactive under normal pressure and temperature

Chemical stability: Stable under normal pressure and temperature

Possibility of Hazardous Reactions: None

Conditions to Avoid (Stability): None known

Incompatible Materials: Strong oxidizing agents or water reactive materials.

<u>Hazardous Decomposition Products:</u> Thermal decomposition may produce hydrogen bromide, bromine,

or oxides of calcium.

SECTION 11: TOXICOLOGICAL INFORMATION

Acute Toxicity Not Classified

Calcium Bromide		
LD50 Acute Oral Toxicity – rat	4,068 mg/kg	
LD50 Acute Dermal Toxicity – rabbit	2,008 mg/kg	
LC50 Inhalation Toxicity – rat	>203 mg/l	

Serious Eye Damage / Irritation:

Causes serious eye irritation.

Prolonged exposure to elevated concentrations of this material is corrosive to the eyes and may cause burns or external ulcers. Direct contact with the aqueous solutions may cause conjunctival edema and corneal damage. Prolonged contact to concentrated solutions may cause conjunctivitis.





Skin Corrosion / Irritation:

Causes slight skin irritation.

Prolonged exposure to elevated concentrations of this material is corrosive to the skin. During prolonged skin contact, this material can penetrate the unprotected skin slowly. The extent of damage depends on duration of contact. Chronic dermatitis may follow repeated contact at elevated concentrations

Respiratory or Skin Sensitization:

The results of a test on guinea pigs showed this substance to be a weak skin sensitizer. No results for respiratory sensitization.

Germ Cell Mutagenicity:

Not classified

Carcinogenicity:

No component of this product is present at levels greater than or equal to 0.1% is identified as a known or anticipated carcinogen by the following programs:

NTP: US. National Toxicology Program (NTP) Report on Carcinogens

IARC: US. IARC Monographs on Occupational Exposures to Chemical Agents OSHASP: US. OSHA Specifically Regulated Substances (29 CFR 1910.1001-1050)

ACGIH: US. ACGIH Threshold Limit Values

Reproductive Toxicity:

Not classified

Specific Target Organ Toxicity (single exposure):

Not classified

Specific Target Organ Toxicity (repeated exposure):

Not classified

Symptoms/Injuries after Inhalation:

Inhalation of this material may be corrosive to the respiratory system. Inhalation of low concentrations may cause sore throat, coughing, choking, difficulty in breathing, and symptoms of headache. Chronic exposure may lead to bronchial irritation with chronic cough.

Symptoms/Injuries after Eye Contact:

Causes eye irritation.

Symptoms/Injuries after Ingestion:

Prolonged exposure to elevated concentrations of this material may be corrosive to the digestive tract.

Conditions Aggravated By Exposure:

Respiratory Disorders; Dermatitis or other skin disorders





SECTION 12: ECOLOGICAL INFORMATION

Ecotoxicity:

No data available

Persistence and degradability

No data available

Bioaccumulative potential

No data available

Mobility in the Soil

No data available

Other Adverse Effects

No ecological information or effects are known at this time.

SECTION 13: DISPOSAL CONSIDERATIONS

Dispose in accordance with local, state and federal requirements.

RCRA Information: This material, if discarded as produced, is not a RCRA "listed" hazardous waste. Use which results in chemical or physical change or contamination may subject it to regulation as a hazardous waste. It is the responsibility of the generator to fully characterize for toxicity and other RCRA parameters prior to disposal (40 CFR 261).

SECTION 14: TRANSPORTATION INFORMATION

UN No.: Not a UN listed material

UN Proper Shipping Name: Not Applicable

DOT No.: Not a DOT controlled material (United States)

<u>Hazard Class:</u> Not Applicable

<u>Hazard Labels:</u> Not Applicable

<u>Packaging Group:</u> Not Applicable

DOT Special Provisions: Not Applicable

DOT Packaging Exceptions: Not Applicable

DOT Packaging Non Bulk: Not Applicable





DOT Packaging Bulk: Not Applicable

Additional Information

Emergency Response Guide (ERG): Not Applicable

Other Information: None

Transport by Sea

DOT Vessel Stowage Location: Not Applicable

MFAG-No.: Not Applicable

Transport by Air

DOT Quantity Limit – Passenger Aircraft: Not Applicable

DOT Quantity Limit – Cargo Only Aircraft: Not Applicable

SECTION 15: REGULATORY INFORMATION

U.S. Regulatory Information:

Stratospheric Ozone Depletion Statement:

This product neither contains nor is directly manufactured with any controlled ozone depleting substances, Class 1 and 11.

SARA Hazard Classes:

SARA Title III Section 313 Toxic Release reporting: This product is not listed or subject to the release reporting requirements of Section 313.

RCRA Information:

This material, if discarded as produced, is not a RCRA "listed" hazardous waste. Use which results in chemical or physical change or contamination may subject it to regulation as a hazardous waste. It is the responsibility of the generator to fully characterize for toxicity and other RCRA parameters prior to disposal (40 CFR 261).






Canadian Regulatory Information:

Not controlled under WHMIS (Canada)

NFPA <u>WHMIS</u>







SECTION 16: OTHER INFORMATION

This revision is written to bring previous MSDS into conformance with format and information requirements of the Globally Harmonized System of Classification and Labelling of Chemicals (GHS). As such this sheet is now identified as an SDS (Safety Data Sheet).

General Disclaimer:

The information provided in this SDS is correct to the best of our knowledge, information, and belief at the date of publication. The information given is designed as a guide for safe handling, use, processing, storage, transportation, disposal, and release and is not to be considered warranty or quality specification. The information relates only to the specific material designated and may not be valid for such material used in combination with any other material or in any process, unless specified in the text.

Commercial Disclaimer

SELLER MAKES NO WARRANTY. EXPRESSED OR IMPLIED, CONCERNING THE PRODUCT OR THE MERCHANTABILITY OR FITNESS THERE OF FOR ANY PURPOSE OR CONCERNING THE ACCURACY OF ANY INFORMATION PROVIDED BY CHEM-MOD LLC.





SECTION 1: IDENTIFICATION OF SUBSTANCE/MIXTURE AND COMPANY

Product Identifier

Product Form: Mixture
Product Name: S-Sorb III
CAS No. 7789-41-5

Chemical Family: A mineral composite of calcium aluminosilicate compounds and other calcium

compounds containing iron, magnesium, and sulfur

Synonyms: Calcium Aluminosilicate, Cement Kiln Dust

Intended Use of Product

Coal additive for Mercury Emission Reduction

Name, Address, and Telephone Number of Responsible Party

Chem-Mod LLC 2 Pierce Place 20th Floor Itasca, IL 44224

Telephone: 866-846-4789

Emergency Telephone Number:

1-412-889-7718

SECTION 2: HAZARDS IDENTIFICATION

Classification of Substance (GHS-US)

Serious Eye Irritant, Category 2A Skin Irritant, Category 2

Label Elements (GHS-US)

Hazard Pictogram(s)



Signal Word Warning





Hazard Statements

H319 Causes serious eye irritation.

H315 Causes skin irritation.

H303 May be harmful if swallowed.

H333 May be harmful if inhaled.

Precautionary Statements

P280 Wear eye protection, long sleeves and pants, protective gloves.

P305+351+338 IF IN EYES: Rinse cautiously with water for several minutes. Remove contact lenses if present and easy to do – continue rinsing.

P337+313 IF EYE IRRITATION PERSISTS: Seek medical advice/attention.

P302+352 IF ON SKIN: Wash thoroughly with soap and water.

P332+313 IF SKIN IRRITATION OCCURS: Seek medical advice/attention.

P264 Wash hands, forearms, and exposed areas thoroughly after handling.

P363 Wash contaminated clothing before reuse.

P301+330+331 IF SWALLOWED: Rinse mouth - Do NOT induce vomiting - Drink plenty of water.

P261 Avoid breathing dust

P284 In case of inadequate ventilation wear respiratory protection

Other Hazards

No additional information available.

SECTION 3: COMPOSITION / INFORMATION ON INGREDIENTS

SUBSTANCE NAME	FORMULA	CAS No.	%	GHS-US Classification
Calcium carbonate	CaCO ₃	1217-65-3	10 - 70	Eye Irritant, Category 2B
Calcium hydroxide	CaOH(2)	1305-62-0	3 – 10	Serious Eye Irritant, Category 2A Skin Irritant, Category 2
Calcium oxide	CaO	1305-78-8	2 – 10	Serious Eye Irritant, Category 2A Skin Irritant, Category 2
Aluminum oxide	Al ₂ O ₃	1344-28-1	4 – 30	Eye Irritant, Category 2B
Iron oxide	Fe ₂ O ₃	1309-37-1	1 – 5	Eye Irritant, Category 2B
Magnesium oxide	MgO	1309-48-4	0 – 2	Eye Irritant, Category 2B
Calcium sulfate	CaSO ₄	7778-18-9	0 – 7	Eye Irritant, Category 2B Skin Irritant, Category 2
Nuisance dusts (various)		13397-24-5	< 1	Eye Irritant, Category 2B





SECTION 4: FIRST AID MEASURES

First Aid Measures

General:

Never give anything by mouth to an unconscious person.

If you feel unwell, seek medical advice.

Eye Contact:

Rinse thoroughly with water for several minutes. Remove contact lenses, if present and easy to do. Continue rinsing. IF irritation continues, seek immediate medical assistance.

Skin Contact:

Remove contaminated clothing. Wash thoroughly with soap and water. IF irritation occurs, seek medical assistance.

Ingestion:

Rinse mouth, do not induce vomiting. Drink plenty of water.

Inhalation:

When symptoms occur: go to open air and ventilate suspected area. Remove person to fresh air and rest in position for comfortable breathing. If you feel unwell, seek medical advice.

Symptoms (most important both acute and delayed)

After eye contact, may cause eye irritation

After skin contact, may cause irritation

After ingestion, may cause discomfort in

After inhalation, may cause irritation of upper respiratory tract.

Indication immediate medical attention and special treatment is needed

Discomfort or distress in affected individual

SECTION 5: FIRFIGHTING MEASURES

Extinguishing Media:

S-Sorb III is a nonflammable dry powder.

For fires involving materials surrounding or containing this product, all conventional media correct for the material involved are acceptable.

Special Hazards:

None





Special Protective Equipment / Precautions for Firefighters:

Firefighters should use SCBA in enclosed structures.

SECTION 6: ACCIDENTAL RELEASE MEASURES

Personal Precautions / Protective Equipment:

Wear appropriate PPE, including:

- Safety glasses or goggles
- Long sleeves and pants
- Gloves

Ventilate area to clear dust.

Emergency Procedures:

Stop leak if possible and safe to do so.

For large spills, dike the area and collect the material for re-use or later disposal. Pick up material with shovels or other similar equipment.

Collect remaining / small spill amounts with the aid of vacuum. Place material into containers for later disposal. Move containers from spilled area.

Environmental Precautions:

S-Sorb III is not identified as a hazardous material.

Methods and Material for Containment and Disposal:

Use mechanical means such as shovels and power equipment to pick up material. Material should be recovered for re-use whenever possible. Use vacuums to greatest extent possible to recover spilled material into drums, tanks, or other containers.

Scrape up any wetted material and place in appropriate container. Allow material to "dry" before disposal. Do not attempt to wash S-Sorb III down drains.

Dispose of waste material in accordance with federal, state, and local requirements.

SECTION 7: HANDLING AND STORAGE

Precautions for Safe Handling:

Wear appropriate PPE, including:

- Safety glasses or goggles
- Long sleeves and pants
- Gloves





Avoid contact with skin or eyes.

Remove clothing that is contaminated with S-Sorb III. Launder clothing before reuse.

Supply trucks are offloaded by pressurizing tank truck to low pressure (max 14 psig [1 bar]). A leak during transfer may create a dust cloud. Avoid entering such clouds without respirator equipped with a NIOSH/MSHA approved dust cartridge.

Receiving silos or bins must be fitted with appropriate vent filter systems to control fugitive emission.

Conditions for Safe Storage:

Keep S-Sorb III dry. Normal temperatures and pressures do not affect the material. Material should be stored in silos or bins constructed from mild steel. Silos or bins must be kept closed to keep water out of the material.

SECTION 8: EXPOSURE CONTROLS / PERSONAL PROTECTION

Control Parameters (Occupational Exposure Limits or Biological Limits)

S-Sorb III Not Evaluated (NE). Control parameters for major ingredients are listed below.

Calcium carbonate		
USA ACGIH	TLV (TWA, STEL, CEIL)	10mg/m ³ (T), 20mg/m ³ , NE
USA OSHA	PEL (TWA, STEL, CEIL)	15mg/m ³⁽ T)-5mg/m ³ (R), NE, NE
Calcium hydroxide		
USA ACGIH	TLV (TWA, STEL, CEIL)	5mg/m ³ (T), NE, NE
USA OSHA	PEL (TWA, STEL, CEIL)	5mg/m ³ (T), NE, NE
Calcium oxide		
USA ACGIH	TLV (TWA, STEL, CEIL)	2mg/m ³ (T), NE, NE
USA OSHA	PEL (TWA, STEL, CEIL)	5mg/m ³ (T), NE, NE
Aluminum oxide		
USA ACGIH	TLV (TWA, STEL, CEIL)	10mg/m ³ (T), NE , NE
USA OSHA	PEL (TWA, STEL, CEIL)	15mg/m ³⁽ T)-5mg/m ³ (R), NE, NE
Iron oxide		
USA ACGIH	TLV (TWA, STEL, CEIL)	5mg/m ³ (T), NE, NE
USA OSHA	PEL (TWA, STEL, CEIL)	5mg/m ³ (T), NE, NE
Magnesium oxide		
USA ACGIH	TLV (TWA, STEL, CEIL)	10mg/m ³ (T), NE, NE
USA OSHA	PEL (TWA, STEL, CEIL)	10mg/m ³ (T), NE, NE





Control Parameters (cont.)

Calcium sulfate						
USA ACGIH	TLV (TWA, STEL, CEIL)	10mg/m ³ (T), NE, NE				
USA OSHA	PEL (TWA, STEL, CEIL)	10mg/m ³ (T)-5mg/m ³ (R), NE, NE				
Nuisance dust (various)						
USA ACGIH	TLV (TWA, STEL, CEIL)	10mg/m ³ (T), NE, NE				
USA OSHA	PEL (TWA, STEL, CEIL)	10mg/m ³ (T), NE, NE				

Engineering Controls:

If fugitive release areas are enclosed, provide local exhaust ventilation for those areas. Where there is possibility of exposure, eyewash station should be provided close to the work area.

Individual Protection Measures

Eye/Face Protection: For normal operations, safety glasses with side shields are required. When performing operations on pressurized vessels (offloading delivery trucks) or when performing maintenance where significant dust generation is possible, wear unvented or indirectly vented goggles. In extremely dusty or unpredictable environments, wear unvented or indirectly vented goggles to avoid eye irritation or injury. Contact lenses should not be worn when working with S-Sorb III.

Skin Protection: Prevention is essential to avoiding potentially severe skin injury. Avoid contact with wet S-Sorb III. If contact occurs, promptly wash affected area with soap and water. Where prolonged exposures to S-Sorb III might occur, wear impervious clothing and gloves to prevent skin contact. Where required, wear sturdy boots that are impervious to water to eliminate foot and ankle exposure. Do not rely on barrier creams; barrier creams should not be used in place of impervious gloves and clothing.

Respiratory: A respirator is not indicated under normal handling. In conditions where user may be exposed to splashes or puffs of dust, wear a dust mask. In extremely dusty environments where dense dust clouds are likely, a respirator fitted with MSHA/NIOSH approved dust cartridge should be worn.

SECTION 9: PHYSICAL AND CHEMICAL PROPERTIES

Appearance: Gray to white powder.

Odor: Normally odorless but may have faint "earth" odor

Odor threshold: Not Available

pH (in water): 10 to 12.5

Melting/freezing point: Not Applicable

Boiling point: $> 1000^{\circ}$ C





Flash point: Not Applicable

Evaporation rate: Not Available

Flammability: Non-flammable

Flammability limits: Not Applicable

Explosive limits: Not Applicable

Vapor pressure: Not Available

Vapor density: Not Available

Relative density: 2.6 - 2.8 (water = 1.0)

Solubility: 2-20% (in water)

Partition coefficient: Not Available

<u>Auto-ignition temp:</u> Not Applicable

Decomposition temp: > 1000°C

Viscosity: Varies with temperature

SECTION 10: STABILITY AND REACTIVITY

Reactivity: Reacts with water to form calcium hydroxide producing a slight

release in heat. Heat release is dependent upon the amount of

calcium oxide present in the S-Sorb III.

Dissolving S-Sorb III in hydrofluoric acid will produce silicon

tetrafluoride gas which is corrosive.

S-Sorb III is primarily a byproduct of production of Portland cement;

as such it has weak cementitious properties. It will form a weak

solid mass if the correct amount of water is added.

<u>Chemical stability:</u> Stable under normal pressure and temperature

Possibility of Hazardous Reactions: None known

Conditions to Avoid (Stability): Avoid contact with incompatible materials

Incompatible Materials: S-Sorb III is alkaline and is incompatible with acids,

ammonium salts, and aluminum metal.

Hazardous Decomposition Products: None known





SECTION 11: TOXICOLOGICAL INFORMATION

Acute Toxicity:

Not Available for S-Sorb III. Toxicity for major constituents is as follows:

Calcium carbonate	
LD50 Acute Oral Toxicity – rat	6,450 mg/kg
LD50 Acute Dermal Toxicity	Not available
LC50 Inhalation Toxicity	Not available
Calcium hydroxide	
LD50 Acute Oral Toxicity – mouse	7,300 mg/kg
LD50 Acute Dermal Toxicity	Not available
LC50 Inhalation Toxicity	Not available
Calcium oxide	
LD50 Acute Oral / Dermal Toxicity	Not available
LC50 Inhalation Toxicity	Not available
Aluminum oxide	
LD50 Acute Oral / Dermal Toxicity	Not available
LC50 Inhalation Toxicity	Not available
Iron oxide	
LD50 Acute Oral Toxicity – rat	4,068 mg/kg
LD50 Acute Dermal Toxicity – rabbit	2008 mg/kg
LC50 Inhalation Toxicity – rat	>203 mg/l
Magnesium oxide	
LD50 Acute Oral Toxicity – rat	4,068 mg/kg
LD50 Acute Dermal Toxicity – rabbit	2008 mg/kg
LC50 Inhalation Toxicity – rat	>203 mg/l
Calcium sulfate	
LD50 Acute Oral / Dermal	Not available
LC50 Inhalation Toxicity	Not available





Serious Eye Damage / Irritation:

Causes serious eve irritation.

Prolonged exposure to S-Sorb III dust is corrosive to the eyes and may cause burns or external ulcers. Prolonged contact may cause conjunctivitis.

Skin Corrosion / Irritation:

Causes slight skin irritation.

Prolonged exposure to wet S-Sorb III is corrosive to the skin. The extent of damage depends on duration of contact. Chronic dermatitis may follow repeated contact at elevated concentrations.

Respiratory or Skin Sensitization:

Not classified

Germ Cell Mutagenicity:

Not classified

Carcinogenicity:

No component of this product is present at levels greater than or equal to 0.1% is identified as a known or anticipated carcinogen by the following programs:

NTP: US. National Toxicology Program (NTP) Report on Carcinogens

IARC: US. IARC Monographs on Occupational Exposures to Chemical Agents **OSHASP:** US. OSHA Specifically Regulated Substances (29 CFR 1910.1001-1050)

ACGIH: US. ACGIH Threshold Limit Values

Crystalline Silica: S-Sorb III is a manufactured product which is made up of a mixture of calcium compounds which have been processed by calcining, therefore the silica contained in the mixture is contained in oxide compounds with other constituents. Some S-Sorb III is produced with mined minerals to supplement the processed minerals. This mined material may contain trace amounts of crystalline silica.

Reproductive Toxicity:

Not classified

Specific Target Organ Toxicity (single exposure):

Not classified

Specific Target Organ Toxicity (repeated exposure):

Not classified

Symptoms/Injuries after Inhalation:

Inhalation of this material may be corrosive to the respiratory system. Inhalation of low concentrations may cause sore throat, coughing, choking, difficulty in breathing, and symptoms of headache. Chronic exposure may lead to bronchial irritation with chronic cough.

Symptoms/Injuries after Eye Contact:

Causes eye irritation.

Symptoms/Injuries after Ingestion:

Prolonged exposure to elevated concentrations of this material may be corrosive to the digestive tract.





Conditions Aggravated By Exposure:

Respiratory Disorders; Dermatitis or other skin disorders

SECTION 12: ECOLOGICAL INFORMATION

Ecotoxicity

No data available

Persistence and degradability

No data available

Bioaccumulative potential

No data available

Mobility in the Soil

No data available

Other Adverse Effects

No ecological information or effects are known at this time.

SECTION 13: DISPOSAL CONSIDERATIONS

Dispose in accordance with local, state and federal requirements.

RCRA Information: This material, if discarded as produced, is not a RCRA "listed" hazardous waste. Use which results in chemical or physical change or contamination may subject it to regulation as a hazardous waste. It is the responsibility of the generator to fully characterize for toxicity and other RCRA parameters prior to disposal (40 CFR 261).

SECTION 14: TRANSPORTATION INFORMATION

UN No.: Not a UN listed material

UN Proper Shipping Name: Not Applicable

DOT No.: Not a DOT controlled material (United States)

<u>Hazard Class:</u> Not Applicable

<u>Hazard Labels:</u> Not Applicable

<u>Packaging Group:</u> Not Applicable

DOT Special Provisions: Not Applicable





DOT Packaging Exceptions: Not Applicable

DOT Packaging Non Bulk: Not Applicable

DOT Packaging Bulk: Not Applicable

Additional Information

Emergency Response Guide (ERG): Not Applicable

Other Information: None

Transport by Sea

DOT Vessel Stowage Location: Not Applicable

MFAG-No.: Not Applicable

Transport by Air

DOT Quantity Limit – Passenger Aircraft: Not Applicable

DOT Quantity Limit - Cargo Only Aircraft: Not Applicable

SECTION 15: REGULATORY INFORMATION

U.S. Regulatory Information:

Stratospheric Ozone Depletion Statement:

This product neither contains nor is directly manufactured with any controlled ozone depleting substances, Class 1 and 11.

SARA Hazard Classes:

SARA Title III Section 313 Toxic Release reporting: This product is not listed or subject to the release reporting requirements of Section 313.

RCRA Information:

This material, if discarded as produced, is not a RCRA "listed" hazardous waste. Use which results in chemical or physical change or contamination may subject it to regulation as a hazardous waste. It is the responsibility of the generator to fully characterize for toxicity and other RCRA parameters prior to disposal (40 CFR 261).






Canadian Regulatory Information:

Not controlled under WHMIS (Canada)

NFPA



HEALTH
FLAMMABILITY
REACTIVITY
PERSONAL PROTECTION



WHMIS

SECTION 16: OTHER INFORMATION

This revision is written to bring previous MSDS into conformance with format and information requirements of the Globally Harmonized System of Classification and Labelling of Chemicals (GHS). As such this sheet is now identified as an SDS (Safety Data Sheet).

General Disclaimer:

The information provided in this SDS is correct to the best of our knowledge, information, and belief at the date of publication. The information given is designed as a guide for safe handling, use, processing, storage, transportation, disposal, and release and is not to be considered warranty or quality specification. The information relates only to the specific material designated and may not be valid for such material used in combination with any other material or in any process, unless specified in the text.

Commercial Disclaimer

SELLER MAKES NO WARRANTY. EXPRESSED OR IMPLIED, CONCERNING THE PRODUCT OR THE MERCHANTABILITY OR FITNESS THERE OF FOR ANY PURPOSE OR CONCERNING THE ACCURACY OF ANY INFORMATION PROVIDED BY CHEM-MOD LLC.

Attachment I

Emission Units Table

(includes all emission units and air pollution control devices that will be part of this permit application review, regardless of permitting status)

Emission Unit ID ¹	Emission Point ID ²	Emission Unit Description	Year Installed/ Modified	Design Capacity	Type ³ and Date of Change	Control Device ⁴
RC UNIT 3600	Fugitive	Truck unload to MerSorb 6150 gal storage tank	2015	6150 gal	New	Full Enclosure
RC UNITS 3610,3620	Fugitive	MerSorb transfer pumps (2 hp each) from 6150 gal storage tank to 405 gal day storage tank.	2015	50 gal/min	New	Full Enclosure
RC UNIT 3630	Fugitive	MerSorb 405 gal day storage tank	2015	405 gal	New	Full Enclosure
RC UNITS 3650, 3655	Fugitive	MerSorb feed pumps (2 hp each) from day storage tank to existing conveyors C-5A/B for application to coal.	2015	25 gal/hr	New	Full Enclosure
RC UNIT 8200	1E	Truck unload to S-Sorb 218 ton storage silo	2015	218 ton	New	Bin Vent 8230
RC UNIT 8300	2E	Truck unload to S-Sorb 218 ton storage silo	2015	218 ton	New	Bin Vent 8330
RC UNITS 8100, 8210, 8310	Fugitive	S-Sorb transfer blower (200 hp) and rotary vane feeders (2hp each) for transfer from S-Sorb 218 ton storage silos to S-Sorb 25 ton day bin.	2015	1200 acfm 40 ton/hr	New	Full Enclosure
RC UNIT 3200	3E	S-Sorb 25 ton day bin	2015	25 ton	New	Bin Vent 3240
RC UNIT 3210	Fugitive	S-Sorb rotary vane feeder (2 hp) to screw conveyors.	2015	4 ton/hr	New	Full Enclosure
RC UNIT 3250	Fugitive	S-Sorb flop gate to screw conveyors	2015	4 ton/hr	New	Full Enclosure
RC UNIT 3220	Fugitive	Mitagent and S-Sorb screw conveyor (10 hp) to existing conveyor C-5A for application to coal.	2015	2,5 ton/hr	New	Full Enclosure
RC UNIT 3300	4E	Truck unload to Mitagent 50 ton feed silo	2015	50 ton	New	Bin Vent 3340
RC UNIT 3310	Fugitive	Mitagent rotary vane feeder (2 hp) to screw conveyor.	2015	1 ton/hr	New	Full Enclosure

Emission Units Table
03/2007

RC UNIT 3350	Fugitive	Mitagent Flop Gate to screw conveyors.	2015 1 ton/hr		New	Full Enclosure
RC UNIT 3320	Fugitive	Mitagent and S-Sorb screw conveyor (10 hp) to existing conveyor C-5B for application to coal.	2015	2.5 ton/hr	New	Full Enclosure
RC UNIT 2010	Fugitive	Transfer Point A, Flop Gate between existing conveyors C-5A and C-6A.	2015	750 tons/hr	New	Full Enclosure
RC UNIT 2020	Fugitive	Transfer Point B, Flop Gate between existing conveyors C-5B and C-6B.	2015	750 tons/hr	New	Full Enclosure
RC UNIT 3100	Fugitive	Twin screw pug mill mixer in transfer tower between existing conveyors C-5A/B and C-6A/B.	2015	1500 tons/hr	New	Full Enclosure
RC UNIT 3110	Fugitive	Transfer Point C, Flop Gate between pug mill mixer outlet and existing conveyor C-6A.	2015	1500 tons/hr	New	Full Enclosure
RC UNIT 3110	Fugitive	Transfer Point D, Flop Gate between pug mill mixer outlet and existing conveyor C-6B.	2015	1500 tons/hr	New	Full Enclosure

¹ For Emission Units (or <u>S</u>ources) use the following numbering system:1S, 2S, 3S,... or other appropriate designation. ² For <u>E</u>mission Points use the following numbering system:1E, 2E, 3E, ... or other appropriate designation. ³ New, modification, removal ⁴ For <u>C</u>ontrol Devices use the following numbering system: 1C, 2C, 3C,... or other appropriate designation.

Attachment J EMISSION POINTS DATA SUMMARY SHEET

							Table 1	1: Emissions [Data						
Emission Point ID No. (Must match Emission Units Table & Plot Plan)	Emission Point Type ¹	Point Vented		Control Device Er (Must match		Emiss (che	Fime for ion Unit emical ses only)	All Regulated Pollutants - Chemical Name/CAS ³ (Speciate VOCs & HAPS)	Maximum Potential Uncontrolled Emissions ⁴		Maximum Potential Controlled Emissions ⁵		Emission Form or Phase (At exit conditions, Solid, Liquid or	Est. Method Used ⁶	Emission Concentration ⁷ (ppmv or mg/m ⁴)
		ID No.	Source	ID No.	Device Type	Short Term ²	Max (hr/yr)		lb/hr	ton/yr	lb/hr	ton/yr	Gas/Vapor)		
1E	Downwa rd vent	UNIT 8200	S-Sorb 218 ton storage silo	Bin Vent 8230	Passive Bin Vent C&W Manufac turing LPR-8-S		299	PM/PM10	16	1.55	1.6E-3	1.55E-4	Gas/vapor	EE	2.5E-4 gr/ft ³
2E	Downwa rd vent	UNIT 8300	S-Sorb 218 ton storage silo	Bin Vent 8330	Passive Bin Vent C&W Manufac turing LPR-8-S		299	PM/PM10	16	1.55	1.6E-3	1.55E-4	Gas/vapor	EE	2.5E-4 gr/ft ³
3E	Downwa rd vent	UNIT 3200	S-Sorb 25 ton day bin	Bin Vent 3240	Passive Bin Vent MAC 39AVS C25		180	PM/PM10	25.7	2.97	2.1E-2	2.38E-3	Gas/vapor	EE	2.0E-3 gr/ft ³

4E	Downwa rd vent	UNIT 3300	Mitage nt 50 ton feed silo	Bin Vent 3340	Passive Bin Vent C&W Manufac turing	96	PM/PM10	193	9.30	1.9E-2	9.30E-4	Gas/vapor	EE	3.0E-3 gr/ft ³
					LPR-8-S									

The EMISSION POINTS DATA SUMMARY SHEET provides a summation of emissions by emission unit. Note that uncaptured process emission unit emissions are not typically considered to be fugitive and must be accounted for on the appropriate EMISSIONS UNIT DATA SHEET and on the EMISSION POINTS DATA SUMMARY SHEET. Please note that total emissions from the source are equal to all vented emissions, all fugitive emissions, plus all other emissions (e.g. uncaptured emissions). Please complete the FUGITIVE EMISSIONS DATA SUMMARY SHEET for fugitive emission activities.

Attachment J EMISSION POINTS DATA SUMMARY SHEET

	Table 2: Release Parameter Data								
Emission	Inner		Exit Gas		Emission Point El	evation (ft)	UTM Coordinates (km)		
Point ID No. (Must match Emission Units Table)	Diameter (ft.)	Temp. (°F)	Volumetric Flow ¹ (acfm) at operating conditions	Velocity (fps)	Ground Level (Height above mean sea level)	Stack Height ² (Release height of emissions above ground level)	Northing	Easting	
1E	0.814	Ambient	750	24.04	634	95	4357.00	489.0	
2E	0.814	Ambient	750	24.04	634	95	4357.00	489.0	
3E	0.837	Ambient	1200	36.67	634	40	4357.00	489.0	

¹ Please add descriptors such as upward vertical stack, downward vertical stack, horizontal stack, relief vent, rain cap, etc.

² Indicate by "C" if venting is continuous. Otherwise, specify the average short-term venting rate with units, for intermittent venting (ie., 15 min/hr). Indicate as many rates as needed to clarify frequency of venting (e.g., 5 min/day, 2 days/wk).

³ List all regulated air pollutants. Speciate VOCs, including all HAPs. Follow chemical name with Chemical Abstracts Service (CAS) number. **LIST** Acids, CO, CS₂, VOCs, H₂S, Inorganics, Lead, Organics, O₃, NO, NO₂, SO₂, SO₃, all applicable Greenhouse Gases (including CO₂ and methane), etc. **DO NOT LIST** H₂O, N₂, O₂, and Noble Gases.

⁴ Give maximum potential emission rate with no control equipment operating. If emissions occur for less than 1 hr, then record emissions per batch in minutes (e.g. 5 lb VOC/20 minute batch).

⁵ Give maximum potential emission rate with proposed control equipment operating. If emissions occur for less than 1 hr, then record emissions per batch in minutes (e.g. 5 lb VOC/20 minute batch).

⁶ Indicate method used to determine emission rate as follows: MB = material balance; ST = stack test (give date of test); EE = engineering estimate; O = other (specify).

Provide for all pollutant emissions. Typically, the units of parts per million by volume (ppmv) are used. If the emission is a mineral acid (sulfuric, nitric, hydrochloric or phosphoric) use units of milligram per dry cubic meter (mg/m³) at standard conditions (68 °F and 29.92 inches Hg) (see 45CSR7). If the pollutant is SO₂, use units of ppmv (See 45CSR10).

4E	0.814	Ambient	750	24.04	634	36	4357.00	489.0

¹ Give at operating conditions. Include inerts. ² Release height of emissions above ground level.

Attachment K

FUGITIVE EMISSIONS DATA SUMMARY SHEET

The FUGITIVE EMISSIONS SUMMARY SHEET provides a summation of fugitive emissions. Fugitive emissions are those emissions which could not reasonably pass through a stack, chimney, vent or other functionally equivalent opening. Note that uncaptured process emissions are not typically considered to be fugitive, and must be accounted for on the appropriate EMISSIONS UNIT DATA SHEET and on the EMISSION POINTS DATA SUMMARY SHEET.

Please note that total emissions from the source are equal to all vented emissions, all fugitive emissions, plus all other emissions (e.g. uncaptured emissions).

	APPLICATION FORMS CHECKLIST - FUGITIVE EMISSIONS
1.)	Will there be haul road activities?
	☐ If YES, then complete the HAUL ROAD EMISSIONS UNIT DATA SHEET.
2.)	Will there be Storage Piles?
	☐ Yes
	$\ \ \ \ \ \ \ \ \ \ \ \ \ \ \ \ \ \ \ $
3.)	Will there be Liquid Loading/Unloading Operations?
	$\ \square$ If YES, complete the BULK LIQUID TRANSFER OPERATIONS EMISSIONS UNIT DATA SHEET.
4.)	Will there be emissions of air pollutants from Wastewater Treatment Evaporation?
	☐ Yes
	☐ If YES, complete the GENERAL EMISSIONS UNIT DATA SHEET.
5.)	Will there be Equipment Leaks (e.g. leaks from pumps, compressors, in-line process valves, pressure relief devices, open-ended valves, sampling connections, flanges, agitators, cooling towers, etc.)?
	☐ Yes
	☐ If YES, complete the LEAK SOURCE DATA SHEET section of the CHEMICAL PROCESSES EMISSIONS UNIT DATA SHEET.
6.)	Will there be General Clean-up VOC Operations?
	☐ Yes
	☐ If YES, complete the GENERAL EMISSIONS UNIT DATA SHEET.
7.)	Will there be any other activities that generate fugitive emissions?
	$\ \ \ \ \ \ \ \ \ \ \ \ \ \ \ \ \ \ \ $
	$\ \square$ If YES, complete the GENERAL EMISSIONS UNIT DATA SHEET or the most appropriate form.
	ou answered "NO" to all of the items above, it is not necessary to complete the following table, "Fugitive Emissions mmary."

Page 1 of 2 Revision 2/11

FUGITIVE EMISSIONS SUMMARY	All Regulated Pollutants - Chemical Name/CAS 1	Maximum Potential Uncontrolled Emissions ²		Maximum Potential Controlled Emissions ³		Est. Method	
		lb/hr	ton/yr	lb/hr	ton/yr	Used ⁴	
Haul Road/Road Dust Emissions	PM	0.23	0.33	0.045	0.066	EE	
Paved Haul Roads	PM10	0.045	0.066	0.009	0.013	EE	
Unpaved Haul Roads	N/A						
Storage Pile Emissions	N/A						
Loading/Unloading Operations	N/A						
Wastewater Treatment Evaporation & Operations	N/A						
Equipment Leaks	N/A	Does not apply		Does not apply			
General Clean-up VOC Emissions	N/A						
Other	N/A						

¹ List all regulated air pollutants. Speciate VOCs, including all HAPs. Follow chemical name with Chemical Abstracts Service (CAS) number. LIST Acids, CO, CS₂, VOCs, H₂S, Inorganics, Lead, Organics, O₃, NO, NO₂, SO₂, SO₃, all applicable Greenhouse Gases (including CO₂ and methane), etc. DO NOT LIST H₂, H₂O, N₂, O₂, and Noble Gases.

Page 2 of 2 Revision 2/11

² Give rate with no control equipment operating. If emissions occur for less than 1 hr, then record emissions per batch in minutes (e.g. 5 lb VOC/20 minute batch).

³ Give rate with proposed control equipment operating. If emissions occur for less than 1 hr, then record emissions per batch in minutes (e.g. 5 lb VOC/20 minute batch).

⁴ Indicate method used to determine emission rate as follows: MB = material balance; ST = stack test (give date of test); EE = engineering estimate; O = other (specify).

Attachment L Haul Road Fugitive Emissions Estimates

Fugitive Dust Emissions Estimates Refined Coal System Pleasants Power Station

Truck Traffic Summary

- 654 trucks maximum per year for sorbent application on coal at Conveyors C5A and C5B

UNIT 1 and 2	# of Trucks per year	
MerSorb	26	On-site One Way Travel:
S-Sorb	502	about 0.28 miles
Mitagent	126	
Total	654	

Assumes

3,200 gallons/truck (liquid MerSorb)

25 Tons/truck (solid S-Sorb and Mitagent)

Max. coal feed rate of 1500 TPH

Design Application rates of MerSorb (0.0120%), S-Sorb (0.2640%), and Mitagent (0.0660%)

Total Vehicle Miles Traveled:

Paved roadway from main gate to silo area: $(0.28 \text{ miles}) \times (2 \text{ trips}) \times (654 \text{ trucks}) = 366 \text{ miles}$ Total VMT = 366 miles

Emission Factor Calculations:

EPA AP-42 Chapter 13 for Paved Roads (Section 13.2.1.3)

$$EF = k x (sL)^{0.91} x (W)^{1.02}$$

Where: k = 0.011 lb/VMT (TSP)

k = 0.0022 lb/VMT (PM10)

sL = silt loading (municipal solid waste landfill) = 7.4 g/m²

W = vehicle weight = 25 tons

$$EF(PM) = (0.011) \times (7.4)^{0.91} \times (25)^{1.02} = (0.011) \times (6.18) \times (26.66) =$$
 1.81 lb/VMT

$$EF(PM10) = (0.0022) \times (7.4)^{0.91} \times (25)^{1.02} = (0.0022) \times (6.18) \times (26.66) =$$
0.362 lb/VMT

Emissions Estimate:

(Assume truck travel operations for 8 hrs/day, 365 days/yr for lb/hr estimates)

PM PTE =
$$(1.81 \text{ lb/VMT}) \times (366 \text{ VMT}) = 662.46 \text{ pounds} = (0.33 \text{ ton/yr}) \times (2000 \text{ lb/ton}) / (2920 \text{ hr}) = 0.23 \text{ lb/hr}$$

PM10 PTE =
$$(0.362 \text{ lb/VMT}) \times (366 \text{ VMT}) = 132.49 \text{ pounds} =$$

 $(0.066 \text{ tons}) \times (2000 \text{ lb/ton}) / (2920 \text{ hr}) =$

$$0.066 \text{ ton/yr}$$

$$0.045 \text{ lb/hr}$$

Assume control efficiency of 80% for water spray dust suppression on paved roadways.

PM PTE Controlled =
$$0.33 \text{ ton/yr } x (1-0.80) = 0.066 \text{ ton/yr}$$

 $0.23 \text{ lb/hr } x (1-0.80) = 0.046 \text{ lb/hr}$

PM10 PTE Controlled =
$$0.066 \text{ ton/yr } x (1-0.80) =$$
 0.013 ton/yr $0.045 \text{ lb/hr } x (1-0.80) =$ **0.009 lb/hr**

Attachment M Air Pollution Control Device Sheets

O Collectors

Round Silo Dust Collectors

General Information

STEEL

GENERATION 2.0

C&W's "O Collectors" (Round Silo Dust Collectors) offer you Pulse-Jet technology and our cartridge filters to provide an efficient yet inexpensive solution for dust control. These collectors are compact and user-friendly with a low-profile and POP in-out filter media exchange, with no tools or need to remove blow pipes. They can also expand to higher capacities without having to replace the units.

Options

- Automatic On/Off Flow Switch
- Minihelic Gauge
- Special Adaptable Mounting Flange
- Air Tank Auto-Drain
- Silo Anti-Overfill System
- Pressure Relief Valves and Bin Indicators





Specs

*Includes Mounting Flange

change CFM recommended

Specifications	LPR-4-S	LPR-6-S	LPR-8-S
Total Filtration Area (sq. ft.)	178	267	356
Number of Cartridges	4	6	8
Cartridge Size	8" x 39"	8" x 39"	8" x 39"
Overall Height - Steel*	72"	72"	72"
Flange Diameter	44" o.d.	44" o.d.	44" o.d.
Approx. Weight (lbs.) - Steel *	670	695	720
Compressed Air Required	3	3	3
CFM Recommended**	1,170	1,760	2,340
Min. Design Efficiency***	99.99%	99.99%	99.99%
Cleaning Mechanism	Pulse Jet	Pulse Jet	Pulse Jet

***Using Standard Test Conditions

** CFM shown for typical application. Unique application may

C&W Manufacturing and Sales Co. 1-800-880-DUST www.cwmfg.com





C&W Manufacturing & Sales Co. P.O. Box 908 • Crowley, TX 76036 817.783.5000 tel • 817.783.2353 fax info@cwmfg.com • www.cwmfg.com

Air Permit Work Sheet for C&W Dust Collector

Dust Collector Model No.	CP-LPR-8-S		1	
Type of Collector	SILO			
Cleaning Mechanism	pulse jet w/ adjust	pulse jet w/ adjustable timer		
Fan Included	n			
Fan Power	na	hp	1	
Collector Flow Rate-max rating	2,340	acfm	1	
Filter Material	Spun Bond polyes	ter	1	
Filter Efficiency	99.99		1	
Filter Media Max Pressure Drop	12	in h2o	1	
Total Area of Filter Media	356	sqft		
Nominal Filter Diameter	8	in		
Nominal Filter Length	3.25	ft]	
Quantity of Filters	8			
Number of Compartments	1			
Number of Filters per Compartment	8			
Filtering Velocity	2.11	acfm/ft2 of cloth		
Application Flow Rate	750	acfm		
Type of Particulate Controlled	IRON OXII	IRON OXIDE POWDER		
Name of Source(s) or Equipment being Controlled	SILO		<u>]</u>	
	inlet		outlet	
Particulate Grain Loading	3.00E+01	grains/scf	3.00E-03	grains/scf
Outlet Area	0.52	ft2	_	
Outlet Velocity	24.04	ft/s	1	
			_	

C&W Manufacturing & Sales Co. P.O. Box 908 • Crowley, TX 76036 817.783.5000 tel • 817.783.2353 fax info@cwmfg.com • www.cwmfg.com

Air Permit Work Sheet for C&W Dust Collector

Dust Collector Model No.	CP-LPR-8-S			
Type of Collector	SILO		1	
Cleaning Mechanism	pulse jet w/ adju	ustable timer	1	
Fan Included	n		1	
Fan Power	na	hp	1	
Collector Flow Rate-max rating	2,340	acfm		
Filter Material	Spun Bond poly	ester/		
Filter Efficiency	99.99			
Filter Media Max Pressure Drop	12	in h2o		
Total Area of Filter Media	356	sqft		
Nominal Filter Diameter	8	in		
Nominal Filter Length	3.25	ft	1	
Quantity of Filters	8			
Number of Compartments	1		1	
Number of Filters per Compartment	8		1	
Filtering Velocity	2.11	acfm / ft2 of		
Application Flow Rate	750	acfm	1	
Type of Particulate Controlled	LIME &CEMEN	T KILN DUST	1	
Name of Source(s) or Equipment being Controlled	SILO		1	
	inlet		outlet	
Particulate Grain Loading	2.5E+00	grains / scf	2.50E-04	grains / scf
Outlet Area	0.52	ft2		
Outlet Velocity	24.04	ft/s]	

MAC Equipment Inc. P.O. Box 205 • Sabetha, KS 66534

888.821.2476 sales • 877.821.7378 service • www.macequipment.com

Air Permit Work Sheet for MAC AVSC Dust Collector

Dust Collector Model No.	39AVSC25			
Type of Collector	SILO			
Cleaning Mechanism	pulse jet w/ ad	pulse jet w/ adjustable timer		
Fan Included	No			
Fan Power	n/a	hp		
Collector Flow Rate-max rating	2,500	acfm		
Filter Material	Spun Bond po	lyester		
Filter Efficiency	99.92			
Filter Media Max Pressure Drop	8	in H ₂ O		
Total Area of Filter Media	900	sqft		
Nominal Filter Diameter	6	in		
Nominal Filter Length	3.25	ft		
Quantity of Filters	25			
Number of Compartments	1			
Number of Filters per Compartment	25			
Filtering Velocity	1.33	acfm / ft2 of		
Application Flow Rate	1200	acfm		
Type of Particulate Controlled	LIME &CEME	NT KILN DUST		
Name of Source(s) or Equipment being Controlled	SILO			
	inlet		outlet	
Particulate Grain Loading	2.5E+00	grains / scf	2.00E-03	grains / so
Outlet Area	0.55	ft2		
Outlet Velocity	36.67	ft / s		

EXAMPLE LEGAL ADVERTISEMENT

Publication of a proper Class I legal advertisement is a requirement of the application process. In the event the applicant's legal advertisement fails to follow the requirements of 45CSR 13 (45-13-8) or the requirements of Chapter 59, Article 3, of the West Virginia Code, the application will be considered incomplete and no further review of the application will occur.

The applicant, utilizing the format for the Class I legal advertisement appearing below, shall cause such legal advertisement to appear a minimum of one (1) day in the newspaper most commonly read in the area where the facility exists or will be constructed. The notice must be published no earlier than five (5) working days of receipt by this office of your application. The original affidavit of publication must be received by this office no later than the last day of the public comment period.

The advertisement shall contain, at a minimum, the name of the applicant, the type and location of the source, the type and amount of air pollutants that will be discharged, the nature of the permit being sought, the proposed start-up date for the source and a contact telephone number for more information.

The location of the source should be as specific as possible starting with: 1.) the street address of the source; 2.) the nearest street or road; 3.) the nearest town or unincorporated area, 4.) the county, and 5.) latitude and longitude coordinates.

Types and amounts of pollutants discharged must include all regulated pollutants (PM, PM₁₀, VOC, SO₂, Xylene, etc.) and their potential to emit or the permit level being sought in units of tons per year (including fugitive emissions).

In the event the 30th day is a Saturday, Sunday, or legal holiday, the comment period will be extended until 5:00 p.m. on the following regularly scheduled business day.

AIR QUALITY PERMIT NOTICE Notice of Application

Notice is given that Allegheny Energy Supply Company LLC has applied to the West Virginia Department of Environmental Protection, Division of Air Quality, for an NSR Class II Administrative Update and Title V Administrative Amendment for a Refined Coal System for pollution control located at Pleasants Power Station on #1 Power Station Boulevard in Willow Island, Pleasants County, West Virginia. The latitude and longitude coordinates are: UTM Northing (KM): 4357.00, UTM Easting (KM): 489.0, UTM Zone: 17

The applicant estimates the increased potential to discharge the following Regulated Air Pollutants will be: PM 0.07 ton/yr, PM10 0.017 ton/yr.

Startup of operation is planned to begin on or about the 16th day of November, 2015. Written comments will be received by the West Virginia Department of Environmental Protection, Division of Air Quality, 601 57th Street, SE, Charleston, WV 25304, for at least 30 calendar days from the date of publication of this notice.

Any questions regarding this permit application should be directed to the DAQ at (304) 926-0499, extension 1250, during normal business hours. Dated this the **22nd** day of **June**, **2015**.

By: Allegheny Energy Supply Company LLC
Mark J. Valach
Director, Pleasants Plant
#1 Power Station Boulevard
Willow Island, WV 26134-9714

Attachment S

Title V Permit Revision Information

1. New Applicable Requirements Summary			
Mark all applicable requirements associated with the changes involved with this permit revision:			
□ SIP	☐ FIP		
Minor source NSR (45CSR13)	☐ PSD (45CSR14)		
☐ NESHAP (45CSR15)	Nonattainment NSR (45CSR19)		
Section 111 NSPS (Subpart(s))	Section 112(d) MACT standards (Subpart(s))		
Section 112(g) Case-by-case MACT	☐ 112(r) RMP		
Section 112(i) Early reduction of HAP	Consumer/commercial prod. reqts., section 183(e)		
Section 129 Standards/Reqts.	Stratospheric ozone (Title VI)		
Tank vessel reqt., section 183(f)	Emissions cap 45CSR§30-2.6.1		
NAAQS, increments or visibility (temp. sources)	☐ 45CSR27 State enforceable only rule		
45CSR4 State enforceable only rule	Acid Rain (Title IV, 45CSR33)		
☐ Emissions Trading and Banking (45CSR28)	Compliance Assurance Monitoring (40CFR64) (1)		
□ NO _x Budget Trading Program Non-EGUs (45CSR1)	□ NO _x Budget Trading Program EGUs (45CSR26)		
(1) If this box is checked, please include Compliance Assu : Specific Emission Unit (PSEU) (See Attachment H to Title explain why Compliance Assurance Monitoring is not ap	V Application). If this box is not checked, please		
2. Non Applicability Determinations			
List all requirements, which the source has determined permit shield is requested. The listing shall also include N/A			
14/11			
Permit Shield Requested (not applicable to Mind	or Modifications)		

All of the required forms and additional information can be found under the Permitting Section of DAQ 's website, or requested by phone.				
3. Suggested Title V Draft Permit L	anguage			
revision? Yes No If Yes Also, please provide Suggested (including all applicable requirer	es, describe the char Fitle V Draft Perments associated w	nges below mit languarith the pe	sion outside of the scope of the NSR Permit v. age for the proposed Title V Permit revision rmit revision and any associated monitoring up pages of current Title V Permit. Please	
	mit or Consent Ord	der numbe	r, condition number and/or rule citation (e.g.	
The Title V language will be det Administrative Update are dete		terms and	l conditions for the Reg 13 Class II	
4. Active NSR Permits/Permit Dete	rminations/Conse	nt Orders	Associated With This Permit Revision	
Permit or Consent Order Number	1	Date of Issuance Permit/Consent Order Condition Number		
Title V R30-R30-07300005-2013	10/17/2013			
R13-3082	09/09/2013			
	/ /			
5 Inactive NCD Domnite/Obselete F	Donnit on Consont	Ondona C	onditions Associated With This Revision	
	<u> </u>			
Permit or Consent Order Number	Date of Issua	ance	Permit/Consent Order Condition Number	
	MM/DD/YYYY			
	/ /			
	/ /			
6. Change in Potential Emissions				
Pollutant		Change in Potential Emissions (+ or -), TPY		
PM		+0.007 TPY		
PM10			PPY	

All of the required forms and addition	al information can be found t	under the Permitting Section of L	0AQ's website, or requested by phono

7.	Certifi	cation For Use Of Minor Modification Procedures (Required Only for Minor Modification
	Reques	ts)
Note	C	This certification must be signed by a responsible official. Applications without a signed certification will be returned as incomplete. The criteria for allowing the use of Minor Modification Procedures are as follows:
	i. ii. iii. iv.	Proposed changes do not violate any applicable requirement; Proposed changes do not involve significant changes to existing monitoring, reporting, or recordkeeping requirements in the permit; Proposed changes do not require or change a case-by-case determination of an emission limitation or other standard, or a source-specific determination for temporary sources of ambient air quality impacts, or a visibility increment analysis; Proposed changes do not seek to establish or change a permit term or condition for which there is no underlying applicable requirement and which permit or condition has been used to avoid an applicable requirement to which the source would otherwise be subject (synthetic minor). Such terms and conditions include, but are not limited to a federally enforceable emissions cap used to avoid classification as a modification under any provision of Title I or any alternative emissions limit approved pursuant to regulations promulgated under § 112(j)(5) of the Clean Air Act; Proposed changes do not involve preconstruction review under Title I of the Clean Air Act or 45CSR14 and 45CSR19;
process perment process the State of Market Purce of Market Pu	cedures in the mits, emits, emits, emits, emited and the cedures a State Imprating personal suant to Ainor pe	Proposed changes are not required under any rule of the Director to be processed as a significant modification; ding subparagraph 45CSR§30-6.5.a.1.A. (items i through vi above), minor permit modification may be used for permit modifications involving the use of economic incentives, marketable ssions trading, and other similar approaches, to the extent that such minor permit modification re explicitly provided for in rules of the Director which are approved by the U.S. EPA as a part of elementation Plan under the Clean Air Act, or which may be otherwise provided for in the Title V rmit issued under 45CSR30. 45CSR§30-6.5.a.2.C., the proposed modification contained herein meets the criteria for use remit modification procedures as set forth in Section 45CSR§30-6.5.a.1.A. The use of Minor ification procedures are hereby requested for processing of this application.
(Signed):	Date:
Named	(typed):	(Please use blue ink) Title:
Note: P	lease cho	eck if the following included (if applicable):
	Compli	ance Assurance Monitoring Form(s)
	Suggest	ted Title V Draft Permit Language
All of the	e required j	forms and additional information can be found under the Permitting Section of DAQ's website, or requested by phone.