



Charleston, West Virginia 25311 304-345-6712 meadhunt.com

Assistant Director for Permitting WVDEP – DAQ 601 57th Street, SE Charleston, WV 25304

> Permit Determination Form – CH301 Sissonville Tower Re: **Ntelos Wireless** Sissonville, WV Project Number: R4022000-160367.01

Dear Assistant Director:

Ntelos Wireless is submitting a Permit Determination Form application for its existing 1 Sissonville tower site (ID#: 039-00631) near Sissonville, Kanawha County, West Virginia. The tower site has a diesel generator enclosed in a shelter, which was permitted under G65-C418. The generator is utilized for reserve power during peak capacity and emergency power losses. It is anticipated that the generator's actual use will be between 52 and 2,000 hours per year depending upon weather conditions and power grid stability. The PTE emissions have been calculated using 8,760 hours/year, which would be only under catastrophic conditions.

Once the emissions levels in this PDF submittal are accepted, Ntelos would like to terminate permit G65-C418.

One hard copy and two disc copies of the Permit Determination Form are enclosed. If you have questions, please contact me at 681-313-4617. Thank you for your attention in this matter.

Very truly yours,

Lusa G. Schuller

Teresa A. Schuller Sr. Environmental Project Manager

Enclosure: one hard copy and two CDs of Permit Determination Form

AIR PERMIT DETERMINATION CH301 SISSONVILLE TOWER Sissonville, Kanawha County, WV



Prepared For: Ntelos 500 Summer Street Charleston, WV 25301

Date: 20 January 2016



Prepared By: Mead & Hunt, Inc 400 Tracy Way, Suite 200 Charleston, West Virginia 25311

| DEPARTMENT OF ENVIRON | WEST VIRGINIA DEPARTMENT OF ENVIRONMENTAL PROTECTION DIVISION OF AIR QUALITY | | T DETERMINATION FORM (PDF) | |
|--|---|--|---|--|
| 601 57 th Stru Charleston, W | eet, SE | FOR AGENCY USE O | NLY: PLANT I.D. # | |
| Phone: (304) www.dep.wv. | | PDF # | PERMIT WRITER: | |
| 1. NAME OF APPLICANT (AS REGISTERE | D WITH THE WV SECRE | TARY OF STATE'S OFFI | CE): | |
| WV Alliance, LC, dba Ntelos | | | | |
| 2. NAME OF FACILITY (IF DIFFERENT FR | OM ABOVE): | | 3. NORTH AMERICAN INDUSTRY | |
| CH301 Sissonville Tower | | | CLASSIFICATION SYSTEM (NAICS) CODE: 36630104 | |
| 4A.MAILING ADDRESS: | | 4B. PHYSICAL ADDR | | |
| 500 Summers Street | | Heizer Creek Road Sigmon WV 25150 | | |
| Charleston, WV 25301 | | Sigman, WV 25159 | | |
| 5A.DIRECTIONS TO FACILIT | Y (PLEASE PROV | IDE MAP AS AT | TACHMENT A): | |
| Goldtown. Turn let onto CR2 Road) and follow for 3.6 mile | 1 for approximatel s. Turn left onto W | ly 1.4 miles. Turn V34 south (South | McLane Pike) for 4.6 miles. Turn | |
| | eft onto CR27 (Heizer Creek Road) for 50 feet. 1-45-21.78). Access begins at the beginning | | - | |
| 5B. NEAREST ROAD: Heizer Creek Road | 5C. NEAREST CITY Sigman | OR TOWN: | 5D. COUNTY: Putnam | |
| 5E. UTM NORTHING (KM): 4270546 | 5F. UTM EASTING (H 434143 | <m):< td=""><td>5G. UTM ZONE: 17S</td></m):<> | 5G. UTM ZONE: 17S | |
| 6A. INDIVIDUAL TO CONTACT IF MORE IN Stacey Dreyer | FORMATION IS REQUI | RED: | 6B. TITLE: Manager RF Performance and Operations | |
| 6C. TELEPHONE: 304-415-6711 | 6D. FAX: | | 6E. E-MAIL: dreyers@nrtelos.com | |
| 7A. DAQ PLANT I.D. NO. (FOR AN EXISTI 079 - 0017 | , | 7B. PLEASE LIST ALL CURRENT 45CSR13, 45CSR14, 45CSR19 AND/OR TITLE V (45CSR30) PERMIT NUMBERS ASSOCIATED WITH THIS PROCESS (FOR AN EXISTING FACILITY ONLY): | | |
| | | G65-C413 | | |
| 7C. IS THIS PDF BEING SUBMITTED AS T | HE RESULT OF AN ENF | ORCEMENT ACTION? | IF YES, PLEASE LIST: NO | |
| 8A. TYPE OF EMISSION SOURCE (CHEC | K ONE): RATIVE UPDATE | 8B. IF ADMINISTRATIVE UPDATE, DOES DAQ HAVE THE APPLICANT'S CONSENT TO UPDATE THE EXISTING PERMIT WITH THE INFORMATION CONTAINED HEREIN? | | |
| | EASE EXPLAIN IN 11B) | | | |
| 9. IS DEMOLITION OR PHYSICAL RENO | | | P 🗆 YES 🛛 NO | |
| 10A. DATE OF ANTICIPATED INSTALLATIC | N OR CHANGE: | 10B. DATE OF ANTICIPATED START-UP: | | |
| 1/4/16 | | | 1/4/16 | |
| 11A. PLEASE PROVIDE A DETAILED PROV POINT AS ATTACHMENT B. Diesel | | | | |
| 11B. PLEASE PROVIDE A DETAILED PROC PDF emission limits. | CESS DESCRIPTION AS | ATTACHMENT C. Ter | minate permit G65-C413 due to | |
| 12. PLEASE PROVIDE MATERIAL SAFET ATTACHMENT D. FOR CHEMICAL PF | | | | |

13A. REGULATED AIR POLLUTANT EMISSIONS:

⇒ FOR A NEW FACILITY, PLEASE PROVIDE PLANT WIDE EMISSIONS BASED ON THE POTENTIAL TO EMIT (PTE) FOR THE FOLLOWING AIR POLLUTANTS INCLUDING ALL PROCESSES.

⇒ FOR AN EXISTING FACILITY, PLEASE PROVIDE THE PROPOSED CHANGE IN EMISSIONS BASED ON THE PTE OF ALL PROCESS CHANGES FOR THE FOLLOWING AIR POLLUTANTS.

PTE FOR A GIVEN POLLUTANT IS TYPICALLY <u>BEFORE AIR POLLUTION CONTROL DEVICES</u> AND IS COLLECTED BASED ON THE MAXIMUM DESIGN CAPACITY OF PROCESS EQUIPMENT.

| POLLUTANT | HOURLY PTE (LB/HR) | YEARLY PTE (TON/YR) (HOURLY PTE MULTIPLIED BY 8760 HR/YR) DIVIDED BY 2000 LB/TON | |
|-------------------------|--------------------|--|--|
| РМ | 0.0097 | 0.042 | |
| PM ₁₀ | 0.073 | 0.031 | |
| VOCs | 0.09 | 0.39 | |
| со | 0.37 | 1.62 | |
| NO _x | 0.23 | 1.01 | |
| SO2 | 0.08 | 0.35 | |
| Pb | | - | |
| HAPs (AGGREGATE AMOUNT) | Formaldehyde 0.04 | Formaldehyde 0.17 | |
| TAPs (INDIVIDUALLY)* | - | - | |
| OTHER (INDIVIDUALLY)* | | | |
| | 155050 | | |

* ATTACH ADDITIONAL PAGES AS NEEDED

13B. PLEASE PROVIDE ALL SUPPORTING CALCULATIONS AS ATTACHMENT E.

CALCULATE AN HOURLY AND YEARLY PTE OF EACH PROCESS EMISSION POINT (SHOWN IN YOUR DETAILED PROCESS FLOW DIAGRAM) FOR ALL AIR POLLUTANTS LISTED ABOVE INCLUDING INDIVIDUAL HAP'S (LISTED IN SECTION 112[b] OF THE 1990 CAAA), TAP'S (LISTED IN 45CSR27), AND OTHER AIR POLLUTANTS (E.G. POLLUTANTS LISTED IN TABLE 45-13A OF 45CSR13, MINERAL ACIDS PER 45CSR7, ETC.).

14. CERTIFICATION OF DATA

I, <u>STACEY DREYER</u> ATTEST THAT ALL THE REPRESENTATIONS CONTAINED IN THIS APPLICATION, OR APPENDED HERETO, ARE TRUE, ACCURATE, AND COMPLETE TO THE BEST OF MY KNOWLEDGE BASED ON INFORMATION AND BELIEF AFTER REASONABLE INQUIRY, AND THAT I AM A **RESPONSIBLE OFFICIAL**** (*PRESIDENT, VICE PRESIDENT, SECRETARY OF TREASURER, GENERAL PARTNER OR SOLE PROPRIETOR*) OF THE APPLICANT.

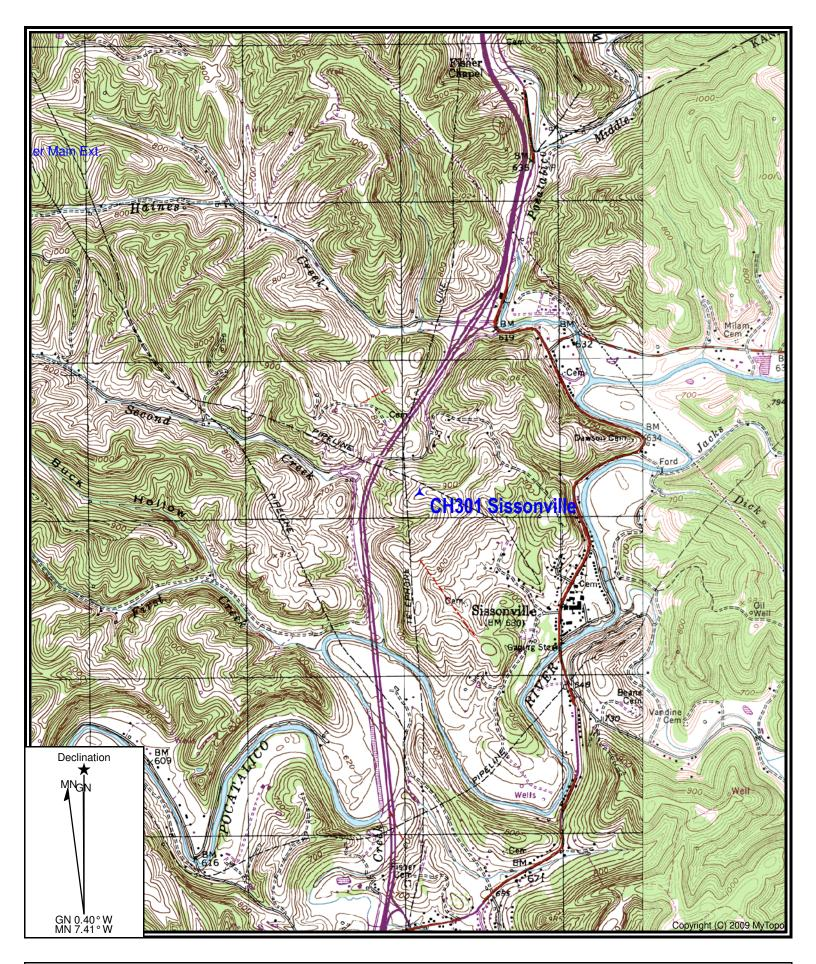
SIGNATURE OF RESPONSIBLE OFFICIAL:

| | ATTACHMENT A | ATTACHMENT B | ATTACHMENT C | ATTACHMENT D | ATTACHMENTE | |
|-----|-------------------------|--------------------------|---------------------------|------------------------|-------------|---|
| NOT | E: PLEASE CHECK ENCLO | DSED ATTACHMENTS: | | | | |
| | ** THE DEFINITION OF TH | HE PHRASE 'RESPONSIBLE (| OFFICIAL' CAN BE FOUND AT | 45CSR13, SECTION 2.23. | | _ |
| | TITLE: Manager R | CF Performance and | d Operations | DATE:/// | 19 12016. | |

RECORDS ON ALL CHANGES ARE REQUIRED TO BE KEPT AND MAINTAINED ON-SITE FOR TWO (2) YEARS. THE PERMIT DETERMINATION FORM WITH THE INSTRUCTIONS CAN BE FOUND ON DAQ'S PERMITTING SECTION WEB SITE:

www.dep.wv.gov/daq

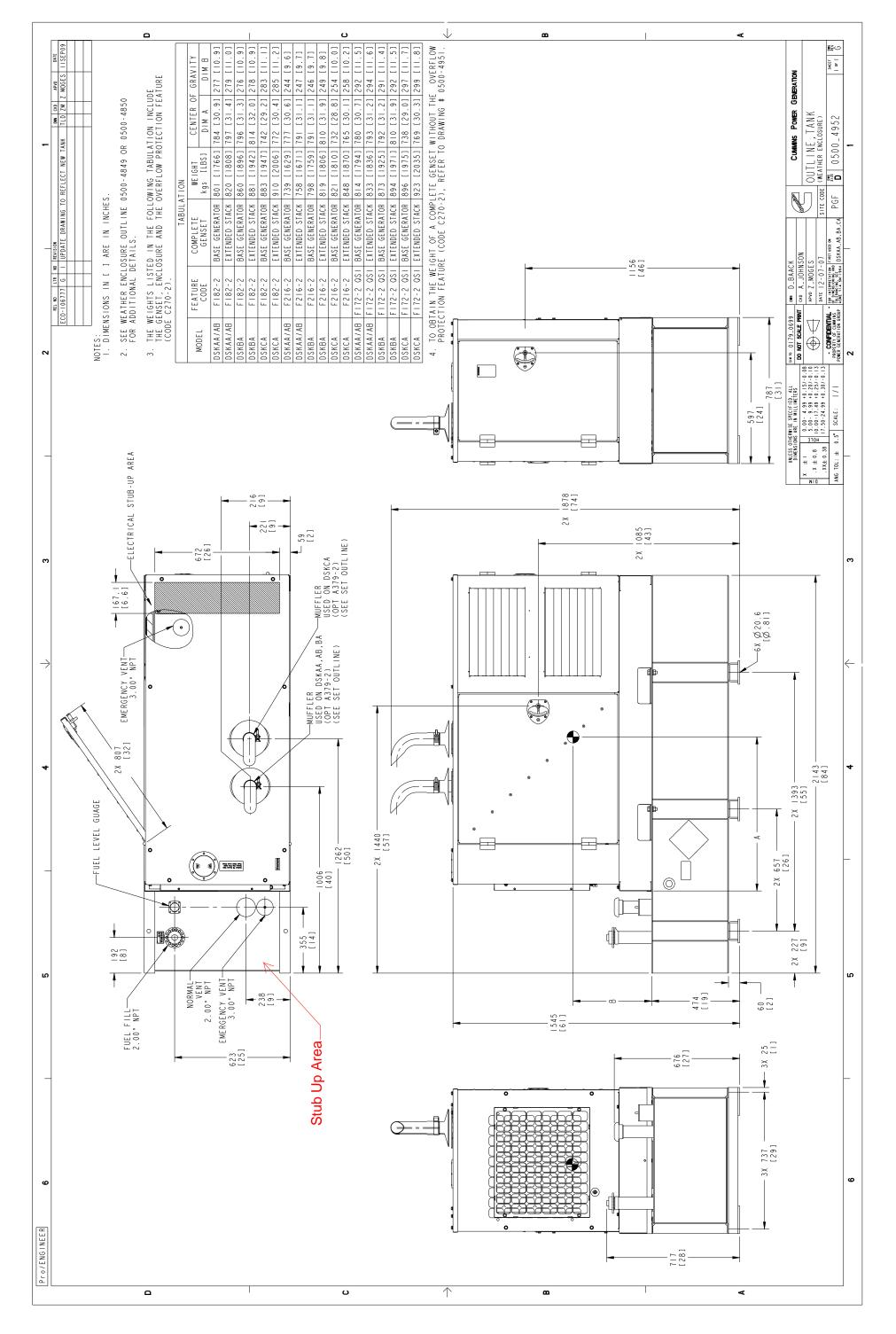
Attachment A Topo Map



Map Name: SISSONVILLE Print Dateviଉଇ/ଛମାଁଶାର, Inc.

Scale: 1 inch = 2,000 ft. Horizontal Datagens MAD83 Date Photo Revised: Unknown Date Published: 20019/2016

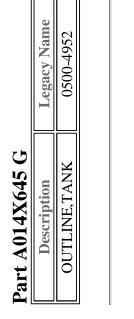
Attachment B Process Flow Diagram



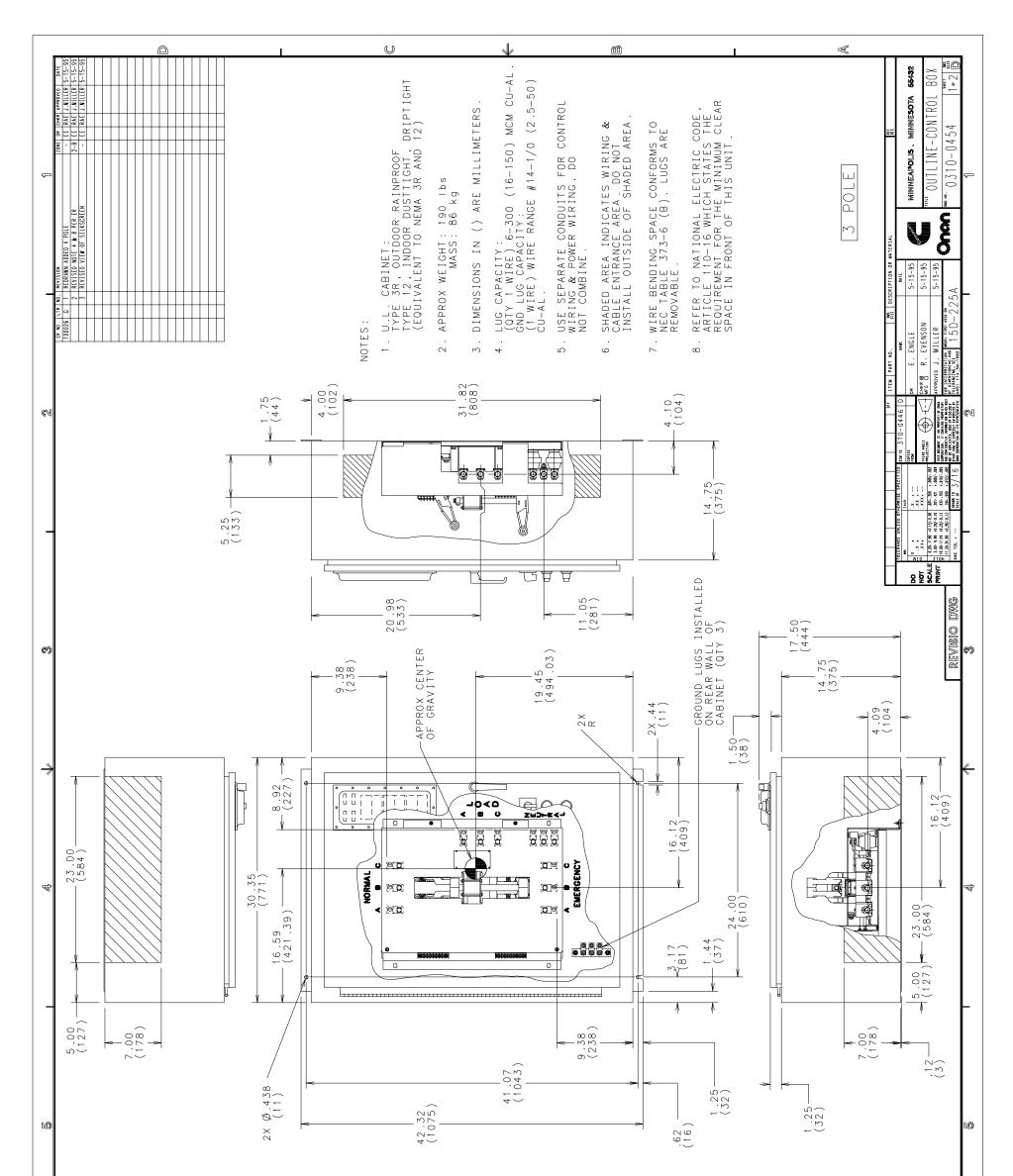
Sheet 1 of 2

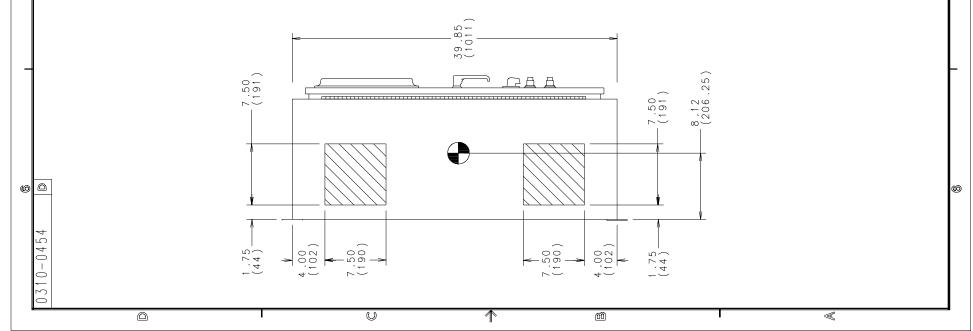
| | External Regulations | Application Status | Release Phase Code | Security Classification | Alternates |
|---|----------------------|----------------------|--------------------|-------------------------|------------|
| | None | Production & Service | Production | Proprietary | |
| 1 | | | | | |

| Legacy Name | 0500-4952 | |
|-------------|----------------------|--|
| Description | DRAWING,INSTALLATION | |



Part Specifications :A014X645 G Name A018E168





Attachment C Process Description

ATTACHMENT C: PROCESS DESCRIPTION

The installation will be a Cummins, Tier 4 Diesel generator set, Model DSKBA. The generator will be used to supply power to the wireless communications facility in case of power failure. During normal operation, the generator may be exercised weekly for approximately one hour for an annual run time of 52 hours. It is not expected that the generator will not exceed 8,760 hours/year allowed by the State of West Virginia.

The generator/shelters installed on all properties have the following useful fuel safeguards:

- The generator room has a spill containment pan that is rated at 125% of the fuel stored in the diesel generator.
- The internal generator fuel tank is a U.L. 142 and NFPA 30 approved double wall sub-base fuel tank and meets Local, State, and Federal codes.
- The generators have remote alarms that are monitored 24 x 7. There is a fuel tank rupture sensor that reports back any spillage that occurs within the fuel containment pan. The network also monitors low-level fuel, generator on and operating in emergency mode.
- For remote generator installations (generators not installed in a shelter), the entire unit is housed in a "Crystal Quiet Enclosure" with an internally mounted silencer.

Attachment D MSDS for Diesel Fuel



SAFETY DATA SHEET

SECTION 1

PRODUCT AND COMPANY IDENTIFICATION

PRODUCT

Product Name:NO. 2 DIESEL FUELProduct Description:Hydrocarbons and AdditivesProduct Code:123455-22, 123455-29, 152017-00Intended Use:Diesel engine fuel, Heating Oil

COMPANY IDENTIFICATION

Supplier:

EXXON MOBIL CORPORATION 3225 GALLOWS RD.

FAIRFAX, VA. 22037 24 Hour Health Emergency Transportation Emergency Phone Product Technical Information MSDS Internet Address

USA 609-737-4411 800-424-9300 or 703-527-3887 CHEMTREC 800-662-4525 http://www.exxon.com, http://www.mobil.com

SECTION 2

HAZARDS IDENTIFICATION

This material is hazardous according to regulatory guidelines (see (M)SDS Section 15).

CLASSIFICATION:

Flammable liquid: Category 3. Acute inhalation toxicant: Category 4. Skin irritation: Category 2. Carcinogen: Category 2. Specific target organ toxicant (repeated exposure): Category 2. Aspiration toxicant: Category 1.

LABEL: Pictogram:



Signal Word: Danger

Hazard Statements:

H226: Flammable liquid and vapor. H304: May be fatal if swallowed and enters airways. H315: Causes skin irritation. H332: Harmful if inhaled. H351: Suspected of causing cancer. H373: May cause damage to organs through prolonged or repeated exposure. Liver, Bone marrow, Thymus



Product Name: NO. 2 DIESEL FUEL Revision Date: 09 Jan 2015 Page 2 of 14

Precautionary Statements:

P101: If medical advice is needed, have product container or label at hand. P102: Keep out of reach of children. P103: Read label before use.P201: Obtain special instructions before use. P202: Do not handle until all safety precautions have been read and understood. P210: Keep away from heat/sparks/open flames/hot surfaces. -- No smoking. P233: Keep container tightly closed. P240: Ground / bond container and receiving equipment. P241: Use explosion-proof electrical, ventilating, and lighting equipment. P242: Use only non-sparking tools. P243: Take precautionary measures against static discharge. P260: Do not breathe mist / vapours. P264: Wash skin thoroughly after handling. P271: Use only outdoors or in a well-ventilated area. P273: Avoid release to the environment. P280: Wear protective gloves/protective clothing/eye protection/face protection.P301 + P310: IF SWALLOWED: Immediately call a POISON CENTER or doctor/physician. P302 + P352: IF ON SKIN: Wash with plenty of soap and water. P304 + P340: IF INHALED: Remove person to fresh air and keep comfortable for breathing. P308 + P313: IF exposed or concerned: Get medical advice/ attention. P312: Call a POISON CENTER or doctor/physician if you feel unwell. P331: Do NOT induce vomiting. P332 + P313: If skin irritation occurs: Get medical advice/ attention. P362 + P364: Take off contaminated clothing and wash it before reuse. P370 + P378: In case of fire: Use water fog, foam, dry chemical or carbon dioxide (CO2) to extinguish. P391: Collect spillage.P403 + P235: Store in a well-ventilated place. Keep cool. P405: Store locked up.P501: Dispose of contents and container in accordance with local regulations.

Contains: DIESEL OIL..C9-20

Other hazard information:

HAZARD NOT OTHERWISE CLASSIFIED (HNOC): None as defined under 29 CFR 1900.1200.

PHYSICAL / CHEMICAL HAZARDS

Material can accumulate static charges which may cause an ignition. Material can release vapors that readily form flammable mixtures. Vapor accumulation could flash and/or explode if ignited.

HEALTH HAZARDS

May cause central nervous system depression. High-pressure injection under skin may cause serious damage. Under conditions of poor personal hygiene and prolonged repeated contact, some polycyclic aromatic compounds (PACs) have been suspected as a cause of skin cancer in humans. May be irritating to the eyes, nose, throat, and lungs.

ENVIRONMENTAL HAZARDS

Expected to be toxic to aquatic organisms. May cause long-term adverse effects in the aquatic environment.

| NFPA Hazard ID: | Health: | 2 | Flammability: | 2 | Reactivity: | 0 |
|-----------------|---------|----|---------------|---|-------------|---|
| HMIS Hazard ID: | Health: | 2* | Flammability: | 2 | Reactivity: | 0 |

NOTE: This material should not be used for any other purpose than the intended use in Section 1 without expert advice. Health studies have shown that chemical exposure may cause potential human health risks which may vary from person to person.

SECTION 3

COMPOSITION / INFORMATION ON INGREDIENTS

This material is defined as a mixture.



Product Name: NO. 2 DIESEL FUEL Revision Date: 09 Jan 2015 Page 3 of 14

Hazardous Substance(s) or Complex Substance(s) required for disclosure

| Name | CAS# | Concentration* | GHS Hazard Codes |
|-----------------|------------|----------------|--|
| DIESEL OILC9-20 | 68334-30-5 | 80 - > 99% | H226, H304, H332, H351, H315, H373, H401, H411 |

Hazardous Constituent(s) Contained in Complex Substance(s) required for disclosure

| Name | CAS# | Concentration* | GHS Hazard Codes |
|---------------|----------|----------------|--|
| ETHYL BENZENE | 100-41-4 | 0.1 - 1% | H225, H332, H351 |
| NAPHTHALENE | 91-20-3 | 0.1 - 1% | H302, H351, H400(M factor 1), H410(M factor 1) |

* All concentrations are percent by weight unless material is a gas. Gas concentrations are in percent by volume.

NOTE: Composition may contain up to 0.5% performance additives and / or dyes.

As per paragraph (i) of 29 CFR 1910.1200, formulation is considered a trade secret and specific chemical identity and exact percentage (concentration) of composition may have been withheld. Specific chemical identity and exact percentage composition will be provided to health professionals, employees, or designated representatives in accordance with applicable provisions of paragraph (i).

SECTION 4

FIRST AID MEASURES

INHALATION

Remove from further exposure. For those providing assistance, avoid exposure to yourself or others. Use adequate respiratory protection. If respiratory irritation, dizziness, nausea, or unconsciousness occurs, seek immediate medical assistance. If breathing has stopped, assist ventilation with a mechanical device or use mouth-to-mouth resuscitation.

SKIN CONTACT

Remove contaminated clothing. Dry wipe exposed skin and cleanse with waterless hand cleaner and follow by washing thoroughly with soap and water. For those providing assistance, avoid further skin contact to yourself or others. Wear impervious gloves. Launder contaminated clothing separately before reuse. Discard contaminated articles that cannot be laundered. If product is injected into or under the skin, or into any part of the body, regardless of the appearance of the wound or its size, the individual should be evaluated immediately by a physician as a surgical emergency. Even though initial symptoms from high pressure injection may be minimal or absent, early surgical treatment within the first few hours may significantly reduce the ultimate extent of injury.

EYE CONTACT

Flush thoroughly with water. If irritation occurs, get medical assistance.

INGESTION

Seek immediate medical attention. Do not induce vomiting.

NOTE TO PHYSICIAN

If ingested, material may be aspirated into the lungs and cause chemical pneumonitis. Treat appropriately.

PRE-EXISTING MEDICAL CONDITIONS WHICH MAY BE AGGRAVATED BY EXPOSURE

Contains hydrocarbon solvent/petroleum hydrocarbons; skin contact may aggravate an existing dermatitis.

Ex on Mobil

Product Name: NO. 2 DIESEL FUEL Revision Date: 09 Jan 2015 Page 4 of 14

SECTION 5

FIRE FIGHTING MEASURES

EXTINGUISHING MEDIA

Appropriate Extinguishing Media: Use water fog, foam, dry chemical or carbon dioxide (CO2) to extinguish flames.

Inappropriate Extinguishing Media: Straight Streams of Water

FIRE FIGHTING

Fire Fighting Instructions: Evacuate area. Prevent runoff from fire control or dilution from entering streams, sewers, or drinking water supply. Firefighters should use standard protective equipment and in enclosed spaces, self-contained breathing apparatus (SCBA). Use water spray to cool fire exposed surfaces and to protect personnel.

Unusual Fire Hazards: Hazardous material. Firefighters should consider protective equipment indicated in Section 8.

Hazardous Combustion Products: Sulfur oxides, Oxides of carbon, Incomplete combustion products, Smoke, Fume, Aldehydes

FLAMMABILITY PROPERTIES

Flash Point [Method]: >38 ℃ (100 °F) [ASTM D-93]Flammable Limits (Approximate volume % in air):LEL: 0.6UEL: 7.0Autoignition Temperature:>200 °C (392 °F)

SECTION 6

ACCIDENTAL RELEASE MEASURES

NOTIFICATION PROCEDURES

In the event of a spill or accidental release, notify relevant authorities in accordance with all applicable regulations. US regulations require reporting releases of this material to the environment which exceed the applicable reportable quantity or oil spills which could reach any waterway including intermittent dry creeks. The National Response Center can be reached at (800)424-8802.

PROTECTIVE MEASURES

Avoid contact with spilled material. Warn or evacuate occupants in surrounding and downwind areas if required due to toxicity or flammability of the material. See Section 5 for fire fighting information. See the Hazard Identification Section for Significant Hazards. See Section 4 for First Aid Advice. See Section 8 for advice on the minimum requirements for personal protective equipment. Additional protective measures may be necessary, depending on the specific circumstances and/or the expert judgment of the emergency responders.

For emergency responders: Respiratory protection: half-face or full-face respirator with filter(s) for organic vapor and, when applicable, H2S, or Self Contained Breathing Apparatus (SCBA) can be used depending on the size of spill and potential level of exposure. If the exposure cannot be completely characterized or an oxygen deficient atmosphere is possible or anticipated, SCBA is recommended. Work gloves that are resistant to aromatic hydrocarbons are recommended. Note: gloves made of polyvinyl acetate (PVA) are not water-resistant and are not suitable for emergency use. Chemical goggles are recommended if splashes or contact with eyes is possible. Small spills: normal antistatic work clothes are usually adequate. Large spills: full body suit of chemical resistant, antistatic material is recommended.

SPILL MANAGEMENT

Land Spill: Eliminate all ignition sources (no smoking, flares, sparks or flames in immediate area). Stop leak



Product Name: NO. 2 DIESEL FUEL Revision Date: 09 Jan 2015 Page 5 of 14

> if you can do it without risk. All equipment used when handling the product must be grounded. Do not touch or walk through spilled material. Prevent entry into waterways, sewer, basements or confined areas. A vapor suppressing foam may be used to reduce vapors. Use clean non-sparking tools to collect absorbed material. Absorb or cover with dry earth, sand or other non-combustible material and transfer to containers. Large Spills: Water spray may reduce vapor; but may not prevent ignition in closed spaces.

> **Water Spill:** Stop leak if you can do it without risk. Eliminate sources of ignition. Warn other shipping. If the Flash Point exceeds the Ambient Temperature by 10 degrees C or more, use containment booms and remove from the surface by skimming or with suitable absorbents when conditions permit. If the Flash Point does not exceed the Ambient Air Temperature by at least 10C, use booms as a barrier to protect shorelines and allow material to evaporate. Seek the advice of a specialist before using dispersants.

Water spill and land spill recommendations are based on the most likely spill scenario for this material; however, geographic conditions, wind, temperature, (and in the case of a water spill) wave and current direction and speed may greatly influence the appropriate action to be taken. For this reason, local experts should be consulted. Note: Local regulations may prescribe or limit action to be taken.

ENVIRONMENTAL PRECAUTIONS

Large Spills: Dike far ahead of liquid spill for later recovery and disposal. Prevent entry into waterways, sewers, basements or confined areas.

SECTION 7

HANDLING AND STORAGE

HANDLING

Avoid all personal contact. Do not siphon by mouth. Do not use as a cleaning solvent or other non-motor fuel uses. For use as a motor fuel only. It is dangerous and/or unlawful to put fuel into unapproved containers. Do not fill container while it is in or on a vehicle. Static electricity may ignite vapors and cause fire. Place container on ground when filling and keep nozzle in contact with container. Do not use electronic devices (including but not limited to cellular phones, computers, calculators, pagers or other electronic devices, etc.) in or around any fueling operation or storage area unless the devices are certified intrinsically safe by an approved national testing agency and to the safety standards required by national and/or local laws and regulations. Prevent small spills and leakage to avoid slip hazard. Material can accumulate static charges which may cause an electrical spark (ignition source). Use proper bonding and/or ground procedures. However, bonding and grounds may not eliminate the hazard from static accumulation. Consult local applicable standards for guidance. Additional references include American Petroleum Institute 2003 (Protection Against Ignitions Arising out of Static, Lightning and Stray Currents) or National Fire Protection Agency 77 (Recommended Practice on Static Electricity).

Static Accumulator: This material is a static accumulator. A liquid is typically considered a nonconductive, static accumulator if its conductivity is below 100 pS/m (100x10E-12 Siemens per meter) and is considered a semiconductive, static accumulator if its conductivity is below 10,000 pS/m. Whether a liquid is nonconductive or semiconductive, the precautions are the same. A number of factors, for example liquid temperature, presence of contaminants, anti-static additives and filtration can greatly influence the conductivity of a liquid.

STORAGE

The container choice, for example storage vessel, may effect static accumulation and dissipation. Keep container closed. Handle containers with care. Open slowly in order to control possible pressure release. Store in a cool, well-ventilated area. Storage containers should be grounded and bonded. Fixed storage containers, transfer containers and associated equipment should be grounded and bonded to prevent accumulation of static charge. Keep away from incompatible materials.



SECTION 8

EXPOSURE CONTROLS / PERSONAL PROTECTION

EXPOSURE LIMIT VALUES

Exposure limits/standards (Note: Exposure limits are not additive)

| Substance Name | Form | Limit / Sta | andard | | NOTE | Source |
|-----------------------------------|--------------|-------------|-----------|---------|------|------------|
| DIESEL OILC9-20 | Stable | TWA | 5 mg/m3 | | N/A | ExxonMobil |
| | Aerosol. | | | | | |
| DIESEL OILC9-20 | Vapor. | TWA | 200 mg/m3 | | N/A | ExxonMobil |
| DIESEL OILC9-20 [total hydrocarb, | Inhalable | TWA | 100 mg/m3 | | Skin | ACGIH |
| vapor&aerosol] | fraction and | | - | | | |
| | vapor | | | | | |
| ETHYL BENZENE | | TWA | 435 mg/m3 | 100 ppm | N/A | OSHA Z1 |
| ETHYL BENZENE | | TWA | 20 ppm | | N/A | ACGIH |
| NAPHTHALENE | | TWA | 50 mg/m3 | 10 ppm | N/A | OSHA Z1 |
| NAPHTHALENE | | TWA | 10 ppm | | Skin | ACGIH |

NOTE: Limits/standards shown for guidance only. Follow applicable regulations.

Biological limits

| Substance | Specimen | Sampling Time | Limit | Determinant | Source |
|---------------|---------------------------------------|---------------|-------|---|----------------------|
| ETHYL BENZENE | Creatinine in urine | End of shift | 3.3 | Sum of mandelic acid and phenylglyoxylic acid | ACGIH BELs (BEIs) |
| NAPHTHALENE | No Biological Specimen provided | End of shift | • | 1-Naphthol, with hydrolysis + 2-Naphthol, with hydrolysis | ACGIH BELs (BEIs) |

ENGINEERING CONTROLS

The level of protection and types of controls necessary will vary depending upon potential exposure conditions. Control measures to consider:

Use explosion-proof ventilation equipment to stay below exposure limits.

PERSONAL PROTECTION

Personal protective equipment selections vary based on potential exposure conditions such as applications, handling practices, concentration and ventilation. Information on the selection of protective equipment for use with this material, as provided below, is based upon intended, normal usage.

Respiratory Protection: If engineering controls do not maintain airborne contaminant concentrations at a level which is adequate to protect worker health, an approved respirator may be appropriate. Respirator selection, use, and maintenance must be in accordance with regulatory requirements, if applicable. Types of respirators to be considered for this material include:

Half-face filter respirator

For high airborne concentrations, use an approved supplied-air respirator, operated in positive pressure mode. Supplied air respirators with an escape bottle may be appropriate when oxygen levels are inadequate, gas/vapor warning properties are poor, or if air purifying filter capacity/rating may be exceeded.



Product Name: NO. 2 DIESEL FUEL Revision Date: 09 Jan 2015 Page 7 of 14

Hand Protection: Any specific glove information provided is based on published literature and glove manufacturer data. Glove suitability and breakthrough time will differ depending on the specific use conditions. Contact the glove manufacturer for specific advice on glove selection and breakthrough times for your use conditions. Inspect and replace worn or damaged gloves. The types of gloves to be considered for this material include:

Chemical resistant gloves are recommended. If contact with forearms is likely wear gauntlet style gloves.

Eye Protection: If contact with material is likely, chemical goggles are recommended.

Skin and Body Protection: Any specific clothing information provided is based on published literature or manufacturer data. The types of clothing to be considered for this material include: Chemical/oil resistant clothing is recommended.

Specific Hygiene Measures: Always observe good personal hygiene measures, such as washing after handling the material and before eating, drinking, and/or smoking. Routinely wash work clothing and protective equipment to remove contaminants. Discard contaminated clothing and footwear that cannot be cleaned. Practice good housekeeping.

ENVIRONMENTAL CONTROLS

Comply with applicable environmental regulations limiting discharge to air, water and soil. Protect the environment by applying appropriate control measures to prevent or limit emissions.

SECTION 9

PHYSICAL AND CHEMICAL PROPERTIES

Note: Physical and chemical properties are provided for safety, health and environmental considerations only and may not fully represent product specifications. Contact the Supplier for additional information.

GENERAL INFORMATION

Physical State:LiquidColor:Clear (May Be Dyed)Odor:Petroleum/SolventOdor Threshold:N/D

IMPORTANT HEALTH, SAFETY, AND ENVIRONMENTAL INFORMATION

Relative Density (at 15 °C): 0.81 - 0.87 Density (at 15 °C): 810 kg/m³ (6.76 lbs/gal, 0.81 kg/dm³) - 876 kg/m³ (7.31 lbs/gal, 0.88 kg/dm³) Flammability (Solid, Gas): N/A Flash Point [Method]: >38℃ (100°F) [ASTM D-93] Flammable Limits (Approximate volume % in air): LEL: 0.6 UEL: 7.0 Autoignition Temperature: >200 °C (392 °F) **Boiling Point / Range:** 145 °C (293 °F) - 370 °C (698 °F) Decomposition Temperature: N/D Vapor Density (Air = 1): > 2 at 101 kPa Vapor Pressure: 0.067 kPa (0.5 mm Hg) at 20 °C Evaporation Rate (n-butyl acetate = 1): N/D pH: N/A Log Pow (n-Octanol/Water Partition Coefficient): > 3.5 Solubility in Water: Negligible



Product Name: NO. 2 DIESEL FUEL Revision Date: 09 Jan 2015 Page 8 of 14

Viscosity: 1.7 cSt (1.7 mm2/sec) at 40 °C - 4.1 cSt (4.1 mm2/sec) at 40 °C **Oxidizing Properties:** See Hazards Identification Section.

OTHER INFORMATION

Freezing Point:N/DMelting Point:N/APour Point: $< -6 \,^{\circ} C$ (21 $^{\circ} F$)

SECTION 10

STABILITY AND REACTIVITY

REACTIVITY: See sub-sections below.

STABILITY: Material is stable under normal conditions.

CONDITIONS TO AVOID: Open flames and high energy ignition sources.

MATERIALS TO AVOID: Halogens, Strong Acids, Strong Bases, Strong oxidizers

HAZARDOUS DECOMPOSITION PRODUCTS: Material does not decompose at ambient temperatures.

POSSIBILITY OF HAZARDOUS REACTIONS: Hazardous polymerization will not occur.

SECTION 11

TOXICOLOGICAL INFORMATION

INFORMATION ON TOXICOLOGICAL EFFECTS

| Hazard Class | Conclusion / Remarks |
|---|--|
| Inhalation | |
| Acute Toxicity: (Rat) 4 hour(s) LC50 4100 mg/m3 (Vapor and aerosol) | Moderately toxic. Based on test data for structurally similar materials. Test(s) equivalent or similar to OECD Guideline 403 |
| Irritation: No end point data for material. | Elevated temperatures or mechanical action may form vapors, mist, or fumes which may be irritating to the eyes, nose, throat, or lungs. |
| Ingestion | |
| Acute Toxicity (Rat): LD50 > 5000 mg/kg | Minimally Toxic. Based on test data for structurally similar materials. Test(s) equivalent or similar to OECD Guideline 401 |
| Skin | |
| Acute Toxicity (Rabbit): LD50 > 5000 mg/kg | Minimally Toxic. Based on test data for structurally similar materials. Test(s) equivalent or similar to OECD Guideline 434 |
| Skin Corrosion/Irritation (Rabbit): Data available. | Irritating to the skin. Based on test data for structurally similar materials. Test(s) equivalent or similar to OECD Guideline 404 |
| Eye | |
| Serious Eye Damage/Irritation (Rabbit): Data available. | May cause mild, short-lasting discomfort to eyes. Based on test data for structurally similar materials. Test(s) equivalent or similar to OECD Guideline 405 |
| Sensitization | |
| Respiratory Sensitization: No end point data for material. | Not expected to be a respiratory sensitizer. |
| Skin Sensitization: Data available. | Not expected to be a skin sensitizer. Based on test data for structurally similar materials. Test(s) equivalent or similar to OECD Guideline 406 |
| Aspiration: Data available. | May be fatal if swallowed and enters airways. Based on physico-chemical properties of the material. |



Product Name: NO. 2 DIESEL FUEL Revision Date: 09 Jan 2015 Page 9 of 14

| Germ Cell Mutagenicity: Data available. | Not expected to be a germ cell mutagen. Based on test data for structurally similar materials. Test(s) equivalent or similar to OECD Guideline 471 475 |
|--|---|
| Carcinogenicity: Data available. | Caused cancer in laboratory animals, but the relevance to humans is uncertain. Based on test data for structurally similar materials. Test(s) equivalent or similar to OECD Guideline 451 |
| Reproductive Toxicity: Data available. | Not expected to be a reproductive toxicant. Test(s) equivalent or similar to OECD Guideline 414 |
| Lactation: No end point data for material. | Not expected to cause harm to breast-fed children. |
| Specific Target Organ Toxicity (STOT) | |
| Single Exposure: No end point data for material. | Not expected to cause organ damage from a single exposure. |
| Repeated Exposure: Data available. | Concentrated, prolonged or deliberate exposure may cause organ damage. Based on test data for structurally similar materials. Test(s) equivalent or similar to OECD Guideline 410 413 |

TOXICITY FOR SUBSTANCES

| NAME | ACUTE TOXICITY |
|---------------|--|
| ETHYL BENZENE | Inhalation Lethality: 4 hour(s) LC50 17.8 mg/l (Vapor) (Rat); Oral |
| | Lethality: LD50 3.5 g/kg (Rat) |
| NAPHTHALENE | Inhalation Lethality: 4 hour(s) LC50 > 0.4 mg/l (Max attainable |
| | vapor conc.) (Rat); Oral Lethality: LD50 533 mg/kg (Mouse) |

OTHER INFORMATION

For the product itself:

Target Organs Repeated Exposure: Liver, Bone marrow, Thymus

Vapor concentrations above recommended exposure levels are irritating to the eyes and the respiratory tract, may cause headaches and dizziness, are anesthetic and may have other central nervous system effects. Small amounts of liquid aspirated into the lungs during ingestion or from vomiting may cause chemical pneumonitis or pulmonary edema.

Diesel fuel: Caused cancer in animal tests. Caused mutations in vitro. Repeated dermal exposures to high concentrations in test animals resulted in reduced litter size and litter weight, and increased fetal resorptions at maternally toxic doses. Dermal exposure to high concentrations resulted in severe skin irritation with weight loss and some mortality. Inhalation exposure to high concentrations resulted in respiratory tract irritation, lung changes/infiltration/accumulation, and reduction in lung function.

Diesel exhaust fumes: Carcinogenic in animal tests. Inhalation exposures to exhaust for 2 years in test animals resulted in lung tumors and lymphoma. Extract of particulate produced skin tumors in test animals. Caused mutations in vitro.

Contains:

NAPHTHALENE: Exposure to high concentrations of naphthalene may cause destruction of red blood cells, anemia, and cataracts. Naphthalene caused cancer in laboratory animal studies, but the relevance of these findings to humans is uncertain.

ETHYLBENZENE: Caused cancer in laboratory animal studies. The relevance of these findings to humans is uncertain.

The following ingredients are cited on the lists below:



Product Name: NO. 2 DIESEL FUEL Revision Date: 09 Jan 2015 Page 10 of 14

| Chemical Name | CAS Number | List Citations |
|---------------|------------|----------------|
| ETHYL BENZENE | 100-41-4 | 5 |
| NAPHTHALENE | 91-20-3 | 2, 5 |

| | REGULATORY LISTS SEARCHED | | | | |
|--------------|---------------------------|---------------|--|--|--|
| 1 = NTP CARC | 3 = IARC 1 | 5 = IARC 2B | | | |
| 2 = NTP SUS | 4 = IARC 2A | 6 = OSHA CARC | | | |

SECTION 12 ECOLOGICAL INFORMATION

The information given is based on data available for the material, the components of the material, and similar materials.

ECOTOXICITY

Material -- Expected to be toxic to aquatic organisms. May cause long-term adverse effects in the aquatic environment.

MOBILITY

More volatile component -- Highly volatile, will partition rapidly to air. Not expected to partition to sediment and wastewater solids.

High molecular wt. component -- Low solubility and floats and is expected to migrate from water to the

land. Expected to partition to sediment and wastewater solids.

PERSISTENCE AND DEGRADABILITY

Biodegradation:

Material -- Expected to be inherently biodegradable

Atmospheric Oxidation:

More volatile component -- Expected to degrade rapidly in air

ECOLOGICAL DATA

Ecotoxicity

| Test | Duration | Organism Type | Test Results |
|----------------------------|------------|------------------------------------|--|
| Aquatic - Acute Toxicity | 96 hour(s) | Fish | LL50 1 - 100 mg/l: data for similar materials |
| Aquatic - Acute Toxicity | 48 hour(s) | Daphnia magna | EL50 1 - 1000 mg/l: data for similar materials |
| Aquatic - Acute Toxicity | 72 hour(s) | Pseudokirchneriella subcapitata | EL50 1 - 100 mg/l: data for similar materials |
| Aquatic - Chronic Toxicity | 72 hour(s) | Pseudokirchneriella subcapitata | NOELR 1 - 10 mg/l: data for similar materials |

Persistence, Degradability and Bioaccumulation Potential

| Media | Test Type | Duration | Test Results |
|-------|------------------------|-----------|-------------------------|
| Water | Ready Biodegradability | 28 day(s) | Percent Degraded < 60 : |



Product Name: NO. 2 DIESEL FUEL Revision Date: 09 Jan 2015 Page 11 of 14

| | | | | similar material |
|--|--|--|--|------------------|
|--|--|--|--|------------------|

SECTION 13

DISPOSAL CONSIDERATIONS

Disposal recommendations based on material as supplied. Disposal must be in accordance with current applicable laws and regulations, and material characteristics at time of disposal.

DISPOSAL RECOMMENDATIONS

Product is suitable for burning in an enclosed controlled burner for fuel value or disposal by supervised incineration at very high temperatures to prevent formation of undesirable combustion products.

REGULATORY DISPOSAL INFORMATION

RCRA Information: Disposal of unused product may be subject to RCRA regulations (40 CFR 261). Disposal of the used product may also be regulated due to ignitability, corrosivity, reactivity or toxicity as determined by the Toxicity Characteristic Leaching Procedure (TCLP). Potential RCRA characteristics: IGNITABILITY.

Empty Container Warning Empty Container Warning (where applicable): Empty containers may contain residue and can be dangerous. Do not attempt to refill or clean containers without proper instructions. Empty drums should be completely drained and safely stored until appropriately reconditioned or disposed. Empty containers should be taken for recycling, recovery, or disposal through suitably qualified or licensed contractor and in accordance with governmental regulations. DO NOT PRESSURISE, CUT, WELD, BRAZE, SOLDER, DRILL, GRIND, OR EXPOSE SUCH CONTAINERS TO HEAT, FLAME, SPARKS, STATIC ELECTRICITY, OR OTHER SOURCES OF IGNITION. THEY MAY EXPLODE AND CAUSE INJURY OR DEATH.

SECTION 14

TRANSPORT INFORMATION

LAND (DOT)

 Proper Shipping Name:
 DIESEL FUEL

 Hazard Class & Division:
 COMBUSTIBLE LIQUID

 ID Number:
 NA1993

 Packing Group:
 III

 Marine Pollutant:
 Yes

 ERG Number:
 128

 Label(s):
 NONE

 Transport Document Name:
 NA1993, DIESEL FUEL, COMBUSTIBLE LIQUID, PG III, MARINE

 POLLUTANT
 POLLUTANT

Footnote: The flash point of this material is greater than 100 F. Regulatory classification of this material varies. DOT: Flammable liquid or combustible liquid. OSHA: Combustible liquid. IATA/IMO: Flammable liquid.

LAND (TDG)

Proper Shipping Name: GAS OIL Hazard Class & Division: 3 UN Number: 1202 Packing Group: III

SEA (IMDG)

Proper Shipping Name: GAS OIL



Product Name: NO. 2 DIESEL FUEL Revision Date: 09 Jan 2015 Page 12 of 14

> Hazard Class & Division: 3 EMS Number: F-E, S-E UN Number: 1202 Packing Group: III Marine Pollutant: Yes Label(s): 3 Transport Document Name:

UN1202, GAS OIL, 3, PG III, (55 °C c.c.), MARINE POLLUTANT

AIR (IATA)

Proper Shipping Name: GAS OIL Hazard Class & Division: 3 UN Number: 1202 Packing Group: III Label(s) / Mark(s): 3 Transport Document Name: UN1202, GAS OIL, 3, PG III

SECTION 15

REGULATORY INFORMATION

OSHA HAZARD COMMUNICATION STANDARD: This material is considered hazardous in accordance with OSHA HazCom 2012, 29 CFR 1910.1200.

Listed or exempt from listing/notification on the following chemical inventories: AICS, DSL, IECSC, KECI, PICCS, TSCA

EPCRA SECTION 302: This material contains no extremely hazardous substances.

CERCLA: This material is not subject to any special reporting under the requirements of the Comprehensive Environmental Response, Compensation and Liability Act (CERCLA). Contact local authorities to determine if other reporting requirements apply.

SARA (311/312) REPORTABLE HAZARD CATEGORIES: Fire. Immediate Health. Delayed Health.

SARA (313) TOXIC RELEASE INVENTORY:

| Chemical Name | CAS Number | Typical Value |
|---------------|------------|---------------|
| NAPHTHALENE | 91-20-3 | 0.1 - 1% |
| ETHYL BENZENE | 100-41-4 | 0.1 - 1% |

The following ingredients are cited on the lists below:

| Chemical Name | CAS Number | List Citations |
|-----------------|------------|------------------|
| DIESEL OILC9-20 | 68334-30-5 | 1, 18 |
| ETHYL BENZENE | 100-41-4 | 1, 4, 10, 17, 19 |
| NAPHTHALENE | 91-20-3 | 1, 4, 10, 17, 19 |



Product Name: NO. 2 DIESEL FUEL Revision Date: 09 Jan 2015 Page 13 of 14

| REGULATORY LISTS SEARCHED | | | | | | |
|---------------------------|------------------|-------------------|-------------|--|--|--|
| 1 = ACGIH ALL | 6 = TSCA 5a2 | 11 = CA P65 REPRO | 16 = MN RTK | | | |
| 2 = ACGIH A1 | 7 = TSCA 5e | 12 = CA RTK | 17 = NJ RTK | | | |
| 3 = ACGIH A2 | 8 = TSCA 6 | 13 = IL RTK | 18 = PA RTK | | | |
| 4 = OSHA Z | 9 = TSCA 12b | 14 = LA RTK | 19 = RI RTK | | | |
| 5 = TSCA 4 | 10 = CA P65 CARC | 15 = MI 293 | | | | |

Code key: CARC=Carcinogen; REPRO=Reproductive

SECTION 16 OTHER INFORMATION

This warning is given to comply with California Health and Safety Code 25249.6 and does not constitute an admission or a waiver of rights. This product contains a chemical known to the State of California to cause cancer, birth defects, or other reproductive harm. Chemicals known to the State of California to cause cancer, birth defects, or other reproductive harm are created by the combustion of this product.

N/D = Not determined, N/A = Not applicable

KEY TO THE H-CODES CONTAINED IN SECTION 3 OF THIS DOCUMENT (for information only):

H225: Highly flammable liquid and vapor; Flammable Liquid, Cat 2

H226: Flammable liquid and vapor; Flammable Liquid, Cat 3

H302: Harmful if swallowed; Acute Tox Oral, Cat 4

H304: May be fatal if swallowed and enters airways; Aspiration, Cat 1

H315: Causes skin irritation; Skin Corr/Irritation, Cat 2

H332: Harmful if inhaled; Acute Tox Inh, Cat 4

H351: Suspected of causing cancer; GHS Carcinogenicity, Cat 2

H373: May cause damage to organs through prolonged or repeated exposure; Target Organ, Repeated, Cat 2

H400: Very toxic to aquatic life; Acute Env Tox, Cat 1

H401: Toxic to aquatic life; Acute Env Tox, Cat 2

H410: Very toxic to aquatic life with long lasting effects; Chronic Env Tox, Cat 1

H411: Toxic to aquatic life with long lasting effects; Chronic Env Tox, Cat 2

THIS SAFETY DATA SHEET CONTAINS THE FOLLOWING REVISIONS:

Updates made in accordance with implementation of GHS requirements.

THIS MSDS COVERS THE FOLLOWING MATERIALS: DIESEL NO. 2 | ESSO DIESEL FUEL | EXXON DIESEL FUEL | LOW SULFUR DIESEL | MARINE DIESEL FUEL | MOBIL DIESEL FUEL | ULTRA LOW SULFUR DIESEL | WINTERIZED DIESEL FUEL

The information and recommendations contained herein are, to the best of ExxonMobil's knowledge and belief, accurate and reliable as of the date issued. You can contact ExxonMobil to insure that this document is the most current available from ExxonMobil. The information and recommendations are offered for the user's consideration and examination. It is the user's responsibility to satisfy itself that the product is suitable for the intended use. If buyer repackages this product, it is the user's responsibility to insure proper health, safety and other necessary information is included with and/or on the container. Appropriate warnings and safe-handling procedures should be provided to handlers and users. Alteration of this document is strictly prohibited. Except to the extent required by law, re-publication or retransmission of this document, in whole or in part, is not permitted. The term, "ExxonMobil" is used for convenience, and may include any one or more of ExxonMobil Chemical Company, Exxon Mobil Corporation, or any affiliates in which they directly or indirectly hold any interest.



Product Name: NO. 2 DIESEL FUEL Revision Date: 09 Jan 2015 Page 14 of 14

Internal Use Only MHC: 1A, 0B, 2, 0, 4, 1

PPEC: C

DGN: 7079307XUS (1012398)

Copyright 2002 Exxon Mobil Corporation, All rights reserved

Attachment E Calculations and Supporting Documents

Emissions Definitions Regarding Diesel Genset 20DSKBA Used in Cummins Power Generation 20 kW Stationary Gen Application Operation at 70% Capacity <u>ACTUAL</u> Emissions Rates given by Technical Specs in lb/hr

Certified Values for this specific engine were used in the below calculations. Carb Certification attached Since the motor meets Tier 3 requirements they emit no more than what is specified in **40 CFR §89.112, Table 1. For annual ACTUAL calculations, 500 hrs/year was used. The generator**

will be used intermittently.

NOx + NHMC - on the attached EPA Engine Certification

Hourly NOx = 5.2 g/kW-hr * 20 kW * 1 lb/453.592g = 0.23 lb/hr Annual NOx = 0.23 lb/hr * 500 hr/yr*l ton /20001bs = 0.06 ton/yr

CO - on the attached EPA Engine Certification

Hourly CO = 1.0 g/kW-hr * 20 kW * 1 lb/453.592g = 0.37 lb/hr Annual CO= 0.37 lb/hr * 500 hr/yr*lton/2000lbs = 0.09 ton/yr

PM - on the attached EPA Engine Certification

Hourly PM = 0.22 g/kW-hr * 20 kW * 1 lb/453.592g = 0.0097 lb/hr Annul PM = 0.0097 lb/hr * 500 hr/yr * 1ton/2000 lb= 0.0024 ton/yr

VOC - AP42

Per AP-42 Table 3.3-1, the emission factor of #2 Diesel Fuel is 0.00247 lb/hp-hr Hourly VOC = 0.00247 lb/hp-hr * 37.1 bhp = 0.09 lb/hr Yearly VOC= 0.09 lb/hr* 500 hr/yr * 1 ton/2000 lb= 0.022 ton/yr

SOx - AP42

Per AP-42 Table 3.3-1, the emission factor of #2 Diesel Fuel is 0.00205 lb/hp-hr Hourly SO2 = 0.00205 lb/hp-hr * 37.1 bhp = 0.08 lb/hr Yearly SO2 = 0.08 lb/hr* 500 hr/yr * 1ton/2000 lb= 0.02 ton/yr

Formaldehyde - AP42 Per AP-42 Table 3.3-2, the emission factor of #2 Diesel Fuel is 0.00118 lb/hp-hr

Hourly VOC = 0.00118 lb/hp-hr * 37.1 bhp = 0.04 lb/hr Yearly formaldehyde = 0.04 lb/hr* 500 hr/yr * 1ton/2000 lb= 0.01 ton/yr

Emissions Definitions Regarding Diesel Genset 20DSKBA Used in Cummins Power Generation 20 kW Stationary Gen Application Operation at 70% Capacity <u>POTENTIAL</u> Emissions Rates given by Technical Specs in lb/hr

Certified Values for this specific engine were used in the below calculations. Carb Certification attached on Page 27. Since the motor meets Tier 3 requirements they emit no more than what is specified in 40 CFR §89.112, Table 1. For annual POTENTIAL calculations, 8760 hrs/year was used. The generat will be used intermittently (<500 hrs/yr).

NOx + NHMC - on the attached EPA Engine Certification

Hourly NOx = 5.2 g/kW-hr * 20 kW * 1 lb/453.592g = 0.23 lb/hr Annual NOx = 0.23 lb/hr * 8760 hr/yr*1 ton /20001bs = 1.01 ton/yr

CO - on the attached EPA Engine Certification

Hourly CO = 1.0 g/kW-hr * 20 kW * 1 lb/453.592g = 0.37 lb/hr Annual CO= 0.37 lb/hr * 8760 hr/yr*lton/2000lbs = 1.62 ton/yr

PM - on the attached EPA Engine Certification

Hourly PM = 0.22 g/kW-hr * 20 kW * 1 lb/453.592g = 0.0097 lb/hr Annul PM = 0.0097 lb/hr * 8760 hr/yr * 1ton/2000 lb= 0.042 ton/yr

VOC - AP42

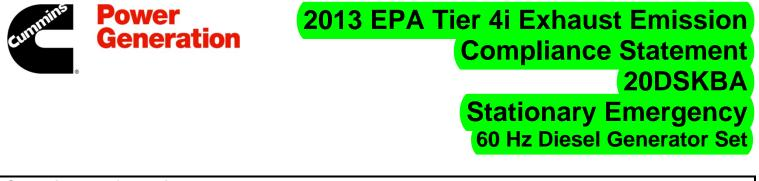
Per AP-42 Table 3.3-1, the emission factor of #2 Diesel Fuel is 0.00247 lb/hp-hr Hourly VOC = 0.00247 lb/hp-hr * 37.1 bhp = 0.09 lb/hr Yearly VOC= 0.165 lb/hr* 8760 hr/yr * 1 ton/2000 lb= 0.39 ton/yr

SOx - AP42

Per AP-42 Table 3.3-1, the emission factor of #2 Diesel Fuel is 0.00205 lb/hp-hr Hourly SO2 = 0.00205 lb/hp-hr * 37.1 bhp = 0.08 lb/hr Yearly SO2 = 0.08 lb/hr* 8760 hr/yr * 1ton/2000 lb= 0.35 ton/yr

Formaldehyde - AP42

Per AP-42 Table 3.3-2, the emission factor of #2 Diesel Fuel is 0.00118 lb/hp-hr Hourly VOC = 0.00118 lb/hp-hr * 37.1 bhp = 0.04 lb/hr Yearly formaldehyde = 0.04 lb/hr* 8760 hr/yr * 1ton/2000 lb= 0.17 ton/yr



Compliance Information:

The engine used in this generator set complies with Tier 4I emissions limit of U.S. EPA New Source Performance Standards for stationary emergency engines under the provisions of 40 CFR 60 Subpart IIII when tested per **ISO8178 D2**

Engine Manufacturer: **EPA Certificate Number:** Effective Date: Date Issued: EPA Engine Family (Cummins Emissions Family): Kubota Corporation DKBXL02.2FCC-033 12/14/2012 12/14/2012 DKBXL02.2FCC

Engine Information:

Dissel Fuel Emission Limits

| Model: | V2203-M | | Bore: | 3.43 in. (87 mm) |
|-------------|-------------------|----------------------------|------------------|---------------------------|
| Engine Name | eplate HP: | 36 | Stroke: | 3.64 in. (92 mm) |
| Type: | 4 Cycle, In-line, | 4 Cylinder Diesel | Displacement: | 100 cu. in. (1.65 liters) |
| Aspiration: | Natural | | Compression Rat | io: 23.0:1 |
| Emission Co | ntrol Device: | Engine Design Modification | Exhaust Stack Di | ameter: 2 in. |

| Diesel Fuel Emission Limits | | | | | | | | | |
|--|----------------------|-----------|-----------|----------------------|-----------|-----------|--|--|--|
| D2 Cycle Exhaust Emissions | Grams per BHP-hr | | | Grams per kWm-hr | | | | | |
| | <u>NOx +</u> NMHC | <u>CO</u> | <u>PM</u> | <u>NOx +</u> NMHC | <u>CO</u> | <u>PM</u> | | | |
| Test Results - Diesel Fuel (300-4000 ppm Sulfur) | 3.9 | 0.7 | 0.16 | 5.2 | 1.0 | 0.22 | | | |
| EPA Emissions Limit | 5.6 | 4.1 | 0.22 | 7.5 | 5.5 | 0.30 | | | |
| Test Results - CARB Diesel Fuel (<15 ppm Sulfur) | 3.6 | 0.7 | 0.14 | 4.8 | 1.0 | 0.19 | | | |
| CARB Emissions Limit | 5.6 | 4.1 | 0.22 | 7.5 | 5.5 | 0.30 | | | |

The CARB emission values are based on CARB approved calculations for converting EPA (500 ppm) fuel to CARB (15 ppm) fuel. Test Methods: EPA/CARB Nonroad emissions recorded per 40CFR89 (ref. ISO8178-1) and weighted at load points prescribed in Subpart E, Appendix A for Constant Speed Engines (ref. ISO8178-4, D2)

Diesel Fuel Specifications: Cetane Number: 40-48. Reference: ASTM D975 No. 2-D.

Reference Conditions: Air Inlet Temperature: 25°C (77°F), Fuel Inlet Temperature: 40°C (104°F). Barometric Pressure: 100 kPa (29.53 in Hg), Humidity: 10.7 g/kg (75 grains H2O/lb) of dry air; required for NOx correction, Restrictions: Intake Restriction set to a maximum allowable limit for clean filter; Exhaust Back Pressure set to a maximum allowable limit.

Tests conducted using alternate test methods, instrumentation, fuel or reference conditions can yield different results. Engine operation with excessive air intake or exhaust restriction beyond published maximum limits, or with improper maintenance, may result in elevated emission levels.

Diesel generator set V2203-M series engine EPA emissions



Power

Generation

> Specification sheet 20 kW 60 Hz

Our energy working for you.™

Description

Cummins Power Generation commercial generator sets are fully integrated power generation systems providing optimum performance, reliability and versatility for stationary standby and prime power applications. Codes or standards compliance may not be available with all model configurations – consult factory for availability.



This generator set is designed in facilities certified to ISO 9001 and manufactured in facilities certified to ISO 9001 or ISO 9002.



The Prototype Test Support (PTS) program verifies the performance integrity of the generator set design. Cummins Power Generation products bearing the PTS symbol meet the prototype test requirements of NFPA 110 for Level 1 systems.

SP.

All low voltage models are CSA certified to product class 4215-01.

The generator set is available Listed to UL2200, Stationary Engine Generator Assemblies.

U.S. EPA

Engine certified to U.S. EPA Nonroad Source Emissions Standards, 40 CFR 1039, Tier 4.

Features

Kubota heavy-duty engine - Rugged 4-cycle, liquidcooled, industrial diesel delivers reliable power, low emissions and fast response to load changes.

Alternator - Several alternator sizes offer selectable motor starting capability with low reactance 2/3 pitch windings, low waveform distortion with non-linear loads and fault clearing short-circuit capability.

Control system - The PowerCommand[®] 1.1 electronic control is standard equipment and provides total genset system integration including automatic remote starting/stopping, precise frequency and voltage regulation, alarm and status message display, output metering, auto-shutdown at fault detection and NFPA 110 Level 1 compliance.

Cooling system - Standard integral set-mounted radiator system, designed and tested for rated ambient temperatures, simplifies facility design requirements for rejected heat.

Enclosures - Optional weather protective and sound attenuated enclosures are available.

Fuel tanks - Dual wall sub-base fuel tanks are also available.

NFPA - The genset accepts full rated load in a single step in accordance with NFPA 110 for Level 1 systems.

Warranty and service - Backed by a comprehensive warranty and worldwide distributor network.

| | Standby rating | | Prime rating Co | | Continuous rating | | Data sheets | |
|-------|-------------------|--|-------------------|-------------------|-------------------|-------------------|-------------|-------|
| Model | 60 Hz kW (kVA) | | 60 Hz kW (kVA) | 50 Hz kW (kVA) | 60 Hz kW (kVA) | 50 Hz kW (kVA) | 60 Hz | 50 Hz |
| DSKBA | 20 (25) | | 18.2 (22.7) | | | | D-3373 | |

Ó2011 Cummins Power Generation Inc. All rights reserved. Cummins Power Generation and Cummins are registered trademarks of Cummins Inc. PowerCommand, InPower and "Our energy working for you." are trademarks of Cummins Power Generation. Other company, product or service names may be trademarks or service marks of others. Specifications are subject to change without notice. S-1562d (5/1)

Generator set specifications

| Governor regulation class | |
|--|-------------|
| Voltage regulation, no load to full load | ± 1% |
| Random voltage variation | ± 1% |
| Frequency regulation | Isochronous |
| Random frequency variation | ± 0.25% |
| Radio frequency emissions compliance | |

Engine specifications

| Bore | 87.0 mm (3.43 in) |
|-----------------------------|--|
| Stroke | 92.4 mm (3.64 in) |
| Displacement | 2.20 litres (134.1 in ³) |
| Configuration | Cast iron, in-line, 4 cylinder |
| Battery capacity | 350 amps minimum at ambient temperature of -18 °C to 0 °C (0 °F to 32 °F) |
| Battery charging alternator | 40 amps |
| Starting voltage | 12 volt, negative ground |
| Fuel system | Indirect injection: low or ultra low sulfur, number 2 diesel fuel |
| Fuel filter | Single element, spin-on fuel filter with water separator |
| Air cleaner type | Dry replaceable element |
| Lube oil filter type(s) | Spin-on, full flow |
| Standard cooling system | High ambient radiator |

Alternator specifications

| Design | Brushless, 4 pole, drip proof revolving field |
|---------------------------------------|--|
| Stator | 2/3 pitch |
| Rotor | Single bearing, flexible discs |
| Insulation system | Class H |
| Standard temperature rise | 125 °C standby at 40 °C ambient |
| Exciter type | Torque match (shunt) |
| Phase rotation | A (U), B (V), C (W) |
| Alternator cooling | Direct drive centrifugal blower fan |
| AC waveform total harmonic distortion | < 7% no load to full linear load, < 3% for any single harmonic |
| Telephone influence factor (TIF) | < 40 per NEMA MG1-22.43 |
| Telephone harmonic factor (THF) | < 3 |

Available voltages

| 60 Hz Three phase line-neutral/line-line | 60 Hz Single phase line-neutral/line-line |
|--|---|
| · 120/208 · 139/240 · 240/416 · 347/600 | · 120/240 |
| · 120/240 Delta · 220/380 · 277/480 | |

* Note: Consult factory for other voltages.

Generator set options and accessories

| Engine | Alternator |
|---------------------------------|--|
| 120 V 1000 W coolant | ** 105 °C rise |
| heater | ** 120 V 100 W anti-condensation |
| Fuel System | Single phase |
| ··· 24 hour sub-base tank (dual | 5 1 |
| wall) | Exhaust system |
| " Regional fuel tank code kits | Engine exhaust muffler (mounted) |

Generator set ... Battery

- · Battery charger
- Enclosure: aluminum, steel, weather protective or sound attenuated
 Europt her production
 - Export box packaging
- Main line circuit breaker
- Remote annunciator panel
 Spring isolators
 2 year prime power warranty

(NCM)

- 2 year standby power warranty
- 5 year basic power warranty

PowerCommand Network

Communications Module

* Note: Some options may not be available on all models - consult factory for availability.

Our energy working for you.™

www.cumminspower.com

Ó2011 Cummins Power Generation Inc. All rights reserved. Cummins Power Generation and Cummins are registered trademarks of Cummins Inc. PowerCommand, InPower and "Our energy working for you." are trademarks of Cummins Power Generation. Other company, product or service names may be trademarks or service marks of others. Specifications are subject to change without notice.

S-1562d (5/11) Mead & Hunt, Inc.



Control system PCC 1302



PowerCommand control is an integrated generator set control system providing voltage regulation, engine protection, operator interface and isochronous governing (optional). Major features include:

- Battery monitoring and testing features and smart starting control system.
- Standard PCCNet interface to devices such as remote annunciator for NFPA 110 applications.
- Control boards potted for environmental protection.
- Control suitable for operation in ambient temperatures from -40 °C to +70 °C (-40 °F to +158 °F) and altitudes to 5000 meters (13,000 feet).
- Prototype tested; UL, CSA, and CE compliant.
- InPower[™] PC-based service tool available for detailed diagnostics.

Operator/display panel

- Manual off switch
- Alpha-numeric display with pushbutton access for viewing engine and alternator data and providing setup, controls and adjustments (English or international symbols)
- LED lamps indicating genset running, not in auto, common warning, common shutdown, manual run mode and remote start
- Suitable for operation in ambient temperatures from -20 $^{\circ}\text{C}$ to +70 $^{\circ}\text{C}$
- Bargraph display (optional)

AC protection

- Over current warning and shutdown
- Over and under voltage shutdown
- Over and under frequency shutdown
- Over excitation (loss of sensing) fault
- Field overload

Engine protection

- Overspeed shutdown
- Low oil pressure warning and shutdown
- High coolant temperature warning and shutdown
- Low coolant level warning or shutdown
- Low coolant temperature warning
- High, low and weak battery voltage warning
- Fail to start (overcrank) shutdown
- Fail to crank shutdown
- Redundant start disconnect
- Cranking lockout
- Sensor failure indication
- Low fuel level warning or shutdown
- Fuel-in-rupture-basin warning or shutdown

Our energy working for you.™

www.cumminspower.com

Alternator data

- Line-to-line and Line-to-neutral AC volts
- 3-phase AC current
- Frequency
- Total kVa

Engine data

- DC voltage
- Lube oil pressure
- Coolant temperature
- Engine speed

Other data

- Genset model data
- Start attempts, starts, running hours
- Fault history
- RS485 Modbus[®] interface
- Data logging and fault simulation (requires InPower service tool)

Digital governing (optional)

- Integrated digital electronic isochronous governor
- Temperature dynamic governing

Digital voltage regulation

- Integrated digital electronic voltage regulator
- 2-phase line-to-line sensing
- Configurable torque matching

Control functions

- Time delay start and cooldown
- Cycle cranking
- PCCNet interface
- (2) Configurable inputs
- (2) Configurable outputs
- Remote emergency stop
- Glow plug control (some models)

Options

- " Auxiliary output relays (2)
- ** 120/240 V, 100 W anti-condensation heater
- ** Remote annunciator with (3) configurable inputs and (4) configurable outputs
- " PMG alternator excitation
- PowerCommand iWatch web server for remote monitoring and alarm notification (loose)
- Auxiliary, configurable signal inputs (8) and configurable relay outputs (8)
- " Digital governing
- " AC output analog meters (bargraph)
 - Color-coded graphical display of:
 - 3-phase AC voltage
 - 3-phase current
 - Frequency
 - kVa
- " Remote operator panel
- PowerCommand 2.2 control with AmpSentry protection

For further detail see document S-1531.

Ó2011 Cummins Power Generation Inc. All rights reserved. Cummins Power Generation and Cummins are registered trademarks of Cummins Inc. PowerCommand, InPower and "Our energy working for you." are trademarks of Cummins Power Generation. Other company, product or service names may be trademarks or service marks of others. Specifications are subject to change without notice.

S-1562d (5/11) Mead & Hunt, Inc.



Ratings definitions

Emergency standby power (ESP):

Applicable for supplying power to varying electrical load for the duration of power interruption of a reliable utility source. Emergency Standby Power (ESP) is in accordance with ISO 8528. Fuel Stop power in accordance with ISO 3046, AS 2789, DIN 6271 and BS 5514.

Limited-time running power (LTP):

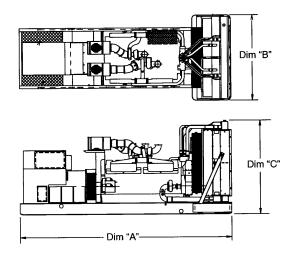
Applicable for supplying power to a constant electrical load for limited hours. Limited Time Running Power (LTP) is in accordance with ISO 8528.

Prime power (PRP):

Applicable for supplying power to varying electrical load for unlimited hours. Prime Power (PRP) is in accordance with ISO 8528. Ten percent overload capability is available in accordance with ISO 3046, AS 2789, DIN 6271 and BS 5514.

Base load (continuous) power (COP):

Applicable for supplying power continuously to a constant electrical load for unlimited hours. Continuous Power (COP) in accordance with ISO 8528, ISO 3046, AS 2789, DIN 6271 and BS 5514.



This outline drawing is for reference only. See respective model data sheet for specific model outline drawing number.

Do not use for installation design

| Model | Dim "A″ mm (in.) | | | Set Weight* dry kg (lbs) | Set Weight* wet kg (lbs) |
|-------|---------------------|------------|------------|-----------------------------|-----------------------------|
| DSKBA | 1700 (66.9) | 787 (31.0) | 928 (36.5) | | 568 (1252) |

* Note: Weights represent a set with standard features. See outline drawings for weights of other configurations.

Cummins Power Generation 1400 73rd Avenue N.E. Minneapolis, MN 55432 USA Telephone: 763 574 5000 Fax: 763 574 5298

Warning: Back feed to a utility system can cause electrocution and/or property damage. Do not connect to any building's electrical system except through an approved device or after building main switch is open.

Our energy working for you.™

www.cumminspower.com

Ó2011 Cummins Power Generation Inc. All rights reserved. Cummins Power Generation and Cummins are registered trademarks of Cummins Inc. PowerCommand, InPower and "Our energy working for you." are trademarks of Cummins Power Generation. Other company, product or service names may be trademarks or service marks of others. Specifications are subject to change without notice.

Current Power Generation 01/19/2016